Product Product TV Time/Result 52 -/16 vs. Louisville* Fox L, 28-35 58 -/- Ohio FS1 W, 44-21 516 -/- at Missouri SECN W, 35-3 523 -/8 Michigan/^ Fox L, 10-28 523 -/7 Minesota ESPN2 W, 31-17 521 -/- at Rutgers BTN L, 29-17 528 -/- nebraska BTN V, 29-10 N11 -/- at Northwestern ESPN2 L, 13-23 N18 -/- at lowa BTN 3:30 p.m. N25 Indiana ESPN2 Noon All times Easterm * <th>P/O Date Rank Opponent TV Time/Result 52 -/16 vs. Louisville* Fox L, 28-35 53 -/- Ohio FS1 W, 44-21 S16 -/- at Missouri SECN W, 35-3 S23 -/8 Michigan^ Fox L, 10-28 O7 -/- Minnesota ESPN2 W, 31-17 O14 -/7 at Wisconsin BTN L, 9-17 O21 -/- at Rutgers BTN L, 24-25 N4 -/- Illinois BTN L, 24-25 N11 -/- at Northwestern ESPN2 L, 13-23 N125 Indiana ESPN2 Noon N25 Indiana ESPN2 Noon Alt imes Eastern *Game played at Lucas Oil Stadium in Indianapolis •Purn Alberter Instagram @BoilerFootball Nor Facebook Facebook.com/PurdueFootball Nor Hashtags #BoilerUp #LetsPlayFootball end Minthags #BoilerUp #LetsPlayFootball end Michigan<</th> <th>P/O Date Rank Opponent TV Time/Result Date Kicks S2 -/16 vs. Louisville* Fox L, 28-35 Locat Locat</th> <th></th> <th>5</th> <th>V E R S A A</th> <th></th> <th>F</th>	P/O Date Rank Opponent TV Time/Result 52 -/16 vs. Louisville* Fox L, 28-35 53 -/- Ohio FS1 W, 44-21 S16 -/- at Missouri SECN W, 35-3 S23 -/8 Michigan^ Fox L, 10-28 O7 -/- Minnesota ESPN2 W, 31-17 O14 -/7 at Wisconsin BTN L, 9-17 O21 -/- at Rutgers BTN L, 24-25 N4 -/- Illinois BTN L, 24-25 N11 -/- at Northwestern ESPN2 L, 13-23 N125 Indiana ESPN2 Noon N25 Indiana ESPN2 Noon Alt imes Eastern *Game played at Lucas Oil Stadium in Indianapolis •Purn Alberter Instagram @BoilerFootball Nor Facebook Facebook.com/PurdueFootball Nor Hashtags #BoilerUp #LetsPlayFootball end Minthags #BoilerUp #LetsPlayFootball end Michigan<	P/O Date Rank Opponent TV Time/Result Date Kicks S2 -/16 vs. Louisville* Fox L, 28-35 Locat Locat		5	V E R S A A		F
P/O Date Rank Opponent TV Time/Result 52 -/16 vs. Louisville* Fox L, 28-35 58 -/- Ohio FS1 W, 44-21 516 -/- at Missouri SECN W, 35-3 523 -/8 Michigan^ Fox L, 10-28 516 -/- at Missouri SECN W, 35-3 523 -/8 Michigan^ Fox L, 10-28 523 -/8 Michigan^ Fox L, 10-28 523 -/8 Michigan^ Fox L, 10-28 523 -/8 Michigan^ BTN L, 9-17 521 -/- at Rutgers BTN L, 12-14 528 -/- at Rutgers BTN L, 24-25 74 -/- at Northwestern ESPN2 L, 13-23 N11 -/- at Northwestern ESPN2 Nom N25 Indiana ESPN2 Nom All times Eastern * * • *Game played at Lucas Oil Stadium in Indianapolis	P/O Date Rank Opponent TV Time/Result 52 /16 vs. Louisville* Fox L, 28-35 58 -/- Ohio FS1 W, 44-21 516 -/- at Missouri SECN W, 35-3 523 -/a Michigan^ Fox L, 10-28 523 -/a Minesota ESPN2 W, 31-17 O14 -/- at Nusconsin BTN L, 9-17 O21 -/- at Rutgers BTN L, 12-14 O28 -/- Nebraska BTN L, 24-25 N4 -/- Illinois BTN W, 29-10 N11 -/a torthwestern ESPN2 Non N125 Indiana ESPN2 Noon Pure N14 twase Eastern *Game played at Lucas Oil Stadium in Indianapolis *Pure */Homecoming * Pure * Nor */Bacebook Facebook.com/PurdueFootball Nor Nor */Bachage #BoilerUp #LetsPlayFootball Por */Bachage	P/O Date Rank Opponent TV Time/Result 52 -/16 vs. Louisville* Fox L, 28-35 58 -/- Ohio FS1 W, 44-21 516 -/- at Missouri SECN W, 35-3 523 -/8 Michigan^ Fox L, 10-28 516 -/- at Missouri SECN W, 31-37 07 -/- Minnesota ESPN2 W, 31-17 014 -/7 at Wisconsin BTN L, 0-21 021 -/- at Rutgers BTN L, 12-14 028 -/- Nebraska BTN L, 24-25 N4 -/- Illinois BTN W, 29-10 N11 -/- at Northwestern ESPN2 L, 13-23 N18 -/- at lowa BTN 3:30 p.m. N25 Indiana ESPN2 Noon All times Eastern *Game played at Lucas Oil Stadium in Indianapolis *Homeconting */* *Distagram @BoilerFootball Nor		HEDULE AND RE	H A M P I	04	5
D14 -/7 at Wisconsin BTN L, 9-17 D21 -/- at Rutgers BTN L, 12-14 D28 -/- Nebraska BTN L, 24-25 N4 -/- Illinois BTN W, 29-10 N11 -/- at Northwestern ESPN2 L, 13-23 N18 -/- at lowa BTN 3:30 p.m. N25 Indiana ESPN2 Noon All times Eastern * * • *Game played at Lucas Oil Stadium in Indianapolis • • *Homecoming • • • *District Facebook Facebook.com/PurdueFootball • Facebook Facebook.com/PurdueFootball • • Hashtags #BoilerUp #LetsPlayFootball • • Boil • • • • Boil • • • • * • • • • * • • • • • • •	O14 -/7 at Wisconsin BTN L, 9-17 O21 -/- at Rutgers BTN L, 12-14 Q28 -/- Nebraska BTN L, 24-25 N4 -/- Illinois BTN W, 29-10 N11 -/- at Northwestern ESPN2 L, 13-23 N18 -/- at lowa BTN 3:30 p.m. N25 Indiana ESPN2 Noon All times Eastern * Serri *Game played at Lucas Oil Stadium in Indianapolis • Pure *Momecoming • Serri • *SOCIAL MEDIA • Pure • Facebook Facebook.com/PurdueFootball • Nor *Witter Instagram @BoilerFootball • Pure Mashtags #BoilerUp #LetsPlayFootball • Pure *Docation West Lafayette, Indiana • Popp Conference Big Ten OId Gold and Black • Ould Gold and Black Boilarmakers • Pure	014 -/7 at Wisconsin BTN L, 9-17 021 -/- at Rutgers BTN L, 12-14 028 -/- Nebraska BTN L, 24-25 N4 -/- Illinois BTN W, 29-10 N11 -/- at Northwestern ESPN2 L, 13-23 N18 -/- at lowa BTN 3:30 p.m. N25 Indiana ESPN2 Noon All times Eastern * * Pur *Game played at Lucas Oil Stadium in Indianapolis * * *Homecoming @BoilerFootball Nor *Ditter Instagram @BoilerFootball Nor Facebook Facebook.com/PurdueFootball Nor Founded 1869 Nor Conference Big Ten * Colors Old Gold and Black * Nickname Boilermakers * President Mitchell E. Daniels Jr. * Athletics Director Mike Bobinski * Head Coach (Year) Jeff Brohm (1st) Nor	Date Rank 52 -/16 58 -/- 516 -/- 523 -/8	vs. Louisville* Ohio at Missouri Michigan^	Fox FS1 SECN Fox	L, 28-35 W, 44-21 W, 35-3 L, 10-28	Kicko Loca Venu Telev Play
N25 Indiana ESPN2 Noon All times Eastern *Game played at Lucas Oil Stadium in Indianapolis bett *Game played at Lucas Oil Stadium in Indianapolis *Generation bett *Homecorning *The of the *SOCIAL MEDIA *Gatebook Facebook.com/PurdueFootball Facebook Facebook.com/PurdueFootball Nor Twitter Instagram @BoilerFootball Pur Hashtags #BoilerUp #LetsPlayFootball 19t	N25 Indiana ESPN2 Noon All times Eastern * * All times Eastern * Game played at Lucas Oil Stadium in Indianapolis * between series * Homecoming * Social Media * * Social Media Facebook Facebook.com/PurdueFootball Nor Facebook Facebook.com/PurdueFootball Pure Hashtags #BoilerUp #LetsPlayFootball Pure Depurpue FootBall QUICK FACTS Boil Boil Location West Lafayette, Indiana Mice Founded 1869 Conference Big Ten Colors Old Gold and Black Pure	N25 Indiana ESPN2 Noon All times Eastern *Game played at Lucas Oil Stadium in Indianapolis between series *Game played at Lucas Oil Stadium in Indianapolis *The of the series *Momecoming *Social MEDIA *The of the series *Social MEDIA *BoilerFootball Nor Facebook Facebook.com/PurdueFootball Nor Facebook Facebook.com/PurdueFootball PurdueFootball Wortter Instagram @BoilerFootball PurdueFootball Hashtags #BoilerUp #LetsPlayFootball PurdueFootball PURDUE FOOTBALL QUICK FACTS Boile Boile Location West Lafayette, Indiana Mice Conference Big Ten Opp Colors Old Gold and Black Purdue Nickname Boilermakers Purdue President Mitchell E. Daniels Jr. field Athletics Director Mike Bobinski The opp Alma Mater Louisville (1989) Nor	014 -/7 021 -/- 028 -/- N4 -/- N11 -/-	at Wisconsin at Rutgers Nebraska Illinois at Northwester	BTN BTN BTN BTN rn ESPN2	L, 9-17 L, 12-14 L, 24-25 W, 29-10 L, 13-23	Side Radio Tale XM
Facebook Facebook.com/PurdueFootball Nor Twitter Instagram @BoilerFootball • Pur Hashtags #BoilerUp #LetsPlayFootball 19t	Facebook Facebook.com/PurdueFootball Nor Twitter Instagram @BoilerFootball PurdueFootball Hashtags #BoilerUp #LetsPlayFootball 9th PURDUE FODTBALL QUICK FACTS Boil Boil Location West Lafayette, Indiana Micc Founded 1869 The Colors Old Gold and Black Purdue Purdue	Facebook Facebook.com/PurdueFootball Nor Twitter Instagram @BoilerFootball PurdueFootball Hashtags #BoilerUp #LetsPlayFootball 19t Boil BoilerCotball 19t Boil BoilerFootball 19t Colors Old Gold and Black Purdick Nickname Boilermakers 201 Athletics Director Mike Bobinski The Head Coach (Year) Jeff Brohm (1st) The Alma Mater Louisville (1989) Nor	N25 All times East *Game playe ^Homecomir	Indiana ern d at Lucas Oil Stac Ig	ESPN2	Noon	 Pure bety serie The
	Location West Lafayette, Indiana Mic Founded 1869 • The Conference Big Ten opp Colors Old Gold and Black • Pur	Location West Lafayette, Indiana Mic Founded 1869 • The Conference Big Ten • Opp Colors Old Gold and Black • Pur Nickname Boilermakers 201 President Mitchell E. Daniels Jr. field Athletics Director Mike Bobinski • The Alma Mater Louisville (1989) • Nor	Facebook Twitter In Hashtags	Facebo stagram #Boil	@B erUp #Lets	oiler Football s Play Football	Nor • Pur 19t Boil

JaMarcus Shephard (Passing Game Coordinator/WRs) Chris Barclay (Running Backs) Derrick Jackson (Cornerbacks) Reggie Johnson (Defensive Line) Dale Williams (Offensive Line)

>POSTGAME MEDIA INFO

The Purdue locker room will remain closed following all football games. Media should request players through Matt Rector of the Purdue Athletics Communications staff during the fourth quarter.

Purdue head coach Jeff Brohm and four selected players will be available in the media room. Assistant coaches will not be available. Brohm will speak at the podium first, then players will be made available around the room.

ATHLETIC	S COMMUNICATIO	INS
SID Contact		Matt Rector
Office Cell	765.494.3196	
Email	Rect	or@Purdue.edu
Secondary Conta Office Cell	nct N	Natthew Staudt
Office Cell	765.496.7842	765.414.1984
Email	MStau	dt@Purdue.edu
Website	Pui	<u>rdueSports.com</u>

PURDUE BOILERMAKERS 2017 FOOTBALL GAME NOTE 279 NFL Draft Picks 51 All-American Selections 16 College Football Hall of Famers 8 Big Ten Championships	5
2017 FOOTBALL GAME NOTE 279 NFL Draft Picks 51 All-American Selections	
2017 FOOTBALL GAME NOTE 279 NFL Draft Picks 51 All-American Selections	
279 NFL Draft Picks 51 All-American Selections	e
	D
To college rootball hall of ramers to bly tell chambiolismps	
PURDUE (4-6, 2-5 B1G) vs. IOWA (6-4, 4-3 B1G)	
Twitter: @BoilerFootball Twitter: @HawkeyeFo	otball
Head Coach: Jeff Brohm Head Coach: Kirk Fe	
Overall College Record: 34-16 Overall College Record: 15	3-117
Record vs. lowa: 0-0 Record vs. Purdue:	10-4
Sector Sector <th></th>	
Kickoff Time 3:30 p.m. ET Pts/Gm 23.5	owa 26.9
LocationIowa City, IowaOpp Pts/Gm19.3Venue (Capacity)Kinnick Stadium (70,585)Rush Yds/Gm147.41	<u>20.1</u> 31.4
Television Big Ten Network Pass Yds/Gm 246.4 2	200.6
	370.3
<u>Cideline</u> Lica Duington	<u>6/8</u>
Radio Purdue Sports Properties	
Talent Tim Newton, Pete Quinn, Kelly Kitchel PASSING XM Sirius Internet 196 135 968 #2 Elijah Sindelar #4 Nate Sta	
117-210 1 315 vards 159-283 1 970	
9 TDs, 6 INTs 22 TDs,	
• Purdue heads to lowa for the 88th meeting between the schools. The Boilermakers lead the #1 D.J. Knox I #25 Akrum Wa	adlev
series 46-38-3. 70 rush, 409 yards, 189 rush, 784 y	yards,
• The Boilermakers had their top passing game TD, 5.8 ypc 5 TDs, 4.	1 урс
Image: State of the season, throwing for 398 yards at the season and the season	
Purdue's defense continues to be tough, ranking Arec., 353 yards, 41 rec., 421 y 5 TDs, 9.5 ypr 4 TDs, 10	
19th in the country in scoring defense. The DEFENSE	з ург
Boilermakers have not allowed an opponent in the #4 Ja'Whaun Bentley #43 Josey Je	
end zone more than twice since Sept. 23 against 81 tkls, 44 solo, 9.5 TFL, 104 tkls, 54 solo, 9.5 TFL, 2 FF, INT, TD 2.5 sack, INT,	
Witchigan.	,
opponents under 100 vards rushing	
Purdue is looking for its first win in the series since Rushing Offense Purdue 83 100	
2012 when the Boilermakers won on a last-second Passing Offense 52 85	
field goal.Total Offense71111• The Boilermakers are coming off a 23-13 loss atScoring Offenset-10080	
Northwatera last Saturday	
Iowa is coming off a 38-14 loss at Wisconsin. Rushing Defense 36 58 Pass Efficiency Defense 60 13	
The game is Purdue's eighth scheduled for 3:30 Total Defense 44 45	5
 p.m. ET or later this season. Scoring Defense t-19 24 The game is Purdue's final road game of the season 	
and fourth road game of the last six games Net Punting 51 53	
The Boilermakers will be televised on the Big Ten Punt Returns 122 81 Kickoff Returns 126 78	
Network for the fifth time in the last six weeks. Turnover Margin t-58 t-4	3
SERIES HISTORY Time of Possession 96 73	;
• Record: 46-38-3 Purdue and Iowa rankings are among the	e
In West Lafayette: Purdue leads 27-17-1 129 FBS teams.	
• In Iowa City: Iowa leads 19-21-2	
First Meeting: Oct. 22, 1910 – Iowa won 16-0 in Iowa City Through 10 games, Purdue has surpassed season totals in numerous categories	
 Last Meeting: Oct. 15, 2016 – Iowa won 49-25 in Fine Boilermakers have rushed for 1,474 ya 	rds
West Lafayette this season compared to 1,154 a year ago.	
Noteworthy: Purdue entered the 2012 game at Purdue has 84 rushing first downs, compare the second	
lowa with a 3-6 record and needed to win out for a bowl game. The Hawkeyes tied the game at 24 with • Purdue has nine fumble recoveries to last v	00"'
 bowl game. The Hawkeyes tied the game at 24 with Purdue has nine fumble recoveries to last y four. 	ear S
Iowa marched to Purdue's 35-yard line, where the • The Boilermakers have scored 33 times in t	he
Boilermakers needed a 4th-and-3 stop. They got the red zone this year after doing so 28 times l	
stop and the ball at their own 34 with 16 seconds season.	
 left. The Boilermakers used two plays to gain 37 yards, which setup a game-winning 46-yard field The Boilermakers have 21 red zone touchd to 19 last year. 	owns
goal by Paul Griggs as time expired. Purdue won its o 19 last year. • Purdue has also surpassed last year's win to	otal
final three games of the regular season to earn a and November wins with two games left to	

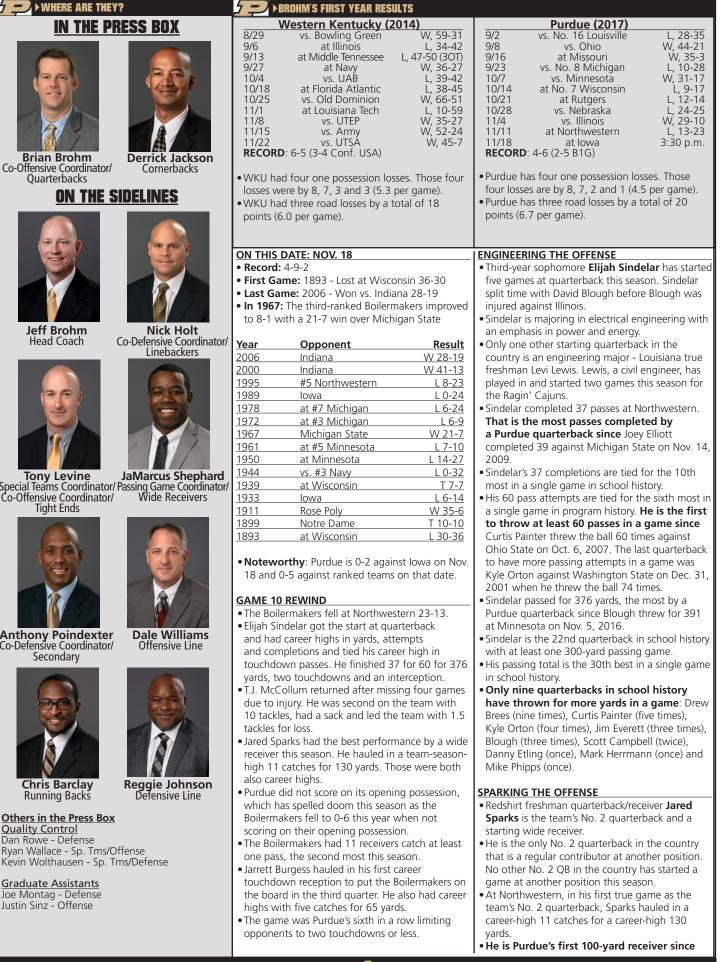


	LABILITY (all times Easte	ern: contact Matt Rect	or for teleconference n	umber and othe	r inforn	nation)	
Monday	Tuesday	Wednesday	Thursday	<u>Friday</u>		Saturday	Sunday
11 a.m. Jeff Brohm press conference and teleconference in	1:20 p.m. Jeff Brohm on B1G Conference Call	After Practice Defensive assistants and six selected	After Practice Jeff Brohm	No availability		GAME DAY 3:30 p.m. Purdue vs. Iowa	No availability
Mackey Arena media room	After Practice Offensive assistants and six selected offensive players	defensive players 6 p.m. Jeff Brohm on "Purdue Football Show" at Stacked Pickle				Postgame Jeff Brohm and four requested players in the interview room	
	I JEFF BROHM (More on p				57	▶ BROHM BEHIND THE	NUMBERS
 Jeff Brohm was nan the Boilermakers or the first signal calleu Quarterbacks in nea Brohm, who played for seven seasons ir is widely regarded a offensive mastermin Brohm FBS Ranking Category Total Offense Total Offense Total Touchdowns Points Per Game Passing Yards Per Gar Yards Per Play First Down Offense Passing Efficiency Brohm's Offense for Passing Yards Per Gar Points Per Game Passing Yards Per Gar Most games scoring Passing TDs by sing Team passing efficie Passing TDs by sing Rushing TDs by sing Rushing TDs by sing Rushing TDs by sing Rushing TDs by sing Brohm still has the touchdown passes of (5,410), eighth in co eighth in passing yards per sing art of Louisville's R Brohm threw 20 tor which is tied for 10 Brohm threw 20 tor which is tied for 10 Brohm threw 20 tor which is tied for 10, brohm played in the Chargers (1994), W 96), San Francisco 4 Buccaneers (1996), Cleveland Browns (1993), Cleveland Browns (1994), W 96),	ned the 36th head coach a Dec. 5, 2016, becomin to lead the Cradle of arly half a century. collegiately at Louisville the National Football L is one of the most inno- inds in college football. Is (at Western Kentucky) 2014 2015 4 9 5 3 6 3 ne 2 4 4 3 6 8 3 1 Western Kentucky 2014 2015 (at 3) 1 Western Kentucky 2014 2015 (at 3) 1 Western Kentucky 2014 2015 (at 4) 2014 2015 (at 3) 1 Western Kentucky 2014 2015 (at 4) 2014 2015 (at 4) 2014 2015 (at 4) 2014 2015 (at 4) 2014 2015 (at 4) 2014 2015 (at 4) 2014 2015 (at 4) 2015 (b) 2015 (c) 3 (b) points (16) since 2 (at 4) points (28) since 2 (at 5) (5,55) le QB in 2015 (5,55) le QB in 2016 (27) The team's Most Valuable or, and his number 11 b ing of Honori n 2006. 11th lon	h of gand eague, vative201655565656718119111111111111111111111111112015201620172015201620172016201720172018201920152016201720172018201920192016201120112012201320142015 </td <td>ching Career Position Head Coach cky Head Coach cky Asst. HC/OC/QBs OC/Quarterbacks Quarterbacks Quarterbacks Asst. HC/OC Asst. HC/Passing Garr Quarterbacks (af2) Head Coach hm a standout player at Trir uisville, Kentucky. Kentucky Mr. Football / Ba while leading the Sh ionship and undefeated named the Kentucky. Kentucky High Sc Hall of Fame in 2014. Louisville, Brohm (born - d his bachelor's degree on in 1994. vife, Jennifer, have a so</br></br></br></td> <td>entucky Boilermakers by, where he a 30-10 overall bercentage), erence USA 4 to 2016. league d 2016, the back titles as an (49-48 over ami Beach ell as the 2016 ohis under 24 in the final ged 44.6 5.2 yards of easons. ed 69.2 31 ptions. 75 school Brohm served oordinator and Year(s) 2017- 2014-16 2013 2012 2010-11 2009 2008 he 2007 2003-06 2002 hity High Award as a amrocks to a d season. gh School and was hool Athletic April 24, in business n, Brady, and a o be a football h his father, prothers, Greg quarterback r, Donna, he Louisville 3. m) as the ped to lead h the years</td> <td>Record Confe Non-C AP Top Teams Big Te Other Home Away Neutra Winni Percer Score Score Score Score Score Score Score Score Score Red Zo Score Score Red Zo Score S</td> <td>Against rence Foes: 23-10 onference Foes: 12- o 25 Teams: 1-5 in Bowl Game: 3-0 n Conference: 2-7 Record: 20-4 Record: 12-11 al Site Record: 3-1 ng at the Half: 28-8 nt of Games Brohm 30+ Points: 88.4 pero 40+ Points: 87.4 pero 50+ Points: 67.4 pero 50+ Red Zone: 86.9 pero a Touchdown in Red a Touchdown in Red a Touchdown in Red a Field Goal in Red 50+ PURDUE-IOWA GON s From Same Previo</td> <td>Ieams tent tent</td>	ching Career Position Head Coach cky Head Coach cky Asst. HC/OC/QBs OC/Quarterbacks Quarterbacks 	entucky Boilermakers by, where he a 30-10 overall bercentage), erence USA 4 to 2016. league d 2016, the back titles as an (49-48 over ami Beach ell as the 2016 ohis under 24 in the final ged 44.6 5.2 yards of easons. ed 69.2 31 ptions. 75 school Brohm served oordinator and Year(s) 2017- 2014-16 2013 2012 2010-11 2009 2008 he 2007 2003-06 2002 hity High Award as a amrocks to a d season. gh School and was hool Athletic April 24, in business n, Brady, and a o be a football h his father, prothers, Greg quarterback r, Donna, he Louisville 3. m) as the ped to lead h the years	Record Confe Non-C AP Top Teams Big Te Other Home Away Neutra Winni Percer Score Score Score Score Score Score Score Score Score Red Zo Score Score Red Zo Score S	Against rence Foes: 23-10 onference Foes: 12- o 25 Teams: 1-5 in Bowl Game: 3-0 n Conference: 2-7 Record: 20-4 Record: 12-11 al Site Record: 3-1 ng at the Half: 28-8 nt of Games Brohm 30+ Points: 88.4 pero 40+ Points: 87.4 pero 50+ Points: 67.4 pero 50+ Red Zone: 86.9 pero a Touchdown in Red a Touchdown in Red a Touchdown in Red a Field Goal in Red 50+ PURDUE-IOWA GON s From Same Previo	Ieams tent tent

2

PurdueSports.com | @BoilerFootball | #BoilerUp

GAME NOTES - VS. IOWA



GAME NOTES - VS. IOWA

PURDUE F 🖵 ל	OOTBALL QUICK FA	CTS	Ź╤♪ ►CAREI
Location Founded	West Lafa	ayette, Indiana	<u>LINEB</u> #4 Ja'Whau
Conference			#6 T.J. Mo
Colors		Cold and Plack	#21 Marki
Nickname			#16 Garre #55 Derrie
President	Mitchel	I E Daniels Ir	
Athletics Director .			WIDE R #10 Grego
Athletics Director .		WINC DODITISKI	#33 Jackso
First Season		1887	#21 Anthony #7 Isaa
All-Time Record			#7 Isaa
All-Time Big Ten R			#12 Jare
First Team All-Ame	ricans45 pla	vers. 51 times	#9 Terry #80 Jarret
First Team All-Big	Ten	ers. 171 times	
Bowl Appearances			<u>TIGH</u> #88 Cole F
Bowl Wins			#88 Cole F
			#89 Brycer
Head Coach		Jeff Brohm	
Alma Mater			DeAngelo Ya
Career Record (Ye			Wisconsin on
Purdue Record (Ye	ars)	4-6 (First)	• He is Purdue
			receiving in
2016 Record			receiving yard
2016 Big Ten Reco	ord/Finish 1-7/5	Seventh (West)	Indiana.
2016 Bowl Game.		None	• His receiving
2016 Bowl Result.		N/A	a freshman
			Nebraska on
∠ ≻BIG TEN S			• He is believe
	WEST		quarterback
School	Big Ten	Overall	yard receivii
Wisconsin	7-0	10-0	Boykin had e
Northwestern	5-2 3-4	7-3	West Virginia
lowa Nebraska	3-4 3-4	6-4 4-6	 Sparks is the with at least
Purdue	3-4 2-5	4-0 4-6	Prior to Spark
Minnesota	2-5 2-5	4-0 5-5	the most rece
Illinois	0-7	2-8	this season w
IIIIIIOIS	0-7	2-0	UNIS SEASON W
	EAST		RUSH DEFENS
School	Big Ten	Overall	• The Boilerma
Ohio State	6-1	8-2	season after a
Michigan	5-2	8-2	• This season, t
Penn State	5-2	8-2	country, allov
Michigan State	5-2	7-3	game. That's
Rutgers	3-4	4-6	game.
Maryland	2-5	4-6	• Here is the na
Indiana	1-6	4-6	improvement
WHERE T	HEY'RE FROM	<u></u>	
	18 Purdue Playe	ars	School
iner	io i uluue Playe		1. Fresno S

Indiana 33 <u>Florida</u> 15 9 <u>Georgia</u> 8 Texas Illinois 7 <u>Kentucky</u> Californía 6 <u>Michigan</u> 5 <u>Ohio</u> 4 Maryland Mississippi Tennessee North Carolina <u>Alabama</u> <u>Arizona</u> France <u>Louisiana</u> Massachusetts **Minnesota** Missouri New Mexico Oklahoma Pennsylvania South Carolina South Dakota Virginia

Total: 25 states, 1 foreign country

ER FBS STARTS ACKERS **DEFENSIVE LINE OFFENSIVE LINE** #36 Danny Ezechukwu - 32 un Bentley - 34 #53 Kirk Barron - 23 #13 Gelen Robinson - 27 #45 Austin Larkin - 15 cCollum - 31 #79 Matt McCann - 19 us Bailey - 22 #75 Shane Evans - 10 tt Hudson - 6 #9 Lorenzo Neal - 12 #70 David Steinmetz - 10 #7 Eddy Wilson - 10 ck Barnes - 2 #78 Grant Hermanns - 6 #11 Antoine Miles - 6 #60 Eric Swingler - 5 RECEIVERS #50 Keiwan Jones - 1 #55 Michael Mendez - 3 ry Phillips - 13 RUNNING BACKS #8 Markell Jones - 18 #1 D.J. Knox - 10 #34 Richie Worship - 4 **SAFETIES** on Anthrop - 8 #10 Navon Mosley - 19 Mahoungou - 8 #41 Jacob Thienemán - 10 ac Zico - 3 d Sparks - 4 Wright - 3 #26 C.J. Parker - 5 #5 T.J. Jallow - 2 #25 Tario Fuller - 3 tt Burgess - 1 #37 Brian Lankford-Johnson - 1 CORNERBACKS #2 Da'Wan Hunte - 20 #8 Josh Okonye - 10 20 **OUARTERBACKS** #11 David Blough - 25 #2 Elijah Sindelar - 5 T ENDS Herdman - 18 #24 Tim Cason - 7 n Hopkins - 1 #3 Kamal Hardy - 1 #23 Josh Hayes - 1 ancey had 155 receiving yards against 7. Georgia 64.8 n Nov. 19, 2016. e's first freshman with 100 yards a game since Yancey had 125 ds on 11 catches Nov. 30, 2013 at

- g yard total is the most by since Yancey had 146 against Oct. 12, 2013.
- red to be the first No. 2 k in the country to have a 100ing game since TCU's Trevone exactly 100 receiving yards against a on Nov. 2, 2013.
- 73rd Boilermaker in program history one 100-yard receiving game.
- ks' 11 receptions at Northwestern, ceptions by a Boilermaker in a game was seven.

SE IMPROVEMENT

- kers ranked 115th in the country last allowing 238.4 rush yards per game.
- the Boilermakers are 36th in the wing 139.4 yards on the ground per an improvement of 99 yards per
- ational chart of rush defense it in yards allowed per game.

School	Improvement/Gm
1. Fresno State	125.1
2. Oregon	117.5
3. Kentucky	106.3
4. TCU	103.1
<u>5. California</u>	102.1
<u>6. Purdue</u>	99.0
7. Rutgers	93.6
8. Nevada	93.0
9. Northern Illinois	91.0
Texas State	91.0

RUSH OFFENSE IMPROVEMENT

- The Boilermakers average 147.4 rush yards per game. That is an improvement of 51.2 rush yards per game from last year.
- Here is how Purdue's rushing yardage per game average stacks up against the rest of the country.

School	Improvement/Gm
1. Notre Dame	139.9
2. Arizona	112.7
3. Florida Atlantic	86.8
<u>4. Ohio</u>	81.0
5. Central Florida	69.0
6. Georgia Tech	65.9

8. Navy	59.7
9. North Texas	58.1
10. Texas State	54.7
11. Boston College	53.6
12. Wake Forest	52.0
13. Purdue	<u>51.2</u>
Clemson	51.2
15 Eresno State	49.4

SCORING DEFENSE IMPROVEMENT

- Through its first 10 games, Purdue's defense has allowed 19.0 points less per game than it did a vear ago.
- That improvement total is No. 1 in the country by three points per game.
- Last year, Purdue's defense allowed 38.3 points per game, while this year the average is down to 193
- During Purdue's 10 games, it has played nine Power Five teams, three teams ranked in the top 16 in the AP Poll, a team ranked 25th in the College Football Playoff rankings and five games away from Ross-Ade Stadium.

School		Improvement/Game
<u>1.</u>	Purdue	+19.0
<u>2.</u>	Wyoming	+16.0
<u>3.</u>	Marshall	+15.9
4.	Florida Atlantic	+13.6
<u>5.</u>	California	+13.2
6.	Fresno State	+12.6
<u>7.</u>	Mississippi State	+12.5
<u>8.</u>	Middle Tennessee	+11.8
<u>9.</u>	South Florida	+11.7
	TCU	+11.7

• Here is how Purdue stacks up against the rest of the Big Ten in scoring defense improvement.

<u>Sch</u>	lool	Improvement/Game
1.	Purdue	+19.0
2.	Rutgers	+11.6
<u>3.</u>	Penn State	+11.5
4.	Michigan State	+4.9
<u>5.</u>	Illinois	+3.5
6.	Wisconsin	+2.2
7.	Minnesota	+1.7
<u>8.</u>	Indiana	-0.1
9.	Northwestern	-0.9
<u>10.</u>	lowa	-1.3
<u>11.</u>	Michigan	-2.3
<u>12.</u>	Ohio State	-4.9
<u>13.</u>	Maryland	-6.7
14.	Nebraska	-8.6

PurdueSports.com | @BoilerFootball | #BoilerUp

4



GAME NOTES - VS. IOWA

		"Even Pottor in Conference Come		School	Dorcont Improvement
	COUNTDOWN TO KICKOFF	 »Even Better in Conference Games • The Boilermakers gave up 42.6 points per 		School 1. Georgia Tech	Percent Improvement 22.1
	The Boilermakers are 12-for-12 on	conference game last year. This season, Purc		2. Oregon	16.3
	field goals of 40 yards or less this	giving up 19.1 points per Big Ten contest. T		3. Syracuse	16.0
	season.	an improvement of 23.5 points per game.		4. TCU	15.9
				5. New Mexico State	
		RED ZONE SUCCESS		6. Washington State	14.9
111	Jeff Brohm is 11-2 as a head coach in the month of November.	• Purdue is 31-for-35 scoring in the red zone		7. Purdue	<u>13.9</u>
	in the month of November.	season. The Boilermakers started the seasor		8. Northern Illinois	10.9
		16-for-16, before the streak was snapped in	n the	9. Texas	10.5
	Elijah Sindelar completed 37 passes	second quarter against Minnesota.		<u>10. Virginia</u>	10.1
17 1	at Northwestern, tied for the 10th	• A strength heading into the Wisconsin gam			
	most completions in a game in	Boilermakers were 0-for-2 in the red zone ir eight-point road loss.		EFENSE MAKING PLAY Purdue's defense is nigh	
	school history.	Against Louisville, the Boilermakers were 3-1		aqo.	it and day norn a year
		and scored three touchdowns inside the 20-			pair of goal line stands
		line.			eigning Heisman Trophy
	Only nine quarterbacks in school	• Against Ohio, Purdue was 6-for-6 inside the		winner, Lamar Jackson.	
	history have passed for more yards	zone with three touchdowns and three field	d •⁻		t trips into the red zone
	in a game than Sindelar did at Northwestern last week.	goals.			ouchdowns and three field
	Northwestern last week.	• At Missouri, the Boilermakers were 4-for-4 i			ere from 23, 30 and 32
		red zone with four touchdowns.		yards.	
	Heading into the lowa game, eight	 Against Michigan, Purdue was 2-for-2 scorir inside the 20 yard line with a tauchdown and 		Louisville had four takes	
	of Purdue's 10 games have kicked	inside the 20-yard line with a touchdown ar			for a touchdown. On the
	off at 3:30 p.m. or later.	field goal. • Against Minnesota, Purdue was 4-for-5 in th		other three, the defense outs and came up with	e forced two three-and-
		zone with three touchdowns and a field goa			topped the Bobcats three
		• Purdue was 3-for-3 in the red zone at Rutge			er side of the field. Twice
	Through 10 games, Purdue's	with two field goals and a touchdown.			while the other was a sack
7/	defense has allowed two	• The Boilermakers were 4-for-4 in the red zo		on fourth down.	
	touchdowns or fewer in seven of	against Nebraska with three touchdowns ar	nda 🕩	Against Michigan, Purd	ue had a then-season-high
	them.	field goal and 4-for-4 against Illinois with tw	vo 1	four sacks, eight tackles	s for loss and forced seven
		touchdowns and two field goals.			fense also forced seven
	Purdue is sixth in the nation in red	• At Northwestern, Purdue was just 1-for-2 in		ounts.	6 6 L.
	zone scoring improvement from	red zone with a touchdown.	•/	Against Missouri, the de	
	last year.	Fourteen of Purdue's 21 red zone touchdow have some through the air		turnovers and seven pu Purdue held Minnesota	
	,	have come through the air. • In the red zone this season, Purdue is 26 for			linnesota's offense in the
		40 passing with 13 touchdowns and two			veek, the defense shut out
	Markus Bailey has the team lead	interceptions.		Wisconsin in the final 3	
	with five sacks through 10 games.	• David Blough is 17 for 24 with seven			d nine three-and-outs at
	The team leader a year ago	touchdowns and an interception, while Elija			punts on 14 possessions.
	finished with five.	Sindelar is 11 for 19 with seven scores and	an 이	Purdue held Nebraska t	o just 40 rushing yards on
		interception.		27 attempts.	
	Jared Sparks is the first true back-		• /	Against Illinois, the Boil	ermakers shut out the
	up QB in the country with a 100-	»Red Zone Scoring Improvement			ond half and allowed just
/ <u>/</u> 4	yard receiving yards in four years.	• Last season, Purdue scored on 75.7 percent		80 rushing yards.	- Particular Anglatana a
	TCU's Trevone Boykin had a 100-	zone trips. This year, the percentage is up to That is an increase of 13.5 percent.			ue limited the Wildcats to
	yard receiving game in 2013.	• Here is how Purdue's 13.5 percent red zone		six red zone trips.	vo total touchdowns on
		scoring percentage increase stacks up again		six reu zone trips.	
		rest of the country.		Dominant at Missouri	<u> </u>
	Purdue has held three straight				Missouri was something
	opponents under 100 yards	School Percent Incre			e team in a long while.
	rushing for the first time since		24.4		
	2004.			atistic	Best Since
	Sindelar is one of just two FBS			I-O Road 1st Qtr Lead	14-0 at Minn. (2007)
	starting quarterbacks who is) <u>3 FBS Yards Allowed</u>)-Pt. Road Win	197 vs. Ball State (2004)
	majoring in engineering.				41-13 at UCF (1999) 7 at Northwestern (1998)
	, , , , , , , , , , , , , , , , , , , ,			Pts Allowed on Road	
				5:17 D-T.O.P.	Pre-1997*
	Purdue ranks No. 1 in the nation in			Nost recent under 20 m	
	scoring defense improvement and			ichigan State in 2009	
	increased home attendance.			5	
		GETTING OFF THE FIELD ON 3RD DOWN		Purdue held Missouri to	
	D Know had 66 straight suches	• The defense is allowing first downs on 35.3		quarter, 91 at the half,	
	D.J. Knox had 66 straight rushes this season with zero for loss	percent of occasions. That ranks 45th in the		The defense forced five	
	before the streak was snapped	country.			e first down on a drive just
	at Northwestern. Dating to 2015,	• A year ago, the Boilermakers allowed third-		on one of 13 drives.	on a drive was six, which
	Knox had 79 straight carries	conversions on 49.2 percent of occasions, w ranked 125th.		ne most plays allowed happened just twice.	on a drive was six, which
	without being tackled in the	• Purdue's 13.9 percent improvement ranks			was 57 yards and ended
	backfield.	seventh in the country. Here is how that star		with an interception by	
		nationally.			st four first downs in the

5

ALPHABETICAL	
#11 David Blough	Sounds like Plow
#43 Andy Chelf	CH-elf (hard CH)
<u>#36 Danny Ezechukwu</u>	easy-CHOO-coo
#57 Semisi Fakasiieki SAH-ı	<u>mee-SI FHAK-uh-see-ECKI</u>
#20 Benaiah Franklin	BEN-nye-UH
#25 Tario Fuller	TAR-e-OH
<u>#50 Keiwan Jones</u>	KEY-wan
<u>#30 Tobias Larry</u>	TOE-by-US
<u>#1 Dedrick Mackey</u>	DED-rick
#21 Anthony Mahoungou	MA-hoon-GOO
#27 Navon Mosley	neh-VON
<u>#8 Josh Okonye</u>	OH-cone-Yeh
#13 Gelen Robinson	GEE-lynn
#38 Brennan Thieneman	THEEN-uh-MIN
#41 Jacob Thieneman	THEEN-uh-MIN
#32 Jack Wegher	weg-HER
#50 Bearooz Yacoobi	BEAR-rooz YA-coo-BI
<u>#54 Mike Zeigler</u>	ZEE-gler

NUMERICAL

<u>#1 Dedrick Mackey</u>	DED-rick
<u>#8 Josh Okonye</u>	OH-cone-Yeh
#11 David Blough	Sounds like Plow
<u>#13 Gelen Robinson</u>	GEE-lynn
#20 Benaiah Franklin	BEN-nye-UH
#21 Anthony Mahoungou	MA-hoon-GOO
#25 Tario Fuller	TAR-e-OH
#27 Navon Mosley	neh-VON
<u>#30 Tobias Larry</u>	TOE-by-US
#32 Jack Wegher	weg-HER
<u>#36 Danny Ezechukwu</u>	easy-CHOO-coo
<u>#38 Brennan Thieneman</u>	THEEN-uh-MIN
#41 Jacob Thieneman	THEEN-uh-MIN
#43 Andy Chelf	CH-elf (hard CH)
<u>#50 Keiwan Jones</u>	KEY-wan
<u>#50 Bearooz Yacoobi</u>	BEAR-rooz YA-coo-BI
<u>#54 Mike Zeigler</u>	ZEE-gler
#57 Semisi Fakasiieki SAH-r	mee-SI FHAK-uh-see-ECKI

first half and 10 for the game.

- The score was 21-0 before Purdue allowed its second first down.
- The defense picked off two passes and recovered a fumble.
- Only three receivers were able to catch a pass.

»Stout against Michigan

- Entering the Michigan game, the defense had just one sack and eight tackles for loss.
- In the first half against the Wolverines, the defense had three sacks and six tackles for loss. The Boilermakers finished with four sacks and eight tackles for loss.
- The defense also forced an interception and a fumble in the game.
- Michigan had just 131 total yards at the half.
- For the game, 25 of Michigan's 75 offensive plays (33.3 percent) were no gain, loss of yards or a turnover.

»Resilient against Minnesota

- Despite turning the ball over four times in the first half, Purdue's defense kept them in the game trailing just 14-6 at the half.
- All 14 first half Minnesota points were off Purdue turnovers
- On the other two first-half Purdue turnovers, the defense forced a three-and-out and forced and recovered a fumble.
- For the season, Purdue's defense has forced and recovered three fumbles inside its own 10-yard line

- The defense held Minnesota to just 1 of 13 on third downs of four or longer.
- The defense gave up just 101 passing yards on 11 of 25 (44.0 percent).
- With the game on the line and Minnesota driving for a tying score, Ja'Whaun Bentley picked off Conor Rhoda on fourth down and returned it 76 vards for a touchdown to seal the game.
- The defense forced three three-and-outs and seven total punts against the Gophers.
- In the second half when Purdue did not turn the ball over, it held Minnesota to 138 yards (82 rush, 56 pass) and three points.

»No Quit at Wisconsin

- After trailing 14-0 midway through the first guarter, the defense clamped down.
- From there, the defense held the Badgers to just three points while forcing a pair of punts and three turnovers.
- The defense also blocked a punt.
- Thanks to the defense, the Boilermakers' average starting field position was their own 40, even after recovering a fumble at Purdue's own 5-yard line.

»Tough at Rutgers

- Rutgers' had just one snap inside Purdue's 30 and none in the red zone. It is the first time since Purdue hosted Southeast Missouri State in 2011 that the Boilermakers held an opponent to zero red zone trips.
- The Scarlet Knights did not have a play on Purdue's side of midfield until about the 10-minute mark of the third quarter.
- The Boilermakers forced nine three-and-outs on 14 drives, a season high.
- The defense forced 12 punts, a season high.
- Purdue's defense held Rutgers to a combined -1 vard of offense in the second and fourth quarters.
- Rutgers had four drives in the fourth quarter (not including its drive that started in the third guarter and carried over into the fourth). Those four drives went for -2, -9, -3 and -4 yards, respectively.
- Of Rutgers 217 total yards of offense, 109 came on two plays. The other 53 plays combined for 108 yards, an average of 2.0 yards per play.

»Run-Stopping vs. Nebraska

- The defense allowed just 40 rushing yards on 27 attempts against the Huskers (1.5 average).
- The rushing total was the lowest Purdue has allowed in a game since allowing 39 on 22 attempts against Indiana State in 2013.
- The rushing total is the fewest against a Big Ten opponent since 2004 when the Boilermakers allowed just 18 yards on 17 carries at Penn State.
- Gelen Robinson was a huge part of the success as he racked up 5.5 tackles for loss, including 2.0 sacks.

»Backfield-Bound vs. Illinois

- The Boilermakers had season-highs with nine tackles for loss and five sacks against Illinois.
- The five sacks were Purdue's most since last season against Nevada when the Boilermakers also had five. The Boilermakers haven't had more than five in a game since Dec. 26, 2007 when Purdue got to Central Michigan's guarterback six times
- The nine tackles for loss are the most since having nine at Nebraska last season.
- The last time the Boilermakers had more than nine tackles for loss in a game was last year's

GAME NOTES - VS. IOWA

- Nevada game when the Boilermakers had 11. • The Boilermakers allowed just three points after the opening quarter, including none in the second half
- Purdue has now shut out opponents in 12 quarters this season.

»Field Goal Forcers at Northwestern

- The defense bend, but didn't break at Northwestern, limiting the Wildcats to two touchdowns and three field goals on six red zone trips
- The Boilermakers allowed just 94 yards on the ground, the fourth time this season the Boilermakers have held an opponent under 100 yards rushing. That's the first time since 2007 the Boilermakers have held four opponents under 100 rushing yards.
- The Boilermakers have made it three straight games holding an opponent under 100 rushing yards, the first time since 2004 against Notre Dame, Ball State and Wisconsin.

INTERCEPTION RETURNS

- Purdue has picked off seven passes and returned them 219 yards through the first 10 games.
- Purdue's interception return yardage already ranks
- 14th most for a single season in school history. • The total is just 12 yards shy of climbing into Purdue's all-time top 10.
- Here is how this season's number stacks up against the school top-10 list.

Yardage	Year
1. 353	1957
2. 323	2001
3. 288	1997
288	1998
5. 259	1952
<u>6. 254</u>	1999
7. 244	1969
<u>8. 237</u>	2012
<u>9. 235</u>	1977
10. 231	1980
<u>14. 219</u>	2017

MCCONNELL TO BROADCASTERS HALL OF FAME

- Joe McConnell, who served as the radio voice of Purdue football from 1994 to 2009, was inducted into the Indiana Broadcast Pioneers Hall of Fame on Nov. 3.
- McConnell enjoyed a long and distinguished career. Beyond Purdue, his experience included 23 seasons in the National Football League as the voice of the Denver Broncos (1969), Minnesota Vikings (1971-76 and 1985-87). Chicago Bears (1977-84), Indianapolis Colts (1992-94) and Tennessee Oilers (1997-98); seven seasons in the National Basketball Association as the voice of the Phoenix Suns (1970-72) and Indiana Pacers (1972-77); and seven seasons in Major League Baseball as the voice of the Minnesota Twins (1978-79) and Chicago White Sox (1980-84).
- McConnell also spent five seasons (1991-95) as lead voice for the NBA's National Game of the Week. He has broadcast three Super Bowls, the NBA and ABA championships, the NBA All-Star Game and the American League Championship Series
- Additionally, McConnell broadcast Northwestern football (1988) and Indiana State (1978-79), DePaul (1984-88), Illinois (1987-88), Notre Dame (1987-88) and Northwestern men's basketball (1989-94).



- Upon his retirement as the voice of the Boilermakers, Purdue Athletics named the visiting team radio booth at Ross-Ade Stadium for McConnell.
- McConnell is a 1962 graduate of Franklin College. His broadcasting career began in 1962 at Purdue's campus radio station, WBAA. He served as assistant sports information director at Purdue from 1965 to 1967.

NATION'S LARGEST ATTENDANCE INCREASE

- Purdue averages 12,589 more fans per home game this year than last. That is the biggest increase per game of any team from last year to this year.
- Below is a chart of all teams with increases of at least 5,000.

School	Increase
<u>1. Purdue</u>	12,589
2. Akron	9,138
<u>3. Florida Atlantic</u>	7,386
<u>4. Penn State</u>	6,447
5. Coastal Carolina	6,369
6. San Diego State	6,148
7. Colorado State	5,725
8. Iowa State	5,374

RECOVERING FUMBLES IN PURDUE TERRITORY

- Purdue has recovered nine fumbles this season.
- Three of those nine recoveries have been inside Purdue's 5-yard line, while another was recovered inside the Boilermaker 10.
- Six of Purdue's fumble recoveries have come in Purdue territory and all have been inside the Boilermaker 40-yard line.
- Another fumble occurred at the opponent's 47yard line.

ROAD SECOND HALVES

- Purdue has allowed just 16 points in road second halves this season.
- The defense did not allow a point in a road second half until Rutgers' second possession of the third guarter.
- The Boilermakers shut out Missouri on the road in week three in the second half.
- At No. 7 Wisconsin, the Boilermakers kept the Badgers off the board in the final 30 minutes.
- At Northwestern, Purdue kept the Wildcats out of the end zone in the second half, but did allow three field goals.
- In road second halves, Purdue has four takeaways with three interceptions and a fumble recovery.

BLOCKING PUNTS

- Purdue, more specifically **Garrett Hudson**, has blocked two punts this season.
- The team blocked punt total is tied for seventh in the country.
- Utah State, Northern Illinois, Arizona State and North Texas have the national lead with four blocked punts this season.
- Hudson has already tied Purdue's single season record with the two blocked punts.
- Nationally, Hudson is one of 17 players with two blocked kicks of any kind. Justin Lawler of SMU leads the way with three.
- Hudson and Maryland's Chandler Burkett are the

only players in the Big Ten with two blocked kicks this season.

SUCCESS WHILE PUNTING

- Joe Schopper has punted 53 times this season for 2,196 yards, an average of 41.4 yards per kick.
- This year, he has 13 punts of 50+ yards (24.5 percent), while 20 of his punts have been downed inside the 20 (37.7 percent). Thirty-one punts have been caught for a fair catch (58.5 percent).
- At Rutgers, Schopper had two punts go into the end zone for touchbacks, his first two of the season.
- For his career, Schopper has 167 punts. Of those, 64 punts have been downed inside the 20 (38.3 percent), 33 punts of 50+ (19.8 percent), 64 have been fair caught (38.3 percent).
- For his career, he averages 40.7 yards per punt, which is seventh in school history.

»Moving Up Career Punts List

• Here is how Joe Schopper's 167 career punts rank against other punters in school history.

<u>Pla</u>	yer	Total
<u>3.</u>	Scott Lougheed (1969-71)	190
4.	Danny Rogers (1996-99)	175
5.	Rod Deignan (1992-95)	174
6.	Dave Eagin (1975-78)	167
	Joe Schopper (2015-pres.)	167
<u>8.</u>	Brent Slaton (2002-03)	141
9.	Norman Montgomery (1950-5	<u>2) 135</u>
10		120

 10. Russ Pfahler (1962-64)
 128

TEAM FUMBLE RECOVERIES

• Purdue has recovered nine fumbles this season through 10 games. Here is how that stacks up against the last 20 previous **full seasons**.

Year	Total
2017	9
2016	4
2015	9
2014	9
2013	7
2012	11
2011	9
2010	11
2009	12
2008	10
2007	13
2006	17
2005	10
2004	7
2003	14
2002	9
2001	9
2000	10
1999	12
1998	19
1997	12

DELLINGER MOVING UP CAREER LIST

 Sophomore kicker J.D. Dellinger has 17 made field goals in his young career, including seven this season. Here is how that stacks up historically at Purdue.

Player	Total
8. Tim Clark (1981-83)	22
Joe O'Leary (1991-92)	22
Brad Bobich (1992-95)	22
<u>11. J.D. Dellinger (2016-pres.)</u>	17

GAME NOTES - VS. IOWA

12. Skip Ohl (1958, 61-62) 16 Rick Anderson (1980-81) 16 Larry Sullivan (1988-90) 16 15. Steve Schmidt (1972-75) 15 16. Mike Rendina (1984) 14 17. Shane Ryan (1996-98) 13 18. Bob Griese (1964-66) 10 Jeff Jones (1968-70) 10 Berin Lacevic (2002-03) 10

DEFENSE TOUGH ON THE ROAD

- The Boilermakers have played four road games this season - at Missouri, at No. 7 Wisconsin and at Rutgers.
- In those games, the Boilermakers have allowed just 14.3 points per game, including just 16 total points in second halves.
- The Boilermakers have six takeaways in road games with three interceptions and three fumble recoveries.
- In road games, the Boilermakers have forced 29 punts this season an average of 7.3 per game.
 The Boilermaker defense has allowed just six touchdowns on the road this season and three have been in first quarters.
- Purdue's defense has allowed just 56 first downs on the road this season, an average of 14.0 per game.
- On the road, Purdue's defense has allowed just three points in the fourth quarter, which came at Northwestern, and just 178 total yards in the final 15 minutes. That is 44.5 yards per road fourth quarter.
- Entering this week, Missouri's offense ranks 10th nationally, Wisconsin's 37th, Rutgers' is 126th and Northwestern's is 62nd.

PURDUE CAREER INTERCEPTIONS CHART

• Below is the **interceptions** list for current Boilermakers.

Player	'14	'15	'16	'17	Total
Markus Bailey	-	0	4	1	5
Danny Ezechukwu	1	1	0	1	3
Ja'Whaun Bentley	1	0	0	1*	2
Jacob Thieneman	-	0	1	1	2
Antonio Blackmon	-	0	1	0	1
Kamal Hardy	-	-	0	1	1
Josh Hayes	-	-	1	0	1
Da'Wan Hunte	0	0	0	1	1
Navon Mosley	-	-	0	1	1
C.J. Parker	-	-	1	-	1
Gelen Robinson	0	0	1*	0	1
*returned for touchdo	wn				

HOPKINS AND HERDMAN

- Junior Cole Herdman and sophomore Brycen Hopkins entered the season as the top returning Power Five Conference touchdown-catching tight end duo after combining for seven TD grabs in 2016.
- No returning Power Five tight end had more touchdown catches than Hopkins' four last year.
 This season. Herdman and Hopkins have
- combined for 32 catches for 559 yards and six touchdowns.
- Twelve of Herdman's 13 catches have been for first downs, while 12 of Hopkins' 19 catches have moved the chains. Two of Hopkins' other grabs are for touchdowns on -& goal situations.
- Herdman missed the Nebraska game with an injury.



- Purdue's defense has 16 takeaways through the first 10 games with nine fumble recoveries and seven interceptions.
- The Boilermakers had recovered at least one fumble through the first six games. The last time that happened to start a season was 2002 when the Boilermakers recovered exactly one in each of the first six games.
- Purdue's nine fumble recoveries through six games were more than any other Purdue team since before 1980.
- Below is a list of how many takeaways the Boilermakers have had through their first 10 games over the last 20 years.

Year	FR	INT	Total
2017	9	7	16
2016	3	8	11
2015	7	12	19
2014	6	9	15
<u>2013</u>	5	9	14
2012	7	11	18
<u>2011</u>	4	7	10
2010	9	9	18
2009	9	10	19
2008	7	8	15
2007	12	13	25
2006	8	9	17
2005	8	11	19
2004	5	8	13
2003	12	13	25
2002	7	11	18
2001	17	18	35
2000	8	7	15
1999	10	14	24
1998	12	11	23

• The Boilermakers had multiple takeaways in each of their first six games, before not recording one at Rutgers or against Nebraska.

• The last time Purdue had multiple takeaways in each of its first six games to start a season was 1988. See the chart below.

2017				
Opponent	FR	INT	Total	
vs. No. 16 Louisville	3	0	3	
Ohio	2	0	2	
at Missouri	1	2	3	
No. 8 Michigan	1	1	2	
Minnesota	1	1	2	
at No. 7 Wisconsin	1	2	3	

	1988		
Opponent	FR	INT	Total
No. 20 Washington	0	3	3
Ohio	3	3	6
at No. 8 Notre Dame	1	1	2
Minnesota	1	3	4
at Illinois	2	0	2
at Ohio State	1	2	3

TOTAL DEFENSE UNDER 220 YARDS

- The Purdue defense held Missouri to 203 yards and Rutgers to 217 yards, both on the road.
- The last time the Boilermakers held a team under 220 yards of total offense prior to this season was Sept. 1, 2012 when Purdue limited FCS Eastern Kentucky to 190 total yards.
- In 2011, Purdue held Southeast Missouri to 153 yards and Minnesota to 213 yards. That's the last time the Boilermakers held two opponents in a season under 220 yards.

- The last time Purdue held two FBS opponents under 220 yards of total offense was 2004 when the Boilermakers held Syracuse and Ball State each to 197 yards in back-to-back weeks to open the season.
- The last time Purdue held multiple Power Five conference teams to less than 220 total yards of offense in a season was 2003. That year, Arizona gained just 174 yards, Illinois was held to 191 yards and Penn State had just 204 yards of total offense.
- Prior to this season, the last time Purdue held an opponent under 220 yards in a road game was 2002 at Notre Dame when the Fighting Irish gained just 203 yards.
- Since 1973, the closest Purdue has been to holding multiple opponents under 220 total yards on the road was 1979 when the Boilermakers held Indiana to 220 and Michigan State to 223.

»Also 250 Yards Or Less

- In Purdue's game against Illinois, the Boilermakers held the Fighting Illini to 250 total yards of offense.
- The last time a Purdue team held three opponents to 250 total yards or less in a season was 2003 when the Boilermakers did so against four teams. That year, Purdue held Wake Forest to 244, Arizona to 174, Illinois to 191 and Penn State to 204.

ROBINSON ADDING HIS NAME TO HISTORY

- Gelen Robinson had 5.5 tackles for loss, including 2.0 sacks against Nebraska.
- His tackles for loss are the fifth most by a Boilermaker in a single game in school history.

Name	Opponent, Date	TFLs
Jeff Zgonina	Northwestern, 10/3/1992	7.0-22
Rob Ninkovich	at Indiana, 11/19/2005	7.0-23
Tom Kingsbury	at Northwestern, 11/1/1980	6.0-42
Akin Ayodele	at Cincinnati, 9/2/2001	6.0-26
Gelen Robinso	n Nebraska, 10/28/2017	<u>5.5-16</u>

• For his career, Robinson now has 30.5 career tackles for loss, which ranks 17th in school history.

Name

Name	IFLS
<u>12. Tom Kingsbury (1977-80)</u>	38.0
13. Craig Terrill (2000-03)	35.5
Cliff Avril (2004-07)	35.5
15. Brandon Villareal (2002-05)	35.0
Jake Replogle (2013-16)	35.0
17. Gelen Robinson (2014-pres.)	30.5
18. Marcus Jackson (1976-79)	29.0
<u>19. Kevin Holley (1983-86)</u>	28.0
Chike Okeafor (1994-98)	28.0

TEL

 Robinson also added his name to Purdue's top-20 list for career sacks after adding 2.0 to his career total against Nebraska.

Name	Sacks
<u>13. Frank Kmet (1988-91)</u>	14.0
14. Cliff Avril (2004-07)	13.0
Mike Neal (2006-09)	13.0
16. Jerrol Williams (1985-88)	12.5
<u>17. Brandon Villarreal (2002-05)</u>	11.5
18. Gerald Gooden (2008-11)	11.0
19. Gelen Robinson (2014-pres.)	10.5
20. Tony Visco (1984-87)	10.0
Matt Mitrione (1998-2001)	10.0
Ryan Russell (2011-14)	10.0

GAME NOTES - VS. IOWA

► BROHM'S RECORD AGAINST OPPONENTS

Alabama	0-1
Army	1-0
Bowling Green	1-0
Central Michigan	1-0
Florida Atlantic	2-1
Florida International	2-0
Houston Baptist	1-0
Illinois	1-1
Indiana	0-1
lowa	0-0
Louisiana Tech	2-2
Louisville	0-1
LSU	0-1
Marshall	3-0
Miami (OH)	2-0
<u>Michigan</u>	0-1
Middle Tennessee	2-1
Minnesota	1-0
Missouri	1-0
Navy	1-0
Nebraska	0-1
North Texas	2-0
Northwestern	0-0
Ohio	1-0
Old Dominion	3-0
Rice	2-0
Rutgers	0-1
South Florida	1-0
Southern Miss	1-0
UAB	0-1
UTEP	1-0
UTSA	1-0
Vanderbilt	1-1
Wisconsin	0-1
TOTAL	34-15

PURDUE CAREER FUMBLE CHARTS

• Below is the **forced fumbles** list for current Boilermakers.

Player	'14	'15	'16	'17	Total
Danny Ezechukwu	2	1	0	1	4
Gelen Robinson	0	1	1	1	3
Ja'Whaun Bentley	0	0	0	2	2
Antoine Miles	0	2	0	0	2
Lorenzo Neal	-	-	0	2	2
Markus Bailey	-	0	0	1	1
Derrick Barnes	-	-	-	1	1
Da'Wan Hunte	0	1	0	0	1
Austin Larkin	-	-	0	1	1

• Below is the **fumble recoveries** list for current Boilermakers.

'14	'15	'16	'17	Total
0	1*	0	3	4
3	0	0	0	3
-	0	0	1	1
-	-	0	1	1
0	1	0	0	1
-	-	0	1	1
-	-	0	1	1
0	0	1	0	1
0	0	0	1	1
-	0	0	1	1
-	0	1	0	1
	'14 0 3 - - 0 - 0 0 0 - -			

*returned for touchdown

SCOOPING FUMBLES EZ FOR DANNY E.

• Senior defensive end **Danny Ezechukwu** has three fumble recoveries through the first 10 games. That is tied for the second most of any other player in the nation through the first 11 weeks of the season.

- Ezechukwu has fumble recoveries against Louisville, Ohio and Michigan.
- The Purdue record for fumble recoveries in a season is four by Jim Wood (1974), Freddie Arrington (1977), Mike Marks (1980), Niko Koutouvides (2001), Shaun Phillips (2001) and Brandon Erwin (2006).
- Ezechukwu has four career fumble recoveries, which is three shy of Purdue's career record.

FEWEST POINTS ALLOWED THROUGH 10 GAMES

• Purdue has allowed 193 points through the first 10 games of the season. That is the fewest since 2004 when the Boilermakers gave up 155 to that point. Here is a chart of the last 20 years.

Year	Pts Allowed Through 10 Gms
2017	<u> 193 (19.3)</u>
2016	384 (38.4)
2015	344 (34.4)
2014	319 (31.9)
2013	380 (38.0)
2012	296 (29.6)
2011	261 (26.1)
2010	276 (27.6)
2009	288 (28.8)
2008	269 (26.9)
2007	222 (22.2)
2006	258 (25.8)
2005	295 (29.5)
2004	155 (15.5)
2003	160 (16.0)
2002	212 (21.2)
2001	221 (22.1)
2000	219 (21.9)
1999	253 (25.3)
1998	211 (21.1)

- Among first year head coaches, Jeff Brohm's 193 points allowed through 10 games is the best by a Purdue team under a first year head coach since Alex Agase's 1973 Boilermakers.
- See the list below for full rankings of Purdue coaches in the last 70 years.

Pts Allowed Through 10 Gms Coach,Year Jeff Brohm, 2017 193 (19.3) Darrell Hazell, 2013 380 (38.0) Danny Hope, 2009 <u>288 (28.8)</u> Joe Tiller, 1997 240 (24.0) Jim Colletto, 1991 248 (24.8) Fred Akers, 1987 250 (25.0) Leon Burtnett, 1982 311 (31.1) Jim Young, 1977 <u>226 (22.6)</u> Alex Agase, 1973 190 (19.0) Bob DeMoss, 1970 179 (17.9) *Jack Mollenkopf, 1956 122 (13.6) *Stu Holcomb, 1947 130 (14.4)

*Scores reflect full nine-game season

- The most points the Boilermakers have allowed in a game through the 10 games this season is 35 and that came in the opener.
- The last time Purdue did not allow more than 35 points in a game through the first 10 of a season was 2004. That year, the Boilermakers first 10 games were Syracuse, Ball State, at Illinois, at Notre Dame, at Penn State, No. 10 Wisconsin, No. 13 Michigan, at Northwestern, at No. 20 lowa and Ohio State.

FIRST YEAR FBS COACHES SCORING DEFENSE

 Jeff Brohm's Boilermakers are allowing 19.3 points per game, which is tied for the 19th best in the country overall.

- Among head coaches in their first year at a
- school, that is second best in the country. • Below is a chart of the 22 new full-time head
- Below is a chart of the 22 new full-time head coaches and their scoring defense per game, as well as the school's per game difference from the previous year ('-' indicates fewer points allowed this season than last).

DPPG	Difference
	-12.6
	-19.0
	+3.6
	-11.7
	-1.7
	-9.6
	-0.3
24.3	+0.8
25.0	-1.6
25.3	-9.5
26.2	-13.6
26.5	+8.1
27.3	+0.1
27.4	-1.4
27.6	+7.8
29.4	-13.2
30.1	-11.3
31.3	+4.4
34.9	+5.9
36.3	+7.3
39.4	+11.3
43.9	+9.2
	25.0 25.3 26.2 27.3 27.4 27.6 29.4 30.1 31.3 34.9 36.3 39.4

DEFENSE AGAINST BIG TEN TEAMS

- Purdue's defense has allowed just 134 points in seven Big Ten games this season - 19.1 points per game.
- The defense has allowed 17 points or less in four of the last six Big Ten games. Below is a chart of total Big Ten games Purdue has allowed 17 or less points per year over the last 20 years.

Year	Total
2017	4
2016	0
2015	0
2014	0
2013	1
2012	1
2011	2
2010	2
2009	1
2008	3
2007	3 2 3
2006	3
2005	2
2004	4
2003	6
2002	4
2001	3
2000	1
1999	0
1998	3

• The last time Purdue's defense held an opponent to 17 or less points in three straight conference games, as Purdue did against Minnesota, Wisconsin and Rutgers this season, was 2003. That year, the Boilermakers held their last four opponents (Northwestern, No. 10 lowa, at No. 4 Ohio State and at Indiana) all to 17 or less points.

CAREER RUSHING YARDS LIST

• Markell Jones made his way into the Purdue top 20 in career rushing yards with 68 yards on the

GAME NOTES - VS. IOWA

- ground at Rutgers.
- Below shows where Jones ranks in program history.

1,911
1,802
1,765
1,677
1,661
1,624
1,605
1,588

BRING THE BALL BY BENTLEY? BEWARE.

- Senior linebacker **Ja'Whaun Bentley** forced two fumbles against Louisville in the opener, both recovered by the Boilermakers.
- Bentley is one of just four players in the country who forced two fumbles in the first week of the season.
- He is one of just two who did so against a Power Five Conference team.

Player	School
Ja'Whaun Bentley	Purdue
Curtis Akins	Memphis
Warren Long	Northwestern
Dante Sawyer	South Carolina

SHARING IS CARING

- Purdue's quarterbacks have been among the best in the country at spreading the ball around to different receivers.
- Through 10 games, the Boilermakers are
- averaging 8.9 receivers catching a pass per game. • Against Louisville, nine receivers caught at least one pass.
- Against Ohio, six Boilermakers caught a pass.
- At Missouri, 13 different Purdue players caught a pass.
- Against Michigan, seven Boilermakers caught a pass.
- In Purdue's win over Minnesota, nine receivers had at least one catch.
- At Wisconsin, Purdue had seven players catch at least one pass.
- At Rutgers, 10 players caught at least one pass.
- Eight Boilermakers caught passes against Nebraska.
- Nine Boilermakers had at least one catch against Illinois.
- Purdue had 11 players catch a pass at Northwestern.
- A total of 17 players have caught at least one pass for Purdue through the first 10 games.

Team	Average Receivers/Game
Washington State	9.9
Texas	9.7
Eastern Michigan	9.3
TCU	9.2
Western Kentucky	9.2
Troy	9.0
Purdue	<u>8.9</u>
Temple	8.6
Michigan State	8.1
Kansas	8.0

»Also Sharing Touchdowns

Jackson Anthrop leads the way with five receiving touchdowns, but seven Boilermakers have caught at least one touchdown this year.
Brycen Hopkins, Cole Herdman and Anthony Mahoungou all have three this year, which is second on the team.



→ WHAT A DIFFERENCE A YEAR MAKES	5	
Category	2016	2017
Points Allowed/Game	38.3	19.3
Fumble Recoveries (Season)	4	9
Forced Fumbles (Season)	1	9
Opponent Yards/Rush	5.2	3.7
Rush Yards Allowed/Game	238.4	139.4
Comparative Rushing/Game	-142.2	+8.0
Comparative Points Off TOs/Game	-7.6	+2.1
Turnover Margin/Game	-1.4	+0.1
Red Zone Scoring Offense	76%	89%
Red Zone Touchdown Offense	51%	57%
Kickoff Touchbacks	7	31
50+ Yard Punts	8	13
Completion Percentage	56.0	59.6

	NCAA Rank	NCAA Rank
Category	2016	2017
Third Down Conversion % Defense	125	45
Fourth Down Conversion %	90	46
Completion Percentage	90	58
First Down Offense	81	50
Fumble Recoveries	116	19
Net Punting	59	51
Passes Had Intercepted	127	85
Red Zone Defense	102	40
Red Zone Offense	125	26
Rush Defense	115	36
Rushing Offense	125	83
Scoring Defense	117	19
Tackles For Loss Allowed	62	24
Team Passing Efficiency	107	81
Team Passing Efficiency Defense	99	60
Total Defense	91	44
Turnover Margin	128	58
Turnovers Gained	95	47
Turnovers Lost	126	61

• Richie Worship has a pair of touchdown catches.

Third Down Conversion % Defense

Takeaways (First 10 Games)

Average Home Attendance

Punts Forced (First 10 Games)

Interceptions Thrown (First 10 Games)

Passing Touchdowns (First 10 Games)

- D.J. Knox and Jarrett Burgess both have one touchdown catch this season.
- Gregory Phillips, while he doesn't have a touchdown catch, does have a two-point conversion reception. That catch gave Purdue a seven-point lead over Minnesota in the final minutes.

CONSECUTIVE GAMES WITH A TD PASS

- David Blough had thrown a touchdown pass in 15 straight games, before the streak ended against Michigan. That was the fourth longest active streak among FBS quarterbacks.
- Blough is the first Purdue quarterback to throw a touchdown pass in at least 15 consecutive games since Drew Brees had a touchdown pass in 18 straight games in 1998 and 1999. Brees had a TD pass in all 13 games in 1998 and the first five games of 1999.
- The Boilermakers had thrown at least one touchdown pass in 22 straight games before being kept out of the end zone at Wisconsin.
- After the Wisconsin game, Blough threw a touchdown pass at Rutgers and against Nebraska
- He did not have a touchdown pass against Illinois POWER FIVE PACKED SCHEDULE before leaving with a season-ending injury.

BLOUGH A TOP-20 FINALIST FOR GOLDEN ARM

- David Blough was named one of 20 candidates for the Johnny Unitas Golden Arm Award.
- The cut to 20 individuals was made Oct. 11.

BLOUGH NAMED A MANNING STAR OF WEEK

- For his performance against Ohio, David Blough was named one of eight Manning Stars of the Week
- Blough had the highest guarterback rating in the country for the week (minimum of five action plays) with a rating of 99.4.

BLOUGH ADDS NAME TO COMPLETION % CHART

- Blough finished his season completing 102 of 157 passes, a 65.0 percent completion rate.
- The school single season list requires at least 150 attempts to qualify. Blough's 65.0 percent clip ranks third in school history for a single season behind only Mark Herrmann's 1980 season where he completed 65.8 percent and Robert Marve's 2012 season where he completed 65.6 percent of his passes.

CAREER RUSHING TOUCHDOWNS LIST

35.3

10

18

16

62

47,040

49.2

20

21

11

51

34,451

- Markell Jones added his name to Purdue's list in the final game of the season last year.
- Jones was injured against Louisville and missed the Ohio, Missouri and Michigan games this season.
- He was back for the Minnesota game and scored the game's winning touchdown on a 12-yard run around the right side to move into a tie for 13th in school history.

19

9. Stan Brown (1968-70)

<u>51 5tan 516111 (1566 76)</u>	
<u>10. Otis Armstrong (1970-72)</u>	17
11. Wally Jones (1978-81)	16
Tony Butkovich (1943)	16
13. Mark Vitali (1974-76)	15
Jimmy Smith (1979-81)	15
Mel Gray (1982-83)	15
Montrell Lowe (1999-2002)	15
Ralph Bolden (2008-09; 11-12)	15
Markell Jones (2015-pres.)	15
<u>19. Bob Jarus (1957-59)</u>	14
Bob Griese (1964-66)	14
James Medlock (1984-87)	14
Drew Brees (1997-2000)	14
	14

- With Louisville and Missouri on Purdue's nonconference schedule, the Boilermakers face 11 teams from Power Five conferences this season.
- The Boilermakers are the only team in the Big Ten with at least 11 opponents from Power Five conferences.
- Only three other teams in the country have 11 Power Five (including Notre Dame) programs on the schedule.
- Texas faces the full Big 12 slate, as well as Maryland and USC.
- California's schedule features nine Pac-12 opponents as well as North Carolina and Ole Miss
- USC's schedule features nine Pac-12 opponents as well as Texas and Notre Dame.

»Highly-Ranked Foes, Too

- The Boilermakers faced three top-16 teams through the first six games of the season, including two in the top eight.
- The Boilermakers are one of just three teams in the country who faced three top-16 foes through the first 16 games.
- Clemson and Mississippi State are the other two teams to face the difficult feat.

- Clemson faced the No. 13, No. 14 and No. 12 teams, while Mississippi State faced the No. 12, No. 11 and No. 13 teams early in the season. Purdue's opponents have been ranked No. 16,
- No. 8 and No. 7. Brohm is the only head coach in his first year at the new institution in that group.
- Northwestern, while not ranked in the AP poll, was ranked 25th in the College Football Playoff poll when the Boilermakers travelled to Evanston.

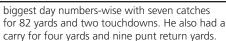
DEFENSE FORCING 3-AND-OUTS

2017 Average Per Game (thru Nov. 11, 2017 games)

Avg.	Team (No./Games)	Pct. of d	rives
6.50	Indiana (65/10)	65-149	43.6
6.40	Michigan (64/10)	64-122	52.4
6.30	Northern Illinois (63/10)	63-151	41.7
5.80	Texas A&M (58/10)	58-136	42.6
5.60	Auburn (56/10)	56-126	44.4
5.60	Clemson (56/10)	56-130	43.1
5.40	Texas (54/10)	54-140	38.6
5.22	Georgia Tech (47/9)	47-114	41.2
5.20	Mississippi State (52/10)	52-127	40.9
5.10	Appalachian State (51/10)	51-127	40.2
5.10	San Diego State (51/10)	51-119	42.9
5.10	Alabama (51/10)	51-122	41.8
5.10	Penn State (51/10)	51-128	39.8
5.00	Syracuse (50/10)	50-137	36.5
4.80	West Virginia (48/10)	48-141	34.0
4.70	TCU (47/10)	47-125	37.6
4.70	Virginia (47/10)	47-131	35.9
4.70	Tennessee (47/10)	47-131	35.9
4.67	UTSA (42/9)	42-104	40.3
4.60	Southern Miss (46/10)	46-123	37.4
4.50	Wisconsin (45/10)	45-113	39.8
4.50	Utah (45/10)	45-123	36.6
4.50	Eastern Michigan (45/10)	45-137	32.8
4.40	Minnesota (44/10)	44-118	37.3
4.40	Western Kentucky (44/10)	44-121	36.4
4.40	lowa State (44/10)	44-131	33.6
4.30	Duke (43/10)	43-126	34.1
4.30	UAB (43/10)	43-135	31.9
4.11	UCF (37/9)	37-115	32.2
4.11	Houston (37/9)	37-118	31.4
4.10	Purdue (41/10)	41-121	33.9

NEWCOMER NUMBERS

 Purdue had 16 newcomers (freshmen, transfers, 2016 newcomers who redshirted last year) play in the season opener. Seven more played against Ohio, including three true freshmen. Redshirt freshman Jackson Anthrop had the



- Junior college transfer wide receiver **Isaac Zico**, a junior, had two catches for 12 yards.
- Freshman **KeyRon Catlett** had four kickoff returns for 51 yards.
- **Spencer Evans**, a junior kicker who transferred from Baylor, made two extra points and put three of his five kickoffs into the end zone for touchbacks.
- Grad transfer linebacker **T.J. McCollum** tied for second on the team with nine tackles.
- Grad transfer cornerback **Josh Okonye** tied for second on the team with nine tackles, including 1.0 for loss.
- Junior college transfer safety **T.J. Jallow** had six tackles.
- Grad transfer right tackle **David Steinmetz**, Northern Illinois transfer left guard **Shane Evans** and redshirt freshman left tackle **Grant Hermanns** all started on the offensive line.
- Redshirt freshman **Jared Sparks** played for the first time at quarterback and receiver against Ohio. He finished the game with four carries for 24 yards.
- Freshman **Derrick Barnes** played his first game against Ohio. In his second game at Missouri Barnes tied for second on the team with five tackles.

HONORING BOB DEMOSS

- Throughout the 2017 season, the Boilermakers are honoring Bob DeMoss, the patriarch of the Cradle of Quarterbacks and a member of the Purdue Intercollegiate Athletics Hall of Game with a helmet sticker and a flag atop section 101 of Ross-Ade Stadium. DeMoss, a former Boilermaker quarterback and head coach, passed away July 23 at age 90.
- DeMoss initially gained fame as a freshman at Purdue in 1945. He helped the Boilermakers win their first four games and move into the national rankings at No. 9. Their next opponent was fourth-ranked Ohio State on Oct. 20 in Columbus. Purdue raced to a 28-0 lead and went on to an improbable 35-13 victory before 73,585 fans, the most ever to watch the Boilermakers at that time.
- DeMoss went on to be Purdue's primary quarterback through 1948, passing for 2,759 yards and 23 touchdowns during his career, and then played professionally with the New York Bulldogs in 1949.
- DeMoss subsequently embarked on a 42-year tenure at Purdue as an assistant coach (1950-69), head coach (1970-72) and assistant athletics director (1973-92). Along the way, he recruited and developed many members of the Cradle -Dale Samuels, Len Dawson, Bob Griese, Mike Phipps and Gary Danielson - earning fame as a "guarterback architect."
- DeMoss was the last quarterback to coach the Boilermaker until head coach Jeff Brohm.



JOE TILLER: 1942-2017

• Joe Tiller, one of the most beloved and popular figures in Purdue Athletics history, passed away

- Sept. 30 at the age of 74 in Buffalo, Wyoming. • Tiller served as the Boilermakers' head football
- coach from 1997 to 2008. The winningest coach in school history, he posted an 87-62 record, including 53-43 in Big Ten Conference games. Tiller's 149 games coached are the most in Purdue annals.
- Prior to Tiller's hiring in November of 1996, Purdue football had played in a total of five bowl games. In the preceding 15 years, the Boilermakers managed merely a 54-107-5 record.
- Tiller introduced the spread offense to Purdue, featuring three, four, even five wide receivers and forcing defenses to cover the field from sideline to sideline. It was a radical change from the smash-mouth Big Ten style and, in the basketball-crazed state of Indiana, was dubbed affectionately "basketball on grass."
- The result was 10 bowl games, including the 2001 Rose Bowl, an average of more than seven wins per season and a Big Ten championship in 2000.
- Tiller coached 53 Purdue players who went on to the National Football League, six All-Americans and two Academic All-Americans.
- Tiller was recognized as the 1997 Big Ten and national Coach of the Year.
- In addition to the Rose Bowl, the Boilermakers played in the 1997 Alamo, 1998 Alamo, 2000 Outback, 2001 Sun, 2002 Sun, 2004 Capital One, 2004 Sun, 2006 Champs Sports and 2007 Motor City bowls.
- Purdue was nationally ranked in the Associated Press poll for 80 weeks – tied for the most under any coach in school history – including a high of No. 5 during the 2004 season.
- Tiller topped Jack Mollenkopf for the most wins by a Purdue coach with his 85th victory – a 32-25 verdict over Central Michigan at Ross-Ade Stadium on Sept. 20, 2008.
- Tiller served as head coach of the East team in the 2015 East-West Shrine Game and earned a 45-27 victory. He played for the West team in 1963 and became just the fifth individual to both play and coach in the Shrine Game.
- From 1983 to 1986, Tiller was assistant head coach, defensive coordinator and defensive line coach at Purdue under Leon Burtnett.
- In January of 2008, Tiller was awarded the Order of the Griffin, one of Purdue's highest honors, given to individuals whose commitment to the university goes well beyond the call of duty, and whose strength and vision have greatly benefited the institution. He was appointed head coach emeritus by the board of trustees Nov. 21, 2008.
- Tiller was inducted into the Indiana Football Hall of Fame in 2012 and the Purdue Intercollegiate Athletics Hall of Fame in 2013. Joe Tiller Drive, located immediately north of Ross-Ade Stadium, was named in his honor in 2015.
- Tiller's 18-year head coaching record, including six seasons at Wyoming from 1991 to 1996, was 126-92-1, a .578 winning percentage.



SURE-HANDED HERDMAN

• Junior tight end **Cole Herdman** has caught at least one pass in 26 straight games.

GAME NOTES - VS. IOWA

- In that span, he has 60 catches for 699 yards and seven touchdowns.
- He extended the streak in the opener with an 11yard reception from David Blough in the second quarter against Louisville.
- Against Ohio, Herdman's streak continued with a 62-yard touchdown reception from Blough in the second quarter. It was the longest reception of his career.
- At Missouri, the streak continued when Elijah Sindelar hit him for a 54-yard gain in the second quarter. It was the second longest reception of his career and the longest non-touchdown catch.
- Against Michigan, Herdman caught a 13-yard pass from Elijah Sindelar in the second quarter, which set up a J.D. Dellinger field goal.
- Against Minnesota, he caught a 20-yard touchdown on Purdue's second play of the game to extend his streak.
- At Wisconsin, he extended his streak with 18 seconds left in the half, which helped set up a field goal.
- At Rutgers, he extended the streak on the third play of the game with a six-yard reception.
- After missing the Nebraska game, Herdman came back in a limited role against Illinois and caught a 3-yard touchdown pass in the fourth quarter from Elijah Sindelar.
- At Northwestern, the streak was extended in the third quarter on a 5-yard completion.
- Herdman has 16 catches this year. His first 11 went for first downs, before he was held two yards short on his reception at Rutgers. In all, 13 of his 16 catches have been for first downs.

LONG DRIVE CONTEST

- The Boilermakers have 27 touchdown drives on the season. Of those 27, 17 have been at least 60 yards.
- Purdue's longest touchdown drive this season is 97 yards, which came against Ohio. The Boilermakers went 9 plays, 97 yards in 4:03 capped by a 1-yard Tario Fuller touchdown run.
- At Missouri, Purdue had its second longest touchdown drive of the year, marching 96 yards for the score. That drive was 13 plays, 96 yards in 6:59 capped by a **Richie Worship** 3-yard touchdown run.
- The third longest touchdown drive of the year came against Illinois when the Boilermaker marched 91 yards in 12 plays in 4 minutes and 21 seconds. The drive was capped by a 3-yard touchdown pass from **Elijah Sindelar** to **Cole Herdman**.
- The fourth longest touchdown drive of the year is 87 yards at Missouri. The Boilermakers used seven plays in 2:49 to score, capped by a 36-yard run by **Fuller.**
- The fifth longest touchdown drive this season was 86 yards against Nebraska. Purdue went 86 yards in 12 plays, spanning 3:52, capped by a 5-yard touchdown run by **David Blough**.
- The Boilermakers also had an 84-yard touchdown drive against the Bobcats, which now ranks as the sixth longest drive of the year. That scoring drive was 10 plays, 84 yards in 5:05 capped by a 5-yard pass from **Blough** to **Jackson Anthrop**.

Pl-Yds	TOP	Орр.	Scoring Play
<u>9-97</u>	4:03	Ohio	33 run (Fuller)
<u>13-96</u>	6:59	Missouri	<u>3 run (Worship)</u>
<u>12-91</u>	4:21	Illinois	<u>3 pass (Sindelar-Herdman)</u>
7-87	2:49	Missouri	36 run (Fuller)
10-84	5:05	Ohio	5 pass (Blough-Anthrop)

Games

45

42

40

39

38

37

36

34

34

33

32

32 31

31

30

29

29

28

27

27

26

26 24

24

24

24

24

24

23

23

23

23

22

22

22

22

21

21

20



Purdue against Louisville. He also made two extra

FBS CONSECUTIVE GAMES WITH A CATCH 2017 Active Streak of Consecutive Games with a Reception (thru Nov. 4, 2017 games)

Player, School
Allen Lazard, Iowa State
James Washington, Oklahoma State
Calvin Ridley, Alabama
Ryan Yurachek, Marshall
Jaylen Samuels, NC State
Phil Mayhue, Memphis
Christian Kirk, Texas A&M
Anthony Miller, Memphis
Courtland Sutton, SMU
Deon Cain, Clemson
Emanuel Thompson, Troy
KeeSean Johnson, Fresno State
Richie James, Middle Tennessee
D.J. Moore, Maryland
Cody Thompson, Toledo
Malik Turner, Illinois
Matt VandeBerg, Iowa
Jonathan Duhart, Old Dominion
Tavares Martin Jr., Washington State
J'Mon Moore, Missouri
Cole Herdman, Purdue
Olamide Zaccheaus, Virginia
Antonio Callaway, Florida
Mike Gesicki, Penn State
Hunter Renfrow, Clemson
John Diarse, TCU
Penny Hart, Georgia State
Stanley Morgan Jr., Nebraska
Scott Miller, Bowling Green
Sergio Bailey II, Eastern Michigan
Brandon Powell, Florida
Korey Robertson, Southern Miss
Wyatt Demps, Nevada
Michael Gallup, Colorado State
K'Neal Harry, Arizona State
Andy Isabella, UMass
Adam Breneman, Umass
Garrett Johnson, Kentucky
Mike Dudek, Illinois

FIRST TIME STARTERS

- Nineteen Boilermakers have made their first start for the Old Gold and Black this season, including 10 that came in the season opener against Louisville.
- Senior wide receiver **Anthony Mahoungou** made his first start against Louisville and had four catches for 33 yards, including one that went for a first down.
- Redshirt freshman **Grant Hermanns** made his first collegiate appearance as the starter at left tackle against Louisville. He is Purdue's first freshman - true or redshirt - to start at left tackle in the season opener since Mike Otto in 2003. Otto went on to be drafted by the Tennessee Titans in 2007.
- Junior **Shane Evans**, an immediately eligible transfer from Northern Illinois, started his first collegiate game. Evans, who appeared in 18 games for the Huskies, was the starting left guard against Louisville.
- Graduate transfer David Steinmetz is no stranger to starting as he now has 36 collegiate starts. The first 29, though, came at FCS Rhode Island. He started his first FBS game at right tackle against Louisville.
- Junior kicker **Spencer Evans** is an immediately eligible transfer from Baylor. He was their starting kickoff specialist, and started at the same spot for

points, splitting time with J.D. Dellinger. Redshirt freshman wide receiver Jackson Anthrop started at one of the wide receiver positions against Louisville and led the team with seven catches for 82 yards and two touchdowns. He is the first freshman with two touchdowns in a season opener since Kory Sheets had a pair of scores against Akron in 2005. Sheets' TDs came on a blocked punt and a rush. No freshman receiver has hauled in two touchdown catches in a season opener since pre-1999. • Sophomore Tario Fuller carried the ball eight times for 29 yards against Louisville. He was the team's leading rusher in his first career start. • Graduate transfer linebacker T.J. McCollum has started 30 games at the FBS level, but 25 came before joining the Boilermakers. The transfer from Western Kentucky, who started at UAB, was second on the team with nine tackles in the opener.

- Graduate transfer cornerback Josh Okonye appeared in 37 collegiate games at Wake Forest, but his first start came against Louisville. He finished with nine tackles, including the team's only tackle for loss.
- Junior college transfer safety T.J. Jallow made his first start against Louisville. He finished with six tackles.
- Junior defensive tackle Keiwan Jones made his first start against Ohio and finished with two tackles.
- Junior offensive lineman **Eric Swingler** made his first career start at Missouri. He was officially a tight end.
- Junior wide receiver **Isaac Zico** made his first
- career start against Michigan. He did not record any stats.
- Junior wide receiver **Terry Wright** made his first career start against Michigan. He led the team with four catches for 64 yards and also had one rush for six yards.
- Freshman linebacker **Derrick Barnes** made his first career start against Wisconsin. He did not record any stats.
- Redshirt freshman quarterback/receiver Jared Sparks made his first start at receiver at Rutgers and finished with one catch for 22 yards and two rushes for 22 yards.
- Sophomore running back **Richie Worship** made his first start at Rutgers and finished with five carries for 51 yards. He also had one catch for 10 yards.
- Junior wide receiver Jarrett Burgess made his first career start against Illinois. He finished with three catches for 43 yards, including Purdue's longest reception of the day - a 36 yarder.
- Senior cornerback Kamal Hardy made his first career start against Illinois. He finished with two tackles.

SEASON ODDS AND ENDS

- Jackson Anthrop had two touchdown catches in the season opener against Louisville to become the first freshman in school history with multiple receiving TDs in a season opener (freshman became eligible to play varsity in 1972).
- Ja'Whaun Bentley forced two fumbles in the season opener, one of just four players in the country to do so in week one.
- Transfer kicker **Spencer Evans** had seven touchbacks against Ohio matching Purdue's total for all of 2016. Evans has 30 touchbacks through the first nine games.

GAME NOTES - VS. IOWA

- No returning FBS tight end had more touchdown catches last season than **Brycen Hopkins**, who had four. Hopkins has three through nine games this season.
- Purdue's schedule is tied for the sixth toughest in terms of bowl teams from last year. The Boilermakers face nine teams that played in a bowl last season.
- The Boilermakers had thrown at least one touchdown pass in 22 straight games before the streak was snapped at Wisconsin. The last time Purdue had not thrown one prior to that was Oct. 17, 2015, when the Boilermakers fell at Wisconsin 24-7.
- **David Blough** is 37 for 55 for 430 yards on first downs this season.
- Purdue's defense had shut out opponents for three straight quarters - two to end the Missouri game and the first quarter of the Michigan game.
- During the three quarter shutout span, the defense forced two interceptions, two sacks, four tackles for loss and allowed just 165 yards.
- Purdue had four turnovers against Minnesota and won. It's the first time with at least four turnovers in a conference win since 2000 vs. Ohio State.
- Purdue had not allowed a point in a second half on the road through the first two away games. Rutgers ended the streak with a touchdown in the third quarter, but the Boilermakers then shut out the Scarlet Knights in the fourth quarter.
- The last time Purdue had three AP top-16 opponents in its first six games of a season was 2008, Joe Tiller's final season. Purdue faced that this season.
- The 1984 season saw Purdue face No. 8 Notre Dame, No. 5 Miami (Fla.) and No. 2 Ohio State in the first six weeks. Purdue was 2-1 in that span.
- Purdue also faced three top-16 teams in the opening six weeks seven other times.
- In 1953 and 1960, the Boilermakers faced four top-16 teams in the first six weeks.
- At Northwestern, Sindelar was 14-26 for 11 yards in the first half. In the second half, he was 23-24 for 265 yards, two touchdowns and an interception.

FIRST DEFENSIVE DRIVE SUCCESS

- Purdue had gotten a defensive stop on its first drive in every game this season until the Wisconsin game. Rutgers and Nebraska also scored on their first drives.
- Against Louisville, the defense gave up 52 yards before forcing and recovering a fumble.
- Against Ohio, Purdue allowed 18 yards before a punt.
- At Missouri, the defense forced a three-and-out after giving up just nine yards.
- Against Michigan, the defense gave up just 11 yards and forced a punt.
- Against Minnesota, the defense forced a threeand-out, allowing just one yard.
- Against Illinois, the defense didn't give up a yard as it forced a three-and-out.
- Against Northwestern, the Wildcats gained three yards in three plays before punting.

FIRST OFFENSIVE DRIVE SUCCESS

- Purdue has scored on its opening drive of the game four times this season.
- game four times this season.
- Against Ohio, Purdue went 56 yards in seven plays before making a 36-yard field goal.
- At Missouri, Purdue went 75 yards in 11 plays on its opening drive to score a touchdown.
- Against Minnesota, Purdue needed just two plays to go 37 yards and score a touchdown.

PurdueSports.com | @BoilerFootball | #BoilerUp



 The six games in which Purdue did not score on tis opening drive are Purdue's is losses. Second QuArtER SUCCES SECOND QUARTER SUCCES Through 10 games, Purdue has dominated the second quarters. Against Louisville, Purdue outscored the Cardinals 7-3 in the second quarter. Against Louisville, Purdue outscored the Bobcats 24-0. Against Minesota, losing the right and score of the second quarter. Against Minesota, losing the quarter of the second quarter. Purdue and Wisconsin both scored three points in the second quarter of the second quarter. Purdue and Wisconsin both scored three points in the second quarter. Purdue and Wisconsin both scored three points in the second quarter. Purdue and Wisconsin both scored three points in the second quarter. Purdue outscored line for an the second quarter of the second quarter to take the leaf or good. Purdue outscored line for an the scored quarter to take the leaf or good. Purdue outscored line for an the second quarter to take the leaf or good. Purdue outscored line of a lor the second quarter to take the leaf or good. Northwestern lipped the script and outscore of 14- point was as collegia the duarte. Second quarter succes is a staple of Jeff Brohm teams score an average of 13- point trams. In his fourth searon as a collegia the transters thourd and the Huskers to zero transter stores of gadies three of differsite mater for the wildeat in the quarter. Against Minesond parters Kirk Barron, Nion Quarter Stript and outscore and serior wide receiver fores on the the contry since of the second quarter to take the leaf or good. The there-level structure – amassing 112,000 guarter for the second quarter strike to point with ree on offense and three ond difference and hydrotherapy area, nutrition structures was managed by the	tkls, 5 solo, TFL
 its opening drive are Purdue's six losses. SECOND QUARTER SUCCESS Through 10 games, Purdue has dominated the second quarters: Against Louisville, Purdue outscored the opposition statistic carries, 29 yds Aratissouri, Purdue outscored the Bobcats 24-0. Against Michigan, Purdue outscored the Bobcats 24-0. Against Michigan, Purdue outscored the Bobcats 24-0. Against Michigan, Purdue outscored the Tigers 14-3 in the second quarter. Against Michigan, Purdue outscored the tigers 14-3 in the second quarter in the season. Against Michigan, Purdue outscored the tigers 14-3 in the second quarter in the second quarter of the season. Purdue and Wisconsin both scored three points in the quarter. Purdue and Wisconsin both scored three points in the guarter. Purdue and Wisconsin both scored three points in the guarter. Purdue and Wisconsin both scored three points in the second quarter in the second quarter in the second quarter to take the lead for good. Northwestern flipped the script and outscored Rurdue 14-0 in the second quarter scores is a staple of Jeff Brohm increasen dustored first time to the north and bid the Huskers to zero therwasker shotos ond quarter scores is a staple of Jeff Brohm increasend quarter scores is a staple of Jeff Brohm increasend quarter scores is a staple of Jeff Brohm increasent first meeting of fall camp. Six individuals were chosend quarter scores is a staple of Jeff Brohm increasent first meeting of fall camp. Six individuals were chosen with three on offense and three on defanse. The tolerswe captains are junior center Kirk Baron, junior center Kirk Baron, junior quarterback David Blough and enter scores davers and three on defanse. The defensive captains are junior center Kirk Baron, Junior david senior correnescak. David Blough Exechnicitum, Hure are Philips. <li< th=""><th>11 tkls, 7 solo tkls, 5 solo, TFL</th></li<>	11 tkls, 7 solo tkls, 5 solo, TFL
 SECOND QUARTER SUCCESS Mushing Second quarters. Mushing Markell Jones: 32 carries, 9 yds Markell Jones: 32 carries, 9 yds Markell Jones: 32 carries, 9 yds Brian Lankford-Johnson: 3 carries, 9 yds J. J. Knox: 7 carries, 26 yds J. J. Knox: 7 carries, 26 yds J. J. Knox: 7 carries, 26 yds Markell Jones: 36 ccr, 80 yds, TD Markell Jones: 67 ccr, 80 yds, TD Markell Jones: 67 ccr, 80 yds, 27 Ds Pridue had its worst second quarter of the second quarter of the second quarter of the second quarter. Purdue had its worst second quarter of the second quarter of the second quarter. Purdue had its worst second quarter of the second quarter of the second quarter. Purdue had its worst second quarter of the second quarter of the second quarter. Purdue had its worst second quarter of the second quarter. Purdue nutscored htmes soutscored three points in the second quarter. Purdue scored first second quarter. Purdue cutscored Musers at 1-3 in the second quarter of the second	· 5 tkls 2 solo TFI
 Through 10 games, Purdue has dominated the second quarters. The beliermakers are outscoring their opposition 18-43 in second quarter. Against Ohio, Purdue outscored the Bobcats 24-0. At Missouri, Purdue outscored the Bobcats 24-0. At Missouri, Purdue outscored the Bobcats 24-0. At Missouri, Purdue outscored the Tigers 14-3 in the second quarter in the second quarter and gamet primer second quarter of the seeson against Minnesota, losing the quarter battle 7-0. Purdue had its worst second quarter of the second quarter. Purdue had its worst second quarter of the second quarter. Purdue had its worst second quarter of the seeson against Minnesota, losing the quarter battle 7-0. Purdue and Wisconsin both scored three points in the second quarter. Purdue and Wisconsin both scored three points in the second quarter. Purdue and Wisconsin both scored there points in the second quarter and limited the Scarlet Knights to 12 total yards in the quarter. Purdue autscored Rutgers 3-0 in the second quarter. Purdue autscored Rutgers 3-0 in the second quarter of the second quarter and held the Huskers to zero tushing yards on six attempts in the quarter. Purdue autscored Rutgers 3-0 in the second quarter from the second quarter from the second quarter from the quarter. Purdue autscored Rutgers 3-0 in the second quarter from the second quarter from the second quarter from the second quarter from the quarter. Purdue auter or the second quarter from the second quarter from the quarter. Purdue auter and limited the fuskers to zero the second quarter from the county since 2014. The beloiermakers voted on captains in the tearts first meeting of fall camp. Six individuals were chosen with three on offense and there offense	
 second quarters. Richie Worship: 3 carries, 9 vdš Against Louisville, Purdue outscored the Cardinals Against Louisville, Purdue outscored the Bobcats 24-0. At Missouri, Purdue outscored the Bobcats 24-0. At Missouri, Purdue outscored the Bobcats 24-0. Against Michigan, Purdue outscored the Bobcats 24-0. Against Michigan, Purdue outscored the Tigers 14-3 in the second quarter. Against Michigan, Purdue outscored the Bobcats 24-0. Against Michigan, Purdue outscored the Tigers 14-3 in the second quarter to uchdown of the season. Virdue and Wisconsin both scored three points in the second quarter and limited the Scarlet Knights to 12 totat affactent to the north end of the Mollenkopf Athletic Center, was completed in the Solend quarter. Purdue outscored Rutgers 3-0 in the second quarter and limited the Scarlet Knights to 12 totat affactent to the north end of the Mollenkopf Athletic Center, was completed in the Boilermakers to arrow station, and coaches' and support staff offica, sol, before Millings - Sin the second quarter. Purdue outscored Nebraska 14-3 in the second quarter to take the lead for good. Northwestern flipped the script and outscored Purdue Late of the artone lobby Showcasing the Boilermakers state-of the-artone leads for the football student-athletes there and the football student-athletes there and construction tok 16 months. The facility was then boilermakers athene on defense. Neth	: 9 tkls, 4 solo, 3 TFL, 2 sack
 The Boilemakers are outscoring their opposition gainst Louisville, Purdue outscored the Cardinals 7-3 in the second quarter. Against Divio, Purdue outscored the Bobcats 24-0. At Missouri, Purdue outscored the Tigers 14-3 in the second quarter. Against Michigan, Purdue outscored the Tigers 14-3 in the second quarter to take head cade in the second quarter. Purdue had its worst second quarter of the season against Minnesota, losing the quarter batte 7-0. Purdue and Wisconsin both scored three points in the second quarter. Purdue and Wisconsin both scored three points in the second quarter. Purdue and Wisconsin both scored three points in the second quarter. Purdue outscored Nerbaska 14-3 in the second quarter of the second quarter. Purdue outscored Nerbaska 14-3 in the second quarter and held the Huskers to zero rushing yards on six attempts in the quarter. Purdue custcored Illinois 6-3 in the second quarter to take the lead for good. Northwestern Ifipped the script and outscored Purdue 14-0 in thesecond quarter of the second quarter. That ranks No. 1 of any active head coach in the country since 2013. State-of-the-art complex has significantly enhanced the football sudent-athlete experimece, and weage of 13.4 points per second quarter. That ranks No. 1 of any arx the head coach in the county since 2014. The Boilermakers voted on captains in the tearry first meeting of fall camp. Six individuals were chosen with thee on offense and three on defense. Paron, Blough, Ezchukwu, Hunt are Phillips were selected for the first time in their career. Paron, Blough, Ezchukwu, Hunt are Phillips were selected for the first time in their career. Paron, Blough, Ezchukwu, Hunt are Phillips were selected for the first time in their career. Paron, Blough, Ezchukwu, Hunt are Phillips were selected for	
 B1-43 in second quarters this season. Against Chio, Purdue outscored the Cardinals Against Ohio, Purdue outscored the Bobcats Advissouri, Purdue outscored the Bigers 14-3 in the second quarter. Against Michigan, Purdue outscored the Tigers 14-3 in the second quarter to take the lead for agoat. Purdue and Wisconsin both scored three points in the second quarter. All guarters and guarter. Purdue and Wiscored Numersta, In his fourth season against Minnesota, losing the quarter. Purdue and Wiscored Numersta, Is his fourth season against Minnesota, losing the quarter. Purdue and Wiscored Nebraska 14-3 in the second quarter and limited the Scarlet Knights to 12 totat, and the quarter. Purdue outscored Nebraska 14-3 in the second quarter to take the lead for good. Northwestern flipped the scarlet of the country since 2014. Purdue scored Rimoti S-3 in the second quarter to take the lead for good. Northwestern Stripp and counts or a werage of 13 in the second quarter. That ranks No. 1 of any active head coach in the country since 2014. The CaPAINS The CaPAINS The CaPAINS The Capital second second second registers and three on the second quarter. That ranks No. 1 of any active head coach in the county since 2014. The deferative capating are genomy took place April 15, 2016 – with 11.2 grade since first inter dinomer facility results in more efficient use of the student-tabilete second dinger formance omplex while segme. Purdue scored Nater Parker David Blough agains Nebrakas Parker P	ley: 3 tkls, 1 solo, 0.5 TFL
 Against Louisville, Purdue outscored the Cardinals 7-3 in the second quarter. Against Minigan, Purdue outscored the Bobcats 24-0. Against Minigan, Purdue outscored the Bobcats 4-3 in the second quarter to uchdown of the season. Purdue had its worst second quarter of the second quarter. Purdue had its worst second quarter of the second quarter. Purdue had its worst second quarter of the second quarter. Purdue had its worst second quarter of the second quarter. Purdue had its worst second quarter of the second quarter. Purdue had its worst second quarter of the second quarter. Purdue nutscored Rutgers 3-0 in the second quarter. Purdue outscored Rutgers 3-0 in the second quarter. Purdue outscored lilinois 6-3 in the second quarter. Phe Boilermakers outscored Netraska 14-3 in the second quarter to take the lead for goot. Portubue outscored lilinois 6-3 in the second quarter. Portubue outscored nutres as a collegiate head coach, in the country since 2014. Phe oblemakers with story and tradition. Peroid quarter sucess is a staple of Leff Brohm teams. In his fourth season as a collegiate head coach, in the country since 2014. The bellemakers votater on enters Kirk Barron, Jinoir quarterback David Blough and senior wide receive Gregory Phillips. Phe offensive captains are sinol linebacker Ja'Whanu Bentley, senior linebacker Ja'Whanu	ls, 2 solo
 7-3 in the second quarter. Against Ohio, Purdue outscored the Bobcats 24-0. At Missouri, Purdue outscored the Tigers 14-3 in the second quarter. Against Michigan, Purdue outscored the Wolverines 10-7 in the second quarter touchdown of the season. Purdue and this worst second quarter of the second quarter. Purdue and Wisconsin both scored three points in the second quarter. Purdue and Wisconsin both scored three points in the second quarter. Purdue and Wisconsin both scored three points in the second quarter and limited the Scarlet Knights to 12 totat and gacent to the north end of the Molenkopf Athletic Center, was completed in August of 2017. The Boilermakers outscored Nuberaska 14-3 in the second quarter and held the Huskers to zero subing yards on ik quarter. Purdue outscored Muberaska 14-3 in the second quarter and held the Huskers to zero subing yards on ik quarter. Purdue outscored Muberaska 14-3 in the second quarter of the Wildcast 10-point win. Second quarter success is a staple of Jeff Brohm teams. In his fourth season as a collegiate head coach in the country since 2014. The Eolermakers voted on captains in the teams first meeting of all camp, Six individuals were chosen with three on offense and three on defense. A S65 million project, the football performance complex was designed by Populous, while onstruction most managed by the Hunt Construction Group. The groundbreaking all of them located facilities were housed in addition to the first-Lass amenties, having all of them located facilities were housed in the densive captains are spinor indepacement by S000 square feet were season. Purdue and words there on the first time in their carec. A season, Berban and the corners and muters are and inthee ware in addition to the first teams fin the carece and servere prevery bhiligos. A S65	2 tkls, 2 solo
 Against Ohio, Purdue outscored the Bobcats Addition of the Second quarter. Against Michigan, Purdue outscored the Tigers 14-3 in the second quarter and gave up their first second quarter to uchdown of the season. Purdue had its worst second quarter of the season against Minnesota, losing the quarter batte 7-0. Purdue had its worst second quarter of the season quarter. Purdue and Wisconsin both scored three points in the second quarter. Purdue and Wisconsin both scored three points in the second quarter. Purdue and Wisconsin both scored three points in the second quarter. Purdue and the Scarlet Knights to 12 total yards in the quarter. Purdue outscored Nutgers 3-0 in the second quarter to take the lead for good. Northwestern flipped the script and outscored Purdue 14-0 in the second quarter scress is a staple of Jeff Brohm teams. In fist ourter scores as a collegiate moderna. Northwestern flipped the script and outscored furdue 14-0 in the second quarter. Purdue autscored flipped the script and outscored Purdue 14-0 in the second quarter for the script and outscored furdue as a collegiate the ead coach in the country since 2014. He Eolermakers vots core an average of 13.4 points per second quarter. That ranks No. 1 of any active head coach in the country since 2014. The ballermakers vots core and area of there on defense. He defensive captains are junior center Kirk Barron, Jinoir quarterback David Blough and serior wide receiver Gregory Phillips. The defensive captains are senior linebacker Dary Phillips. The defensive captains are senior linebacker Dary Phillips. The defensive captains are senior linebacker Dary Phillips. The otherse and there on first and mutche bar was designed by Populous, while construction Group. The groundbreaking remony took place	
 24-0. At Missouri, Purdue outscored the Tigers 14-3 in the second quarter. Against Michigan, Purdue outscored the Wolverines 10-7 in the second quarter and gave up their first second quarter touchdown of the season. Purdue had its worst second quarter of the season against Minesota, losing the quarter statte 7-0. Purdue and Wisconsin both scored three points in the second quarter and limited the Scaret Knights to 12 total quarter and limited the Scaret Knights to 12 total yards on the quarter. Purdue outscored Netraska 14-3 in the second quarter and dut the tukes to zero rushing yards on six attempts in the quarter. Purdue outscored Netraska 14-3 in the second quarter and limited the tukes to zero rushing yards on six attempts in the quarter. Purdue outscored Netraska 14-3 in the second quarter of the Wildcats' 10-point win. Second quarter success is a staple of Jeff Brohm teams score an average of 13.4 points per scond quarter success is a scalegiate head coach, Brohm teams score an average of 13.4 points per scond quarter success is a scalegiate head coach, Brohm teams score an average of 13.4 points per scond quarter succes of a scalegiate head coach, Brohm teams score an average of 13.4 points per scond quarter succes in a caltain the team scone an everage of 13.4 points per scond quarter scores of three on defense. Purdue neever traile addition to the first-class amentites, having all of them located in one facility results in more efficient use of the student-athlete experience, and construction rook 16 months. The facility was designed by Populous, while construction was managed by the Hunt Construction was managed by the purchease score and ware point by experison in theace and there on defense. Acter Baron, Blough, E	
 At Missouri, Purdue boliscored wire lights 14-5 mit he second quarter to uchdown of the season. Purdue 14-0 in the second quarter of the season against Minnesota, losing the quarter battle 7-0. Purdue and Wisconsin both scored three points in the second quarter. Purdue quarter. Purdue grade adjacent to the north end of the Mollenkopf Athletic Center, was completed in second quarter and limited the Scarlet Knights to 12 totat, and the quarter. The Boilermakers outscored Nebraska 14-3 in the second quarter. Purdue outscored Hugers 3-0 in the second quarter to take the lead for good. Northwestern flipped the script and outscored nue second quarter to take the lead for good. Northwestern flipped the script and outscored Purdue 14-0 in the second quarter to take the lead for good. Northwestern flipped the script and outscored Purdue 14-0 in the second quarter. Purdue outscored Illinois 6-3 in the second quarter to take the lead for good. Northwestern flipped the script and outscored Purdue 14-0 in the second quarter success is a staple of Jeff Brohm teams. In his fourth season as a vareage of 13.4 points per second quarter. That ranks No. 1 of any active head coach in the country since 2014. The Boilermakers votad on captains in the teams first meeting of fall camp. Six individuals were chosen with three on offense and three on defense. A Sef million project, the football performance factore plex barby barby casing the goulous, while construction took 16 months. The facility was agrand entrance lobby showcasing the solermakers resten difference on defense. A Sef million project, the football performance omplex was designed by Populous, while construction took 16 months. The facility was agrand the on offense and three on defense captains are senior linebacker Jany Bough, Ezechukwu and senior order the first time in their c	an: 1 tkis
 the second quarter. Against Michigan, Purdue outscored the Wolverines 10-7 in the second quarter and gave up their first second quarter touchdown of the season. Purdue had its worst second quarter of the season against Minnesota, losing the quarter batte 7-0. Purdue and Wisconsin both scored three points in the second quarter. Purdue and Wiscored Rutgers 3-0 in the second quarter and limited the Scarlet Knights to 12 total yards in the quarter. The Boilermakers outscored Nebraska 14-3 in the second quarter and held the Huskers to zare. The Boilermakers outscored Nebraska 14-3 in the second quarter and held the Huskers to zare. Purdue outscored Mutgers is a staple of Jeff Brohn teams. In his fourth season as acreage of 13.4 points per second quarter. That ranks No. 1 of any active head coach in the country since 2014. The Genemakers voted on captains in the teams first meeting of fall camp. Six individuals were chosen with three on offense and three on defense. The Genemakers voted on captains in the teams first meeting of fall camp. Six individuals were chosen with three on offense and three on defense. The Genemakers voted on captains in the teams first meeting of fall camp. Six individuals were chosen with three on offense and three on defense. The Genemakers voted on captains in the teams first meeting of fall camp. Six individuals were chosen with three on offense and three on defense. The Genemakers voted on captains in the teams first meeting of fall camp. Six individuals were chosen with three on offense and three on defense. The defensive captains are senior linebacker Jaw Mhann Bentley, senior linebacker Jaw Mhann Bentley, senior linebacker Jaw Mhann Bentley, senior linebacker Jaw Hub Aben work da canatin three wares in a Barron, Blough, Ezechukwu, Hunte are Phillips were selected for the first time in their career.	ecial Teams
 Against Michigan, Purdue outscored the Volverines 10-7 in the second quarter to take the lead its worst second quarter of the season against Minnesota, losing the quarter battle 7-0. Purdue and Wisconsin both scored three points in the second quarter. Purdue outscored Rubraska 14-3 in the second quarter and limited the Scarlet Knights to 12 total yards in the quarter. Purdue outscored Nebraska 14-3 in the second quarter to take the lead for good. Northwestern flipped the script and outscored Purdue 14-0 in the second quarter of the Wildcats' 10-point win. Second quarter success is a staple of Jeff Brohm teams. In his fourth season as acallegiate head outscored fluridue 14-0 in the second quarter of the Wildcats' 10-point win. Second quarter success is a staple of Jeff Brohm teams. In his fourth season as acallegiate head outscored fluridue 14-0 in the second quarter of the Wildcats' 10-point win. Second quarter success is a staple of Jeff Brohm teams. In his fourth season as acallegiate head outscored fluridue 14-0 in the second quarter of the Wildcats' 10-point win. Second quarter success is a staple of Jeff Brohm teams. In his fourth season as acallegiate head in addition to the first-class amenites, having all of them located in one facility results in multiple buildings. The offensive captains are junior center Kirk Barron, junior quarterback David Blough and senior wide receiver Gregory Phillips. The defensive captains are senior linebacker Jawwhan Bentley, senior linebacker Damy Ezechukwu and senior cornerback David Blough and senior wide receiver Gregory Phillips. The defensive captains are senior linebacker Jawwhan Bentley, senior linebacker Damy Ezechukwu and senior cornerback bavid Blough eremony took place April 15, 2016 – with 11 Purdue Super Bowl champions in attendance and Bob Grese, ha docker Room: 11,600 square feet Sports Medicine and Hydrot	
 Wolverines 10-7 in the second quarter and gave gason. gainst Minnesota, losing the quarter batte 7-0. Purdue had its worst second quarter of the season against Minnesota, losing the quarter batte 7-0. Purdue outscored Rutgers 3-0 in the second quarter and limited the Scarlet Knights to 12 total quarter and limited the Scarlet Knights to 12 total the second quarter. All the duarter. The Boilermakers outscored Nebraska 14-3 in the second quarter and led the Huskers to zero rushing yards on six attempts in the quarter. Purdue outscored Nebraska 14-3 in the second quarter and led the Huskers to zero rushing yards on six attempts in the quarter. Purdue outscored limois 6-3 in the second quarter so take the lead for good. Northwestern flipped the script and outscored Purdue 14-0 in the second quarter success is a staple of Jeff Brohm teams. In his fourth season as a collegiate head coach, Brohm teams score an average of 13.4 points per second quarter. That ranks No. 1 of any active head coach in the county since 2014. The Eoffensive captains are junior center Kirk Barron, junior quarterback David Blough and senior wide receiver Gregory Phillips. The defensive captains are junior center Kirk Barron, Blough, Ezechukwu and senior cornerback David Blough and senior wide receiver Gregory Phillips. The defensive captains are senior linebacker Dany Burgers. The Bollermakers tote for the first time in their career. Pardue Super Bowl champions in attendance and coker Room: 11,600 square feet sports Medicine and Hydrotherapy: 5,800 square feet Bortew has been worted a cartain three wares in a Bone wards a cartain three wares in a Benerom, show they are variant in the varear cartain three wares in a selected for the first time in their career. Barter Na been worted a cartain three wares in a Boneromaker Super Streem State Sports Medicine and Hydroth	353 yds, 39.2 avg., 3 ln20, TB
 up their first second quarter touchdown of the season. Purdue had its worst second quarter of the season against Minnesota, losing the quarter battle 7-0. Purdue and Wisconsin both scored three points in the second quarter. Purdue outscored Rutgers 3-0 in the second quarter and limited the Scarlet Knights to 12 total yards in the quarter. The Boilermakers outscored Nebraska 14-3 in the second quarter and held the Huskers to zero rushing yards on six attempts in the quarter. The boilermakers outscored Nebraska 14-3 in the second quarter to take the lead for good. Northwestern flipped the script and outscored Rutgers in the quarter. The torelevel structure – amassing 112,000 square feet – includes a locker room, team meeting room, position group meeting room, position group meeting room, span entrance lobby showcasing the boilermakers' history and entrance lobby showcasing the outscored lilinois 6-3 in the second quarter of the Wildcats' 10-point win. Second quarter T. That ranks No. 1 of any active head coach in the country since 2014. The Boilermakers voted on captains in the teams first meeting of fall camp. Six individuals were otherse. The defensive captains are guinor center Kirk Barron, junior quarterback David Blough and senior wide receiver Gregory Phillips. The defensive captains are senior linebacker JarWhann Bentley, senior linebacker JarWhann Bentley, senior linebacker Dany Hunte. Barron, Blough, Ezechukwu, Hunte are Phillips were selected for the first time in their career. Weight Room: 20,900 square feet Sports Medicine and Hydrotherapy: 5,800 square feet Bentley has been woted a caratin three wares in a game. 	
 Seeaon. Purdue had its worst second quarter of the season against Minnesota, losing the quarter battle 7-0. Purdue and Wisconsin both scored three points in the second quarter. Purdue outscored Rutgers 3-0 in the second quarter and held the Huskers to zero rushing yards on six attempts in the quarter. Purdue outscored Nebraska 14-3 in the second quarter and held the Huskers to zero rushing yards on six attempts in the quarter. Purdue outscored Ilinois 6-3 in the second quarter to take the lead for good. Northwestern flipped the script and outscored Purdue 14-0 in the second quarter structure and hydrotherapy area, nutrition station, and coaches' and support staff offices, as well as a grand entrance lobby showcasing the Boilermakers in story and tradition. The tate-of-the-art complex has significantly enhanced the football student-athlete experience. In addition to the first-class amenities, having all of them located in one facility results in more efficient use of the student-athlete spreinence in multiple buildings. A \$55 million project, the football performance complex was designed by Populous, while construction Group. The groundbreaking ceremony took place April 15, 2016 - with 12: Purdue sucre trailed fracter spresond quarter screet First time time in their career. A foor million project, the football performance complex was designed by Populous, while construction took 16 months. The facility was decirated Sept. 8, 2017. The defensive captains are senior linebacker Jawhune Bentley, senior linebacker Panny Ezechukwu and senior cornerback DarWan Hunte. Barron, Blough, Ezechukwu, Hunte are Phillips were selected for the first time in their career. Barron, Blough, Ezechukwu, Hunte are Phillips were selected for the first time in their career. Barron, Bobery wida caratin in three wares ina tow the granter in the granter in the g	
 Purdue had its worst second quarter of the season against Minnesota, losing the quarter statte 7-0. Purdue and Wisconsin both scored three points in the second quarter and limited the Scarlet Knights to 12 total yards in the quarter. The Boilermakers outscored Nebraska 14-3 in the second quarter and held the Huskers to zero trushing yards on six attempts in the quarter. Purdue outscored Illinois 6-3 in the second quarter to take the lead for good. Northwestern flipped the script and outscored Purdue 14-0 in the second quarter of the Wildcats' 10-point win. The solermakers outscored numbers in the guarter. That ranks No. 1 of any active head coach in the country since 2014. The Boilermakers voted on captains in the tearrs' first meeting of fall camp. Six individuals were chosen with three on offense and three on defense. A \$65 million project, the football performance complex was designed by Populous, while construction took 16 months. The facility was defined facilities were housed in multiple buildings. A \$65 million project, the football performance on offense and three on defense. A \$65 million project, the football performance on offense and three on defense. A \$65 million project, the football performance on offense and three on defense. A \$65 million project, the football performance on offense and three on defense. A \$65 million project, the football performance on offense, hand bo Griese, hand bear word a cantain three waves in a barron, Blough, Ezechukwu, Hunte are Phillips were selected for the first time in their career. Barron, Blough, Ezechukwu, Hunte are Phillips were selected for the first time in their career. Barron, Bough, Ezechukwu, Hunte are Phillips were selected for the fi	
 battle 7-0. Purdue and Wisconsin both scored three points in the second quarter. Purdue outscored Rutgers 3-0 in the second quarter and limited the Scarlet Knights to 12 total, yards in the quarter. The Boilermakers outscored Nebraska 14-3 in the second quarter and held the Huskers to zero rushing yards on six attempts in the quarter. Purdue outscored Illinois 6-3 in the second quarter to take the lead for good. Northwestern flipped the script and outscored Purdue 14-0 in the second quarter of the Wildcats' 10-point wim. Second quarter success is a staple of Jeff Brohm teams. In his fourth season as a collegiate head coach in the country since 2014. THE CAPTAINS The Boilermakers voted on captains in the teams first meeting of fall camp. Six individuals were chosen with three on offense and three on defense. The Boilermakers voted on captains in the teams first meeting of fall camp. Six individuals were thosen with three on defense. The Boilermakers voted on captains in the teams first meeting of fall camp. Six individuals were thosen with three on defense. The defensive captains are junior center Kirk Barron, junior quarterback David Blough and senior wide receiver Gregory Phillips. The defensive captains are senior linebacker JarWhann Bentley, senior linebacker Dany Ezechukwu and senior cornerback Da'Wan Hunte. Barron, Blough, Ezechukwu, Hunte are Phillips were selected for the first time in their career. Barron, Blough, Ezechukwu, Hunte are Phillips were selected for the first time in their career. Barron, Blough, Ezechukwu, Hunte are Phillips were selected for the first time in their career. Barron, Blough, Ezechukwu, Hunte re Phillips were selected for the first time in their career. Bantley has been vorted a cantain three were read. Barron, Blough, Ezechukwu, Hunt	
 battle 7-0. Purdue and Wisconsin both scored three points in the second quarter. Purdue outscored Rutgers 3-0 in the second quarter and limited the Scarlet Knights to 12 total, yards in the quarter. The Boilermakers outscored Nebraska 14-3 in the second quarter and held the Huskers to zero using yards on six attempts in the quarter. Purdue outscored Illinois 6-3 in the second quarter to take the lead for good. Northwestern flipped the script and outscored Purdue 14-0 in the second quarter of the Wildcats' 10-point wim. Second quarter success is a staple of Jeff Brohm teams. In his fourth season as a collegiate head coach, Brohm teams score an average of 13.4 points per second quarter. That ranks No. 1 of any active head coach in the country since 2014. THE CAPTAINS The Boilermakers voted on captains in the teams first meeting of fall camp. Six individuals were chosen with three on offense and three on defense. The Boilermakers voted on captains in the teams first meeting of fall camp. Six individuals were thosen with three on offense and three on defense. The defensive captains are junior center Kirk Barron, junior quarterback David Blough and senior vice receiver Gregory Phillips. The defensive captains are senior linebacker Jawhann Bentley, senior linebacker Jawhanne Hore were raie. Barron, Blough, Ezechukwu, Hunte are Phillips were selected for the first time in their career. Barron, Bough, Ezechukwu, Hunte are Phillips were selected for the first time in their career. Barron, Blough, Ezechukwu, Hunte are Phillips were selected for the first time in their career. Barron, Blough, Ezechukwu and sen	
 For the second quarter. Purdue outscored Rutgers 3-0 in the second quarter and limited the Scarlet Knights to 12 total yards in the quarter. The Boilermakers outscored Nebraska 14-3 in the second quarter and held the Huskers to zero rushing yards on six attempts in the quarter. Purdue outscored Illinois 6-3 in the second quarter to take the lead for good. Northwestern flipped the script and outscored Wideats' 10-point win. Second quarter success is a staple of Jeff Brohm teams score an average of 13.4 points per second quarter. That ranks No. 1 of any active head coach in the country since 2014. The Boilermakers voted on captains in the teams first meeting of fall camp. Six individuals were chosen with three on offense and three on defense. The Boilermakers voted on captains in the teams first meeting of fall camp. Six individuals were chosen with three on offense and three on defense. The Boilermakers voted on captains in the teams first meeting of fall camp. Six individuals were chosen with three on offense and three on defense. The defensive captains are junior center Kirk Barron, junior quarterback David Blough and senior wide receiver Gregory Phillips were selected for the first time in their career. Barton, Blough, Ezechukwu, Hunte are Phillips were selected for the first time in their career. Barton bae been voted a cantain there were in the seare scription and senior whe here were in a cantain three were selected for the first time in their career. Barton bae been voted a cantain three were in a cantain three were selected for the first time in their career. Barton bae bae on voter a cantain three were in a cantain three were reacter. Bantley bae here voter a cantain three were in a cantain three were selected for the first time in their career. Bantley bae here voter a cantain three were in the sea	
 the second quarter. Purdue outscored Rutgers 3-0 in the second quarter and limited the Scarlet Knights to 12 total yards in the quarter. The Boilermakers outscored Nebraska 14-3 in the second quarter and held the Huskers to zero rushing yards on six attempts in the quarter. Purdue outscored Illinois 6-3 in the second quarter to take the lead for good. Northwestern flipped the script and outscored Purdue 14-0 in the second quarter of the Wildcats' 10-point win. Second quarter success is a staple of Jeff Brohm teams score an average of 13.4 points per second quarter. That ranks No. 1 of any active head coach, in the country since 2014. The offensive captains are junior center Kirk Barron, junior quarterback David Blough and senior wide receiver Gregory Phillips. The defensive captains are junior center Kirk Barron, junior quarterback David Blough and senior wide receiver Gregory Phillips. The defensive captains are senior linebacker Ja'Whaun Bentley, senior linebacker Ja'Whaun Bentley, senior linebacker Ja'Whaun Bentley, senior linebacker Barmunte. Barron, Blough, Ezechukwu, Hunte are Phillips were selected for the first time in their career. Barron, Blough, Ezechukwu, Hunte are Phillips were selected for the first time in their career. Barten ha bene voted a cantait hitere were in a detion a cantait hitere were in a dark on the were sing a conterback David Blough and senior wide receiver Gregory Phillips. Barron, Blough, Ezechukwu, Hunte are Phillips were selected for the first time in their career. Barten ha bene voted a cantait hitere were in a dark on the were sing a dark of the first time in their career. Bantley ha bene voted a cantait hitere were in a dark of the strest and senior wide receiver a cantain three were in a dark of the strest and senior wide receiver a senior linebacker David Blough and senior wide receiver Gregory Phillips. Barten ba hene voted a cant	in the first three games this
 Purdue outscored Rutgers 3-0 in the second quarter and limited the Scarlet Knights to 12 total yards in the quarter. Mollenkopf Athletic Center, was completed in August of 2017. Mollenkopf Athletic Center, was completed in August of 2017. The Boilermakers outscored Nebraska 14-3 in the second quarter and held the Huskers to zero quarter to take the lead for good. Northwestern flipped the script and outscored Purdue 14-0 in the second quarter success is a staple of Jeff Brohm teams. In the fourty since 2014. The Arams Socie an average of 13.4 points per second quarter. That ranks No. 1 of any active head coach in the country since 2014. The Boilermakers voted on captains in the teams first meeting of fall camp. Six individuals were chosen with three on offense and three on defense. The Boilermakers are spinior linebacker Ja'Whaun Bentley, senior linebacker Ja'Rohm Lame 1, their career. Barron, Blough, Ezechukwu, Hunte are Phillips were selected for the first time in their career. Barron, Blough, Ezechukwu, Hunte are Phillips were selected for the first time in their career. Barron, Blough, Ezechukwu, Hunte are Phillips were selected for the first time in their career. Barten Mathe Apa nery oted a caratia in three wars in a defensive actad a caratia three were in a defensive acted a caratia three were in a defens	higan snapped the streak. The
 August of 2017. The Boilermakers outscored Nebraska 14-3 in the second quarter and held the Huskers to zero rushing yards on six attempts in the quarter. Purdue outscored Illinois 6-3 in the second quarter to take the lead for good. Northwestern flipped the script and outscored Purdue 14-0 in the second quarter of the Wildcats' 10-point win. Second quarter success is a staple of Jeff Brohm teams. In his fourth season as a collegiate head coach, Brohm teams score an average of 13.4 points per second quarter. That ranks No. 1 of any active head coach in the country since 2014. THE CAPTAINS The Boilermakers voted on captains in the teams first meeting of fall camp. Six individuals were chosen with three on offense and three on defense. The defensive captains are junior center Kirk Barron, junior quarterback David Blough senior wide receiver Gregory Phillips. The defensive captains are senior linebacker JaWhaun Bentley, senior linebacker JaWhaun Bentley, senior linebacker Jawhaun dentie, senior linebacker Jawhaun dentie, senior linebacker Jawhaun Bentley, senior linebacker Jawhaun Bentley, senior linebacker Jawhaun Bentley, senior linebacker Jawhaun Bentley, senior linebacker Jawhaun Bentley, senior linebacker Jawhaun Bentley, senior linebacker Jawhaun Bentley, senior linebacker Jawhaun Bentley a contain three varsers in a Barron, Blough, Ezechukwu, Hunte are Phillips Barron, Blough, Ezechukwu, Hunte are Phillips Barron, Blough, Ezechukwu, Hunte are Phillips Barron, Blough, Ezechukwu,	scored first against Minnesota.
 Yards in the quarter. The Boilermakers outscored Nebraska 14-3 in the second quarter and held the Huskers to zero rushing yards on six attempts in the quarter. Purdue outscored Illinois 6-3 in the second quarter to take the lead for good. Northwestern flipped the script and outscored Purdue 14-0 in the second quarter of the Wildcats' 10-point win. Second quarter success is a staple of Jeff Brohm teams score an average of 13.4 points per second quarter. That ranks No. 1 of any active head coach in the country since 2014. The CAPTAINS The Doilermakers voted on captains in the teams first meeting of fall camp. Six individuals were chosen with three on offense and three on defense. The defensive captains are junior center Kirk Barron, junior quarterback David Blough and senior wide receiver Gregory Phillips. The defensive captains are senior linebacker JaWhaun Bentley, se	ad the halftime lead in the firs
 The Boilermakers outscored Nebraska 14-3 in the second quarter and held the Huskers to zero rushing yards on six attempts in the quarter. Purdue outscored Illinois 6-3 in the second quarter to take the lead for good. Northwestern flipped the script and outscored Purdue 14-0 in the second quarter of the Wildcats' 10-point win. Second quarter success is a staple of Jeff Brohm teams score an average of 13.4 points per second quarter. That ranks No. 1 of any active head coach in the country since 2014. THE CAPTAINS The Boilermakers voted on captains in the teams first meeting of fall camp. Six individuals were chosen with three on offense. The offensive captains are junior center Kirk Barron, junior quarterback David Blough and senior wide receiver Gregory Phillips. The defensive captains are senior linebacker Ja'Whan Bentley, senior linebacker Damy Ezechukwu and senior cornerback David Blough and senior wide receiver Gregory Phillips. The defensive captains are senior linebacker Ja'Whan bentley, senior linebacker Ja'Whan bean vice da cantain three verser. Bartron, Blough, Ezechukwu, Hunte are Phillips were selected for the first time in their career. Bartron, ba been vice da cantain three verser. Bartron ka ba ben ovid a cantain three verser. Bentley has been vice da cantain three verser. Bartron ka ba ben ovid a cantain three verser. Bentley has been vice da cantain three verser. Bartron, Blough,	ar, before Minnesota took a
 the second quarter and held the Huskers to zero rushing yards on six attempts in the quarter. Purdue outscored Illinois 6-3 in the second quarter to take the lead for good. Northwestern flipped the script and outscored Purdue 14-0 in the second quarter of the Wildcats' 10-point win. Second quarter success is a staple of Jeff Brohm teams score an average of 13.4 points per second quarter. That ranks No. 1 of any active head coach in the country since 2014. The CAPTAINS The Gefensive captains are junior center Kirk Barron, junior quarterback David Blough and senior wide receiver Gregory Phillips. The defensive captains are senior linebacker Ja Whaun Bentley, senior linebacker Ja Whaun Ben	half. Wisconsin led 17-6 at the
 rushing yards on six attempts in the quarter. Purdue outscored Illinois 6-3 in the second quarter to take the lead for good. Northwestern flipped the script and outscored Purdue 14-0 in the second quarter of the Wildcats' 10-point win. Second quarter success is a staple of Jeff Brohm teams score an average of 13.4 points per second quarter. That ranks No. 1 of any active head coach in the country since 2014. THE CAPTAINS The Boilermakers voted on captains in the teams first meeting of fall camp. Six individuals were chosen with three on defense. The Boilermakers voted on captains in the teams first meeting of fall camp. Six individuals were chosen with three on offense and three on defense. The defensive captains are junior center Kirk Barron, Junior quarterback David Blough and senior wide receiver Gregory Phillips. The defensive captains are senior linebacker Ja'Whaun Bentley, senior linebacker Ja'Wan Hunte. Barron, Blough, Ezechukwu, Hunte are Phillips were selected for the first time in their career. Barron, Blough, Ezechukwu, Hunte are Phillips ware select of the first time in their career. Barton kars been voted a carbing three vears in a three one selected or the first time trans three vears in a three one selected or the first time in their career. Barton, Blough, Ezechukwu, Hunte are Phillips ware selected for the first time in their career. Barton,	d 7-3 at the half.
 Purdue outscored Illinois 6-3 in the second quarter to take the lead for good. Northwestern flipped the script and outscored Purdue 14-0 in the second quarter structure in the second quarter success is a staple of Jeff Brohm teams. In his fourth season as a collegiate head coach, Brohm teams score an average of 13.4 points per second quarter. That ranks No, 1 of any active head coach in the country since 2014. THE CAPTAINS The Boilermakers voted on captains in the team's first meeting of fall camp. Six individuals were chosen with three on offense and three on defense. The offensive captains are junior center Kirk Barron, junior quarterback David Blough and senior wide receiver Gregory Phillips. The defensive captains are senior linebacker Ja'Whaun Bentley, senior linebacker Ja'Whaun Bentley, senior linebacker Ja'Whaun Bentley, senior linebacker Ja'Whaun Bentley, senior linebacker Barron, Blough, Ezechukwu, Hunte are Phillips were selected for the first time in their career. Barron, Blough, Ezechukwu, Hunte are Phillips were selected for the first time in their career. Barron, Blough, Ezechukwu, Hunte are Phillips were selected for the first time in their career. Barron, Blough, Ezechukwu, Hunte are Phillips were selected for the first time in their career. Barron Karbak ben voted a carbing three vears in a second line trace and hydrotherapy 5,800 square feet Bortley Nash been voted a carbing three vears in a second line the screer and hydrotherapy 5,800 square feet Borthy Nash Benzond a carbing three vears in a three vears in a screer and there career. 	his season, the Boilermakers die
 quarter to take the lead for good. Northwestern flipped the script and outscored Purdue 14-0 in the second quarter of the Wildcats' 10-point win. Second quarter success is a staple of Jeff Brohm teams score an average of 13.4 points per second quarter. That ranks No. 1 of any active head coach in the country since 2014. THE CAPTAINS The Boilermakers voted on captains in the team's first meeting of fall camp. Six individuals were chosen with three on offense and three on defense. The offensive captains are junior center Kirk Barron, junior quarterback David Blough and senior vide receiver Gregory Phillips. The defensive captains are senior linebacker Ja'Whaun Bentley, senior linebacker Ja'Whaun Bentley, senior linebacker Ja'Whaun Bentley, senior linebacker Ja'Whaun Bentley, senior linebacker Barron, Blough, Ezechukwu, Hunte are Phillips were selected for the first time in their career. Barron, Blough, Ezechukwu, Hunte are Phillips were selected for the first time in their career. Barron, Blough, Ezechukwu, Hunte are Phillips were selected for the first time in their career. Barron, Blough, Ezechukwu, Hunte are Phillips were selected for the first time in their career. Barron, Blough, Ezechukwu, Hunte are Phillips were selected for the first time in their career. Barron, Blough, Ezechukwu, Hunte are Phillips were selected for the first time in their career. Barron, Blough, Ezechukwu, Hunte are Phillips were selected for the first time in their career. Barron, Blough, Ezechukwu, Hunte are Phillips were selected for the first time in their career. Barron, Blough, Ezechukwu, Hunte are Phillips were selected for the first time in their career. Barron, Blough, Ezechukwu, Hunte are Phillips were selected for the first time in their career. Barron, Blough, Ezechukwu, Hunte are Phillips were selected for the first time in their career. Barron, Blough, Ezechukw	ainst Wisconsin at any point in
 Northwestern flipped the script and outscored Purdue 14-0 in the second quarter of the Wildcats' 10-point win. Second quarter success is a staple of Jeff Brohm teams. In his fourth season as a collegiate head coach, Brohm teams score an average of 13.4 points per second quarter. That ranks No. 1 of any active head coach in the country since 2014. THE CAPTAINS The Boilermakers voted on captains in the team's first meeting of fall camp. Six individuals were chosen with three on offense and three on defense. The offensive captains are junior center Kirk Barron, junior quarterback David Blough and senior wide receiver Gregory Phillips. The defensive captains are senior linebacker Ja'Whaun Bentley, senior linebacker Ja'Whaun Bentley, senior linebacker Ja'Whaun Bentley, senior linebacker Barron, Blough, Ezechukwu, Hunte are Phillips were selected for the first time in their carres: Barron, Blough, Ezechukwu, Hunte are Phillips were selected for the first time in their carres: Barron, Blough, Ezechukwu, Hunte are Phillips were selected for the first time in their carres: Barron, Blough, Ezechukwu, Hunte are Phillips were selected for the first time in their carres: Barron, Blough, Ezechukwu, Hunte are Phillips were selected for the first time in their carres: Barron, Blough, Ezechukwu, Hunte are Phillips Barron, Blough, Ezechukwu, Hunte are privation are senior line backer Ja'Whaun Bentley, bas been voted a cantain three version a Barron, Blough, Ezechukwu, Hunte are phillips Barron, Blough, Ezechu	urdue also never led at Rutgers
 Purdue 14-0 in the second quarter of the Wildcats' 10-point win. Second quarter success is a staple of Jeff Brohm teams. In his fourth season as a collegiate head coach, Brohm teams score an average of 13.4 points per second quarter. That ranks No. 1 of any active head coach in the country since 2014. THE CAPTAINS THE CAPTAINS The Boilermakers voted on captains in the team's first meeting of fall camp. Six individuals were chosen with three on offense and three on defense. The offensive captains are junior center Kirk Barron, junior quarterback David Blough and senior wide receiver Gregory Phillips. The defensive captains are senior linebacker Ja'Whann Bentley, senior linebacker Dany Ezechukwu and senior cornerback Da'Wan Hunte. Barron, Blough, Ezechukwu, Hunte are Phillips were selected for the first time in their career. Barron, Blough, Ezechukwu, Hunte are Phillips. Barron, Blough, Ezechukwu, Hunte are Phillips. Barron, Blough, Ezechukwu, Hunte ree verse in a stapior linebacker David Blough and senior cornerback Da'Wan Hunte. Barron, Blough, Ezechukwu, Hunte are Phillips. Barron, Blough, Ezechukwu, Hunte ree verse in a their career. Bartley has heen voted a cantain three verse in a their career. Barton Kardina Markation. The defensive captains are purport of the first time in their career. Barton Bough, Ezechukwu, Hunte are Phillips. Barron, Blough, Ezechukwu, Hunte are Phillips. Barton Bough, Ezechukwu, Hunte are Phillips. 	the Boilermakers took their
 Wildcats' 10-point win. The scand quarter success is a staple of Jeff Brohm teams. In his fourth season as a collegiate head coach, Brohm teams score an average of 13.4 points per second quarter. That ranks No. 1 of any active head coach in the country since 2014. THE CAPTAINS The Boilermakers voted on captains in the team's first meeting of fall camp. Six individuals were chosen with three on offense and three on defense. The offensive captains are junior center Kirk Barron, junior quarterback David Blough and senior wide receiver Gregory Phillips. The defensive captains are senior linebacker Ja'Whaun Bentley, senior linebacker Danny Ezechukwu and senior cornerback Da'Wan Hunte. Barron, Blough, Ezechukwu, Hunte are Phillips were selected for the first time in their career. Barron, Blough, Ezechukwu, Hunte are Phillips were selected for the first time in their career. Barron, Blough, Ezechukwu, Hunte are Phillips were selected for the first time in their career. Barron, Blough, Ezechukwu, Hunte re versers in a were on the student at their career. Barron, Blough, Ezechukwu, Hunte re Phillips were selected for the first time in their career. Barron, Blough, Ezechukwu, Hunte re Phillips were selected for the first time in their career. Barron, Blough, Ezechukwu, Hunte re Phillips were selected for the first time in their career. Barron, Blough, Ezechukwu, Hunte are Phillips ware selected for the first time in their career. Barron, Blough, Ezechukwu, Hunte re versers in a senior linebacker Ja'Whan Bentley has heen voted a cantain three versers in the career. Barron, Blough, Ezechukwu, Hunte re versers in their career. Barron, Blough, Ezechukwu, Hunte re versers in their career. Barron, Blough, Ezechukwu, Hunte re Phillips were selected for the first time in their career. Barron Blough, Ezechukwu, Hunte re versers in their career. Barron B	0 to play in the second
 Second quarter success is a staple of Jeff Brohm teams. In his fourth season as a collegiate head coach, Brohm teams score an average of 13.4 points per second quarter. That ranks No. 1 of any active head coach in the country since 2014. THE CAPTAINS THE CAPTAINS The Boilermakers voted on captains in the team's first meeting of fall camp. Six individuals were chosen with three on offense and three on defense. The offensive captains are junior center Kirk Barron, junior quarterback David Blough and senior wide receiver Gregory Phillips. The defensive captains are senior linebacker Ja'Whaun Bentley, senior linebacker Ja'Whaun Bentley, senior linebacker Ja'Whaun Bentley, senior linebacker Barron, Blough, Ezechukwu, Hunte are Phillips were selected for the first time in their career. Barron, Blough, Ezechukwu, Hunte are Phillips were selected for the first time in their career. Barron, Blough, Ezechukwu, Hunte are Phillips were selected for the first time in their career. Barron, Blough, Ezechukwu, Hunte are Phillips were selected for the first time in their career. Barron, Blough, Ezechukwu, Hunte are Phillips were selected for the first time in their career. Barron, Blough, Ezechukwu, Hunte are Phillips were selected for the first time in their career. Barron, Blough, Ezechukwu, Hunte are Phillips were selected for the first time in their career. Barton, Blough, Ezechukwu, Hunte are Phillips were selected for the first time in their career. Barton was hene worded a cantain three vears in a were selected for the first time in their career. Barton was hene worded a cantain three vears in a definition and Hydrotherapy: 5,800 square feet weight Room: 20,900 square feet Brohm TEAM SUF 	ld the lead until 14 seconds lef
 teams. In his fourth season as a collegiate head coach, Brohm teams score an average of 13.4 points per second quarter. That ranks No. 1 of any active head coach in the country since 2014. THE CAPTAINS The Boilermakers voted on captains in the team's first meeting of fall camp. Six individuals were chosen with three on defense. The offensive captains are junior center Kirk Barron, junior quarterback David Blough and senior wide receiver Gregory Phillips. The defensive captains are senior linebacker Ja'Whaun Bentley, senior linebacker Dany Ezechukwu and senior cornerback Da'Wan Hunte. Barron, Blough, Ezechukwu, Hunte are Phillips were selected for the first time in their career. Barron, Blough, Ezechukwu, Hunte are Phillips were selected for the first time in their career. Barron, Blough, Ezechukwu, Hunte are Phillips were selected for the first time in their career. Bentley has been vorted a cantain three vears in a 	
 all of them located in one facility results in more efficient use of the student-athletes' time. Previously, football-related facilities were housed in multiple buildings. A \$65 million project, the football performance complex was designed by Populous, while construction was managed by the Hunt construction Group. The groundbreaking ceremony took place April 15, 2016 – with 11 Purdue Super Bowl champions in attendance – and construction took 16 months. The facility was dedicated Sept. 8, 2017. The defensive captains are senior linebacker Ja'Whaun Bentley, senior linebacker Ja'Whaun Bentley, senior linebacker Ja'Whaun Bentley, senior linebacker Ja'Whaun Bentley, senior linebacker Barron, Blough, Ezechukwu, Hunte are Phillips were selected for the first time in their career. Barron, Blough, Ezechukwu, Hunte are Phillips were selected for the first time in their career. Barron, Blough, Ezechukwu, Hunte are Phillips were selected for the first time in their career. Barron, Blough, Ezechukwu, Hunte are Phillips were selected for the first time in their career. Bentley has been vorted a cantain three vears in a 	d against Illinois. The Fighting
 points per second quarter. That ranks No. 1 of any active head coach in the country since 2014. THE CAPTAINS The Boilermakers voted on captains in the team's first meeting of fall camp. Six individuals were chosen with three on offense and three on defense. The offensive captains are junior center Kirk Barron, junior quarterback David Blough and senior wide receiver Gregory Phillips. The defensive captains are senior linebacker Ja'Whaun Bentley, senior linebacker Danny Ezechukwu and senior cornerback Da'Wan Hunte. Barron, Blough, Ezechukwu, Hunte are Phillips were selected for the first time in their career. Bentley has been voted a captain three vers in a 	7 and 10, before the
 any active head coach in the country since 2014. THE CAPTAINS The Boilermakers voted on captains in the team's first meeting of fall camp. Six individuals were chosen with three on offense and three on defense. The offensive captains are junior center Kirk Barron, junior quarterback David Blough and senior wide receiver Gregory Phillips. The defensive captains are senior linebacker Ja'Whaun Bentley, senior linebacker Danny Ezechukwu and senior cornerback Da'Wan Hunte. Barron, Blough, Ezechukwu, Hunte are Phillips were selected for the first time in their career. Bentley has been voted a captain three vers in a 	d the game's final 19 points.
 in multiple buildings. THE CAPTAINS The Boilermakers voted on captains in the team's first meeting of fall camp. Six individuals were chosen with three on offense and three on defense. The offensive captains are junior center Kirk Barron, junior quarterback David Blough and senior wide receiver Gregory Phillips. The defensive captains are senior linebacker Ja'Whaun Bentley, senior linebacker Danny Ezechukwu and senior cornerback Da'Wan Hunte. Barron, Blough, Ezechukwu, Hunte are Phillips were selected for the first time in their career. Bentley has been voted a captain three vears in a 	ever led against Northwestern
 THE CAPTAINS A \$65 million project, the football performance complex was designed by Populous, while construction was managed by the Hunt construction was managed by the Hunt Construction Group. The groundbreaking ceremony took place April 15, 2016 – with 11 The offensive captains are junior center Kirk Barron, junior quarterback David Blough and senior wide receiver Gregory Phillips. The defensive captains are senior linebacker Ja'Whaun Bentley, senior linebacker Danny Ezechukwu and senior cornerback Da'Wan Hunte. Barron, Blough, Ezechukwu, Hunte are Phillips were selected for the first time in their career. Bentley has been voted a captain three vers in a A \$65 million project, the football performance complex was designed by Populous, while construction was managed by the Hunt Construction Group. The groundbreaking ceremony took place April 15, 2016 – with 11 Purdue Super Bowl champions in attendance – and construction took 16 months. The facility was dedicated Sept. 8, 2017. 	5
 The order material of the provided encoded and the provided encoded e	
 first meeting of fall camp. Six individuals were chosen with three on offense and three on defense. The offensive captains are junior center Kirk Barron, junior quarterback David Blough and senior wide receiver Gregory Phillips. The defensive captains are senior linebacker Ja'Whaun Bentley, senior linebacker Danny Ezechukwu and senior cornerback Da'Wan Hunte. Barron, Blough, Ezechukwu, Hunte are Phillips were selected for the first time in their career. Bentley has been voted a captain three vars in a 	rst Purdue Football Legends
 chosen with three on offense and three on defense. The offensive captains are junior center Kirk Barron, junior quarterback David Blough and senior wide receiver Gregory Phillips. The defensive captains are senior linebacker Ja'Whaun Bentley, senior linebacker Danny Ezechukwu and senior cornerback Da'Wan Hunte. Barron, Blough, Ezechukwu, Hunte are Phillips were selected for the first time in their career. Bentley has been voted a captain three vars in a Construction Group. The groundbreaking ceremony took place April 15, 2016 – with 11 Purdue Super Bowl champions in attendance – and construction took 16 months. The facility was dedicated Sept. 8, 2017. The defensive captains are senior linebacker Danny Ezechukwu and senior cornerback Da'Wan Hunte. Barron, Blough, Ezechukwu, Hunte are Phillips were selected for the first time in their career. Bentley has been voted a captain three vars in a 	_
 ceremony took place April 15, 2016 – with 11 The offensive captains are junior center Kirk Barron, junior quarterback David Blough and senior wide receiver Gregory Phillips. The defensive captains are senior linebacker Ja'Whaun Bentley, senior linebacker Danny Ezechukwu and senior cornerback Da'Wan Hunte. Barron, Blough, Ezechukwu, Hunte are Phillips were selected for the first time in their career. Bentley has been voted a captain three years in a 	features likenesses of four
 The offensive captains are junior center Kirk Barron, junior quarterback David Blough and senior wide receiver Gregory Phillips. The defensive captains are senior linebacker Ja'Whaun Bentley, senior linebacker Danny Ezechukwu and senior cornerback Da'Wan Hunte. Barron, Blough, Ezechukwu, Hunte are Phillips were selected for the first time in their career. Bentley has been voted a captain three years in a 	 quarterbacks Drew Brees
 Barron, junior quarterback David Blough and senior wide receiver Gregory Phillips. The defensive captains are senior linebacker Ja'Whaun Bentley, senior linebacker Danny Ezechukwu and senior cornerback Da'Wan Hunte. Barron, Blough, Ezechukwu, Hunte are Phillips were selected for the first time in their career. Bentley has been voted a captain three years in a 	lfback Leroy Keyes, and
 barron, gluine quarter back back brown blocgin and senior wide receiver Gregory Phillips. The defensive captains are senior linebacker Ja'Whaun Bentley, senior linebacker Danny Ezechukwu and senior cornerback Da'Wan Hunte. Barron, Blough, Ezechukwu, Hunte are Phillips were selected for the first time in their career. Bentley has been voted a captain three years in a 	Woodson – and will occur at
 The defensive captains are senior linebacker Ja'Whaun Bentley, senior linebacker Danny Ezechukwu and senior cornerback Da'Wan Hunte. Barron, Blough, Ezechukwu, Hunte are Phillips were selected for the first time in their career. Bentley has been voted a captain three years in a 	quarter of all home games.
Ja'Whaun Bentley, senior linebacker Danny Ezechukwu and senior cornerback Da'Wan Hunte. Facts & Figures race before Brees v game. Rod Woods Nebraska game. B Barron, Blough, Ezechukwu, Hunte are Phillips were selected for the first time in their career. Sports Medicine and Hydrotherapy: 5,800 square feet race before Brees v game. Rod Woods Nebraska game. B Bentley has been voted a captain three years in a Weight Room: 20,900 square feet BROHM TEAM SUF	hind to win in the inaugural
Jack Winder Derftey, sendor infedecker Darity Level 1 game. Rod Woods Ezechukwu and senior cornerback Da'Wan Locker Room: 11,600 square feet Sports Medicine and Hydrotherapy: 5,800 Barron, Blough, Ezechukwu, Hunte are Phillips Sports Medicine and Hydrotherapy: 5,800 game. Bentley has been voted a captain three years in a Weight Room: 20,900 square feet BROHM TEAM SUF	von during the Minnesota
Hunte. • Barron, Blough, Ezechukwu, Hunte are Phillips were selected for the first time in their career. • Bentley has been voted a captain three years in a Bentley has been voted a captain three years in a	on won the race during the
Barron, Blough, Ezechukwu, Hunte are Phillips were selected for the first time in their career. Bentley has been voted a captain three years in a Bentley has been voted a captain three years in a	ees won the race in the Illinois
were selected for the first time in their career. Bentley has been voted a captain three years in a BROHM TEAM SUF	
Bentley has been voted a cantain three years in a	
	ERLATIVES
row. He is the first three-time captain in program history. Nutrition Station	nes at Purdue, the Boilermakers
	eff Brohm's head coaching
beste	
Inkee-Time CAPTAINS	
bendey is harded sinst three time captaining	Superlative
school history. The feat is not only falle to Fundue,	50 - vs. Missour
The searce in concept too tool.	18.2 - Joe Schopper at Missour
10 Desition Meeting Deems	63 - Joe Schopper at Missour
captain, including Bentley. Coaches and Staff Locker Rooms	
Purduo allowed iur	t eight first downs at Rutgers,
<u>riayer</u>	fort by a Brohm coached
<u>Sa what benuey</u> I didde	North Texas' seven first downs
	estern Kentucky team last year
	t 10 first downs at Missouri,
<u>J. H. Barrett</u> Orlio State	the second best effort by a
	llowed just 203 yards at
	the third best effort by a Brohn



GAME NOTES - VS. IOWA

team and best against a Power Five team.

- Purdue allowed just 217 yards at Rutgers which is the fourth best effort by a Brohm coached team and the second best against a Power Five team.
- Danny Ezechukwu had a 34-yard fumble return against Louisville, which is the third longest fumble return by an individual under Brohm.
- Jackson Anthrop's two touchdown receptions against Louisville are the 24th time an individual under Brohm has caught at least as many touchdowns in a single game.
- T.J. McCollum's 12 tackles against Minnesota are tied for the sixth most by an individual under Brohm.
- Ja'Whaun Bentley's 76-yard interception return for a touchdown against Minnesota is the fifthlongest interception return by a player under Brohm.
- Spencer Evans hit a 49-yard field goal at Wisconsin. That is the third longest made field goal by a Brohm-coached kicker.
- Purdue rushed for 279 yards at Rutgers. That is the third highest rushing total by a Brohm coached team and the highest by one of his Purdue teams.
- Rutgers passed for just 87 yards against Purdue. That is the second fewest yards a team has thrown for against a Brohm squad.
- Nebraska rushed for just 40 yards against Purdue. That is the second fewest yards an opponent has rushed for against a Brohm coached team.

PAIR OF TOUCHDOWN PASSES, PAIR OF QBS

- Elijah Sindelar and David Blough both threw two touchdown passes against Louisville.
- The Boilermakers have not achieved that feat in a game since 1998 when the Boilermakers beat Indiana 52-7 in Ross-Ade Stadium.
- Drew Brees was 20 for 33 for 237 yards, four touchdowns and an interception before David Edgerton came in and completed 3 of 4 passes for 37 yards and two scores.
- Against Ohio, Sindelar had one touchdown pass, while Blough had three.
- At Missouri, Blough and Sindelar both threw for a touchdown.
- Purdue was the only team in the country to have a pair of quarterbacks throw at least one touchdown pass in each of the first three games of the season.
- The streak ended against Michigan as Sindelar threw a touchdown, while Blough did not.
- Against Minnesota, Blough and Sindelar both had one touchdown pass.
- At Rutgers, Blough had a touchdown pass, while Sindelar did not.
- Against Nebraska, Blough played the entire game and had a touchdown pass.
- Against Illinois, Sindelar came in after Blough was injured and threw one touchdown pass.
- Sindelar had two touchdown passes at Northwestern.

MORE TD PASSES THAN INCOMPLETIONS

- **David Blough** was 11-13 for 235 yards and three touchdowns against Ohio.
- He is the first Purdue quarterback to throw more touchdown passes than incompletions in a game (minimum 10 attempts) since Kyle Orton went 23 for 26 for 329 yards and five touchdowns against Ball State on Sept. 11, 2004.
- Elijah Sindelar was 2-for-2 with a touchdown against Illinois, though he did not have enough attempts to qualify.

REMEMBER THE ALAMO

- Purdue celebrates the 20th anniversary of the 1997 Alamo Bowl championship team this year.
- Under first-year head coach Joe Tiller, the Boilermakers finished with a 9-3 record (6-2 in the Big Ten Conference – tied for second place), including a 33-20 victory over No. 24 Oklahoma State in the Alamo Bowl in San Antonio, and ranked No. 15 in the final Associated Press national poll. For a program that finished 3-8 in 1996, the six-game turnaround was the secondbest in the country and in school history.
- After losing at Toledo in the season opener, Purdue reeled off six straight wins. The dream season started with a 28-17 upset of No. 12 Notre Dame at Ross-Ade Stadium on Sept. 13, which broke an 11-year losing streak to the Fighting Irish.
- The Boilermakers led the Big Ten in passing offense (285.2 yard per game) and total offense (a school-record 459.2 yards per game at that time).
- Tiller was named national coach of the year by both Football News and Kickoff magazines, Region 3 Coach of the Year (Big Ten, Mid-American Conference and Conference USA) by the American Football Coaches Association, and the Big Ten Dave McClain Coach of the Year.

BLOUGH PERFORMANCE OVATION-WORTHY

- Junior quarterback David Blough has put up impressive numbers on the field, but his biggest ovation may have come at the Big Ten Football Media Luncheon in Chicago over the summer.
- Blough was selected by the conference as the student-athlete keynote speaker for the luncheon and was given five minutes to talk about his platform as a student-athlete.
- Blough received a standing ovation after delivering a message about football teaching life. He mentioned how football challenges individuals to rise above adversity and work with the diversity within their communities or locker rooms.
- Blough also touched on his service trips to South Africa where he and teammates have worked at an orphanage.

BLOUGH'S SUMMER WITH THE MANNINGS

- Junior quarterback David Blough spent time this summer working at the Manning Passing Academy in Thibodaux, Louisiana. He was selected by a panel that included Archie Manning.
- At the camp, which was in its 22nd year, counselors worked extensively with the younger campers, from 1-on-1 instruction to teaching technique and fundamentals, to various other drills.
- Blough was among more than 25 other college quarterbacks, including Lamar Jackson of Louisville.
- In evening meetings, Blough and the other college quarterbacks were able to pick the Mannings' brains on everything from game preparation, film study, technique and more.

30-PLUS POINT ROAD WINS SINCE 1967

- The Boilermakers boast 10 road wins by 30-plus points in the last 50 seasons and 26 in school history. Six of them came before 1900.
- Below are the 10 road wins by 30 or more points in the last 50 years, including the Boilermakers win at Missouri this year.

Pts.	Final Score	Date
49	Purdue 56, Indiana 7	Nov. 22, 1997
42	Purdue 49, Northwestern 7	Oct. 27, 1984
37	Purdue 43, Northwestern 6	Oct. 5, 1968
37	Purdue 51, Indiana 14	Nov. 18, 1995
35	Purdue 41, Ohio State 6	Oct. 14, 1967
35	Purdue 35, Northwestern 0	Oct. 17, 1981
35	Purdue 56, Northwestern 21	Nov. 7, 1998
34	Purdue 47, Central Florida 13	Sept. 4, 1999
33	Purdue 42, Illinois 9	Nov. 4, 1967
32	Purdue 35, Missouri 3	Sept. 16, 2017

BLOUGH ON MULTIPLE WATCH LISTS

- Blough was named to the Wuerffel watch list. The award, named after 1996 Heisman Trophy winning quarterback Danny Wuerffel, is presented annually to a player who best combines exemplary community service with athletic and academic achievement.
- Blough is also on the Johnny Unitas Golden Arm Award watch list.
- The Golden Arm Award is presented at the end of each football season and the winner is selected based on his accomplishments both on and off the field. Candidates must be a college senior or fourth-year junior on schedule to graduate with their class.
- Blough made the cut to the final 20, which was announced Oct. 11.

MOST PLAYERS WITH RECEPTION IN A GAME

• The Boilermakers had 13 players catch at least one pass in Purdue's game at Missouri. That total is tied for the fourth most in a game this season.

Total Players	School
15	Clemson
15	Western Kentucky
14	TCU
13	Purdue
13	Washington State
13	USC

GAME NOTES - VS. IOWA

▶ PURDUE HEAD COACH DEBUTS

- Jeff Brohm's Purdue debut was against No. 16 Louisville in week one.
- It was just the second time a new Purdue head coach opened against a ranked opponent.
- Take a look at how Purdue's 36 full-time head coaches did in their first game leading the Boilermakers.

Date	Coach	Opponent	Result
	Jeff Brohm	vs. #16 Louisville	
<u>8/31/2013</u>	Darrell Hazell	at Cincinnati	L 7-42
<u>9/5/2009</u>	Danny Hope	Toledo \	N 52-31
<u>9/6/1997</u>	Joe Tiller	at Toledo	L 22-36
<u>9/7/1991</u>	Jim Colletto	Eastern Mich.	W 49-3
<u>9/12/1987</u>	Fred Akers	at #12 Wash.	L 10-28
<u>9/11/1982</u>	Leon Burtnett	Stanford	L 14-35
<u>9/10/1977</u>	Jim Young	at Mich. State	L 14-19
<u>9/15/1973</u>	Alex Agase	at Wisconsin \	N 14-13
<u>9/19/1970</u>	Bob DeMoss	Texas Christian	W 15-0
<u>9/29/1956</u>	Jack Mollenkopf	Missouri	W 16-7
<u>9/27/1947</u>	Stu Holcomb	at Wisconsin	L 14-32
<u>9/23/1944</u>	Cecil Isbell	at Great Lakes	
<u>9/26/1942</u>	Elmer Burnham	Fordham	L 7-14
		Butler	W 33-7
10/4/1930	Noble Kizer	Baylor	W 20-7
10/7/1922	Jim Phelan	Milliken	W 10-0
<u>10/1/1921</u>	William Dietz	Wabash	L 0-9
10/26/1918	Butch Scanlon	DePauw	L 7-9
	Cleo O'Donnell		W 13-0
10/4/1913	Andy Smith	Wabash	W 26-0
<u>10/8/1910</u>	Bill Horr	Wabash	L 0-3
<u>10/3/1908</u>	Frederick Speik	at Chicago	L 0-39
10/12/1907	Leigh Turner	Wabash	L 0-2
10/20/1906	Myron Witham	at Chicago	L 0-39
	Albert Hernstein		W 33-0
<u>9/26/1903</u>	Oliver Cutts	Englewood H.S.	
	Charles Best		W 56-0
	Alpha Jamison		L 0-6
	William Church		
<u>10/3/1896</u>	S.M. Hammond	Greer	W 36-0
<u>10/14/1893</u>	David Balliet	Indiana	W 64-0
	Knowlton Ames		W 44-0
10/18/1890	Clinton Hare	at Chicago AU	L 6-10
11/16/1889	George Reisner	DePauw \	N 34-10
10/29/1887	Albert Berg	at Butler	L 6-48
RECORD: 1	8-18		
»Total TDe	Maar		

»Total TDs/Year

1. Jeff Brohm (Purdue)	61.5
2. Urban Meyer (Ohio State)	60.8
3. Kliff Kingsbury (Texas Tech)	56.3
4. Nick Saban (Alabama)	55.8
5. Gary Patterson (TCU)	54.3

»Red Zone Drives/Game

1. Jeff Brohm (Purdue)	5.00
2. Urban Meyer (Ohio State)	4.90
3. Bobby Petrino (Louisville)	4.83
4. Mike Leach (Washington St.)	4.83
5. Gary Patterson (TCU)	4.83

»Percent of 1st Downs Gaining 50% of Needed »Second Quarter Scoring Differential

<u>1. Urban Meyer (Ohio State)</u>	52.6%
2. Jeff Brohm (Purdue)	50.0%
3. Dan Mullen (Mississippi State)	49.6%
4. Nick Saban (Alabama)	48.6%
5. Gary Patterson (TCU)	48.4%

▶HEAD COACH JEFF BROHM FBS HEAD COACH RA

»10+ Yard Plays 25.09% 1. Bobby Petrino (Louisville) 1. Jeff Brohm (Purdue) 24.85% 24.80% Jimbo Fisher (Florida State) <u>3.</u> <u>4.</u> Kliff Kingsbury (Texas Tech) 24.59% Jason Candle (Toledo) 24.44% 5.

»20+ Yard Plays

1.	Jeff Brohm (Purdue)	<u>9.45%</u>
2.	Bobby Petrino (Louisville)	8.92%
<u>3.</u>	Mike Gundy (Oklahoma State)	8.64%
4.	Mike Norvell (Memphis)	8.63%
5.	Brian Kelly (Notre Dame)	8.52%

»30+ Yard Plays

1. J	leff Brohm (Purdue)	4.67%
2. E	Bob Davie (New Mexico)	4.40%
3. I	Vike Gundy (Oklahoma State)	4.39%
4. ŀ	Ken Niumatalolo (Navy)	4.36%
5. ŀ	Kliff Kingsbury (Texas Tech)	4.22%

»Scoring Offense Per Game (min. 2nd year)

1.	Urban Meyer (Ohio State)	41.79
	Gary Patterson (TCU)	40.28
3.	Kliff Kingsbury (Texas Tech)	39.88
4.	Mike Norvell (Memphis)	39.71
5.		39.58

»Scoring Offense - First Half

<u>1. Jeff Brohm (Purdue)</u>	25.31
2. Kliff Kingsbury (Texas Tech)	22.84
3. Mike Norvell (Memphis)	21.40
4. Urban Meyer (Ohio State)	21.29
5. Skip Holtz (La. Tech)	20.63

»Scoring Offense - First Quarter

<u>1. Jeff Brohm (Purdue)</u>	11.48
2. Kliff Kingsbury (Texas Tech)	10.89
3. Gary Patterson (TCU)	10.63
4. Mike Norvell (Memphis)	10.20
5. Dabo Swinney (Clemson)	9.92

»Scoring Offense - Second Quarter

<u>1. Jeff Brohm (Purdue)</u>	<u>13.83</u>
2. Urban Meyer (Ohio State)	12.31
3. Tom Herman (Texas)	12.00
4. Kliff Kingsbury (Texas Tech)	11.95
5. Scott Frost (UCF)	11.89

»First Half Scoring Differential

<u>1. Nick Saban (Alabama)</u>	+13.48
2. Dabo Swinney (Clemson)	+12.92
3. Urban Meyer (Ohio State)	+12.81
4. Jeff Brohm (Purdue)	+12.19
<u>5. Jim Harbaugh (Michigan)</u>	+10.21
• •	

»First Quarter Scoring Differential

1. Dabo Swinney (Clemson)	+6.50
2. Nick Saban (Álabama)	+5.87
<u>3. Jeff Brohm (Purdue)</u>	+5.75
<u>4. Urban Meyer (Ohio State)</u>	+5.44
5. Bryan Harsin (Boise State)	+5.13

5. Jeff Brohm (Purdue)	+6.44
<u>4. Jim Harbaugh (Michigan)</u>	+6.79
3. Scott Frost (UCF)	+6.84
2. Urban Meyer (Ohio State)	+7.38
<u>1. Nick Saban (Alabama)</u>	+7.62

»Points Per Possession (min. 2nd year)

1. Jeff Brohm (Purdue)	2.68
2. Ken Niumatalolo (Navy)	2.62
3. Urban Meyer (Ohio State)	2.54
4. Jason Candle (Toledo)	2.45
5. Skip Holtz (La. Tech)	2.38

CH RANKS SINCE 2014	
»Percent of Scoring Possessions (min	. 2nd year)
1. Jeff Brohm (Purdue)	49.84
2. Ken Niumatalolo (Navy)	46.75
3. Urban Meyer (Ohio State)	46.10
4. Jason Candle (Toledo)	45.96
5. Skip Holtz (La. Tech)	45.70
»Percent of TD Possessions (min. 2nd	l year)
<u>1. Ken Niumatalolo (Navy)</u>	40.45%
2. Jeff Brohm (Purdue)	<u>39.66%</u>
<u>3. Urban Meyer (Ohio State)</u>	38.63%
<u>4. Jason Candle (Toledo)</u>	<u>35.74%</u>
5. Kliff Kingsbury (Texas Tech)	35.12%
»Plays Per Point (min. 2nd year)	
1. Urban Meyer (Ohio State)	1.79
2. Nick Saban (Alabama)	1.88
3. Mike Norvell (Memphis)	1.89
4. Skip Holtz (La. Tech)	1.92
5. Jeff Brohm (Purdue)	1.93
»Yards Per Play (min. 2nd year)	
<u>1. Jeff Brohm (Purdue)</u>	7.06
2. Jason Candle (Toledo)	6.99
3. Kliff Kingsbury (Texas Tech)	6.70
4. Barry Odom (Missouri)	6.65
5. Skip Holtz (La. Tech)	6.62
	0.02
»Pts/Possession Differential (min. 2	nd vear)
1. Urban Meyer (Ohio State	+1.45
2. Nick Saban (Alabama)	+1.33
3. Jim Harbaugh (Michigan)	+1.16
4. Dabo Swinney (Clemson)	+0.95
5. Jeff Brohm (Purdue)	+0.81
»Lowest Punt Percentage (min. 2nd	
<u>1. Ken Niumatalolo (Navy)</u>	27.03%
<u>2. Jeff Brohm (Purdue)</u>	<u>27.59%</u>
<u>3. Kliff Kingsbury (Texas Tech)</u>	28.88%
4. Urban Meyer (Ohio State)	29.41%
5. Paul Johnson (Georgia Tech)	29.83%
»Completion Percentage (min. 2nd y	ear)
1. Mike Leach (Washington St.)	<u>68.06%</u> 66.99%
<u>2. Jeff Brohm (Purdue)</u> 3. Dabo Swinney (Clemson)	66.67%
4. Jason Candle (Toledo)	66.62%
5. P.J. Fleck (Minnesota)	66.49%
5. P.J. FIECK (WIITINESOLA)	00.49%
»Yards Per Attempt (min. 2nd year)	
<u>1. Troy Calhoun (Air Force)</u>	10.52
2. Ken Niumatalolo (Navy)	10.07
3. Jason Candle (Toledo)	9.57
4. P.J. Fleck (Minnesota)	9.12
5. Jeff Brohm (Purdue)	9.08
»Scoring Offense - Conference Gm (mir	1. 2nd year)
<u>1. Jeff Brohm (Purdue)</u>	44.13
2. Urban Meyer (Ohio State)	42.13
3. Blake Anderson (Arkansas St.)	41.59
<u>4. Skip Holtz (La. Tech)</u>	39.07
5. Gary Patterson (TCU)	37.84
»Pass Completions/Year	
1. Mike Leach (Washington St.)	439.0

1. Mike Leach (Washington St.)	439.0
2. Kliff Kingsbury (Texas Tech)	338.0
3. Dino Babers (Syracuse)	315.3
4. Jeff Brohm (Purdue)	307.5
5. Dabo Swinney (Clemson)	304.5

»Passing TDs/Year

38.8
37.8
36.5
31.0
28.0



GAME NOTES - VS. IOWA

✓ ► QUARTERBACK DAVID BLOUG	iH	,
PURDUE CAREER LISTS		»Career Highs
»Completions		Career-high yards: 458 vs. lov
1. Drew Brees (1997-2000)	1,026	Career-high TD passes: 5 vs. lo
5. Scott Campbell (1980-83)	609	Career-high attps.: 59 vs. lov
6. Jim Everett (1981-85)	572	Career-high comps.: 34 vs. F
7. David Blough (2015-pres.)	566	Career-high rushing TDs: 2
8. Eric Hunter (1989-92)	422	
9. Rick Trefzger (1993-96)	383	»Top Passing Games - Yardag
10. Mike Phipps (1967-69)	375	458 - vs. lowa, 10/15/2016
		401 - vs. Cincinnati, 9/10/20
Passing Attempts		<u>391 - at Minnesota, 11/5/20</u>
1. Drew Brees (1997-2000)	1,678	340 - vs. Bowling Green, 9/2
5. Scott Campbell (1980-83)	1,060	<u>309 - at No. 8 Nebraska, 10/</u>
6. David Blough (2015-pres.)	967	<u>300 - vs. Nevada, 9/24/2016</u>
7. Jim Everett (1981-85)	965	287 - at No. 24 Northwesterr
8. Eric Hunter (1989-92)	818	281 - vs. No. 24 Penn State,
9. Mike Phipps (1967-69)	733	274 - vs. Nebraska, 10/31/20
<u>10. Rick Trefzger (1993-96)</u>	663	245 - vs. Eastern Kentucky, S
Passing Yards	44 700	»Top Passing Games - Comple
1. Drew Brees (1997-2000)	11,792	34 - vs. No. 24 Penn State, 1
6. Jim Everett (1981-85)	7,411	32 - vs. Cincinnati, 9/10/2010
7. David Blough (2015-pres.)	<u>6,029</u>	30 - vs. lowa, 10/15/2016
8. Eric Hunter (1989-92)	5,598	29 - vs. Bowling Green, 9/28
9. Mike Phipps (1967-69)	5,423	29 - vs. Illinois, 11/7/2015
10. Rick Trefzger (1993-96)	5,063	29 - at Minnesota, 11/5/201
The shall be a Decay		28 - vs. Nebraska, 10/31/201
Touchdown Passes		26 - at Northwestern, 11/14
1. Drew Brees (1997-2000)	90	25 - vs. Eastern Kentucky, 9/
4. Kyle Orton (2001-04)	63	25 - at No. 8 Nebraska, 10/2
5. Scott Campbell (1980-83)	45	T. D. J. C. All
6. David Blough (2015-pres.)	44	»Top Passing Games - Attemp
7. Jim Everett (1981-85)	43	<u>59 - vs. lowa, 10/15/2016</u>
8. Mike Phipps (1967-69)	37	57 - vs. Cincinnati, 9/10/16
9. Eric Hunter (1989-92)	33	50 - vs. No. 24 Penn State, 1
<u>10. Len Dawson (1954-56)</u>	29	<u>49 - vs. Minnesota, 10/10/20</u>
		48 - at Minnesota, 11/5/201
Total Offense	42.002	47 - vs. Illinois, 11/7/2015
1. Drew Brees (1997-2000)	12,692	45 - at Northwestern, 11/14,
6. Jim Everett (1981-85)	7,284	45 - at Indiana, 11/26/2016
7. David Blough (2015-pres.)	<u>6,239</u>	43 - vs. Nebraska, 10/31/201
8. Eric Hunter (1989-92)	5,984	43 - vs. Eastern Kentucky, 9/
9. Mike Phipps (1967-69)	5,883	<u>43 - at No. 8 Nebraska, 10/2</u>
10. Rick Trefzger (1993-96)	5,057	
		»Longest Completions
300-Yard Passing Games		89* - at Minnesota, 11/5/20
4. Mark Herrmann (1977-80)	8	88* - at No. 8 Nebraska, 10/
5. Kyle Orton (2001-04)	7	83* - vs. Nebraska, 10/31/20
6. Scott Campbell (1980-83)	6	75* - vs. No. 6 Wisconsin, 11
David Blough (2015-pres.)	<u> </u>	68* - at Northwestern, 11/1
8. Billy Dicken (1994-97)	5	62* - vs. Bowling Green, 9/2
9. Joey Elliott (2006-09)	3	62* - vs. No. 24 Penn State,
		62* - vs Ohio, 9/8/2017
400-Yard Passing Games		60* - at Minnesota, 11/5/20
1. Drew Brees (1997-2000)	7	54* - vs. lowa, 10/15/2016
2. Curtis Painter (2005-08)	4	51* - vs. Nevada, 9/24/2016
<u>3. Kyle Orton (2001-04)</u>	3	*touchdown pass
4. Jim Everett (1981-85)	2	
David Blough (2015-pres.)	2	»Career Starts Since 2005
		Curtis Painter (2005-08)
LOUGH BY THE NUMBERS		David Blough (2015-pres.)
Top Passing Games - Touchdowns		Caleb TerBush (2011-12)
5 - vs. lowa, 10/15/2016		Joey Elliott (2009)
4 - vs. Nebraska, 10/31/2015		Danny Etling (2013-14)
4 - at Minnesota, 11/5/2016		Austin Appleby (2014-15)
<u>3 - vs. Ohio, 9/8/2017</u>		<u>Rob Henry (2010, 2013)</u>
2 - vs. Bowling Green, 9/26/2015		<u>Robert Marve (2010, 2012)</u>
2 - vs. Cincinnati, 9/10/2016		Elijah Sindelar (2017-pres.)
2 - vs. Nevada, 9/24/2016		Justin Siller (2008, 2010)
2 - at No. 8 Nebraska, 10/22/2016		Sean Robinson (2010)
2 - vs. No. 24 Penn State, 10/29/20	16	
2 - vs. No. 6 Wisconsin, 11/19/2016		
2 - at Indiana, 11/26/2016		
2 - vs. No. 16 Louisville, 9/2/1027		

ghs	»List of Recent Consecutive QB Starts	
gh yards: 458 vs. lowa 10/15/16	2017: Elijah Sindelar 2, 2, 1; David Bloug	gh 3, 2
h TD passes: 5 vs. lowa 10/15/16	2016: David Blough 12	
gh attps.: 59 vs. lowa 10/15/16	2015: David Blough 8; Austin Appleb	y 1
gh comps.: 34 vs. Penn State	2014-15: Austin Appleby 10	
gh rushing TDs: 2 vs. EKU	2013-14: Danny Etling 12	
	2013: Rob Henry 5	
ng Games - Yardage	2012: Caleb TerBush 7; Robert Marve	5, 1
owa, 10/15/2016	2011: Caleb TerBush 13	
Cincinnati, 9/10/2016	2010: Robert Marve 4; Rob Henry 4, 2	<u>};</u>
/linnesota, 11/5/2016	Sean Robinson 1; Justin Siller 1	
Bowling Green, 9/26/2015	2009: Joey Elliott 12	
lo. 8 Nebraska, 10/22/2016	2008: Justin Siller 3; Curtis Painter 1	
Nevada, 9/24/2016	2005-08: Curtis Painter 40	
o. 24 Northwestern, 11/14/2015		
No. 24 Penn State, 10/29/2016	»Opening-Day Starters	
Nebraska, 10/31/2015	2017: Elijah Sindelar, So.	
Eastern Kentucky, 9/3/2016	2016: David Blough, So.	
	2015: Austin Appleby, Jr.	
ng Games - Completions	2014: Danny Etling, So.	
o. 24 Penn State, 10/29/2016	2013: Rob Henry, 5th	
ncinnati, 9/10/2016	2012: Robert Marve, 6th	
wa, 10/15/2016	2011: Caleb TerBush, Jr.	
owling Green, 9/28/2015	2010: Robert Marve, Jr.	
inois, 11/7/2015	2009: Joey Elliott, 5th	
innesota, 11/5/2016	2008: Curtis Painter, 5th	
ebraska, 10/31/2015		
orthwestern, 11/14/2015	PURDUE SEASON LISTS	
astern Kentucky, 9/3/2016	»Completions	
o. 8 Nebraska, 10/22/2016	4. Curtis Painter (2006)	315
	5. Drew Brees (2000)	309
ng Games - Attempts	6. David Blough (2016)	295
wa, 10/15/2016	7. Jim Everett (1985)	285
ncinnati, 9/10/16		267
o. 24 Penn State, 10/29/2016	9. Kyle Orton (2003)	251
innesota, 10/10/2015	10. Jim Everett (1984)	249
innesota, 11/5/2016		
inois, 11/7/2015	»Passing Attempts	
orthwestern, 11/14/2015	3. Drew Brees (1999)	554
diana, 11/26/2016	4. Curtis Painter (2006)	530
ebraska, 10/31/2015	5. David Blough (2016)	517
astern Kentucky, 9/3/2016	6. Drew Brees (2000)	512
b. 8 Nebraska, 10/22/2016	7. Jim Everett (1985)	450
	8. Joey Elliott (2009)	433
ompletions	9. Jim Everett (1984)	431
Ainnesota, 11/5/2016	10. Kyle Orton (2003)	414
lo. 8 Nebraska, 10/22/2016	<u>10. Kyle Oftoli (2005)</u>	414
Nebraska, 10/31/2015	»Touchdown Passes	
No. 6 Wisconsin, 11/19/2016	3. Curtis Painter (2007)	29
lorthwestern, 11/14/2015	4. Drew Brees (2000)	29
Bowling Green, 9/26/2015 No. 24 Penn State, 10/29/2016	5. Drew Brees (1999) David Blough (2016)	25 25
0hio, 9/8/2017	7. Mike Phipps (1969) Mark Herrmann (1980)	23
<u>Alinnesota, 11/5/2016</u>		23
owa, 10/15/2016	Jim Everett (1985)	23
Nevada, 9/24/2016	10. Curtis Painter (2006)	22
own pass		
unte Circes 2005	2016 FBS RANKINGS	
arts Since 2005	»Completions	
nter (2005-08) 41	6. Ryan Higgins, Louisiana Tech	300
bugh (2015-pres.) 25		295
Bush (2011-12) 20		289
tt (2009) 12	9. Mitch Trubisky, North Carolina	281
ling (2013-14) 12		
ppleby (2014-15) 11	»First Downs Passing	
v /2010 2012) 11	1 16 Skylor Howard Wort Virginia	1/1

2014-15: Austin Appleby 10	
2013-14: Danny Etling 12	
2013: Rob Henry 5	
2012: Caleb TerBush 7; Robert Marve	5, 1
2011: Caleb TerBush 13	
2010: Robert Marve 4; Rob Henry 4, 2	2;
Sean Robinson 1; Justin Siller 1	-
2009: Joey Elliott 12	
2008: Justin Siller 3; Curtis Painter 1	
2005-08: Curtis Painter 40	
»Opening-Day Starters	
2017: Elijah Sindelar, So.	
2016: David Blough, So.	
2015: Austin Appleby, Jr.	
2014: Danny Etling, So.	
2013: Rob Henry, 5th	
2012: Robert Marve, 6th	
2011: Caleb TerBush, Jr.	
2010: Robert Marve, Jr.	
2009: Joey Elliott, 5th	
2008: Curtis Painter, 5th	
Ecol. Cartis Fairter, Stri	
PURDUE SEASON LISTS	
»Completions	
<u>4. Curtis Painter (2006)</u>	315
5. Drew Brees (2000)	309
6. David Blough (2016)	295
7. Jim Everett (1985)	285
8. Joey Elliott (2009)	267
9. Kyle Orton (2003)	251
<u>10. Jim Everett (1984)</u>	249
10. JIII EVELETT (1904)	245
»Passing Attempts	
3. Drew Brees (1999)	554
4. Curtis Painter (2006)	530
5. David Blough (2016)	517
6. Drew Brees (2000)	512
7. Jim Everett (1985)	450
8. Joey Elliott (2009)	433
9. Jim Everett (1984)	431
	414
<u>10. Kyle Orton (2003)</u>	414
»Touchdown Passes	
<u>3. Curtis Painter (2007)</u>	29
4. Drew Brees (2000)	
	<u>26</u> 25
5. Drew Brees (1999)	
David Blough (2016)	25
7. Mike Phipps (1969)	23
Mark Herrmann (1980)	23
Jim Everett (1985)	23
10. Curtis Painter (2006)	22
2016 FBS RANKINGS	
»Completions	
6. Ryan Higgins, Louisiana Tech	300
7. David Blough, Purdue	295
8. Logan Woodside, Toledo	289
9 Mutch Trubicky North Carolina	101

wns Passing

11

10

5

4

1

	4 4 5
16. Skyler Howard, West Virginia	145
17. Brett Rypien, Boise State	144
18. David Blough, Purdue	142
Josh Allen, Wyoming	142
Daniel Jones, Duke	142

»Pass Yards Per Game

20.	Lamar Jackson, Louisville	282.5
21.	David Blough, Purdue	279.3
22.	Brett Rypien, Boise State	278.4
23.	Cooper Rush, Central Michigan	272.3



GAME NOTES - VS. IOWA

► BREAKING DOWN THE PRODUCTION FROM 20		
	SAFETIES	DEFENSIVE LINE
GONE	GONE	GONE
		Name Career Stats
<none></none>		Jake Replogle 161 tkls, 34.5 TFL, 8.0 sack, 1 FR
		Evan Panfil 75 tkls, 20.5 TFL, 9.0 sack
RETURNING	TOTAL 272 tkls, 3.5 TFL, 1 sack, 4 INTs	TOTAL 236 tkls, 55.0 TFL, 17.0 sack, 1 FR
Name Career Stats		
	RETURNING	RETURNING
Elijah Sindelar (So.) 14-32-3, 165 yds		Name Career Stats
		Gelen Robinson (Sr.) 113 tkls, 21 TFL, 8.5 sack, INT
		Eddy Wilson (Jr.) 46 tkls, 6.0 TFL, 2.5 sack, 1 FR
	Jacob Thieneman (Jr.) 16 tkls, 1 INT	Antoine Miles (Sr.) 27 tkls, 5.0 TFL, 3.0 sack
	TOTAL 100 tkls, 3.0 TFL, 2 INTs	Austin Larkin (Sr.) 19 tkls, 3.5 TFL, 2.5 sack
Griffin Alstott (Fr.), Danny Carollo (Fr.), Aidan		Lorenzo Neal (So.) 10 tkls, 3.0 TFL, 1.0 sack
O'Connell (Fr.), Nick Sipe (Fr.), Jared Sparks (R-Fr.)	THE OTHERS	TOTAL 215 tkls, 38.5 TFL, 17.5 sack, 4 INTs, 1 FR, 1 INT
	Andy Chelf (So.), Wes Cook (Sr.), Ronnie Hill	
RUNNING BACKS	(So.), T.J. Jallow (Jr.), Race Johnson (Sr.), Brennan	THE OTHERS
	Thieneman (R-Fr.)	Alex Criddle (So.), Allen Daniels (Fr.), Ray Ellis (Jr.),
Name Career Stats		Kai Higgins (So.), Robert McWilliams III (Fr.), Keiwan
David Yancey 12 carries, 39 yards	CORNERBACKS	Jones (Jr.), Giovanni Reviere (Fr.), Chazmyn Turner
	GONE	(So.), Anthony Watts (R-Fr.), Mike Zeigler (Jr.)
RETURNING	Name Career Stats	
	Myles Norwood 28 tkls	KICKERS
Markell Jones (Jr.) 321 carries, 1,491 yards, 14 TDs		GONE
	RETURNING	Name Career Stats
Brian Lankford-Johnson (So.) 48 carries, 314 yards, 4 TDs	Name Career Stats	<none></none>
	Da'Wan Hunte (Sr.) 67 tkls, 4.0 TFLs, 1 sack	
Tario Fuller (So.) 10 carries, 30 yards	Tim Cason (Jr.) 21 tkls	RETURNING
TOTAL 522 carries, 2,376 yards, 22 TDs	Josh Hayes (So.) 13 tkls, 1 INT	Name Career Stats
		J.D. Dellinger (So.) 10-14 FGs, 35-36 PATs, Long: 42
THE OTHERS	TOTAL 110 tkls, 4 TFL, 1 sack 2 INTs	
Lane Beeler (Jr.), Alexander Horvath (Fr.), Carter		THE OTHERS
McGinnis (Fr.), Jack Wegher (So.)	THE OTHERS	Brian Bravo (Jr.), Zac Collins (Fr.), Spencer Evans (Jr.),
		Myles Homan (So.)
WIDE RECEIVERS	(Sr.), Mike Little (So.), Dedrick Mackey (Fr.), Kenneth	
	Major (Fr.), Josh Okonye (GS), Brandon Shuman	
	(So.), Simeon Smiley (R-Fr.)	*Career stats do not include 2017
DeAngelo Yancey 141 rec., 2,344 yards, 20 TDs		
	LINEBACKERS	
	GONE	
	Name Career Stats	
	Jimmy Herman 138 tkls, 7.0 TFL, 0.5 sack, INT	
	Andy James Garcia 100 tkls, 5.5 TFL, 2 sack, INT	
TOTAL SOTTEC., 4,091 yards, 54 TDS	TOTAL 238 tkls, 12.5 TFL, 1 sack, 2 INTs	
RETURNING	RETURNING	
Name Career Stats		
	Name Career Stats Ja'Whaun Bentley (Sr.) 175 tkls, 18.0 TFL, INT, 3 FR	
	Danny Ezechukwu (Sr.) 166 tkls, 7.0 TFL, 2 INT, 1 FR	
	Markus Bailey (So.) 106 tkls, 6.0 TFL, 4 INT	
	Garrett Hudson (Sr.) 34 tkls, 4.0 TFL, 0.5 sack, 1 FR	
	TOTAL 481 tkls, 31.5 TFL, 0.5 sack, 4 INTs, 5 FR	
THE OTHERS		
Jackson Anthrop (R-Fr.), KeyRon Catlett (Fr.),	THE OTHERS	
	Derrick Barnes (Fr.), Sawyer Dawson (So.), Semisi	
	Fakasiieiki (R-Fr.), Cornel Jones (Fr.), Tobias Larry	
	(Fr.), T.J. McCollum (GS), Rob Simmons (Jr.), Jonah	
Wright (Jr.), Isaac Zico (Jr.)	Williams (Fr.)	
TIGHT ENDS	PUNTERS	
	GONE	
Name Career Stats	Name Career Stats	
<none></none>	<none></none>	
I		
	RETURNING	
Name Career Stats	Name Career Stats	
Cole Herdman (Jr.) 53 rec., 483 yards, 5 TDs	Joe Schopper (Jr.) 114 punts, 4,609 yds, (40.4 avg.)	
Brycen Hopkins (So.) 10 rec., 183 yards, 4 TDs		
	THE OTHERS	
Brycen Hopkins (So.)10 rec., 183 yards, 4 TDsTOTAL63 rec., 666 yards, 9 TDs	THE OTHERS Jake Herr (So.)	
Brycen Hopkins (So.)10 rec., 183 yards, 4 TDsTOTAL63 rec., 666 yards, 9 TDs		
Brycen Hopkins (So.)10 rec., 183 yards, 4 TDsTOTAL63 rec., 666 yards, 9 TDs		
Brycen Hopkins (So.) 10 rec., 183 yards, 4 TDs TOTAL 63 rec., 666 yards, 9 TDs THE OTHERS 64 rec., 666 yards, 9 TDs		



GAME NOTES - VS. IOWA

2017 Depth Chart Defense

Offense

- WR 21 Anthony Mahoungou, Sr., 6-3, 210, Paris, France12 Jared Sparks, R-Fr., 6-1, 205, Geismar, La.
- LT 60 Eric Swingler, Jr., 6-6, 305, Munster, Ind. 55 Mike Mendez, So., 6-4, 295, Los Fresnos, Texas
- LG 75 Shane Evans, Jr., 6-4, 310, Crystal Lake, Ill. 55 Mike Mendez, So., 6-4, 295, Los Fresnos, Texas 68 Peyton Truitt, So., 6-5, 285, West Lafayette, Ind.
- C 53 Kirk Barron, Jr., 6-2, 305, Mishawaka, Ind.
 75 Shane Evans, Jr., 6-4, 310, Crystal Lake, Ill.
 51 Bryce Brown, R-Fr., 6-1, 280, Evansville, Ind.
- RG
 79
 Matt McCann, So., 6-6, 315, Fishers, Ind.

 50
 Bearooz Yacoobi, Jr., 6-5, 300, Dearborn, Mich.
- RT
 70
 David Steinmetz, GR, 6-8, 310, Grafton, Mass.

 73
 Ethan Smart, Jr., 6-6, 310, Sothaven, Miss.
- TE 88 Cole Herdman, Jr., 6-4, 240, Leesburg, Va.
 89 Brycen Hopkins, So., 6-5, 240, Nashville, Tenn.
 81 Darius Pittman, Fr., 6-3, 250, Gulfport, Miss.
- WR 33 Jackson Anthrop, R-Fr., 5-11 185, West Lafayette, Ind.
 9 Terry Wright, Jr., 5-11, 180, Memphis, Tenn.
 18 KeyRon Catlett, Fr., 5-10, 180, Hopkinsville, Ky.
- WR 80 Jarrett Burgess, Jr., 6-3, 220, Miami, Fla.
 10 Gregory Phillips, 5th, 6-0, 200, Atlanta, Ga.
 7 Isaac Zico, Jr., 6-1, 190, Milledgeville, Ga.
- QB 2 Elijah Sindelar, So., 6-4, 230, Princeton, Ky. 12 Jared Sparks, R-Fr., 6-1, 205, Geismar, La.
- **RB** 34 Richie Worship, So., 6-0, 260, Cleveland, Ohio
 - 1 D.J. Knox, Jr., 5-7, 210, Fairburn, Ga.
 - 8 Markell Jones, Jr., 5-11, 200, Columbus, Ind.
 - 37 Brian Lankford-Johnson, So., 6-0, 190, St. Paul, Minn.

- DE 45 Austin Larkin, Sr., 6-3,255, University City, Mo.11 Antoine Miles, 5th 6-2, 250, Canton, Ohio
- DT 9 Lorenzo Neal, So., 6-2, 325, Houston, Texas
- or 7 Eddy Wilson, Jr., 6-4, 295 Pontiac, Mich.
- DT 13 Gelen Robinson, Sr., 6-1, 280, Schererville, Ind.
 44 Anthony Watts, R-Fr., 6-4, 295, Houston, Texas
- DE 36 Danny Ezechukwu, 5th, 6-2, 250, Lithonia, Ga.
 98 Kai Higgins, So., 6-4, 240, Pomona, Calif.
- WLB
 6
 T.J. McCollum, GR, 6-3, 235, Birmingham, Ala.

 55
 Derrick Barnes, Fr., 6-1, 250, Covington, Ky.
- MLB 4 Ja'Whaun Bentley, Sr., 6-2, 260 Glenarden, Md.16 Garrett Hudson, 5th, 6-2, 245, Tallahassee, Fla.
- SLB
 21
 Markus Bailey, So., 6-1, 235, Columbus, Ohio

 48
 Rob Simmons, Jr., 6-5, 230, Philadelphia, Pa.
- **CB** 8 Josh Okonye, GR, 6-0, 200, Sugar Land, Texas 24 Tim Cason, Jr., 6-0, 195, Clarkston, Mich.
- FS
 27
 Navon Mosley, So., 6-0, 190, Pensacola, Fla.

 5
 T.J. Jallow, Jr., 6-2, 200, Olive Branch, Miss.
- SS 41 Jacob Thieneman, Jr., 6-2, 210, Noblesville, Ind.
 14 Antonio Blackmon, Jr., 6-0, 195, Fort Wayne, Ind.
- CB 2 Da'Wan Hunte, 5th, 5-9, 190, Miami, Fla.
 3 Kamal Hardy, Sr., 5-11, 185, Miramar, Fla.

Specialists

Punter	31 96	Joe Schopper, Jr., 6-0, 210, Indianapolis, Ind. Jake Herr, So., 6-5, 230, Carmel, Ind.
Placekicker and		J.D. Dellinger, So., 6-2, 195, Charlotte, N.C. Spencer Evans, Jr., 6-1, 200, Arlington, Texas
Kickoffs	13 43	Spencer Evans, Jr., 6-1, 200, Arlington, Texas Myles Homan, So., 6-1, 220, Cincinnati, Ohio
Long Snapper	47 48	
Holder	31 2	Joe Schopper, Jr., 6-0, 210, Indianapolis, Ind. Elijah Sindelar, So., 6-4, 230, Princeton, Ky.
Kickoff Returns	; 1 34	
Punt Returns	33 7	Jackson Anthrop, R-Fr., 5-11 185, West Lafayette, Ind. Isaac Zico, Jr., 6-1, 190, Milledgeville, Ga.



GAME NOTES - VS. IOWA

Box Score (Final) 2017 Purdue Football #16 Louisville vs Purdue (Sep 02, 2017 at Indianapolis, Ind.)

				•••	
Score by Quarters	1	2	3	4	Total
Louisville	7	3	15	10	35
Purdue	7	7	7	7	28

Qtr Time 1st 07:27

- 2nd
- 3rd

- Scoring play

 07:27
 PUR Jackson Anthrop 26 yd pass from Elijah Sindelar (J.D. Dellinger kick), 3-36 0:27

 03:39
 LOD Davis, Jor. 3 yd pass from Jackson, Lam. (Creque, Bla. kick), 8-64 3:44

 14:19
 LOU Creque, Bla. 23 yd field goal, 10-72 3:29

 00:51
 PUR Richie Worship 8 yd pass from David Blough (Spencer Evans kick), 11-78 4:26

 10:39
 PUR Richie Worship 8 yd pass from David Blough (Spencer Evans kick), 11-78 4:26

 10:39
 PUR Brycen Hopkins 2 yd pass from David Blough (J.D. Dellinger kick), 5-40 1:50

 05:39
 PUR Brycen Hopkins 2 yd pass from David Blough (J.D. Dellinger kick), 5-40 1:50

 05:39
 PUR Brycen Hopkins 2 yd pass from Elijah Sindelar (Jackson, Lam. pass intept)

 10:40
 Formandron, Reg. 10 yd run (Jackson, Lam. rush failed), 10-75 3:10

 03:18
 LOU Thomas, Sta. 61 yd interception return (Jackson, Lam. pass intept)

 10:48
 PUR Jackson Anthrop 14 yd pass from Elijah Sindelar (Spencer Evans kick), 8-67 3:16

 09:10
 LOU Fitzpatrick, De 20 yd pass from Elijah Sindelar (Spencer Evans kick), 6-75 1:47

 04:18
 LOU Creque, Bla. 30 yd field goal, 9-46 3:16
 4th

	LOU	PUR
FIRST DOWNS	27	25
RUSHES-YARDS (NET)	33-146	21-51
PASSING YDS (NET)	378	293
Passes Att-Comp-Int	46-30-0	57-33-3
TOTAL OFFENSE PLAYS-YARDS	79-524	78-344
Fumble Returns-Yards	0-0	2-51
Punt Returns-Yards	3-39	2-9
Kickoff Returns-Yards	2-62	6-80
Interception Returns-Yards	3-61	0-0
Punts (Number-Avg)	4-39.8	5-48.6
Fumbles-Lost	3-3	2-1
Penalties-Yards	16-110	6-69
Possession Time	31:51	28:09
Third-Down Conversions	7 of 16	5 of 14
Fourth-Down Conversions	0 of 0	2 of 3
Red-Zone Scores-Chances	6-8	3-3
Sacks By: Number-Yards	4-15	0-0

RUSHING: Louisville-Jackson, Lam. 21-107; Bonnafon, Reg. 6-33; Smith, Jer. 5-8; TEAM 1-minus 2. Purdue-Tario Fulles 8-29; D.J. Knox 4-25; David Blough 5-6; Jackson Anthrop 1-4; B. Lankford-Johnson 1-minus 1; Richie Worship 1-minus 4; Elighi Sindelat 1-minus 8.

PASSING: Louisville-Jackson, Lam. 30-46-0-378. Purdue-Elijah Sindelar 15-31-1-118; David Blough 18-26-2-175

RECEIVING: Louisville-Smith, Jay. 8-117; Samuel, Tra. 5-55; Fitzpatrick, De 4-95; Dawkins, Set. 4-56; Bonnafon, Reg. 3-5; Williams, Mal. 2-17; Standberry, Ch. 2-12; Crum, Mic. 1-18; Davis, Jor. 1-3. Purdue-Jackson Anthrop 7-82; Gregory Phillips 7-59; Cole Herdman 4-59; Anthony Mohoungou 4-33; Brycen Hopkins 3-34; Tario Fuller 3-3; Isaac Zico 2-12; D.J. Knox 2-3; Richie Worship 1-8.

INTERCEPTIONS: Louisville-Thomas, Sta. 1-61; Smith, TreS. 1-0; Williams, Chu. 1-0. Purdue-None

FUMBLES: Louisville-Smith, Jer. 1-1; Jackson, Lam. 1-1; Smith, Jay. 1-1. Purdue-KeyRon Catlett 1-0; Markell Jones 1-1.

Louisville (1-0) vs. Purdue (0-1) Date: Sep 02, 2017 • Site: Indianapolis, Ind. • Stadium: Lucas Oil Stadium Attendance: 42647

Kickoff time: 7:30 pm • End of Game: 11:20 pm • Total elapsed time: 3:50 Officials: Referee: Duane Heydt; Umpire: James Hyson; Linesman: George Geiss; Line judge: Steve Matarante; Back judge: H.Wittelsberger; Field judge: Milton Britton; Side judge: Tony Tarantini; Center judge: Tyrone Anderson; Temperature: • Wind: • Weather: indoors

Box Score (Final) 2017 Purdue Football Dhio vs Purdue (Sep 08, 2017 at West Lafayette, Ind.)

Score by Quarters	1	2	3	4	Total
Ohio	7	0	7	7	21
Purdue	10	24	7	3	44

o

- Qtr
 Time
 Scoring play

 1st
 12:42
 PUR Spencer Evans 36 yd field goal, 7-56 2:18

 04:21
 PUR Brycen Hopkins 17 yd pass from Elijah Sindelar (Spencer Evans kick), 7-68 2:40

 00:27
 OHIO Ouellette, A.J. 4 yd run (Zervos, Louie kick), 8-75 3:54

 2nd
 07:04
 PUR Tario Fuller 1 yd run (Spencer Evans kick), 9-97 4:03

 05:19
 PUR Cole Herdman 62 yd pass from David Blough (J.D. Dellinger kick), 1-62 0:14

 00:51
 PUR Anterdman 62 yd pass from David Blough (J.D. Dellinger kick), 1-63 0:14

 00:51
 PUR Anterdman 62 yd field goal, 6-43 2:29

 00:51
 PUR Antenny Mohoungou 31 yd pass from David Blough (J.D. Dellinger Evans kick), 1-31 0:08

 3rd
 10:50
 OHIO Ross, Julian 1 yd run (Zervos, Louie kick), 10-75 4:10

 05:45
 PUR Jackson Anthrop 5 yd pass from David Blough (J.D. Dellinger kick), 10-84 5:05

 40
 6:55
 PUR Spencer Evans 8 yd field goal, 8-27 4:15
- kick), 7-84 2:28

4th 06:55 PUR - Spencer Evans 38 04:27 OHIO - Odom, Cameron			than (Zervos, Lou
	OHIO	PUR	
FIRST DOWNS	23	25	
RUSHES-YARDS (NET)	38-173	44-263	
PASSING YDS (NET)	223	295	
Passes Att-Comp-Int	29-17-0	24-16-0	
TOTAL OFFENSE PLAYS-YARDS	67-396	68-558	
Fumble Returns-Yards	0-0	0-0	
Punt Returns-Yards	1-18	2-5	
Kickoff Returns-Yards	2-32	2-28	
Interception Returns-Yards	0-0	0-0	
Punts (Number-Avg)	5-37.8	3-50.0	
Fumbles-Lost	2-2	0-0	
Penalties-Yards	3-30	4-45	
Possession Time	28:08	31:52	
Third-Down Conversions	5 of 13	4 of 11	
Fourth-Down Conversions	1 of 2	1 of 1	

RUSHING: Ohio-Ross, Julian 9-55; Ouellette, A.J. 11-38; Rourke, Nathan 9-36; Brown, Dorian 7-25; Farkas, Michael 1-16; Maxwell, Quinton 1-3. Purdue-Tario Fuller 16-142; B. Lankford-Johnson 9-62; Jared Sparks 4-24; Richie Worship 3-16; D.J. Knox 6-14; Terry Wright 1-9; David Blough 3-0; Team 2-minus 4.

6-6 1-7

PASSING: Ohio-Rourke, Nathan 16-23-0-211; Maxwell, Quinton 1-6-0-12. Purdue-David Blough 11-13-0-235; Elijah Sindelar 5-11-0-60.

2-2

1-3

RECEIVING: Ohio-White, Papi 6-85; Odom, Cameron 3-46; Meyer, Andrew 2-31; Ross, Julian 2-13; Rourke, Nathan 1-18; Cope, Brendan 1-17; Morgan, Mason 1-9; Brown, Dorian 1-4. Purdue-Brycen Hopkins 4-85; Jackson Anthrop 4-39; Cole Herdman 2-87; Anthony Mohoungou 2-51; Gregory Phillips 2-25; Terry Wright 2-8.

INTERCEPTIONS: Ohio-None. Purdue-None.

Red-Zone Scores-Chances

Sacks By: Number-Yards

FUMBLES: Ohio-Ouellette, A.J. 1-1; Brown, Dorian 1-1. Purdue-None

Ohio (1-1) vs. Purdue (1-1) Date: Sep 08, 2017 • Site: West Lafayette, Ind. • Stadium: Ross-Ade Attendance: 45633

Kickoff time: 8:05 pm • End of Game: 11:10 • Total elapsed time: 3:05 Officials: Referee: Luke Richmond; Umpire: Ryan McClellan; Linesman: John S Line judge: Calvin Diggs; Back judge: Doug Warns; Field judge: Kyle DeBuse; Side judge: Jaff Pasold; Center judge: Jason Gant; Temperature: 76 F • Wind: NE 6 MPI + Weather: Clear John Swartz; SACKS (UA-A): Louisville-Young, Tre. 1-1; Washington, Tru 1-0; Greenard, Jon. 1-0; Bailey, Dre. 0-1. Purdue-None.

TACKLES (UA-A): Louisville-Cannon, Zyk. 7-2; Williams, Chu. 6-0; Pass, Kha. 5-1; Walker, Ron. 5-1; Machizes (UA-A): Louisvine-Carnioli, Zyk. 7-2; Williams, Chu. 6-0; Pass, Kila. 5-1; Washington, Tru 5-1; Thomas, Sta. 2-4; Greenard, Jon. 2-3; Robinson, G.G. 1-2; Hearns, Jam. 1-2; Young, Tre. 1-2; Bailey, Dre. 0-3; Etheridge, Dor. 1-1; Iakopo, Lon. 1-1; Hall, Mit. 1-1; Standberry, Ch. 1-0; Thomas, Lam. 1-0; Peterson, Tab. 1-0; Smith, TreS. 1-0; Avery, C.J. 1-0; Jackson, Lam. 1-0; Richardson, De. 0-1; Smith, Dee 0-1. Purdue-JaWhaun Bentley 7-3; T.J. McCollum 6-3; Josh Okonye 5-4; Navon Mosley 6-1; Jacob Thieneman 5-2; T.J. Jallow 4-2; Gelen Robinson 2-3; Danny Ezechukwu 3-1; Da'Wan Hunte 2-2; Markus Bailey 1-3; Joe Schopper 3-0; Eddy Wilson 2-1; Austin Larkin 1-2; Wes Cook 1-0; Spencer Evans 1-0; Garrett Hudson 0-1.

Game Starters:

Lou	isvil	lle	

Louis	ville		Purdu	ie	
Pos	##	OFFENSE	Pos	##	OFFENSE
LT	74	Christian, Ger.	LT	78	Grant Hermanns
LG	79	Thomas, Ken.	LG	75	Shane Evans
С	75	Bell, Rob.	С	53	Kirk Barron
RG	72	McNeil, Luk.	RG	79	Matt McCann
RT	73	Bechton, Mek.	RT	70	David Steinmetz
TE	80	Standberry, Ch.	WR	33	Jackson Anthrop
WR	5	Dawkins, Set.	WR	2W	Anthony Mohoungou
WR	9	Smith, Jay.	RB	80	Markell Jones
WR	1	Samuel, Tra.	WR	10	Gregory Phillips
RB	7	Bonnafon, Reg.	RB	25	Tario Fuller
QB	8	Jackson, Lam.	QB	20	Elijah Sindelar
Pos	##	DEFENSE	Pos	##	DEFENSE
DT	14	Bailey, Dre.	DT	9D	Lorenzo Neal
DT	90	Richardson, De.	DT	13	Gelen Robinson
DE	91	Young, Tre.	DE	45	Austin Larkin
DE	99	Hearns, Jam.	DE	36	Danny Ezechukwu
OLB	32	Thomas, Sta.	WLB	6	T.J. McCollum
MLB	17	Etheridge, Dor.	MLB	4D	Ja'Whaun Bentley
S	30	Pass, Kha.	SLB	21	Markus Bailey
CB	10	Alexander, Jai.	CB	8D	Josh Okonye
S	22	Williams, Chu.	FS	5	T.J. Jallow
S	24	Cannon, Zyk.	SS	41	Jacob Thieneman
CB	15	Washington, Tru	CB	2D	Da'Wan Hunte

Louisville: 1A-Averett, Kem., 2-Reed, Cor., 4-Smith, TreS., 4B-Polson, Tyl., 6-Yeast, Rus., 9A-Avery, C.J., 11-Smith, Dee, 12-Smith, Trey, 13-Blue, P.J., 20-Walker, Ron., 21-Iakopo, Lon., 28-King, Mas., 29-Williams, Mal., 34-Smith, Jer., 35-Thomas, Lam., 42-Stewart, Isa., 43-Smith. Dami., 45-Creque, Bla., 52-Hall, Mt., S6-Greenard, Jon., 62-Dorsey, Der., 70-Roundtree, Tor., 77-Foy, Lin., 83-Crum, Mic., 85-Davis, Jor., 87-Fitzpatrick, De, 94-Robinson, G.G., 96-Famurewa, Hen., 98-Peterson, Tab..

Purdue: 1C-Mike Little, 1E-Antoine Miles, 1O-D.J. Knox, 1K-Spencer Evans, 3D-Kamal Hardy, 4O-Corey Holmes, Protoce: 10-mixe Little; 12-mixing interpretation: 10-D3: Nito, 12-Particle Loais, D-Analina Haiva, O-Colley Holmes, 45-Andy Chefr, 70-Isaac Zincome Imites; 10-D3: Nito, 12-David Blough, 12-Daved Sparks, 14-Antonio Blackmon, 16-Garrett Hudson, 18-KeyRon Catlett, 27-Navon Mosley, 29-Simeon Smilley, 31-Die Schopper, 34-Richie Worship, 35-Wes Cook, 37-B. Lankford-Johnson, 44-Anthony Watts, 46-Race Johnson, 47-Ben Makowski, 48-Rob Simmons, 60-Eric Swingler, 80-Jarrett Burgess, 83-Malcolm Dotson, 85-J.D. Dellinger, 88-Cole Herdman, 00 Proc. Smither, on Previous Control Science 89-Brycen Hopkins, 98-Kai Higgins.

SACKS (UA-A): Ohio-Popp, Eric 0-1; Evans, Will 0-1. Purdue-Danny Ezechukwu 1-0.

TACKLES (UA-A); Ohio-Cunningham, Grant 6-1; Nelson, Kylan 6-1; Croutch, Evan 6-1; Moore, Chad 6-1; TACKLES (UA-A): Unlo-Cunningnam, Grant 6-1; Welson, Kylan 6-1; Croutch, Evan 6-1; Moore, Chad 6-1; Berger, Kent 3-0; Ellis, Bradd 3-0; Gulls, Bradd 3-2; Gullett, Tyler 2-1; Grilliot, Cody 2-1; Popp, Eric 2-1; Hagan, Javon 1-2; Evans, Will 0-3; Smart, Trent 2-0; Poling, Quentin 2-0; Conner, Dylan 1-0; Porter, Tony 1-0; Odom, Cameron 1-0; Robbins, Kevin 1-0; Key, Keith 1-0; Conrad, Austin 0-1; Chukwu, Chukwudi 0-1. Purdue-T.J. McCollum 4-5; Jacob Thieneman 4-4; Markus Bailey 6-1; Dany Ezechukwu 4-2; Ja'Whan Bentley 3-3; Da'Wan Hunte 5-0; Josh Okonye 2-2; Austin Larkin 2-0; Navon Mosley 1-1; Gelen Robinson 1-1; Koiwan Jacob 1-1; Beze Johnson 1-0; Derziék Renzer, Lou, Lenzra Nael 1-0; Martine Bleckman 1-0; 1-1: Keiwan Jones 1-1; Race Johnson 1-0; Derrick Barnes 1-0; Lorenzo Neal 1-0; Antonio Blackmon 1-0; Garrett Hudson 1-0; Eddy Wilson 0-1; Team 0-1.

Game Starters:

Ohio			Purd	ue	
Pos	##	OFFENSE	Pos	##	OFFENSE
WR-X	85	Cope, Brendan	WR	2W	Anthony Mohoungou
WR-F	4	White, Papi	WR	33	Jackson Anthrop
LT	65	Lowery, Joe	LT	78	Grant Hermanns
LG	63	Anderson, Joe	LG	75	Shane Evans
С	52	Pruehs, Jake	С	53	Kirk Barron
RG	76	Meservy, Hagen	RG	79	Matt McCann
RT	74	McCray, Jared	RT	70	David Steinmetz
WR	9	Meyer, Andrew	TE	88	Cole Herdman
TE	82	Mangen, Troy	WR	10	Gregory Phillips
QB	7	Maxwell, Quinton	QB	20	Elijah Sindelar
RB	45	Ouellette, A.J.	RB	25	Tario Fuller
		,			
Pos	##	DEFENSE	Pos	##	DEFENSE
Pos E	96	DEFENSE Robbins, Kevin	Pos E	## 45	DEFENSE Austin Larkin
Pos E T	96 54	DEFENSE Robbins, Kevin Porter, Tony	Pos E T	## 45 5T	DEFENSE Austin Larkin Keiwan Jones
Pos E T NT	96 54 92	DEFENSE Robbins, Kevin Porter, Tony Aloese, Cleon	Pos E T T	## 45 5T 13	DEFENSE Austin Larkin Keiwan Jones Gelen Robinson
Pos E T NT E	96 54 92 90	DEFENSE Robbins, Kevin Porter, Tony	Pos E T T LEO	## 45 5T 13 36	DEFENSE Austin Larkin Keiwan Jones
Pos E T NT E SLB	96 54 92 90 38	DEFENSE Robbins, Kevin Porter, Tony Aloese, Cleon Smart, Trent Moore, Chad	Pos E T T LEO SLB	## 45 5T 13 36 21	DEFENSE Austin Larkin Keiwan Jones Gelen Robinson Danny Ezechukwu Markus Bailey
Pos E T NT E SLB MLB	96 54 92 90 38 32	DEFENSE Robbins, Kevin Porter, Tony Aloese, Cleon Smart, Trent Moore, Chad Poling, Quentin	Pos E T LEO SLB MLB	## 45 5T 13 36 21 4D	DEFENSE Austin Larkin Keiwan Jones Gelen Robinson Danny Ezechukwu Markus Bailey Ja'Whaun Bentley
Pos E T NT E SLB MLB OLB	96 54 92 90 38 32 47	DEFENSE Robbins, Kevin Porter, Tony Aloese, Cleon Smart, Trent Moore, Chad Poling, Quentin Croutch, Evan	Pos E T LEO SLB MLB WLB	## 45 5T 13 36 21 4D 6	DEFENSE Austin Larkin Keiwan Jones Gelen Robinson Danny Ezechukwu Markus Bailey Ja'Whaun Bentley T.J. McCollum
Pos E T NT E SLB MLB OLB CB	96 54 92 90 38 32 47 3D	DEFENSE Robbins, Kevin Porter, Tony Aloese, Cleon Smart, Trent Moore, Chad Poling, Quentin Croutch, Evan Ellis, Bradd	Pos E T LEO SLB MLB WLB CB	## 45 5T 13 36 21 4D 6 8D	DEFENSE Austin Larkin Keiwan Jones Gelen Robinson Danny Ezechukwu Markus Bailey Ja'Whaun Bentley T.J. McCollum Josh Okonye
Pos E T NT E SLB MLB OLB CB SS	96 54 92 90 38 32 47 3D 2	DEFENSE Robbins, Kevin Porter, Tony Aloese, Cleon Smart, Trent Moore, Chad Poling, Quentin Croutch, Evan Ellis, Bradd Hagan, Javon	Pos E T LEO SLB MLB WLB CB SS	## 45 5T 13 36 21 4D 6 8D 41	DEFENSE Austin Larkin Keiwan Jones Gelen Robinson Danny Ezechukwu Markus Bailey Ja'Whaun Bentley T.J. McCollum Josh Okonye Jacob Thieneman
Pos E T NT E SLB MLB OLB CB SS FS	96 54 92 90 38 32 47 3D 2 23	DEFENSE Robbins, Kevin Porter, Tony Aloese, Cleon Smart, Trent Moore, Chad Poling, Quentin Croutch, Evan Ellis, Bradd Hagan, Javon Nelson, Kylan	Pos E T LEO SLB MLB CB SS FS	## 45 5T 13 36 21 4D 6 8D 41 27	DEFENSE Austin Larkin Keiwan Jones Gelen Robinson Danny Ezechukwu Markus Bailey Ja'Whaun Bentley T.J. McCollum Josh Okonye Jacob Thieneman Navon Mosley
Pos E T NT E SLB MLB OLB CB SS	96 54 92 90 38 32 47 3D 2	DEFENSE Robbins, Kevin Porter, Tony Aloese, Cleon Smart, Trent Moore, Chad Poling, Quentin Croutch, Evan Ellis, Bradd Hagan, Javon	Pos E T LEO SLB MLB WLB CB SS	## 45 5T 13 36 21 4D 6 8D 41	DEFENSE Austin Larkin Keiwan Jones Gelen Robinson Danny Ezechukwu Markus Bailey Ja'Whaun Bentley T.J. McCollum Josh Okonye Jacob Thieneman

Ohio: 1A-Hampton, Jarren, 1C-Key, Keith, 2B-Ross, Julian, 2A-Burroughs, David, 2D-Zervos, Louie, Onio: LA-nampuoli, Jarein, IC-Ney, Kein, Zo-Koss, Julian, ZA-Burtougins, David, ZD-Zerkos, Loule, 3-Odom, Cameron, S-Farkas, Michael, 12-Rourke, Nathan, J.S-Brunson, Marcus, 16-Davis, Markel, 19-Knock, DL, 25-Gullett, Tyler, 26-Wears, Dylan, 28-Brown, Dorian, 30-Hale, Jake, 31-Cunningham, Grant, 34-Popp, Eric, 35-Conner, Dylan, 36-Clack, Austin, 40-Grilliot, Cody, 41-Motley, Ilyaas, 42-Motley, Xavior, 46-Koons, Jacob, 48-Payne, Andrew, 49-Dorsa, Jared, 51-Evans, Will, 60-Heasants, Austen, 73-Hayes, Steven, 80-Marhefka, Jerrid, 83-Brown, Connor, 84-Conrad, Austin, 86-Morgan, Mason, 97-Berger, Kent, 98-Chukwu, Chukwudi, 99-Arp, Brian.

Purdue: 1E-Antoine Miles, 10-D.J. Knox, 1C-Mike Little, 1K-Spencer Evans, 40-Corey Holmes, 5-T.J. Jallow, 5L-Derrick Barnes, 70-Isaac Zico, 7D-Eddy Wilson, 90-Terry Wright, 9D-Lorenzo Neal, 11-David Blough, 12-Jared Sparks, 14-Antonio Blackmon, 16-Garrett Hudson, 18-KeyRon Catlett, 20-Beniah Franklin, 99-Simeon Smiley, 30-LB, 31-Joe Schopper, 34-Richie Worship, 37-B. Lankford-Johnson, 38-Brennan Thieneman, 43-Myles Homan, 44-Anthony Watts, 46-Race Johnson, 47-Ben Makowski, 48-Rob Simmons, 50-Bearooz Yacoobi, 55-Michael Mendez, 60-Eric Swingler, 68-Peyton Truitt, 80-Jarrett Burgess, 81-Darius Pittman, 85-J.D. Dellinger, 89-Brycen Hopkins, 98-Kai Higgins.



GAME NOTES - VS. IOWA

Box Score (Final) 2017 Purdue Football Purdue vs Mizzou (Sep 16, 2017 at Columbia, Mo.)

Score by Quarters Total Purdue 14 14 0 35 Mizzou 0 0

Qtr Time 1st 09:57

2nd

 Time
 Scoring play

 09:57
 PUR - David Blough 5 yd run (Spencer Evans kick), 11-75 5:03

 05:41
 PUR - Tario Fuller 36 yd run (J.D. Dellinger kick), 7-87 2:49

 11:51
 PUR - Richie Worship 3 yd run (Spencer Evans kick), 13-96 6:59

 02:20
 PUR - Jackson Anthrop 5 yd pass from Elijah Sindelar (J.D. Dellinger kick), 5-73 1:50

 00:00
 MU - McCann, Tucker 29 yd field goal, 4-39 0:28

 02:20
 PUR - Jackson Form David Blough (Spencer Evans kick), 14-21 1:54
 12:30 PUR - Richie Worship 1 vd pass from David Blough (Spencer Evans kick), 4-2 1:54 3rd

	PUR	MU
FIRST DOWNS	26	10
RUSHES-YARDS (NET)	50-205	24-70
PASSING YDS (NET)	272	133
Passes Att-Comp-Int	34-26-1	28-12-2
TOTAL OFFENSE PLAYS-YARDS	84-477	52-203
Fumble Returns-Yards	0-0	0-0
Punt Returns-Yards	11	112
Kickoff Returns-Yards	0-0	2-39
Interception Returns-Yards	2-56	1-16
Punts (Number-Avg)	4-48.2	9-48.2
Fumbles-Lost	1-0	1-1
Penalties-Yards	3-25	6-46
Possession Time	43:43	16:17
Third-Down Conversions	8 of 17	2 of 11
Fourth-Down Conversions	2 of 3	0 of 0
Red-Zone Scores-Chances	4-4	1-1
Sacks By: Number-Yards	0-0	3-22

RUSHING: Purdue-Tario Fuller 19-90; Jared Sparks 6-22; Gregory Phillips 1-21; D.J. Knox 2-21; Terry Wright 1-16; Richie Worship 6-13; B. Lankford-Johnson 6-10; David Blough 7-7; Jackson Anthrop 2-5. Mizzou-Witter, Ish 7-25; Rountree, Larry 6-22; Crockett, Damar 10-19; Lock, Drew 1-4.

PASSING: Purdue-David Blough 22-28-0-187: Elijah Sindelar 4-6-1-85. Mizzou-Lock, Drew 12-28-2-133.

RECEIVING: Purdue-Jackson Anthrop 6-36; Gregory Phillips 4-29; Anthony Mohoungou 3-35; Tario Fuller 2-34; Terry Wright 2-27; Brycen Hopkins 2-22; Cole Herdman 1-54; D.J. Knox 1-9; Corey Holmes 1-7; Isaac Zico 1-6; B. Lankford-Johnson 1-6; Jared Sparks 1-6; Richie Worship 1-1. Mizzou-Mason, Dimetrio 6-40; Moore, J'Mon 3-61; Johnson, Johnat 3-32.

INTERCEPTIONS: Purdue-Kamal Hardy 1-34; Markus Bailey 1-22. Mizzou-Wilson, Thomas 1-16.

FUMBLES: Purdue-D.J. Knox 1-0. Mizzou-Floyd, Richaud 1-1.

Purdue (2-1) vs. Mizzou (1-2) Date: Sep 16, 2017 • Site: Columbia, Mo. • Stadium: Memorial Stadium Attendance: 53262

Kickoff time: 3:01 PM • End of Game: 6:12 PM • Total elapsed time: 3:11 NCKN unter 50-71 me 2010 or officials: N21 me volar lapsed unter 511 Officials: Referee: James Carter; Umpire: Russ Pulley; Linesman: Johnny Crawford; Line judge: Tim Beard; Back judge: Dax Hill; Field judge: J. Taylor; Side judge: Anthony Jeffre; Center judge: Wayne Winkler; Temperature: R9 e Wind; SW e Weather: Hot on rain

Box Score (Final) 2017 Purdue Football #8 Michigan vs Purdue (Sep 23, 2017 at West Lafayette, Ind.)

Score by Quarters	1	2	3	4	Total
Michigan	0	7	7	14	28
Purdue	0	10	0	0	10

- Time
 Scoring play

 11:34
 MICH Gentry, Zach 12 yd pass from O'Korn, John (Nordin, Quinn kick), 13-84 6:36

 09:45
 PUR Brycen Hopkins 10 yd pass from Elijah Sindelar (J.D. Dellinger kick), 5-75 1:49

 06:04
 PUR J.D. Dellinger 29 yd field goal, 6-16 2:11

 02:42
 MICH Evans, Chris 10 yd run (Nordin, Quinn kick), 11-86 5:20
- 3rd
- 4th 10:36 MICH - Isaac, Ty 1 yd run (Nordin, Quinn kick), 9-65 5:29 MICH - Evans, Chris 49 yd run (Nordin, Quinn kick), 5-76 2:53 06.46

	MICH	PUR
FIRST DOWNS	24	9
RUSHES-YARDS (NET)	44-139	20-30
PASSING YDS (NET)	284	159
Passes Att-Comp-Int	31-21-1	30-13-0
TOTAL OFFENSE PLAYS-YARDS	75-423	50-189
Fumble Returns-Yards	0-0	0-0
Punt Returns-Yards	11	2-8
Kickoff Returns-Yards	1-15	1-20
Interception Returns-Yards	0-0	1-7
Punts (Number-Avg)	7-40.6	11-39.9
Fumbles-Lost	1-1	3-1
Penalties-Yards	7-57	8-82
Possession Time	38:59	21:01
Third-Down Conversions	6 of 15	0 of 12
Fourth-Down Conversions	1 of 1	0 of 0
Red-Zone Scores-Chances	3-3	2-2
Sacks By: Number-Yards	5-40	4-28

RUSHING: Michigan-Evans, Chris 14-97; Higdon, Karan 10-31; Isaac, Ty 10-20; Walker, Kareem 3-7; O'Korn, John 5-0; Speight, Wilton 2-minus 16. Purdue-Richie Worship 2-18; B. Lankford-Johnson 5-12; Terry Wright 1-6; D.J. Knox 2-5; David Blough 5-1; Jackson Anthrop 1-minus 2; Elijah Sindelar 4-minus 10

PASSING: Michigan-O'Korn, John 18-26-1-270; Speight, Wilton 2-4-0-10; Peters, Brandon 1-1-0-4. Purdue-Elijah Sindelar 7-16-0-103; David Blough 5-13-0-32; Jackson Anthrop 1-1-0-24.

RECEIVING: Michigan-McKeon, Sean 5-82; Gentry, Zach 3-48; Perry, Grant 3-39; Schoenle, Nate 2-29; Evans, Chris 2-28; Crawford, Kekoa 2-13; Higdon, Karan 1-22; Poggi, Henry J.-11; Peoples-Jones, D.
 1-8; Ways, Maurice 1-4. Purdue-Terry Wright 4-64; Brycen Hopkins 3-29; B. Lankford-Johnson 2-5; David Blough 1-24; Anthony Mohoungou 1-24; Cole Herdman 1-13; Jackson Anthrop 1-0.

INTERCEPTIONS: Michigan-None. Purdue-Navon Mosley 1-7

FUMBLES: Michigan-Higdon, Karan 1-1, Purdue-Elijah Sindelar 2-0; Terry Wright 1-1,

Michigan (4-0 1-0) vs. Purdue (2-2 0-1)

Date: Sep 23, 2017 • Site: West Lafayette, Ind. • Stadium: Ross-Ade Attendance: 60042

Kickoff time: 4:12 pm • End of Game: 7:40 pm • Total elapsed time: 3:28 Gordials: Refere: Jerry McGinn; Umpire: Mike Pilarski; Linesman: Mark Bennett; Line judge: Dan Gallagher; Back judge: Mike Brown; Field judge: Timothy Maguire; Side judge: John Hayes; Center judge: Larry Smith; Emperature: 89F • Wind: SE 3MPH • Weather: Clear SACKS (UA-A): Purdue-None. Mizzou-Beckner, Terry 1-0: Frazier, Marcel 1-0: Garrett, Cale 1-0.

TACKLES (UA-A): Purdue-Ja'Whaun Bentley 2-6; Jacob Thieneman 4-1; Derrick Barnes 3-2; Josh Okonye 2-2; Markus Bailey 2-2; Navon Mosley 1-2; Kamal Hardy 2-0; Cornel Jones 1-1; Eddy Wilson 0-2; Anthony Watts 1-0; Gelen Robinson 1-0; T.J. McCollum 1-0; Garrett Hudson 1-0; Tobias Larry 1-0; Kai Anthony Watts 1-0; Gelen Robinson 1-0; 1.5. McCollum 1-0; Garrett Hudson 1-0; Holas Larry 1-0; Kal Higgins 1-0; Danny Zecchukwu 1-0; Shane Evans 1-0; Simeon Smiley 1-0; Austin Larkin 1-0; Mike Little 0-1; Brennan Thieneman 0-1. Mizzou-Garrett, Cale 6-6; Sherrils, Antho 5-3; Wilson, Thomas 6-1; Prewett, Kaleb 5-2; Burkett, Joey 1-5; Harold, Jordan 2-3; Hall, Terez 4-0; Beisel, Eric 4-0; Frazier, Marcel 3-1; Acy, DeMarkus 2-2; Perkins, Ronnel 3-0; Cheadle, Logan 3-0; Lee, Brandon 2-1; Beckner, Terry 1-2; Hilton, Cam 2-0; Brandon, Rashad 1-1; Turner, Chris 0-2; Witter, Ish 1-0; Anderson, Nate 1-0; Utsey, Markell 1-0; Moore, J'Mon 1-0; Whiteside, Kobi 1-0; Ross, Tavon 0-1; Nurre Neiro 1-1; Chen 2-1; C Byers, Akial 0-1; Sparks, Adam 0-1.

Mizzou

Game Starters:

Purdue

Pos	##	OFFENSE	Pos	##	OFFENSE
WR	2W	Anthony Mohoungou	LT	76	Howell, Tyler
LT	78	Grant Hermanns	LG	66	Ploudre, Adam
LG	75	Shane Evans	С	55	Castillo, Tryst
С	53	Kirk Barron	RG	75	Simms, Tre'Vour
RG	79	Matt McCann	RT	77	Adams, Paul
RT	70	David Steinmetz	TB	21	Witter, Ish
TE	60	Eric Swingler	QB	3	Lock, Drew
WR	10	Gregory Phillips	WR	6	Moore, J'Mon
WR	33	Jackson Anthrop	WR	12	Johnson, Johnat
QB	11	David Blough	WR	9	Mason, Dimetrio
RB	25	Tario Fuller	TE	10	Reese, Jason
Pos	##	DEFENSE	Pos	##	DEFENSE
DE	45	Austin Larkin	Pos DE	## 5H	DEFENSE Harold, Jordan
DE DT	45 9D				
DE	45	Austin Larkin	DE	5H	Harold, Jordan
DE DT DT DE	45 9D 13 36	Austin Larkin Lorenzo Neal Gelen Robinson Danny Ezechukwu	DE DT	5H 5B 90 1F	Harold, Jordan Beckner, Terry Utsey, Markell Frazier, Marcel
DE DT DT DE WLB	45 9D 13 36 6	Austin Larkin Lorenzo Neal Gelen Robinson	DE DT DT DE WLB	5H 5B 90 1F 2H	Harold, Jordan Beckner, Terry Utsey, Markell
DE DT DT DE	45 9D 13 36	Austin Larkin Lorenzo Neal Gelen Robinson Danny Ezechukwu	DE DT DT DE	5H 5B 90 1F	Harold, Jordan Beckner, Terry Utsey, Markell Frazier, Marcel
DE DT DT DE WLB MLB SLB	45 9D 13 36 6	Austin Larkin Lorenzo Neal Gelen Robinson Danny Ezechukwu T.J. McCollum Ja'Whaun Bentley Markus Bailey	DE DT DT DE WLB	5H 5B 90 1F 2H	Harold, Jordan Beckner, Terry Utsey, Markell Frazier, Marcel Hall, Terez
DE DT DT DE WLB MLB	45 9D 13 36 6 4D	Austin Larkin Lorenzo Neal Gelen Robinson Danny Ezechukwu T.J. McCollum Ja'Whaun Bentley	DE DT DT DE WLB MLB	5H 5B 90 1F 2H 47	Harold, Jordan Beckner, Terry Utsey, Markell Frazier, Marcel Hall, Terez Garrett, Cale
DE DT DT DE WLB MLB SLB	45 9D 13 36 6 4D 21	Austin Larkin Lorenzo Neal Gelen Robinson Danny Ezechukwu T.J. McCollum Ja'Whaun Bentley Markus Bailey	DE DT DE WLB MLB SLB	5H 5B 90 1F 2H 47 20	Harold, Jordan Beckner, Terry Utsey, Markell Frazier, Marcel Hall, Terez Garrett, Cale Prewett, Kaleb
DE DT DE WLB MLB SLB CB	45 9D 13 36 6 4D 21 8D	Austin Larkin Lorenzo Neal Gelen Robinson Danny Ezechukwu T.J. McCollum Ja'Whaun Bentley Markus Bailey Josh Okonye	DE DT DE WLB MLB SLB CB	5H 5B 90 1F 2H 47 20 1A	Harold, Jordan Beckner, Terry Utsey, Markell Frazier, Marcel Hall, Terez Garrett, Cale Prewett, Kaleb Acy, DeMarkus

Purdue: 10-D.J. Knox, 1K-Spencer Evans, 1C-Mike Little, 20-Elijah Sindelar, 3D-Kamal Hardy, 40-Corey Holmes, SL-Derrick Barnes, 70-Isaac Zico, 7D-Eddy Wilson, 90-Terry Wright, 12-Jared Sparks, 16-Garrett Hudson, 17-Cornel Jones, 29-Simeon Smiley, 30-Tobias Larry, 31-Joe Schopper, 24-Richie Worship, 37-B. Lankford-Johnson, 38-Brennan Thieneman, 44-Anthony Watts, 55-Michael Mendez, 83-Malcolm Dotson, 85-J.D. Dellinger, 88-Cole Herdman, 89-Brycen Hopkins, 98-Kai Higgins.

Mizzou: IS-Sparks, Adam, 1M-McCann, Tucker, 1G-Gillespie, Tyre, 1-Hines, Anthony, 2-Wilson, Micah, 2A-Anderson, Nate, 3A-Alton, Jerod, 3P-Perkins, Ronnel, 4L-Lee, Brandon, 6R-Ross, Tavon, 7H-Hilton, Cam, 7W-Whiteside, Kobi, 11-Blanton, Kendal, 13-Brandon, Rashad, 16-Crockett, Damar, 17-Floyd, Richaud, 18-Collins, Domini, 25-Brooks, Jamal, 26-Fatony, Corey, 30-Banister, Barre, 31-Stribling, Fini, 33-Rountree, Larry, 34-Burkett, Joey, 38-Beisel, Eric, 39-Turner, Chris, 40-Miller, Aubrey, 48-Winters, Roderi, 58-Robinson, Noah, 70-Durant, Yasir, 71-Pendleton, Kevi, 81-Okwuegbunam, Al, 86-Workman, James, 97-Rvers. Akial 97-Byers, Akial,

SACKS (UA-A): Michigan-Winovich, Chase 1-3; McCray, Mike 1-1; Bush, Devin 0-2. Purdue-Markus Bailey 2-0: Danny Ezechukwu 1-0: Jacob Thieneman 1-0.

TACKLES (UA-A): Michigan-Winovich, Chase 4-4: Bush, Devin 4-3: McCrav, Mike 4-3: Hurst, Maurice 1-3: Metellus, Josh 2-1; Kinnel, Tyree 2-1; Wroblewski, Michael 1-1; Solomon, Aubrey 1-1; Gary, Rashan 0-2; Long, David 1-0; Crawford, Kekoa 1-0; Wangler, Jared 1-0; Hudson, Khaleke 1-0; Furbush, Noah Or1: Purdue-TJ. McCollum 8-1; Markus Bailey 6-3; Josh Okonye 7-1; Gelen Robinson 5-1; JaWhaun Bentley 3-2; Navon Mosley 3-1; Jacob Thieneman 3-1; Danny Ezechukwu 3-1; Lorenzo Neal 3-0; Derrick Barnes 2-1; Da'Wan Hunte 1-2; TJ. Jallow 1-2; Eddy Wilson 2-0; Antonio Blackmon 1-1; Garrent Hudson 0-2; Antoine Miles 0-2; Kamal Hardy 1-0; Keiwan Jones 0-1; Wes Cook 0-1; Jared Sparks 0-1.

Game Starters:

Michi	gan		Purd	Je	
Pos	##	OFFENSE	Pos	##	OFFENSE
TE	82	Eubanks, Nick	WR	2W	Anthony Mohoungou
TE	84	McKeon, Sean	WR	90	Terry Wright
LT	52	Cole, Mason	LT	78	Grant Hermanns
LG	74	Bredeson, Ben	LG	75	Shane Evans
С	57	Kugler, Patrick	С	53	Kirk Barron
RG	50	Onwenu, Michael	RG	79	Matt McCann
RT	70	Ulizio, Nolan	RT	70	David Steinmetz
WR	9	Peoples-Jones, D.	TE	88	Cole Herdman
TE	83	Gentry, Zach	WR	70	Isaac Zico
QB	3	Speight, Wilton	QB	11	David Blough
RB	22	Higdon, Karan	RB	33	Jackson Anthrop
		3,			
Pos	##	DEFENSE	Pos	##	DEFENSE
	3A	5,	Pos E		
Pos E NT	3A 73	DEFENSE Gary, Rashan Hurst, Maurice	Pos E T	## 45 9D	DEFENSE Austin Larkin Lorenzo Neal
Pos E NT DT	3A 73 15	DEFENSE Gary, Rashan	Pos E	## 45 9D 13	DEFENSE Austin Larkin Lorenzo Neal Gelen Robinson
Pos E NT DT BUCK	3A 73 15 59	DEFENSE Gary, Rashan Hurst, Maurice	Pos E T T LEO	## 45 9D 13 36	DEFENSE Austin Larkin Lorenzo Neal Gelen Robinson Danny Ezechukwu
Pos E NT DT	3A 73 15	DEFENSE Gary, Rashan Hurst, Maurice Winovich, Chase	Pos E T T LEO SLB	## 45 9D 13	DEFENSE Austin Larkin Lorenzo Neal Gelen Robinson
Pos E NT DT BUCK	3A 73 15 59	DEFENSE Gary, Rashan Hurst, Maurice Winovich, Chase Furbush, Noah	Pos E T T LEO	## 45 9D 13 36	DEFENSE Austin Larkin Lorenzo Neal Gelen Robinson Danny Ezechukwu
Pos E NT DT BUCK VIPR	3A 73 15 59 7A	DEFENSE Gary, Rashan Hurst, Maurice Winovich, Chase Furbush, Noah Hudson, Khaleke	Pos E T T LEO SLB	## 9D 13 36 21	DEFENSE Austin Larkin Lorenzo Neal Gelen Robinson Danny Ezechukwu Markus Bailey
Pos E NT DT BUCK VIPR MLB WLB CB	3A 73 15 59 7A 10	DEFENSE Gary, Rashan Hurst, Maurice Winovich, Chase Furbush, Noah Hudson, Khaleke Bush, Devin McCray, Mike Long, David	E T LEO SLB MLB WLB CB	## 9D 13 36 21 4D 6 8D	DEFENSE Austin Larkin Lorenzo Neal Gelen Robinson Danny Ezechukwu Markus Bailey Ja'Whaun Bentley T.J. McCollum Josh Okonye
Pos E NT DT BUCK VIPR MLB WLB	3A 73 15 59 7A 10 9A 2B 14	DEFENSE Gary, Rashan Hurst, Maurice Winovich, Chase Furbush, Noah Hudson, Khaleke Bush, Devin McCray, Mike	Pos E T LEO SLB MLB WLB	## 9D 13 36 21 4D 6	DEFENSE Austin Larkin Lorenzo Neal Gelen Robinson Danny Ezechukwu Markus Bailey Ja'Whaun Bentley T.J. McCollum
Pos E NT DT BUCK VIPR MLB WLB CB	3A 73 15 59 7A 10 9A 2B	DEFENSE Gary, Rashan Hurst, Maurice Winovich, Chase Furbush, Noah Hudson, Khaleke Bush, Devin McCray, Mike Long, David	E T LEO SLB MLB WLB CB	## 9D 13 36 21 4D 6 8D	DEFENSE Austin Larkin Lorenzo Neal Gelen Robinson Danny Ezechukwu Markus Bailey Ja'Whaun Bentley T.J. McCollum Josh Okonye
Pos E NT DT BUCK VIPR MLB WLB CB SS	3A 73 15 59 7A 10 9A 2B 14	Gary, Rashan Hurst, Maurice Winovich, Chase Furbush, Noah Hudson, Khaleke Bush, Devin McCray, Mike Long, David Metellus, Josh	Pos E T LEO SLB MLB WLB CB SS	## 45 9D 13 36 21 4D 6 8D 27	DEFENSE Austin Larkin Lorenzo Neal Gelen Robinson Danny Ezechukwu Markus Bailey Ja'Whaun Bentley T.J. McCollum Josh Okonye Navon Mosley

 Michigan: 1E-Moores, Garrett, 1F-Kelly-Powell, Jaylen, 1C-Thomas, Ambry, 1B-Ross, Josh, 1-Crawford, Kekoa,
 2A-Kemp, Carlo, 2S-Hawkins, Brad, 3K-Nordin, Quinn, 3P-Robbins, Brad, SB-Mbem-Bosse, Elysee,
 5D-Dwumfour, Michael, SA-Solomon, Aubrey, 6-Walker, Kareem, 8-O'Korn, John, 12-Evans, Chris, 13-McDoom, Eddie,
 16-Wangler, Jack, 17-Wheatlev, Tryone, 18-Peters, Brandon, 19-Poggi, Henry, 20-Wilson, Tru,
 23-Samuels, O'Maury, 25-St-Juste, Benjamin, 26-Woods, J'Marick, 27-Hewlett, Joe, 28-Watson, Brandon,
 29-Gjasgow, Jordan, 31-Foug, James, 32-Isaac, Ty, 33-Cheeseman, Cameron, 36-Gil, Devin, 38-Wangler, Jared,
 42-Mason, Ben, 46-Wroblewski, Michael, 51-Ruiz, Cesar, 72-Spanelis, Stephen, 75-Runyan, Jon,
 76-Bushell-Beatty, J., 80-Hill, Khalid, 81-Schoenle, Nate, 85-Ways, Maurice, 88-Perry, Grant, 89-Bunting, Ian, 90-Mone, Bryan

Purdue: 1C-Mike Little, 1E-Antoine Miles, 10-D.J. Knox, 1K-Spencer Evans, 20-Elijah Sindelar, 3D-Kamal Hardy, 40-Corey Holmes, 5T-Keiwan Jones, 5L-Derrick Barnes, 5-T.J. Jallow, 7D-Eddy Wilson, 10-Gregory Phillips, 12-Jared Sparks, 14-Antonio Blackmon, 16-Garrett Hudson, 17-Correl Jones, 20-Beniah Franklin, 29-Simeon Smiley, Johnson, J. J. Joe Schopper, 34-Richie Worship, 35-Wes Cook, 37-B. Lankford-Johnson, 38-Brennan Thieneman, 46-Race Johnson, 47-Ben Makowski, 48-Rob Simmons, 55-Michael Mendez, 60-Eric Swingler, 68-Peyton Truitt, 81-Darius Pittman, 83-Malcolm Dotson, 85-J.D. Dellinger, 89-Brycen Hopkins, 98-Kai Higgins



GAME NOTES - VS. IOWA

Box Score (Final) 2017 Purdue Football Minnesota vs Purdue (Oct 07, 2017 at West Lafayette, Ind.)

Score by Quarters	1	2	3	4	Total
Minnesota	7	7	0	3	17
Purdue	6	0	7	18	31

Qtr Time 1st 12:43

- 2nd 3rd
- 4th
- Time
 Scoring play

 12:43
 PUR Cole Herdman 20 yd pass from David Blough (Spencer Evans kick failed), 2-37 0:54

 04:56
 MINN Johnson, Tyler 3 yd pass from Rhoda, Conor (Carpenter, Emmit kick), 5-59 2:43

 12:13
 MINN Lingen, Brandon 2 yd pass from Rhoda, Conor (Carpenter, Emmit kick), 5-80 2:42

 10:38
 PUR D.J. Knox 22 yd pass from Elijah Sindelar (J.D. Dellinger kick), 10-52 4:22

 09:58
 PUR J.D. Dellinger 19 yd field goal, 10-78 4:07

 02:26
 MINN Carpenter, Emmit 38 yd field goal, 17-62 7:32

 01:17
 PUR Markell Jones 12 yd run (Gregory Phillips pass from Elijah Sindelar), 4-56 1:09

 00:10
 PUR Ja'Whaun Bentley 76 yd interception return (Spencer Evans kick)

	MINN	PUR
FIRST DOWNS	16	22
RUSHES-YARDS (NET)	47-227	29-132
PASSING YDS (NET)	101	307
Passes Att-Comp-Int	25-11-1	36-25-2
TOTAL OFFENSE PLAYS-YARDS	72-328	65-439
Fumble Returns-Yards	0-0	0-0
Punt Returns-Yards	0-0	25
Kickoff Returns-Yards	2-35	3-79
Interception Returns-Yards	2-0	1-76
Punts (Number-Avg)	7-34.7	2-38.0
Fumbles-Lost	1-1	3-2
Penalties-Yards	5-47	6-61
Possession Time	32:48	27:12
Third-Down Conversions	5 of 17	6 of 13
Fourth-Down Conversions	3 of 4	1 of 1
Red-Zone Scores-Chances	3-4	4-5
Sacks By: Number-Yards	4-28	0-0

RUSHING: Minnesota-Brooks, Shannon 18-116; Smith, Rodney 21-88; Rhoda, Conor 6-19; McCrary, Kobe 2-4. Purdue-D.J. Knox 7-56; Markell Jones 12-52; David Blough 4-19; Richie Worship 1-6; Gregory Phillips 1-5; Jackson Anthrop 1-3; Elijah Sindelar 3-minus 9.

PASSING: Minnesota-Rhoda, Conor 11-25-1-101. Purdue-Elijah Sindelar 19-26-0-248; David Blough 6-10-2-59.

RECEIVING: Minnesota-Lingen, Brandon 4-29; Smith, Rodney 4-25; Johnson, Tyler 2-15; Still, Rashad 1-32. Purdue-Markell Jones 5-13; Jared Sparks 4-48; Terry Wright 4-31; Jackson Anthrop 3-50; Anthony Mohoungou 2-76; D.J. Knox 2-38; Cole Herdman 2-30; Gregory Phillips 2-15; Brycen Hopkins 1-6.

INTERCEPTIONS: Minnesota-Ayinde, Adekunle 1-0; Martin, Kamal 1-0. Purdue-Ja'Whaun Bentley 1-76

FUMBLES: Minnesota-Rhoda, Conor 1-1. Purdue-Elijah Sindelar 1-1; Jackson Anthrop 1-0; Terry Wright 1-1.

Minnesota (3-2,0-2) vs. Purdue (3-2,1-1) Date: Oct 07, 2017 • Site: West Lafayette, Ind. • Stadium: Ross-Ade Attendance: 42085

Kickoff time: 3:35 pm • End of Game: 8:30 pm • Total elapsed time: 4:55 Officials: Referee: Ron Snodgrass; Umpire: Jim Shaw III; Linesman: Ric Hinkamper; Line judge: Jeff Szink; Back judge: Dennis Morris; Field judge: Jeffrey Noggle; Side judge: Frank Steratore; Center judge: Eric Oliver; Temperature: 83 F • Wind: SW 17MPH • Weather: Partly Cloudy

Box Score (Final) 2017 Purdue Football Purdue vs #7 Wisconsin (Oct 14, 2017 at Madison, Wis.)

Score by Quarters	1	2	3	4	Total
Purdue	3	3	3	0	9
Wisconsin	14	3	0	0	17

- Qtr
 Time
 Scoring play

 1st
 13:35
 WIS Taylor, J. 67 yd run (Gaglianone, R kick), 3-75 1:25

 06:12
 WIS Cephus, Quintez 14 yd pass from Hornibrook, A (Gaglianone, R kick), 9-73 5:46

 01:14
 PUR Spencer Evans 36 yd field goal, 11-56 4:58

 2nd
 02:38
 WIS Gaglianone, R 46 yd field goal, 8-47 4:21

- 3rd

00:00 PUR - Spencer Evans 49 yd field goal, 11-43 2:38 04:07 PUR - J.D. Dellinger 40 yd field goal, 4-5 1:26

	PUR	WIS
FIRST DOWNS	14	24
RUSHES-YARDS (NET)	26-66	53-295
PASSING YDS (NET)	155	199
Passes Att-Comp-Int	29-13-1	18-13-2
TOTAL OFFENSE PLAYS-YARDS	55-221	71-494
Fumble Returns-Yards	0-0	0-0
Punt Returns-Yards	2-32	1-20
Kickoff Returns-Yards	1-23	1-23
Interception Returns-Yards	2-80	1-2
Punts (Number-Avg)	4-41.2	2-22.0
Fumbles-Lost	1-0	1-1
Penalties-Yards	7-45	8-65
Possession Time	20:42	39:18
Third-Down Conversions	3 of 11	9 of 14
Fourth-Down Conversions	1 of 1	0 of 0
Red-Zone Scores-Chances	2-4	1-3
Sacks By: Number-Yards	1-3	3-22

RUSHING: Purdue-D.J. Knox 7-31: Markell Jones 8-20: Elijah Sindelar 5-15: Richie Worship 3-13: Jared Sparks 1-2; David Blough 2-minus 15. Wisconsin-Taylor, J. 30-219; Shaw, Bradrick 12-41; Groshek, G. 2-32; Taylor, AJ 2-5; Davis, Danny 1-3; Ramesh, Austin 1-2; Hornibrook, A 2-minus 3; TEAM 3-minus 4.

PASSING: Purdue-Elijah Sindelar 13-29-1-155; David Blough 0-0-0-0. Wisconsin-Hornibrook, 13-18-2-199.

RECEIVING: Purdue-Anthony Mahoungou 4-34; Brycen Hopkins 2-48; Gregory Phillips 2-26; Jackson Anthrop 2-21; D.J. Knox 1-20; Cole Herdman 1-7; Markell Jones 1-minus 1. Wisconsin-Cephus, Quint 5-100; Ibrahim, Rachid 2-26; Shaw, Bradrick 2-11; Pryor, Kendric 1-20; Taylor, AJ 1-17; Taylor, J. 1-17; Davis, Danny 1-8.

INTERCEPTIONS: Purdue-Da'Wan Hunte 1-42; Danny Ezechukwu 1-38. Wisconsin-Jacobs, Leon 1-2.

FUMBLES: Purdue-Elijah Sindelar 1-0. Wisconsin-Taylor, J. 1-1.

Purdue (3-3,1-2) vs. Wisconsin (6-0,3-0) Date: Oct 14, 2017 • Site: Madison, Wis. • Stadium: Camp Randall Attendance: 78580

Kickoff time: 2:40 • End of Game: 5:47 • Total elapsed time: 3:07 Officials:

Temperature: 59 • Wind: East 9 • Weather: Light Rain

PurdueSports.com | @BoilerFootball | #BoilerUp

SACKS (UA-A): Minnesota-Coughlin, C 1-1; Celestin, J 1-0; Jackson, M 1-0; Barber, Thomas 0-1. Purdue-None

TACKLES (UA-A): Minnesota-Barber, Thomas 8-2; Martin, Kamal 5-2; Huff, Jacob 5-2; Celestin, J 6-0; Ayinde,Adekunle 4-1; Coughlin, C 3-2; Shenault, A 3-0; Thomas, Kiondre 3-0; Moore, Gary 2-1; Stelter, Andrew 2-0; Richardson, S 2-0; Carter, Eric 1-0; Register,Hunter 1-0; Handy-Holly, K 1-0; Jackson, M 100. Purdue-T.J. MCCollum 6-6; Markus Bailey 6-1; Garrett Hudson 5-1; Navon Mosley 3-2; Ja'Whaun Bentley 2-3; Da'Wan Hunte 3-1; Jacob Thieneman 2-2; Gelen Robinson 1-3; Danny Ezechukwu 3-0; Lorenzo Neal 3-0; Antonio Blackmon 2-0; T.J. Jallow 2-0; Eddy Wilson 1-1; Cornel Jones 1-0; Josh Okonye 1-0; Antoine Miles 0-1; David Blough 0-1.

Game Starters: Minnester

Minn	esota		Purd	Je	
Pos	##	OFFENSE	Pos	##	OFFENSE
WR	6	Johnson, Tyler	WR	2W	Anthony Mohoungou
WR	9	Carter, Eric	WR	33	Jackson Anthrop
LT	73	Greene, Donnell	LT	78	Grant Hermanns
LG	78	Wright, G	LG	75	Shane Evans
С	64	Olson, Conner	С	53	Kirk Barron
RG	76	Calhoun, V	RG	79	Matt McCann
RT	74	Connelly, Nick	RT	70	David Steinmetz
WR	25	Howard, Phillip	WR	90	Terry Wright
Т	80	Wozniak, Nate	WR	10	Gregory Phillips
QB	15	Rhoda, Conor	QB	11	David Blough
RB	1	Smith, Rodney	WR	70	Isaac Zico
Pos	##	DEFENSE	Pos	##	DEFENSE
E	46	DeLattiboudere	E	13	Gelen Robinson
Т	19	Moore, Gary	Т	7D	Eddy Wilson
Т	96	Richardson, S	Т	9D	Lorenzo Neal
E	45	Coughlin, C	E	36	Danny Ezechukwu
LB	21	Martin, Kamal	WLB	6	T.J. McCollum
LB	41	Barber, Thomas	MLB	16	Garrett Hudson
LB	13	Celestin, J	SLB	21	Markus Bailey
CB	34	Shenault, A	CB	8D	Josh Okonye
S	4	Ayinde,Adekunle	FS	5	T.J. Jallow
S	2	Huff, Jacob	FS	27	Navon Mosley
CB	31	Thomas, Kiondre	CB	2D	Da'Wan Hunte

Minnesota: 1F-Williams, F. 17-Register, Hunter, 2F-Jordahl, Payton, 7-Handy-Holly, K. 8A-Williams, Mark Minnesora: IL:-Williams, Er, IL:-Keijsteer, Fundrer, ZL:-Jordani, Payton, 7-Handy-Holly, K., 84-Willams, Mark, IL:Prook, Cody, I6-Durr, Coney, IB:-Santoso, Ryan, 20-Huff, Julian, 22-WiCrary, Kobe, 23-Brooks, Shannon, 27-Swenson, Calvin, 36-Cashman, Blake, 38-Carpenter, Emmit, 42-Kieft, Ko, 44-Beebe, Colton, 47-Herebers, Jacob, 61-Dovich, Bronson, 70-Schlueter, Sam, 84-Reger, Will, 86-Lingen, Brandon, 87-Umlor, Nate, 88-Still, Rashad, 89-Morse, Matt, 90-Renner, Sam, 92-Devers, Tai'yon, 93-Jackson, M, 99-Stelter, Andrew.

Purdue: 1C-Mike Little, 10-D.J. Knox, 1E-Antoine Miles, 1K-Spencer Evans, 2O-Elijah Sindelar, 3D-Kamal Hardy, Purdue: LC-Pinke Licker, LO-DJ. Kilox, IE-AniOnie Pinkes, IA-Spericer Evails, 20-Enjani Sinderal, 3D-Amilan Landy, 40-Ja"Mham Bentley, 5T-keiwan Jones, 5L-Derrick Barnes, So-Markell Jones, 12-Jared Sparks, 14-Antonio Blackmon, 17-Cornel Jones, 29-Simeon Smiley, 31-Joe Schopper, 34-Richie Worship, 35-Wes Cook, 38-Brennan Thieneman, 41-Jacob Thieneman, 44-Anthony Watts, 45-Austin Larkin, 46-Race Johnson, 47-Ben Makowski, 48-Rob Simmons, 50-Bearooz Yacobi, 55-Michael Mendez, 60-Eric Swingler, 68-Peyton Truitt, 81-Darius Pittman, 82-Wade Buckman, 83-Malcolm Dotson, 85-J.D. Dellinger, 88-Cole Herdman, 89-Brycen Hopkins, 98-Kai Higgins.

SACKS (UA-A): Purdue-Markus Bailey 1-0. Wisconsin-Sheehy, Conor 1-0; James, Alec 1-0; Dooley, Garret 1-0

TACKLES (UA-A): Purdue-Ja'Whaun Bentley 6-6; Markus Bailey 10-0; Garrett Hudson 6-1; Josh Okonye 5-2; Jacob Thieneman 4-1; Navon Mosley 4-1; Danny Ezechukwu 2-2; Eddy Wilson 3-0; Lorenzo Neal 3-0; T.J. Jallow 2-1; Gelen Robinson 1-2; Da'Wan Hunte 2-0; Simeon Smiley 1-1; Antoine Miles 1-1; Jackson Anthrop 1-0; Austin Larkin 1-0; Kai Higgins 1-0; Jared Sparks 1-0. Wisconsin-Jacobs, Leon 4-5; Connelly, Ryan 2-4; Nelson, Nick 4-1; James, Alec 4-1; Edwards, TJ 4-0; Tindal, Derrick 2-1; Dooley, Garret 1-2; Dixon, DCota 0-3; Hornibrook, A 2-0; Jamerson, N 2-0; Ferguson, Joe 1-1; Sheehy, Conor 1-1; CarriereWill D 0-1; Sagapolu, Olive 0-1; VanGinkel, A 0-1.

Game Starters:

_ .

Purdu	Je		Wisc	onsin	
Pos	##	OFFENSE	Pos	##	OFFENSE
QB	20	Elijah Sindelar	QB	12	Hornibrook, A
RB	10	D.J. Knox	RB	23	Taylor, J.
TE	88	Cole Herdman	FB	20	Ramesh, Austin
WR	33	Jackson Anthrop	WR	4	Taylor, AJ
WR	2W	Anthony Mahoungou	WR	87	Cephus, Quintez
WR	10	Gregory Phillips	TE	81	Fumagalli, Troy
LT	78	Grant Hermanns	LT	63	Deiter, Michael
LG	75	Shane Evans	LG	67	Dietzen, Jon
С	53	Kirk Barron	С	61	Biadasz, Tyler
RG	79	Matt McCann	RG	66	Benzschawel, B
RT	70	David Steinmetz	RT	79	Edwards, David
Pos	##	DEFENSE	Pos	##	DEFENSE
Pos DE	## 45	DEFENSE Austin Larkin	Pos DE	## 57	DEFENSE James, Alec
DE	45	Austin Larkin	DE	57	James, Alec
DE DT	45 9D	Austin Larkin Lorenzo Neal	DE DE	57 94	James, Alec Sheehy, Conor
DE DT DT	45 9D 13	Austin Larkin Lorenzo Neal Gelen Robinson	DE DE CB	57 94 29	James, Alec Sheehy, Conor CarriereWill D
DE DT DT DE	45 9D 13 36	Austin Larkin Lorenzo Neal Gelen Robinson Danny Ezechukwu	DE DE CB OLB	57 94 29 5D	James, Alec Sheehy, Conor CarriereWill D Dooley, Garret
DE DT DT DE WLB	45 9D 13 36 5L	Austin Larkin Lorenzo Neal Gelen Robinson Danny Ezechukwu Derrick Barnes	DE DE CB OLB ILB	57 94 29 5D 54	James, Alec Sheehy, Conor CarriereWill D Dooley, Garret Orr, Chris
DE DT DT DE WLB MLB	45 9D 13 36 5L 4D	Austin Larkin Lorenzo Neal Gelen Robinson Danny Ezechukwu Derrick Barnes Ja'Whaun Bentley	DE DE CB OLB ILB ILB	57 94 29 5D 54 53	James, Alec Sheehy, Conor CarriereWill D Dooley, Garret Orr, Chris Edwards, TJ
DE DT DE WLB MLB SLB CB S	45 9D 13 36 5L 4D 21 8D 27	Austin Larkin Lorenzo Neal Gelen Robinson Danny Ezechukwu Derrick Barnes Ja'Whaun Bentley Markus Bailey Josh Okonye Navon Mosley	DE DE CB ILB ILB OLB CB SS	57 94 29 5D 54 53 32 25 14	James, Alec Sheehy, Conor CarriereWill D Dooley, Garret Orr, Chris Edwards, TJ Jacobs, Leon Tindal, Derrick Dixon, DCota
DE DT DE WLB MLB SLB CB	45 9D 13 36 5L 4D 21 8D	Austin Larkin Lorenzo Neal Gelen Robinson Danny Ezechukwu Derrick Barnes Ja'Whaun Bentley Markus Bailey Josh Okonye	DE DE CB ILB ILB OLB CB	57 94 29 5D 54 53 32 25	James, Alec Sheehy, Conor CarriereWill D Dooley, Garret Orr, Chris Edwards, TJ Jacobs, Leon Tindal, Derrick

Purdue: 1E-Antoine Miles, 1K-Spencer Evans, 5-T.J. Jallow, 6-T.J. McCollum, 7D-Eddy Wilson, 80-Markell Jones, 11-David Blough, 12-Jared Sparks, 16-Garrett Hudson, 29-Simeon Smiley, 31-Joe Schopper, 34-Richie Worship, 46-Race Johnson, 55-Michael Mendez, 85-J.D. Dellinger, 89-Brycen Hopkins, 98-Kai Higgins.

Wisconsin: 1C-Currens, Seth, 3-Pryor, Kendric, 6-Davis, Danny, 7-Shaw, Bradrick, 8-Ferguson, Joe, 9-Ibrahim, Rachid, 10-Coan, Jack, 13-Bondoc, Evan, 15-Lotti, Anthony, 17-VanGinkel, A, 26-Burrell, Eric, 27-Gaglianone, R, 31-Figaro, Lubern, 37-Groshek, G., 38-Rosowski, PJ, 39-Hintze, Zach, 43-Connelly, Ryan, 93-Rand, Garrett, 96-Hirschfeld, B., 97-Loudermilk, I., 99-Sagapolu, Olive

Box Score (Final) 2017 Purdue Football Purdue vs Rutgers (Oct 21, 2017 at Piscataway, N.J.)

Score by Quarters	1	2	3	4	Total
Purdue	0	3	3	6	12
Rutgers	7	0	7	0	14

<u>Qtr</u> Time 1st 12:23

2nd 3rd 08:02

 Time
 Scoring play

 12:23
 RU - Edwards, Gus 74 yd run (Harte, Andrew kick), 2-80 0:45

 12:05
 PUR - Spencer Evans 26 yd field goal, 10-72 4:12

 08:02
 RU - Blackshear, R. 35 yd pass from Resigno, G. (Harte, Andrew kick), 7-69 4:07
 03.20

PUR - J.D. Dellinger 24 yd field goal, 11-73 4:35 PUR - Anthony Mahoungou 10 yd pass from David Blough (David Blough pass failed), 9-70 1:55 4th 00:25

	PUR	RU
FIRST DOWNS	25	8
RUSHES-YARDS (NET)	41-279	37-130
PASSING YDS (NET)	195	87
Passes Att-Comp-Int	44-23-2	18-9-0
TOTAL OFFENSE PLAYS-YARDS	85-474	55-217
Fumble Returns-Yards	0-0	0-0
Punt Returns-Yards	5-2	0-0
Kickoff Returns-Yards	3-38	1-31
Interception Returns-Yards	0-0	2-0
Punts (Number-Avg)	6-42.3	12-43.6
Fumbles-Lost	0-0	0-0
Penalties-Yards	8-50	4-35
Possession Time	32:06	27:54
Third-Down Conversions	3 of 15	3 of 15
Fourth-Down Conversions	1 of 4	0 of 0
Red-Zone Scores-Chances	3-3	0-0
Sacks By: Number-Yards	1-11	0-0

RUSHING: Purdue-D.J. Knox 13-84: Markell Jones 13-68: Richie Worship 5-51: David Blough 6-36: Jared Sparks 2-22; Joe Schopper 1-13; Elijah Sindelar 1-5. Rutgers-Edwards, Gus 14-94; Martin, Robert 8-34; Blackshear, R. 6-17; TEAM 2-minus 4; Rescigno, G. 7-minus 11.

PASSING: Purdue-Elijah Sindelar 15-29-2-138; David Blough 8-15-0-57. Rutgers-Rescigno, G. 9-18-0-87.

RECEIVING: Purdue-Anthony Mahoungou 4-47; Jackson Anthrop 4-39; Terry Wright 4-28; Markell Jones 3-25; Gregory Phillips 3-14; Jared Sparks 1-22; Richie Worship 1-57; Clo Herdman 1-6; D.J. Knox 1-2; Isaac Zico 1-2. Rutgers-Washington, J. 3-22; Blackshear, R. 2-39; Edwards, Gus 2-5; Griffin-Stewart 1-16; Grant, Janarion 1-5.

INTERCEPTIONS: Purdue-None. Rutgers-Gray, K.J. 1-0; Hayes, Damon 1-0.

FUMBLES: Purdue-None. Rutgers-None.

Purdue (3-4,1-3) vs. Rutgers (3-4,2-2) Date: Oct 21, 2017 • Site: Piscataway, N.J. • Stadium: High Point Solutions Attendance: 38278

Kickoff time: 12:01 pm • End of Game: 3:18 pm • Total elapsed time: 3:17 Officials: Referee: Jeff Servinski; Umpire: Ed Feaster; Linesman: Mark Bennett; Line judge: Paul Engelberts; Back judge: Scott Buchanan; Field judge: John Roggeman; Side judge: Todd Ransom; Center judge: Jason Nickleby;

Box Score (Final)
2017 Purdue Football
Nebraska vs Purdue (Oct 28, 2017 at West Lafayette, Ind.)

Score by Quarters	1	2	3	4	Total
Nebraska	3	3	6	13	25
Purdue	0	14	3	7	24

- 2nd
- 3rd
- 4th
- Scoring play

 11:42
 NEB Drew Brown 44 yd field goal, 5-37 2:11

 12:30
 PUR Richie Worship 4 yd run (J.D. Dellinger kick), 5-45 1:38

 07:04
 NEB Drew Brown 21 yd field goal, 11-65 5:26

 00:24
 PUR David Blough 5 yd run (Spencer Evans kick), 12-86 3:52

 09:57
 NEB Drew Brown 37 yd field goal, 01-67 4:18

 02:60
 NEB Drew Brown 20 yd field goal, 10-67 4:18

 14:23
 PUR Spencer Evans 20 yd field goal, 10-67 4:18

 14:23
 PUR Spencer Evans 20 yd field goal, 10-67 4:18

 14:23
 PUR Spencer Evans 20 yd field goal, 10-67 4:18

 14:23
 PUR Spencer Evans 27 yd field goal, 10-67 4:18

 14:23
 PUR Spencer Zyd pass from Tanner Lee (Drew Brown kick), 7-70 3:20

 00:14
 NEB Tyler Hoppes 27 yd pass from Tanner Lee (Tanner Lee pass failed), 8-70 1:08

	NEB	PUR
FIRST DOWNS	25	20
RUSHES-YARDS (NET)	27-40	38-199
PASSING YDS (NET)	431	164
Passes Att-Comp-Int	50-32-0	28-16-0
TOTAL OFFENSE PLAYS-YARDS	77-471	66-363
Fumble Returns-Yards	0-0	0-0
Punt Returns-Yards	0-0	0-0
Kickoff Returns-Yards	3-59	6-120
Interception Returns-Yards	0-0	0-0
Punts (Number-Avg)	4-37.5	8-34.8
Fumbles-Lost	1-0	0-0
Penalties-Yards	9-95	7-63
Possession Time	35:00	25:00
Third-Down Conversions	6 of 17	3 of 13
Fourth-Down Conversions	1 of 3	0 of 0
Red-Zone Scores-Chances	5-6	4-4
Sacks By: Number-Yards	1-3	3-21

RUSHING: Nebraska-Jaylin Bradley 7-42; Devine Ozigbo 10-8; Mikale Wilbon 1-3; Tyjon Lindsey 1-3; Luke McNitt 2-2; JD Spielman 1-0; Tanner Lee 5-minus 18. Purdue-Richie Worship 18-89; D.J. Knox 9-66; David Blough 7-33; Markell Jones 3-10; Jared Sparks 1-1.

PASSING: Nebraska-Tanner Lee 32-50-0-431, Purdue-David Blough 16-28-0-164

RECEIVING: Nebraska-Stanley Morgan 6-112; JD Spielman 6-70; Devine Ozigbo 6-39; Tyler Hoppes 5-105; RecLiving: Reclision and the state of the

INTERCEPTIONS: Nebraska-None. Purdue-None

FUMBLES: Nebraska-Tanner Lee 1-0. Purdue-None.

Nebraska (4-4,3-2) vs. Purdue (3-5,1-4) Date: Oct 28, 2017 • Site: West Lafayette, Ind. • Stadium: Ross-Ade

Attendance: 41411

Kickoff time: 7:40 pm • End of Game: 11:06 • Total elapsed time: 3:26 Alcohn unle: J. Avg pin - End of Same. 11.00 - Iotal elapsed unle: 3.26 Officials: Refere: Don Willard; Umpire: Jeff Carr; Linesman: Bruce Keeling; Line judge: Ron Tipton; Back judge: Matthew Edwards; Field judge: Raymond Daniel; Side judge: Don Swanson; Center judge: Mike Stumberg; Temperature: 38 F • Wind: NW 12mph • Weather: Cloudy

PurdueSports.com | @BoilerFootball | #BoilerUp

GAME NOTES - VS. IOWA

SACKS (UA-A): Purdue-Josh Okonye 1-0. Rutgers-None.

TACKLES (UA-A): Purdue-Markus Bailey 4-4; Ja'Whaun Bentley 5-2; Jacob Thieneman 2-4; Josh Okonye 4-1; Navon Mosley 2-3; Da'Wan Hunte 3-1; Derrick Barnes 2-1; Gelen Robinson 1-2; Garrett Hudson 2-0; Austin Larkin 1-0; Cornel Jones 1-0; Lorenzo Neal 0-1; Antonio Blackmon 0-1; Antoine Miles 0-1; Eddy Wilson 0-1. Rutgers-Morris, Trevor 7-8; Gray, K.J. 5-4; Turay, Kemoko 3-4; Wilkins, Kevin 4-2; Previlon, W. 3-2; Bateky, Jon 2-3; Roberts, Deonte 2-3; Harris, Jawuan 4-0; Douglas, Ross 3-1; Joseph, S. 1-3; Lumor, Elorm 0-4; Bailey, Dacoven 3-0; Wharton, Isaiah 2-1; Davis, Darnell 1-2; Hester, Kiy 2-0; Hayes, Damon 1-1; Mitchell, Damon 1-0; Stevens, L. 1-0; Fogg, Tyshon 0-1; Turner, Julius 0-1

Game Starters:

Purdue		Rutg	ers		
Pos	##	OFFENSE	Pos	##	OFFENSE
WR	2W	Anthony Mahoungou	LT	65	Cole, Tariq
LT	60	Eric Swingler	LG	60	Miller, Dorian
LG	75	Shane Evans	С	55	Maietti, M.
С	53	Kirk Barron	RG	71	Applefield, M.
RG	79	Matt McCann	RT	54	Seymour, Kamaal
RT	70	David Steinmetz	TE	88	Washington, J.
TE	88	Cole Herdman	QB	1G	Rescigno, G.
RB	12	Jared Sparks	RB	13	Edwards, Gus
RB	34	Richie Worship	WR	5	Mitchell, Damon
QB	20	Elijah Sindelar	WR	6J	Jabbie, Mohamed
RB	10	D.J. Knox	WR	1	Grant, Janarion
Dee		DEFENCE	Dee		DEFENCE
Pos DE	## 45	DEFENSE Austin Larkin	Pos DE	## 99	DEFENSE Willking Kavin
T		Lorenzo Neal			Wilkins, Kevin
DT	9D 13	Gelen Robinson	NT DT	51	Joseph, S.
DE	36		DE	95	Bateky, Jon
		Danny Ezechukwu Garrett Hudson		58	Turay, Kemoko
LB	16		LB	15	Morris, Trevor
LB	4D	Ja'Whaun Bentley	LB	6	Roberts, Deonte
LB	21	Markus Bailey	LB	21	Douglas, Ross
CB	8D	Josh Okonye	CB	11	Wharton, Isaiah
FS	27	Navon Mosley	FS	17	Gray, K.J.
SS	41	Jacob Thieneman	SS	3H	Harris, Jawuan
CB	2D	Da'Wan Hunte	CB	22	Hayes, Damon

Purdue: 1E-Antoine Miles, 1K-Spencer Evans, 2C-Brandon Shuman, SL-Derrick Barnes, 7D-Eddy Wilson, 7O-Isaac Zico, 8O-Markell Jones, 9O-Terry Wright, 10-Gregory Phillips, 11-David Blough, 14-Antonio Blackmon, 17-Cornel Jones, 18-KeyRon Catlett, 20-Beniah Franklin, 29-Simeon Smiley, 30-Tobias Larry, 31-Joe Schopper, 33-Jackson Anthrop, 35-Wes Cook, 38-Brennan Thieneman, 44-Anthony Watts, 47-Ben Makowski, 68-Peyton Tr 81-Darius Pittman, 83-Malcolm Dotson, 85-J.D. Dellinger, 89-Brycen Hopkins, 98-Kai Higgins. wski, 68-Peyton Truitt,

Rutgers: IA-Allen, Zach, 2-Hester, Kiy, 3-Fatukasi, O., 5C-Clark, Micah, 7M-Martin, Robert, 7-Lumor, Elorm,
8-Fogg, Tyshon, 8H-Hicks, Josh, 9A-Anderson, Ryan, 9D-Davidovicz, J., 12-Nash, Myles, 14-Wormley, E.,
18-Meton, Bo, 23-Bailey, Dacoven, 25-Blackshear, R., 26-Onyechi, CJ, 29-Stevens, L., 35-Margolis, Eric,
37-Campbell, Zane, 40-DeVera, Brendan, 44-Anthony, Max, 47-Taylor, Bill, 49-Russell, B., 50-Turner, Julius,
59-Davis, Darell, 66-Krinin, Nick, 75-Venesky, Zach, 77-Vretman, Sam, 79-Heeman, Zack, 82-Hayek, Hunter,
86-Griffin-Stewart, 87-Taylor, Prince, 89-Vokolek, Travis, 94-Cintron, M., 96-Previlon, W., 97-Harte, Andrew.

SACKS (UA-A): Nebraska-Khalil Davis 0-1: Ben Stille 0-1. Purdue-Gelen Robinson 2-0: Markus Bailey 1-0

TACKLES (UA-A): Nebraska-Lamar Jackson 8-0; Joshua Kalu 6-0; Carlos Davis 3-2; Marcus Newby 4-0; Chris Weber 3-1; Dedrick Young 3-0; M. Stoltenberg 3-0; Marquel Dismuke 2-1; Mohamed Barry 2-1; Ben Stille 2-1; Khalil Davis 1-2; F. Akinmoladun 2-0; Eli Sullivan 2-0; J. Weinmaster 2-0; Eric Lee Jr. 1-0; Aaron Williams 1-0; Drew Brown 1-0; Alex Davis 1-0; Luke McNitt 1-0; Dicaprio Bootle 1-0; Deontre Thomas 1-0; Kieron Williams 0-1; Avery Roberts 0-1; J. Stovall 0-1; DaiShon Neal 0-1. Purdue-Gelen Robinson 7-2; Ja'Whaun Bentley 5-4; Kamal Hardy 6-2; Jacob Thieneman 1-6; Markus Bailey 3-2; Garrett Hudson 3-2; Eddy Wilson 1-4; Josh Okonye 3-1; Antonio Blackmon 3-0; Navon Mosley 2-1; Da'Wan Hunte 2-1; Danny Ezechukwu 2-1; Derrick Barnes 1-1; Austin Larkin 1-1; Simeon Smiley 1-0; Lorenzo Neal 1-0.

Game Starters:

Nebr	aska		Purd	ue	
Pos	##	OFFENSE	Pos	##	OFFENSE
WRZ	8	Stanley Morgan	WR	12	Jared Sparks
WRR	1	Tyjon Lindsey	WR	33	Jackson Anthrop
LT	68	Nick Gates	LT	60	Eric Swingler
LG	67	Jerald Foster	LG	75	Shane Evans
С	79	Michael Decker	С	53	Kirk Barron
RG	63	Tanner Farmer	RG	79	Matt McCann
RT	76	Dylan Owen	RT	70	David Steinmetz
TE	89	Connor Ketter	RB	34	Richie Worship
TE	88	Tyler Hoppes	WR	70	Isaac Zico
QB	13	Tanner Lee	QB	11	David Blough
RB	22	Devine Ozigbo	RB	10	D.J. Knox
Pos	##	DEFENSE	Pos	##	DEFENSE
E	91	F. Akinmoladun	E	45	Austin Larkin
NT	44	M. Stoltenberg	Т	9D	Lorenzo Neal
E	96	Carlos Davis	Т	13	Gelen Robinson
LB	30	Bo Kitrell	E	36	Danny Ezechukwu
ILB	49	Chris Weber	WLB	5L	Derrick Barnes
ILB	7	Mohamed Barry	MLB	4D	Ja'Whaun Bentley
OLB	22	Devine Ozigbo	SLB	21	Markus Bailey
CB	8A	Chris Jones	CB	8D	Josh Okonye
S	46	Joshua Kalu	FS	27	Navon Mosley
~					
S	24	Aaron Williams	SS	41	Jacob Thieneman

81-Gabe Rahn, 83-Bryan Reimers, 86-Jack Stoll, 94-Khalil Davis, 95-Ben Stille, 97-Deontre Thomas 98-I. Armstrong.

Purdue: 1C-Mike Little, 1K-Spencer Evans, 1E-Antoine Miles, 2W-Anthony Mahoungou, 3D-Kamal Hardy, 4C-David Day, 7D-Eddy Wilson, 80-Markell Jones, 90-Terry Wright, 10-Gregory Phillips, 14-Antonio Blackmon, 16-Garrett Hudson, 29-Simeon Smiley, 30-Tobias Larry, 31-Joe Schopper, 35-Wes Cook, 38-Brennan Thieneman, 44-Anthony Watts, 47-Ben Makowski, 50-Bearooz Yacobbi, 55-Michael Mendez, 68-Peyton Triutt, 73-Ethan Smart, 81-Darius Pittman, 82-Wade Buckman, 83-Malcolm Dotson, 85-J.D. Dellinger, 89-Brycen Hopkins, 98-Kai Higgins.

22



GAME NOTES - VS. IOWA

Box Score (Final) 2017 Purdue Football Illinois vs Purdue (Nov 04, 2017 at West Lafayette, Ind.)

Score by Quarters	1	2	3	4	Total
Illinois	7	3	0	0	10
Purdue	7	6	3	13	29

 Qtr
 Time
 Scoring play

 1st
 10:24
 PUR - D.J. Knox 33 yd run (Spencer Evans kick), 7-68 3:16

2nd

3rd

 10:24
 PUR - D.J. Knox 33 vd run (Spencer Evans kick), 7-68 3:16

 04:34
 ILL - Dorsey,Louis 8 vd pass from George, Jr., J. (McLaughlin,C. kick), 10-75 5:50

 12:30
 PUR - J.D. Dellinger 26 vd field goal, 15-69 7:04

 01:06
 ILL - McLaughlin,C. 31 vd field goal, 15-69 7:04

 00:00
 PUR - Spencer Evans 42 vd field goal, 8-50 1:06

 03:47
 PUR - J.D. Dellinger 30 vd field goal, 9-49 2:36

 11:37
 PUR - Cole Herdman 3 vd pass from Elijah Sindelar (Jared Sparks rush failed), 12-91 4:21

 06:12
 PUR - Richie Worship 1 vd run (J.D. Dellinger kick), 7-53 4:07
 4th

	ILL	PUR
FIRST DOWNS	15	25
RUSHES-YARDS (NET)	35-80	44-209
PASSING YDS (NET)	170	226
Passes Att-Comp-Int	27-12-1	28-18-0
TOTAL OFFENSE PLAYS-YARDS	62-250	72-435
Fumble Returns-Yards	0-0	0-0
Punt Returns-Yards	0-0	2-5
Kickoff Returns-Yards	2-41	1-22
Interception Returns-Yards	0-0	1-0
Punts (Number-Avg)	6-40.7	4-40.5
Fumbles-Lost	2-0	3-1
Penalties-Yards	9-66	8-66
Possession Time	29:36	30:24
Third-Down Conversions	2 of 13	5 of 13
Fourth-Down Conversions	1 of 3	2 of 2
Red-Zone Scores-Chances	2-2	4-4
Sacks By: Number-Yards	1-9	5-44

RUSHING: Illinois-Foster,K. 17-73; Thomas,Cam 14-30; Team 1-minus 9; George, Jr., J. 3-minus 14. Purdue-D.J. Knox 14-85; Richie Worship 10-44; Jared Sparks 5-40; Markell Jones 7-36; David Blough 3-16; Terry Wright 1-3; Team 2-minus 2; Jackson Anthrop 1-minus 4; Elijah Sindelar 1-minus 9.

PASSING: Illinois-Thomas, Cam 10-20-0-159; George, Jr., J. 2-7-1-11. Purdue-David Blough 16-24-0-194; Elijah Sindelar 2-2-0-32; Team 0-2-0-0.

RECEIVING: Illinois-Thieman, Dominic 3-25; Smalling, Ricky 2-46; Foster, K. 2-46; Turner, Malik 2-34; Dorsey, Jouis 2-11; McGrew, Henry 1-8. Purdue-Richie Worship 5-43; Brycen Hopkins 3-53; Jarrett Burgess 3-43; Jackson Anthrop 2-23; Gregory Phillips 1-29; Terry Wright 1-16; Markell Jones 1-10; D. Vacut 16: Cole Merdman 1-2. D.J. Knox 1-6; Cole Herdman 1-3.

INTERCEPTIONS: Illinois-None. Purdue-Jacob Thieneman 1-0.

FUMBLES: Illinois-Foster,K. 1-0; Team 1-0. Purdue-David Blough 1-0; Jackson Anthrop 1-1; Jarrett Burgess 1-0.

Illinois (2-7,0-6) vs. Purdue (4-5,2-4) Date: Nov 04, 2017 • Site: West Lafayette, Ind. • Stadium: Ross-Ade Attendance: 46027

Kickoff time: 12:01 pm • End of Game: 3:18 pm • Total elapsed time: 3:17 Officials: Referee: Mark Kluczynski; Umpire: Brad Hudak; Linesman: Daniel Richard; Line judge: Brian Matthew; Back judge: Robert Smmith; Field judge: John Roggeman; Side judge: Matt Kukar; Center judge: Greg Blum; Temperature: 48F • Wind: 5MPH S • Weather: Cloudy

Box Score (Final) 2017 Purdue Football Purdue vs Northwestern (Nov 11, 2017 at Evanston, Ill.)

7	6	13
6	3	23
	6	6 3

Time 09:45 2nd

- 3rd
- 4th
- Time
 Scoring play

 09:45
 NU Thorson, C. 4 yd run (Kuhbander, C. kick), 7-54 3:01

 00:16
 NU Skowronek, B. 11 yd pass from Thorson, C. (Kuhbander, C. kick), 7-96 1:33

 09:10
 NU Kuhbander, C. 19 yd field goal, 15-73 5:50

 05:30
 NU Kuhbander, C. 24 yd field goal, 10-50 2:53

 02:26
 PUR Jarrett Burgess 21 yd pass from Elijah Sindelar (Spencer Evans kick), 9-80 2:58

 11:49
 NU Kuhbander, C. 36 yd field goal, 5-26 1:55

 05:32
 PUR Anthony Mahoungou 12 yd pass from Elijah Sindelar (Elijah Sindelar pass failed), 9-64 2:21

	PUR	NU
FIRST DOWNS	22	22
RUSHES-YARDS (NET)	22-40	38-94
PASSING YDS (NET)	398	296
Passes Att-Comp-Int	61-38-1	46-26-0
TOTAL OFFENSE PLAYS-YARDS	83-438	84-390
Fumble Returns-Yards	0-0	0-0
Punt Returns-Yards	0-0	1-39
Kickoff Returns-Yards	5-61	1-20
Interception Returns-Yards	0-0	1-6
Punts (Number-Avg)	6-39.3	6-37.5
Fumbles-Lost	0-0	0-0
Penalties-Yards	5-50	4-40
Possession Time	27:13	32:47
Third-Down Conversions	7 of 19	9 of 22
Fourth-Down Conversions	1 of 4	2 of 4
Red-Zone Scores-Chances	1-2	5-6
Sacks By: Number-Yards	1-5	3-18

RUSHING: Purdue-D.J. Knox 6-22; Terry Wright 1-11; Richie Worship 4-11; Jared Sparks 2-5; Markell Jones 4-3; Elijah Sindelar 5-minus 12. Northwestern-Jackson, Justin 25-46; Larkin, Jeremy 6-41; Thorson, C. 5-9; TEAM 2-minus 2.

PASSING: Purdue-Elijah Sindelar 37-60-1-376; Joe Schopper 1-1-0-22. Northwestern-Thorson, C. 26-46-0-296.

RECEIVING: Purdue-Jared Sparks 11-130; Terry Wright 6-60; Jarrett Burgess 5-65; Gregory Phillips 4-49; Cole Herdman 3-25; Anthony Mahoungou 3-25; Jackson Anthrop 2-8; Ben Makowski 1-22; D.J. Knox 1-7; Richie Worship 1-4; Brycen Hopkins 1-3. Northwestern-Skownorke, B. 7-117; Nagel, Flynn 6-78; Wilson, Macan 4-51; Dickerson, G. 3-30; Jackson, Justin 3-5; Green, Cameron 2-8; Larkin, Jeremy 1-7.

INTERCEPTIONS: Purdue-None. Northwestern-McShepard, M. 1-6.

FUMBLES: Purdue-None. Northwestern-None

Purdue (4-6,2-5) vs. Northwestern (7-3,5-2) Date: Nov 11, 2017 • Site: Evanston, Ill. • Stadium: Ryan Field Attendance: 33765

Kickoff time: 6:10 pm • End of Game: 9:34 pm • Total elapsed time: 3:24 Officials: Referee: Daniel Capron; Umpire: Tim Owens; Linesman: John Wiercoinsk; Line judge: Ron Tipton; Back judge: Kevin Schwarzel; Field judge: Raymond Daniel; Side judge: Bobby Sagers; Center judge: Brent Durbin; Temperature: 36 • Wind: S-9 mph • Weather: Cloudy

PurdueSports.com | @BoilerFootball | #BoilerUp



TACKLES (UA-A): Illinois-Green, Stanley 3-7; Phillips, D. 6-0; Dunlap, Jaylen 5-1; Harding, Dele 3-3; Roundtree, Bobby 2-4; Milan, Jamal 4-1; Oliver, Tymir 4-0; Williams, B. 1-3; Abercrombie, C. 1-3; Gay, Isaiah 3-0; Crawford, James 1-2; Hobbs, Nate 2-0; Woods, Jamal 1-1; Watkins, Cameron 1-1; Nelson, Patrick 0-2; Mondesir, Marc 1-0; Reams, Caleb 1-0; Williams, J. 1-0; Sumpter, Frank 1-0. Purdue-Ja'Whaun Bentley 7-5; Garrett Hudson 2-3; Jacob Thieneman 4-0; Markus Bailey 3-1; Danny Ezechukwu 3-1; Josh Okonye 2-2; Navon Mosley 2-1; Antoine Miles 1-2; Kamal Hardy 2-0; Tim Cason 2-0; Lorenzo Neal 2-0; T.J. Jallow 1-0; Eddy Wilson 1-0; Cornel Jones 1-0; Derrick Barnes 1-0; Simeon Smiley 0-1; Mike Little 0-1; Team 0-1.

Game Starters:

Illino	is		Purdue					
Pos	##	OFFENSE	Pos	##	OFFENSE			
WR	11	Turner, Malik	WR	12	Jared Sparks			
WR	8A	Thieman, Dominic	WR	33	Jackson Anthrop			
LT	79	Lowe,Vederian	LT	60	Eric Swingler			
LG	67	DiLauro,C.	LG	75	Shane Evans			
С	5D	Allegretti,N.	С	53	Kirk Barron			
RG	63	Palczewski, Alex	RG	79	Matt McCann			
RT	76	Boyd,Larry	RT	70	David Steinmetz			
WR	4A	Smalling,Ricky	WR	90	Terry Wright			
OT	72	Megginson,Gabe	WR	80	Markell Jones			
QB	10	Thomas,Cam	QB	11	David Blough			
RB	22	Foster,K.	RB	34	Richie Worship			
Pos	##	DEFENSE	Pos	##	DEFENSE			
E	5	Crawford,James	E	45	Austin Larkin			
Т	55	Milan,Jamal	Т	9D	Lorenzo Neal			
Т	96	Oliver,Tymir	Т	13	Gelen Robinson			
E	97	Roundtree,Bobby	E	36	Danny Ezechukwu			
WLB	3	Phillips,D.	WLB	16	Garrett Hudson			
MLB	9	Harding,Dele	MLB	4D	Ja'Whaun Bentley			
DB	1	Dunlap, Jaylen	SLB	21	Markus Bailey			
CB	8	Hobbs,Nate	CB	8D	Josh Okonye			
FS	4	Williams,B.	FS	27	Navon Mosley			
SS	7	Green,Stanley	SS	41	Jacob Thieneman			
CB	31	Watkins,Cameron	CB	3D	Kamal Hardy			

Illinois: 1H-Smith.Kendall, 3A-George, Jr., 1, 9A-Mays.Sam, 10-Knight.James, 13-Reams.Caleb, 14-Haves.Blake, Illinois: In-Smith, Aendali, 34-George, Jr., J., 94-Mays, Sam, 10-Knijnt, James, 13-Keams, Caleo, 14-Hayes, biake, 17-McCourt, James, 19-Dorsey, Louis, 20-Clayton, Jr., H., 21 Velson, Patrick, 23-Sumpter, Frank, 27-Hayes, Ahmari, 29-Bobak, Christian, 30-Hylton, Julian, 32-Williams, J., 34-Abercrombie, C., 36-Roberts, Austin, 41-Marchese, Jimmy, 42-Marchese, M., 43-McLaughin, C., 45-McGrew, Henry, 52-Shogbory, Ayo, 54-Mondesir, Marc, 56-Tabel, Ethan, 58-Mills, Sean, 66-Fagan, Jordan, 83-Walker, Bobby, 91-Woods, Jamal, 92-Gay, Isaiah, 99-Carney, Jr., O..

Purdue: 1E-Antoine Miles, 1K-Spencer Evans, 10-D.J. Knox, 1C-Mike Little, 2W-Anthony Mahoungou,
 2O-Elijah Sindelar, 5-T.J. Jallow, 5L-Derrick Barnes, 7D-Eddy Wilson, 7O-Isaac Zico, 10-Gregory Phillips,
 14-Antonio Blackmon, 17-Cornel Jones, 18-KeyRon Catlett, 24-Tim Cason, 29-Simeon Smiley, 30-Tobias Larry,
 31-Joe Schopper, 35-Wes Cook, 38-Brennan Thieneman, 44-Anthony Watts, 47-Ben Makowski, 48-Rob Simmons,
 50-Bearocz Yaccobi, 55-Michael Mendez, 68-Peyton Truitt, 73-Ethan Smart, 80-Jarrett Burgess, 81-Darius Pittman,
 82-Wade Buckman, 83-Malcolm Dotson, 85-J.D. Dellinger, 88-Cole Herdman, 89-Brycen Hopkins, 98-Kai Higgins.

SACKS (UA-A): Purdue-T.J. McCollum 1-0. Northwestern-Goens, Trent 1-2: Thompson, J. 0-2.

TACKLES (UA-A): Purdue-Navon Mosley 6-5; T.J. McCollum 6-4; Jacob Thieneman 6-2; Ja'Whaun Bentley 4-3; Austin Larkin 3-3; Markus Bailey 3-2; Gelen Robinson 4-0; Da'Wan Hunte 3-0; Simeon Smiley 3-0; Eddy Wilson 2-1; Danny Ezechukwu 2-0; Tim Cason 1-0; Josh Okonye 1-0; Mike Little 1-0. Ludy missin 2 1, John y Lecritation 2 0, min classin 1 co, Joan orden y 10, mile citate 10. Northwestern Mayo, Alonzo 7-1; Hall, Nate 4-4; Fisher, Paddy 4-3; Jgwebuke, G. 3-3; Queino, Kyle 4-0; Gallagher, B. 2-2; Goens, Trent 1-3; Hartage, Montre 3-0; McShepard, M. 3-0; Thompson, J. 1-2; Williams, Trace 2-0; Lancaster, T. 1-1; McGee, Jared 1-1; Miller, Alext 1-0; Gaziano, Joe 1-0; Miller, Samdup 1-0; Brown, Jesse 1-0; Walsh, Brett 0-1; Oxley, Ben 0-1; Wyatt, Fred 0-1; Bergin, Joe 0-1; Bergin, Chris 0-1; Acker, Corey 0-1.

Northwestern

Game Starters:

Purdue

23

##	OFFENSE	Pos	##	OFFENSE
60	Eric Swingler	LT	72	Hance, Blake
75	Shane Evans	LG	59	Butler, J.B.
53	Kirk Barron	С	69	North, Brad
79	Matt McCann	RG	71	Doles, Tommy
70	David Steinmetz	RT	70	Slater, Rashawn
88	Cole Herdman	WR	15	Wilson, Macan
2W	Anthony Mahoungou	WR	2	Nagel, Flynn
12	Jared Sparks	WR	88	Skowronek, B.
20	Elijah Sindelar	QB	18	Thorson, C.
34	Richie Worship	RB	21	Jackson, Justin
10	D.J. Knox	SB	9	Dickerson, G.
##	DEFENSE	Pos	##	DEFENSE
45	Austin Larkin	DE	97	Gaziano, Joe
9D	Lorenzo Neal	DT	99	Thompson, J.
13	Gelen Robinson	DT	1	Lancaster, T.
36	Danny Ezechukwu	DE	91	Miller, Samdup
6	T.J. McCollum	WILL	10	Walsh, Brett
4D	Ja'Whaun Bentley	MIKE	42	Fisher, Paddy
21	Markus Bailey	SAM	32	Hall, Nate
8D	Josh Okonye	CB	24	Hartage, Montre
27	Navon Moclov	CB	12	Mayo, Alonzo
27	Navoli Plosley	CD	12	Mayo, Alonzo
27 41	Jacob Thieneman	S	16	Igwebuike, G.
	53 79 70 88 2W 12 20 34 10 ## 45 9D 13 36 6 4D 21 8D	60 Eric Swingler 75 Shane Evans 78 Matt McCann 79 Matt McCann 70 David Steinmetz 8 Cole Herdman 2W Anthony Mahoungou 12 Jared Sparks 20 Elijah Sindelar 34 Richie Worship 10 D.J. Knox ## DEFENSE 45 Austin Larkin 90 Lorenzo Neal 13 Gelen Robinson 36 T.J. McCollum 40 Ja'Whaun Bentley 21 Markus Bailey 80 Josh Okonye	60 Eric Swingler LT 75 Shane Evans LG 75 Shark Barron C 79 Matt McCann RG 70 David Steinmetz RT 8 Cole Herdman WR 2W Anthony Mahoungou WR 12 Jared Sparks WR 20 Elijah Sindelar QB 34 Richie Worship RB 10 D.J. Knox SB ## DEFENSE Pos 9D Lorenzo Neal DT 13 Gelen Robinson DT 13 Gelen Robinson DT 13 BarlwcCulum WILL 4D Ja'Whaun Bentley MIKE 21 Markus Bailey SAM	60 Eric Swingler LT 72 75 Shane Evans LG 59 75 Shark Barron C 69 79 Matt McCann RG 71 70 David Steinmetz RT 70 8 Cole Herdman WR 15 2W Anthony Mahoungou WR 2 12 Jared Sparks WR 88 20 Eijah Sindelar QB 18 24 Richie Worship RB 21 10 D.J. Knox SB 9 ## DEFENSE Pos ## 91 Gelen Robinson DT 1 36 Danny Ezechukwu DE 91 1 40 Da'Whaun Bentley MIKE 42 21 Markus Bailey SA 20 Josh Okonye CB 24 26 28 28

Purdue: 1E-Antoine Miles, 1K-Spencer Evans, 1C-Mike Little, 3D-Kamal Hardy, 5L-Derrick Barnes, 7D-Eddy Wilson, 7O-Isaac Zico, 8O-Markell Jones, 9O-Terry Wright, 10-Gregory Phillips, 14-Antonio Blackmon, 16-Garrett Hudson, 17-Cornel Jones, 22-Sawyer Dawson, 24-Tim Cason, 29-Simeon Smiley, 30-Tobias Larry, 31-De Schopper, 33-Jackson Anthrop, 35-Wes Cook, 38-Brennan Thieneman, 43-Myles Homan, 47-Ben Makowski, 48-Rob Simmons, 55-Michael Mendez, 80-Jarrett Burgess, 81-Darius Pittman, 83-Malcolm Dotson, 84-Jess Trussell, 89-Brycen Hopkins, 98-Kai Higgins.

Northwestern: 2A-Oueiro, Kyle, 4-Pace, JR, 6-Roberts, Jelani, 7-McShepard, M., 8A-Kent, Trevor 82-James, Jace, 83-Reineke, Heath, 84-Green, Cameron, 92-Wyatt, Fred, 95-Miller, Alex, 96-Niswander, H., 98-Brown IV, E.



GAME NOTES - VS. IOWA

Purdue Game Highs

INDIVIDUAL

Rushes		Tario Fuller at Missouri
Yards Rushing		Tario Fuller vs. Ohio
TD Rushes		Multiple times
Long Rush		D.J. Kox at Rutgers
		Elijah Sindelar at Northwestern
Pass Completions		Elijah Sindelar at Northwestern
Yards Passing		Elijah Sindelar at Northwestern
TD Passes		David Blough vs. Ohio
		David Blough vs. Ohio
		Jared Sparks at Northwestern
		Jared Sparks at Northwestern
TD Receptions	2	Jackson Anthrop vs. Louisville
		Cole Herdman vs. Ohio
Field Goals	2	Spencer Evans, Multiple times
		Spencer Evans at Wisconsin
Punts		Joe Schopper vs. Michigan
		Joe Schopper vs. Ohio
		Joe Schopper at Missouri
		Race Johnson at Wisconsin
		D.J. Knox vs. Minnesota
		Multiple times
Sacks	2.0	Multiple times
Tackles For Loss	5.5	Gelen Robinson vs. Nebraska

TEAM

Rushes	50	at Missouri
Yards Rushing	279	at Rutgers
		at Rutgers
TD Rushes	3	at Missouri
Pass Attempts	61	at Northwestern
Pass Completions		at Northwestern
Yards Passing		at Northwestern
Yards Per Pass	12.3	vs. Ohio
		Twice
Total Plays	85	at Rutgers
Total Offense		vs. Ohio
Yards Per Play	8.2	vs. Ohio
Points	44	vs. Ohio
Sacks By		vs. Illinois
First Downs	26	at Missouri
Penalties	9	at Rutgers
Penalty Yards	82	vs. Michigan
Turnovers	4	Twice
		vs. Michigan



GAME NOTES - VS. IOWA

Opponent Game Highs

INDIVIDUAL

		Jonathan Taylor, Wisconsin
		Jonathan Taylor, Wisconsin
TD Rushes	2	Chris Evans, Michigan
Long Rush	74	Gus Edwards, Rutgers
		Tanner Lee, Nebraska
1		Tanner Lee, Nebraska
		Tanner Lee, Nebraska
		Multiple times
		Tanner Lee, Nebraska
Receptions	8	Jaylen Smith, Louisville
		Twice
		Multiple times
		Stanley Morgan, Nebraska
		Drew Brown, Nebraska
Long Field Goal		Rafael Gaglianone , Wisconsin
		Ryan Anderson, Rutgers
Punting Avg		Corey Fatony, Missouri
Long Punt	65	Corey Fatony, Missouri
Long Punt Return		Riley Lees, Northwestern
Long Kickoff Return		Seth Dawkins, Louisville
		Trevor Morris, Rutgers
		Chase Winovich, Michigan
Tackles For Loss		Chase Winovich, Michigan

TEAM

Rushes	53	Wisconsin
Yards Rushing	295	Wisconsin
		Wisconsin
TD Rushes	3	Michigan
		Nebraska
Pass Completions	32	Nebraska
Yards Passing	431	Nebraska
Yards Per Pass	11.1	Wisconsin
TD Passes	2	Multiple times
Total Plays		Northwestern
Total Offense		Louisville
Yards Per Play	7.0	Wisconsin
Points	35	Louisville
Sacks By	5.0	Michigan
First Downs		Louisville
Penalties	16	Louisville
Penalty Yards	110	Louisville
Turnovers	3	Multiple times
Punts	12	



GAME NOTES - VS. IOWA

Game-By-Game Starters

Offensive Starters											
Opponent	WR	WR	LT	LG	С	RG	RT	WR/TE	QB	TE/RB/WR	RB/WR
Lousiville	Anthrop	Mahoungou	Hermann	s Sh. Evans	Barron	McCann	Steinmetz	Phillips	Sindelar	M. Jones	Fuller
Ohio	Anthrop	Mahoungou	Hermann	s Sh. Evans	Barron	McCann	Steinmetz	Phillips	Sindelar	Herdman	Fuller
Missouri	Anthrop	Mahoungou	Hermann	s Sh. Evans	Barron	McCann	Steinmetz	Phillips	Blough	Swingler	Fuller
Michigan	Wright	Mahoungou	Hermann	s Sh. Evans	Barron	McCann	Steinmetz	Zico	Blough	Herdman	Anthrop
Minnesota	Anthrop	Mahoungou	Hermann	s Sh. Evans	Barron	McCann	Steinmetz	Zico	Blough	Wright	Phillips
Wisconsin	Anthrop	Mahoungou	Hermann	s Sh. Evans	Barron	McCann	Steinmetz	Phillips	Sindelar	Herdman	Knox
Rutgers	Sparks	Mahoungou	Swingler	Sh. Evans	Barron	McCann	Steinmetz	Herdman	Sindelar	Worship	Knox
Nebraska	Sparks	Zico	Swingler	Sh. Evans	Barron	McCann	Steinmetz	Anthrop	Blough	Worship	Knox
Illinois	Sparks	Wright	Swingler	Sh. Evans	Barron	McCann	Steinmetz	Anthrop	Blough	Burgess	Worship
Northwestern	Sparks	Mahoungou	Singler	Sh.Evans	Barron	McCann	Steinmetz	Herdman	Sindelar	Knox	Worship
lowa											
Indiana											

Defensive Starters

Opponent	DT	DT	DT	DE	WLB	MLB	SLB	CB	SS	FS	CB
Lousiville	Larkin	Neal	Robinson	Ezechukwu	McCollum	Bentley	Bailey	Okonye	J. Thieneman	Jallow	Hunte
Ohio	Larkin	K. Jones	Robinson	Ezechukwu	McCollum	Bentley	Bailey	Okonye	J. Thieneman	Mosley	Hunte
Missouri	Larkin	Neal	Robinson	Ezechukwu	McCollum	Bentley	Bailey	Okonye	J. Thieneman	Mosley	Hunte
Michigan	Larkin	Neal	Robinson	Ezechukwu	McCollum	Bentley	Bailey	Okonye	J. Thieneman	Mosley	Hunte
Minnesota	Robinson	Neal	Wilson	Ezechukwu	McCollum	Hudson	Bailey	Okonye	Mosley	Jallow	Hunte
Wisconsin	Larkin	Neal	Robinson	Ezechukwu	Barnes	Bentey	Bailey	Okonye	J. Thieneman	Mosley	Hunte
Rutgers	Larkin	Neal	Robinson	Ezechukwu	Hudson	Bentley	Bailey	Okonye	J. Thieneman	Mosely	Hunte
Nebraska	Larkin	Neal	Robinson	Ezechukwu	Barnes	Bentley	Bailey	Okonye	J. Thieneman	Mosely	Hunte
Illinois	Larkin	Neal	Robinson	Ezechukwu	Hudson	Bentley	Bailey	Okonye	J. Thieneman	Mosely	Hardy
Northwestern	Larkin	Neal	Robinson	Ezechukwu	McCollum	Bentley	Bailey	Okonye	J. Thieneman	Mosely	Hunte
lowa											
Indiana											

Year-By-Year Career Starts

	OFFE	NSE					DEFE	NSE			
<u>Player</u>	14	15	16	17	Total	Player	14	15	16	17	Total
David Blough	—	8	12	5	25	Ja'Whaun Bentley	12	5	9	9	35
Kirk Barron	—	1	12	10	23	Danny Ezechukwu	6	12	4	10	32
Matt McCann	—	—	10	10	20	Gelen Robinson	0	7	11	10	28
Markell Jones	—	6	11	1	18	Markus Bailey			12	10	22*
Cole Herdman	—	2	11	5	18	Da'Wan Hunte	1	1	10	9	21
Gregory Phillips	2	5	1	5	13	Navon Mosley			10	9	19
Shane Evans	—	—	—	10	10*	Austin Larkin			5	9	14
D.J. Knox	0	6	0	4	10	Lorenzo Neal			4	9	13
David Steinmetz	—	—	—	10	10*	Josh Okonye			—	10	10*
Jackson Anthrop	—	—	—	8	8	Jacob Thieneman			1	9	10
Anthony Mahoungou	`	—	—	8	8	Eddy Wilson		0	8	1	9
Grant Hermanns	—	—	—	6	6	Tim Cason	—	0	7	0	7
Elijah Sindelar	—	—	0	5	5	T.J. McCollum			—	6	6
Eric Swingler	—	—	—	5	5	Antoine Miles	0	6	0	0	6
Jared Sparks	—	—	—	4	4	C.J. Parker	_		5	0	5
Richie Worship	—	—	0	4	4	Garrett Hudson	0	2	0	3	5
Tario Fuller	—	—	0	3	3	Derrick Barnes			—	2	2
Michael Mendez	—	—	3	0	3	T.J. Jallow			—	2	2
Terry Wright	—	—	—	3	3	Kamal Hardy			0	1	1
Isaac Zico	—	—	—	3	3	Josh Hayes			1	0	1
Jarrett Burgess		1	0	1	2						
Brycen Hopkins	—	—	1	0	1	* denotes consecutive starts.					
Brian Lankford-Johnson	—	—	1	0	1						
* denotes consecutive starts.											

PurdueSports.com | @BoilerFootball | #BoilerUp



GAME NOTES - VS. IOWA

2017 Purdue Touchdown Breakdown

Yards	No. of TD	Length of Drive	Time of Possession	TD Drives
1-9	21	1	0:01-0:59	4
10-19	7	0	1:00-1:30	1
20-29	4	0	1:31-1:59	6
30-39	3	3	2:00-2:59	5
40-49	0	2	3:00-3:59	3
50-59	0	4	4:00-4:59	5
60-69	1	5	5:00-5:59	2
70-79	0	5	6:00-6:59	1
80-89	0	4	7:00+	0
90+	0	3	<u>OT</u>	0
Totals	27	27	Totals	27
Shortest TD:	52-yard pass, Blough to 1 yard, multiple times D Drives: 64.1	neraman vs. Onio	Shortest TD Drive Time: 0:08 vs. O Longest TD Drive Time: 6:59 at Mis Avg. TD Drive Time: 2:49	
Plays on TD I	Drives	TDs	Non-Offensive Touchdowns	
1 Play		2	Ja'Whaun Bentley 76-yard interception	n return vs. Minnesota
2 Plays		1		
3 Plays 4 Plays		1		
		2		
5 Plays 6 Plays		4		
		0		
7 Plays 8 Plays		+)		
9 Plays		۲ ۸		
•		2		
10 Plays 11+ Plays		5		
	ve by Plays: 1, twice v	5		
		S UIIIO		
Longest Driv	e by Plays: 13, at Miss lays on TD Drives: 7.	souri		

2017 Purdue Redzone Numbers

Opponent	No.	Pct.	TD	Rush/Pass	FG	Missed FG	Int.	Fumbles	Downs	Half
Louisville	3-3	100%	3	0/3	0	0	0	0	0	0
Ohio	6-6	100%	3	1/2	3	0	0	0	0	0
Missouri	4-4	100%	4	2/2	0	0	0	0	0	0
Michigan	2-2	100%	1	0/1	1	0	0	0	0	0
Minnesota	4-5	80%	3	1/2	1	0	1	0	0	0
Wisconsin	2-4	50%	0	0/0	2	1	1	0	0	0
Rutgers	3-3	100%	1	0/1	2	0	0	0	0	0
Nebraska	4-4	100%	3	2/1	1	0	0	0	0	0
Illinois	4-4	100%	2	1/1	2	0	0	0	0	0
Northwestern	1-2	50%	1	0/1	0	0	0	0	1	0
lowa										
Indiana										
Season Totals	33-37	89%	21	7/14	12	1	2	0	1	0

2017 Opponent Redzone Numbers

Opponent	No.	Pct.	TD	Rush/Pass	FG	Missed FG	Int.	Fumbles	Downs	Half
Louisville	6-8	75%	3	1/2	3	0	0	2	0	0
Ohio	2-2	100%	2	2/0	0	0	0	0	0	0
Missouri	1-1	100%	0	0/0	1	0	0	0	0	0
Michigan	3-3	100%	3	2/1	0	0	0	0	0	0
Minnesota	3-4	75%	2	0/2	1	0	0	1	0	0
Wisconsin	1-3	33%	1	0/1	0	0	0	1	0	1
Rutgers	0-0	0%	0	0/0	0	0	0	0	0	0
Nebraska	5-6	83%	1	0/1	4	0	0	0	1	0
Illinois	2-2	100%	1	0/1	1	0	0	0	0	0
Northwestern	5-6	83%	2	1/1	3	0	0	0	1	0
lowa										
Indiana										
Season Totals	28-35	80%	15	6/9	13	0	0	4	2	1
PurdueSports.com	n @Boile	erFootball	#BoilerU	р	27					



GAME NOTES - VS. IOWA

2017 Purdue Drive Charts

Opponent	Drives	TD	FG	Missed FG	Punts	Fumbles	Int	Downs	Half	Avg. Start
Louisville	15	4	0	1	5	1	3	1	0	Own 28
Ohio	13	5	3	0	3	0	0	0	2	Own 30
Missouri	13	5	0	2	4	0	1	1	0	Own 30
Michigan	15	1	1	0	11	1	0	0	1	Own 32
Minnesota	12	3	1	1	2	2	2	0	1	Own 29
Wisconsin	9	0	3	1	4	0	1	0	0	Own 39
Rutgers	15	1	2	0	6	0	2	3	1	Own 21
Nebraska	13	3	1	0	8	0	0	0	1	Own 27
Illinois	12	3	3	0	4	1	0	0	1	Own 30
Northwestern	14	2	0	1	6	0	1	3	1	Own 26
lowa										
Indiana										
Season Totals	131	27	14	6	53	5	10	8	8	

Scoring on change of possession: Ja'Whaun Bentley 76-yard interception return vs. Minnesota

2017 Opponent Drive Charts

Opponent	Drives	TD	FG	Missed FG	Punts	Fumbles	Int	Downs	Half	Avg. Start
Louisville	15	4	3	0	4	2	0	0	2	Own 37
Ohio	11	3	0	0	5	2	0	1	0	Own 23
Missouri	14	0	1	0	9	1	2	0	1	Own 27
Michigan	14	4	0	0	7	1	1	0	1	Own 27
Minnesota	13	2	1	0	7	1	1	0	1	Own 32
Wisconsin	9	2	1	0	2	1	2	0	1	Own 20
Rutgers	15	2	0	0	12	0	0	0	1	Own 32
Nebraska	13	2	4	0	4	0	0	2	1	Own 28
Illinois	11	1	1	0	6	0	1	2	0	Own 28
Northwestern	14	2	3	0	6	0	0	2	1	Own 30
lowa										
Indiana										
Season Totals	129	22	14	0	62	8	7	7	9	
Scoring on char	nge of posses	sion: Sta	cv Thoma	s (Louisville) 61-vard	l interception re	turn				

Scoring on change of possession: Stacy Thomas (Louisville) 61-yard interception return

2017 Scoring Drives

Game	Obtained	Scoring Play	Plays	Yards	ТОР	Score	Quarter	Time
Louisville	Punt	Anthrop 26-yard reception	3	36	0:27	7-0	1st	7:27
	Punt	Worship 8-yard reception	11	78	4:26	14-10	2nd	0:51
	Fumble	Hopkins 2-yard reception	5	40	1:50	21-13	3rd	8:39
	Punt	Anthrop 14-yard reception	8	67	3:16	28-25	4th	10:48
Ohio	Kickoff	Sp. Evans 36-yard field goal	7	56	2:18	3-0	1st	12:42
	Punt	Hopkins 17-yard reception	7	68	2:40	10-0	1st	4:21
	Punt	Fuller 1-yard rush	9	97	4:03	17-7	2nd	7:04
	Punt	Herdman 62-yard reception	1	62	0:14	24-7	2nd	5:19
	Fumble	Dellinger 22-yard field goal	6	43	2:29	27-7	2nd	0:51
	Fumble	Mahoungou 31-yard reception	1	31	0:08	34-7	2nd	0:21
	Kickoff	Anthrop 5-yard reception	10	84	5:05	41-14	3rd	5:45
	Downs	Sp. Evans 38-yard field goal	8	27	4:15	44-14	4th	6:55
Missouri	Kickoff	Blough 5-yard rush	11	75	5:03	7-0	1st	9:57
	Punt	Fuller 36-yard rush	7	87	2:49	14-0	1st	5:41
	Punt	Worship 3-yard rush	13	96	6:59	21-0	2nd	11:51
	Punt	Anthrop 5-yard reception	5	73	1:50	28-0	2nd	2:20
	Interception	Worship 1-yard reception	4	2	1:54	35-3	3rd	12:30
Michigan	Kickoff	Hopkins 10-yard reception	5	75	1:49	7-7	2nd	9:45
5	Interception	Dellinger 29-yard field goal	6	16	2:11	10-7	2nd	6:04
Minnesota	Punt	Herdman 20-yard reception	2	37	0:54	6-0	1st	12:42
	Kickoff	Knox 22-yard reception	10	52	4:22	13-14	3rd	10:38
	Punt	Dellinger 19-yard field goal	10	78	4:07	16-14	4th	9:58
	Kickoff	M. Jones 12-yard rush	4	56	1:09	24-17	4th	1:17
Wisconsin	Kickoff	Sp. Evans 36-yard field goal	11	56	4:58	3-14	1st	1:14
	Kickoff	Sp. Evans 49-yard field goal	11	43	2:38	6-17	2nd	0:00
	Interception	Dellinger 40-yard field goal	4	5	1:26	9-19	3rd	4:07



GAME NOTES - VS. IOWA

2017 Scoring Drives

Game	Obtained	Scoring Play	Plays	Yards	ТОР	Score	Quarter	Time
Rutgers	Punt	Sp. Evans 26-yard field goal	10	72	4:12	3-7	2nd	12:05
<u> </u>	Kickoff	Dellinger 24-yard field goal	11	73	4:35	6-14	3rd	3:20
	Punt	Mahoungou 10-yard reception	9	70	1:55	12-14	4th	0:25
Nebraska	Downs	Worship 4-yard rush	5	45	1:38	7-3	2nd	12:30
	Punt	Blough 5-yard rush	12	86	3:52	14-6	2nd	0:24
	Kickoff	Sp. Evans 20-yard field goal	11	71	3:33	17-9	3rd	6:24
	Kickoff	Anthrop 14-yard reception	8	57	2:43	24-19	4th	14:23
Illinois	Punt	Knox 33-yard rush	7	68	3:16	7-0	1st	10:24
	Kickoff	Dellinger 26-yard field goal	15	69	7:04	10-7	2nd	12:30
	Kickoff	Evans 42-yard field goal	8	50	1:06	13-10	2nd	0:00
	Punt	Dellinger 30-yard field goal	9	49	2:36	16-10	3rd	3:47
	Punt	Herdman 3-yard reception	12	91	4:21	22-10	4th	11:37
	Interception	Worship 1-yard rush	7	53	4:07	29-10	4th	6:12
Northwestern	Kickoff	Burgess 21-yard reception	9	80	2:58	7-20	3rd	2:26
	Punt	Mahoungou 12-yard reception	9	64	2:28	13-20	4th	5:32

lowa Indiana



GAME NOTES - VS. IOWA

Moving The Chains Third Down Conversions

					Inire	d Down Co	onversion	S					
Purdue	3&1	3&2	3&3	3&4	3&5	3&6	3&7	3&8	3&9	3&10	3&11+	Totals	
Conv-Att	7-9	8-11	4-11	3-15	8-17	2-10	0-7	1-4	2-13	4-20	5-21	44-138	
Pct.	78%	73%	36%	20%	47%	20%	0%	25%	15%	20%	24%	32%	
Purdue's Longe	est Third Do	wn Conve	ersion: 15	yards at Wi	sconsin								
Opponents	3&1	3&2	3&3	3&4	3&5	3&6	3&7	3&8	3&9	3&10	3&11+	Totals	
Conv-Att	14-17	6-10	5-10	8-19	3-12	5-16	3-16	4-14	1-9	2-9	3-21	54-153	
Pct.	82%	60%	50%	42%	25%	31%	19%	29%	11%	22%	14%	35%	
Oppopent's Lo	naost Third	Down Co	nversion	10 varde R	utaors								

Opponent's Longest Third Down Conversion: 19 yards, Rutgers

					Fourt	h Down C	onversion	s				
Purdue	4&1	4&2	4&3	4&4	4&5	4&6	4&7	4&8	4&9	4&10	4&11+	Totals
Conv-Att	4-8	1-3	1-1	1-2	1-2	1-1	2-2	0-0	0-0	0-0	0-0	11-19
Pct.	50%	33%	100%	50%	50%	100%	100%	0%	0%	0%	0%	58%
Purdue's Longest Fourth Down Conversion: 7 yards, twice												

Opponents	4&1	4&2	4&3	4&4	4&5	4&6	4&7	4&8	4&9	4&10	4&11+	Totals	
Conv-Att	5-7	1-1	1-2	1-1	0-1	0-1	0-1	0-0	0-1	1-1	0-1	9-17	
Pct.	71%	100%	50%	100%	0%	0%	0%	0%	0%	100%	0%	53%	
Opponent's Longest Fourth Down Conversion, Obio 10 vords													

Opponent's Longest Fourth Down Conversion: Ohio, 10 yards

20	017 First	t Downs		Turnover Table (+1)							
Rushina		Total First Downs		Takeaways	Ta	keawa	vsl		Resul	t	
D.J. Knox		D.J. Knox		Opponent	Fum.	Int.	Total	΄ TD	FG	Pts.	
Markell Jones		Jackson Anthrop		Louisville	3	0	3	1	0	7	
Tario Fuller	12	Markell Jones	17	Ohio	2	0	2	1	1	, 10	
David Blough		Jared Sparks	16	Missouri	<u>ک</u> 1	2	2	1	0	7	
Richie Worship	9	Anthony Mahoungou	15		1	۲ 1	2	0	0	2	
Jared Sparks		Tario Fuller	14	Michigan	1			0	0	3	
Jackson Anthrop		Gregory Phillips	14	Minnesota	1	1	2	1	0	/	
Brian Lankford-Johnson		Cole Herdman		Wisconsin	1	2	3	0	1	3	
Elijah Sindelar		Richie Worship	13	Rutgers	0	0	0	0	0	0	
Terry Wright	2	Terry Wright		Nebraska	0	0	0	0	0	0	
Gregory Phillips		Brycen Hopkins	12	Illinois	0	1	1	1	0	7	
Joe Schopper		David Blough	11	Northwestern	0	0	0	0	0	0	
Total		Jarrett Burgess		lowa	-	-		-	-	-	
<u>Receiving</u>		Brian Lankford-Johnson		Indiana							
Jackson Anthrop		Elijah Sindelar	3	Totals	9	7	16	5	3	44	
Anthony Mahoungou		Ben Makowski		TULAIS	9	/	10	J	S	44	
Cole Herdman		Joe Schopper		C					D I		
Gregory Phillips		Isaac Zico		Giveaways	Gi				Resul		
Brycen Hopkins		Penalty		Opponent	Fum.	Int.	Total	TD	FG	Pts.	
Terry Wight		Total	213	Louisville	1	3	4	1	0	6	
Jared Sparks				Ohio	0	0	0	0	0	0	
Jarrett Burgess				Missouri	0	1	1	0	1	3	
Markell Jones				Michigan	1	0	1	0	0	0	
D.J. Knox				Minnesota	2	2	4	2	0	14	
Richie Worship				Wisconsin	0	1	1	0	0	0	
Tario Fuller				Rutgers	0	2	2	0	0	0	
David Blough				Nebraska	0	0	0	0	0	0	
Ben Makowski				Illinois	1	0	1	0	•	•	
Isaac Zico					I	U		0	0	0	
Total				Northwestern	0	1	1	0	0	0	
F	irst-And	l-Goal		lowa Indiana							
	Purdue	Opponent		Totals	5	10	15	2	1	23	
Possessions				Totals	Э	10	15	3	I	23	
Total Scores											
Touchdowns											
Rushing	8	4									
Passing											
				1							

Missed Field Goals0 Interception0 Downs0 Scoring Pct......74%



GAME NOTES - VS. IOWA

2017 Long Plays (20+ Yards)

	2017 Long Plays (20+ Yar	as)
Rushing (13)		
Knox	41	at Rutgers
Fuller	39	vs. Ohio
Fuller	36*	at Missouri
Knox	33*	vs. Illinois
Knox	30	vs. Nebraska
Worship	26	at Rutgers
Worship	25	Nebraska
Knox	24	vs. Minnesota
Fuller	23	vs. Ohio
Fuller	22	vs. Ohio
Phillips	21	at Missouri
Sindelar	21	at Wisconsin
Blough	21	at Rutgers
5		5
Passing (37)		
Blough to Herdman	62*	vs. Ohio
Sindelar to Herdman	54	at Missouri
Sindelar to Mahoungou	39	vs. Minnesota
Blough to Hopkins	38	vs. Ohio
Sindelar to Mahoungou	37	vs. Minnesota
Sindelar to Wright	36	vs. Michigan
Blough to Burgess	36	vs. Illinois
Sindelar to Anthrop	35	vs. Minnesota
Sindelar to Sparks	34	at Northwestern
Blough to Mahoungou	31*	vs. Ohio
Sindelar to Hopkins	31	at Wisconsin
Sindelar to Phillips	29	vs. Illinois
Blough to Hopkins	28	vs. Ohio
Sindelar to Anthrop	26*	vs. Louisville
Sindelar to Anthrop	26	
	25	at Rutgers vs. Ohio
Blough to Herdman	25	
Blough to Fuller	25	at Missouri
Blough to Knox	20	Nebraska Mishigan
Anthrop to Blough	24	vs. Michigan
Sindelar to Mahoungou	24	vs. Michigan
Sindelar to Sparks	24	vs. Minnesota
Sindelar to Sparks	24	at Northwestern
Blough to Hopkins	23	vs. Nebraska
Blough to Hopkins	23	vs. Illinois
Blough to Hopkins	22	vs. Louisville
Sindelar to Phillips	22	vs. Ohio
Sindelar to Knox	22*	vs. Minnesota
Sindelar to Sparks	22	at Rutgers
Schopper to Makowski	22	at Northwestern
Blough to Mahoungou	21	at Missouri
Blough to Wright	21	at Missouri
Sindelar to Mahoungou	21	at Rutgers
Sindelar to Burgess	21*	at Northwestern
Blough to Mahoungou	20	vs. Ohio
Blough to Herdman	20*	vs. Minnesota
Sindelar to Knox	20	at Wisconsin
Blough to Hopkins	20	vs. Illinois
Returns (13)		
Bentley	76* (IR)	vs. Minnesota
Knox	44 (KOR)	vs. Minnesota
Hunte	42 (IR)	at Wisconsin
Ezechukwu	38 (IR)	at Wisconsin
Hardy	34 (IR)	at Missouri
Ezechukwu	32 (FR)	vs. Louisville
Knox	23 (KOR)	vs. Louisville vs. Minnesota
Knox	23 (KOR) 23 (KOR)	at Wisconsin
Bailey	22 (IR)	at Missouri
Worship	22 (KOR)	vs. Illinois
Catlett	21 (KOR)	vs. Louisville
Anthrop	20 (KOR)	vs. Michigan
Knox	20 (KOR)	at Northwestern

* Denotes scoring play



RUSHING

GAME NOTES - VS. IOWA

The Last Time Purdue ...

Had 300 or more yards Had 400 or more yards Had 50 or more aftempts Had four or more TDs Had two players with 100 yards in a game at Illinois, Oct. 4, 2014 (349) at Northwestern, Oct. 26, 2002 (407) at Missouri, Sept. 16, 2017 (50) vs. Eastern Kentucky, Sept. 3, 2016 (4) vs. Indiana, Nov. 23, 2002 (Brandon Jones, 131 and Joey Harris, 102)

PASSING

vs. lowa, Oct. 15, 2016 (458) vs. Central Michigan, Dec. 26, 2007 (546) at Northwestern, Nov.11, 2017 (61) Had 400 or more yards Had 500 or more yards Had 45 or more attempts at Northwestern, Nov. 11, 2017 (38) vs. Ohio, Sept. 8, 2017 (4) vs. Louisville, Sept. 2, 2017 (3) vs. Northwestern, Nov. 12, 2016 (4) Had 30 or more completions Had four or more TDs Threw three interceptions Threw four or more interceptions RECEIVING at Minnesota, Nov. 5, 2016 (Cameron Posey, 128; DeAngelo Yancey, 126) vs. Central Michigan, Dec. 26, 2007 Had two players with 100 yards in a game Had three or more players with 100 yards in a game (Dustin Keller, 150; Greg Orton, 136 and Jake Standeford, 112) **COMBINATION OFFENSE** Had a 200-yard passer and 100-yard rusher in a game vs. Ohio, Sept. 8, 2017 (David Blough, 235 yards passing and Tario Fuller, 142 yards rushing) vs. Toledo, Sept. 5, 2009 (Keith Smith, 117 receiving and Ralph Bolden, 234 rushing) Had a 100-yard receiver and a 100-yard rusher in a game **TOTAL OFFENSE** vs. Ohio, Sept. 8, 2017 (558) vs. Southeast Missouri, Sept. 17, 2011 (627) at Northwestern, Nov.11, 2017 (83) Had 500 or more yards of total offense Had 600 or more yards of total offense Had 75 or more total plays of offense at Rutgers, Oct. 21, 2017 (85) Had 85 or more total plays of offense SCORING vs. Ohio, Sept. 8, 2017 (44) vs. Nebraska, Oct. 31, 2015 (55) at Indiana, Nov. 22, 2008 (62) vs. Louisville, Sept. 2, 2017 (35) vs. Wisconsin, Nov. 19, 2016 (49) vs. Penn State, Oct. 29, 2016 (62) vs. Ohio State, Nov. 2, 2013 (56-0) vs. Southeast Missouri, Sept. 17, 2011 (59-0) Scored 40 or more points Scored 50 or more points Scored 60 or more points Allowed 30 or more points Allowed 40 or more points Allowed 50 or more points Was held scoreless Held opponent scoreless **GIVEAWAYS / TAKEAWAYS** vs. Nebraska, Oct. 28, 2017 vs. Cincinnati, Sept. 10, 2016 (5) vs. Nebraska, Oct. 31, 2015 (5) vs. Nebraska, Oct. 31, 2015 (4) vs. Minnesota, Oct. 7, 2017 (Ja'Whaun Bentley, 76 yards)) vs. Virginia Tech, Sept. 19, 2015 (Danny Ezechukwu, 90 yards) Did not commit a turnover Committed five or more turnovers Recorded five or more takeaways Intercepted four or more passes Returned an interception for a TD Returned a fumble for a TD DEFENSE vs. Nebraska, Oct. 28, 2017 (40) at Rutgers, Oct. 21, 2017 (87) vs. Eastern Kentucky, Sept. 1, 2012 (190) at Indiana, Nov. 26, 2016 (Jake Replogle) vs. Illinois, Nov. 4, 2017 (5) Held opponent to 50 or fewer rushing yards Held opponent to 100 or fewer passing yards Held opponent to 200 or fewer yards of total offense Scored a safety Recorded five or more sacks SPECIAL TEAMS AMIS vs. Northern Illinois. Sept. 19, 2009 (Aaron Valentin, 62 yards) vs. Northern Colorado, Sept. 6, 2008 (Mike Conway, 11 yards) at Penn State, Nov. 16, 2013 (Raheem Mostert, 100 yards) at Wisconsin, Oct. 14, 2017 (Garrett Hudson) at Wisconsin, Oct. 17, 2015 (Anthony Brown) at Iowa, Nov. 21, 2015 (Jake Replogle) vs. Louisville, Sept. 2, 2017 (J.D. Dellinger) vs. Minnesota, Oct. 7, 2017 (Spencer Evans) vs. Minnesota, Oct.. 7, 2017 (Elijah Sindelar pass to Gregory Phillips) vs. Nevada, Sept. 24, 2016 Returned a punt for a touchdown Returned a blocked punt for a touchdown Returned a kickoff for a touchdown Blocked a punt Blocked a field goal Blocked a PAT kick Had a field goal blocked Missed a kicking PAT Scored a 2-point conversion vs. Nevada, Sept. 24, 2016 vs. Virginia Tech, Sept. 19, 2015 vs. Eastern Kentucky, Sept. 3, 2016 Did not punt Had a punt blocked Recovered an onside kick MISCELLANEOUS Had 30 or more first downs

Had 35 minutes or more of possession time Was involved in an overtime game

PurdueSports.com | @BoilerFootball | #BoilerUp

32

vs. Indiana, Nov. 28, 2015 (30) at Missouri, Sept. 16, 2017 (43:43) at Illinois, Oct. 8, 2016 (W, 34-31) [5-8 all-time in overtime games]



GAME NOTES - VS. IOWA

The Last Time A Boilermaker	
Rushed for 100 yards or more	

The Last Time A Boilermaker	DUCUNC
Rushed for 100 yards or more	RUSHING Tario Fuller vs. Ohio, Sept. 8, 2017 (142)
Rushed for 150 yards or more	Markell Jones at Michigan State, Oct. 3, 2015 (157) Ralph Bolden vs. Toledo, Sept. 5, 2009 (234)
Rushed for 200 yards or more Rushed for 250 yards or more	Mike Alstott at Indiana, Nov. 24, 1995 (265)
Quarterback rushed for 100 or more yards Rushed 20 or more times	Rob Henry at Northwestern, Oct. 9, 2010 (132) Markell Jones vs. Nevada, Sept. 24, 2016 (24)
Rushed 30 or more times	Akeem Hunt at Illinois, Oct. 4, 2014 (30)
Rushed for three TDs Rushed for four or more TDs	Akeem Hunt vs. Michigan State, Oct. 11, 2014 (3) Kory Sheets vs. Miami [Ohio], Sept. 9, 2006 (4)
Had a run of 50 yards or more Had a run of 60 yards or more	David Blough vs. Nebraska, Öct. 31, 2015 (56) Markell Jones at Michigan State, Oct. 3, 2015 (68)
Had a run of 70 yards or more	Akeem Hunt at Indiana, Nov. 29, 2014 (82)
Had a run of 80 yards or more	Akeem Hunt at Indiana, Nov. 29, 2014 (82)
Passed for 300 or more yards	PASSING Elijah Sindelar at Northwestern, Nov.11, 2017 (376)
Passed for 400 or more yards	David Blough vs. Iowa, Oct. 15, 2016 (458)
Passed for 500 or more yards Attempted 40 or more passes	Curtis Painter vs. Central Michigan, Dec. 26, 2007 (546) Elijah Sindelar at Northwestern, Nov.11, 2017 (60)
Attempted 50 or more passes Completed 20 or more passes	Elijah Sindelar at Northwestern, Nov.11, 2017 (60) Elijah Sindelar at Northwestern, Nov.11, 2017 (37)
Completed 30 or more passes	Elijah Sindelar at Northwestern, Nov.11, 2017 (37)
Threw four TDs Threw five or more TDs	David Blough at Minnesota, Nov. 5, 2016 (4) David Blough vs. Iowa, Oct. 15, 2016 (5)
Completed a pass of 50 yards or more Completed a pass of 60 yards or more	David Blough vs. Ohio, Sept. 8, 2017 (62) David Blough vs. Ohio, Sept. 8, 2017 (62)
Completed a pass of 70 yards or more	David Blough vs. Wisconsin, Nov. 19, 2016 (75)
Completed a pass of 80 ýards or more Threw three or more interceptions	David Blough at Minnesota, Nov. 5, 2016 (89) David Blough vs. Northwestern, Nov. 12, 2016 (3)
	RECEIVING
Caught seven or more passes Caught 10 or more passes	Jared Sparks at Northwestern, Nov.11, 2017 (11) Jared Sparks at Northwestern, Nov.11, 2017 (11)
Caught 15 or more passes	Keith Smith vs. Michigan State, Nov. 14, 2009 (15)
Had 100 or more yards receiving Had 150 or more yards receiving	Jared Sparks at Northwestern, Nov.11, 2017 (130) DeAngelo Yancey vs. Wisconsin, Nov. 19, 2016 (155)
Had 200 or more ýards receiving Caught two TDs	Selwỹn Lymon át Notre Dame, Sept. 30, 2006 (238) Jackson Anthrop vs. Louisville, Sept. 2, 2017 (2)
Caught three or more TDs	Gary Bush vs. Marshall, Sept. 29, 2012 (3)
Caught a pass of 50 yards or more Caught a pass of 60 yards or more	Colé Herdman vs. Ohio, Sept. 8, 2017 (62) Cole Herdman vs. Ohio, Sept. 8, 2017 (62)
Caught a pass of 70 yards or more Caught a pass of 80 yards or more	DeAngelo Yancey vs. Wisconsin, Nov. 19, 2016 (75) Cameron Posey at Minnesota, Nov. 5, 2016 (89)
	TOTAL OFFENSE
Had 400 or more yards total offense	David Blough vs. Iowa, Oct. 15, 2016 (452)
Had 500 or more yards total offense Had 100 yards both passing and rushing	Curtis Painter vs. Central Michigan, Dec. 26, 2007 (540) Brandon Kirsch at Michigan State, November 16, 2002
	(208 passing, 125 rushing)
Had 150 or more all-nurnose vards	ALL-PURPOSE D.J. Knox vs. Nebraska, Oct. 28, 2017 (170)
Had 150 or more all-purpose yards Had 200 or more all-purpose yards	Raheem Mostert at Minnesota, Oct. 18, 2014 (270)
Had 250 or more all-purpose ýards	Raheem Mostert at Minnesota, Oct. 18, 2014 (270)
Accounted for five or more touchdowns	SCORING David Blough vs. Jowa, Oct. 15, 2016 (5 passing)
Accounted for six or more touchdowns	David Blough vs. Iowa, Oct. 15, 2016 (5 passing) Curtis Painter vs. Eastern Illinois, Sept. 8, 2007 (6 passing)
Intercented two or more passes	DEFENSE Markus Bailay at Indiana, Nay, 26, 2016 (2)
Intercepted two or more passes Intercepted three or more passes	Markus Bailey at Indiana, Nov. 26, 2016 (2) Anthony Brown vs. Nebraska, Oct. 31, 2015 (3)
Intercepted four or more passes Recovered two or more fumbles	Paul Beery at Wisconsin, Oct. 9, 1976 (4) Ryan Russell vs. Minnesota, Oct. 8, 2011 (2)
Recorded 10 or more tackles	Navon Mosely (11) and T.J. McCollum (10) at Northwestern, Nov.11, 2017
Recorded 15 or more tackles Had two or more sacks	Anthony Spencer at Notre Dame, Sept. 30, 2006 (15) Gelen Robinson vs. Nebraska, Oct. 28, 2017 (2.0)
	SPECIAL TEAMS
Scored 10 or more points kicking Kicked four field goals	J.D. Dellinger at Illinois, Oct. 8, 2016 (10) Carson Wiggs at Indiana, Nov. 26, 2011 (4)
Kicked five or more field goals	Rick Anderson vs. Michigan State, Oct. 25, 1980 (5)
Kicked a field goal of 50 or more yards Had a punt 60 or more yards	Paul Griggs vs. Western Michigan, Aug. 30, 2014 (51) Joe Schopper at Missouri, Sept. 16, 2017 (63)
Had a punt 70 or more yards Punted 10 or more times	Cody Webster vs. Ohio State, Nov. 2, 2013 (73) Joe Schopper vs. Michigan, Sept. 23, 2017 (11)
Totaled 100 or more punt return yards	Anthony Chambers vs. Penn State, Oct. 11, 2003 (149)
Totaled 100 or more kickoff return vards PurdueSports.com @BoilerFootball #BoilerUp	Brian Lankford-Johnson vs. Northwestern, Nov. 12, 2016 (110)

PurdueSports.com | @BoilerFootball | #BoilerUp

33



GAME NOTES - VS. IOWA

The Last Time An Opponent ...

The Last Time An Oppohent	RUSHING	
Had 300 or more yards Had 50 or more attempts Had four or more TDs		lowa, Oct. 15, 2016 (365) Wisconsin, Oct. 14, 217 (53) Wisconsin, Nov. 19, 2016 (4)
Had two or more players with 100 yards	Northwestern, Nov	. 12, 2016 (Justin Jackson 22-127 and John Moten IV 16-119)
Had 300 or more yards Had 400 or more yards Had 50 or more attempts Had 60 or more attempts Had 30 or more completions Threw three or more TDs	PASSING	Nebraska, Oct. 28, 2017 (431) Nebraska, Oct. 28, 2017 (431) Nebraska, Oct. 28, 2017 (50) Marshall, Sept. 29, 2012 (68) Nebraska, Oct. 28, 2017 (32) Northwestern, Nov. 12, 2016 (3)
Had two or more players with 100 yards in a game	RECEIVING	Nebraska, Oct. 28, 2017 (Stanley Morgan, 112, and Tyler Hoppes, 105)
Had 500 or more yards total offense Had 600 or more yards total offense Had 80 or more plays	TOTAL OFFENSE	Louisville, Sept. 2, 2017 (524) Northwestern, Nov. 12, 2016 (605) Northwestern, Nov. 11, 2017 (84)
Scored 40 or more points Scored 50 or more points	SCORING	Wisconsin, Nov. 19, 2016 (49) Penn State, Oct. 29, 2016 (62)
Returned an interception for a TD Returned a fumble for a TD	TAKEAWAYS	Louisville, Sept. 2, 2017 (Stacy Thomas 61 yards) Virginia Tech, Sept. 19, 2015 (Chuck Clark 20 yards)
Scored a safety Held Purdue to 50 or fewer rushing yards Held Purdue to 200 or fewer passing yards Held Purdue to 300 or fewer yards total offense	DEFENSE	Nebraska, Oct. 12, 2013 Northwestern, Nov. 11, 2017 (40) Nebraska, Oct. 28, 2017 (164) Wisconsin, Oct 14, 2017 (221)
Returned a punt for a TD Returned a blocked punt for a TD Returned a kickoff for a TD Punted 10 or more times Missed a kicking PAT Scored a 2-point conversion	SPECIAL TEAMS	Michigan, Nov. 1, 2008 (Martavious Odoms, 73 yards) Virginia Tech, Sept. 19, 2015 (Anthony Shegog,15 yards) Northern Illinois, Sept. 28, 2013 (Tommylee Lewis, 99 yards) Rutgers, Oct. 21, 2017 (12) Indiana, Nov. 26, 2016 Illinois, Oct. 8, 2016
Had 30 or more first downs Had 35 minutes or more of possession time	MISCELLANEOUS	Indiana, Nov. 28, 2015 (31) Nebraska, Oct. 28, 2017 (35:00)
Had 100-yard rusher and 100-yard receiver	COMBINED OFFENS Wisconsin, Oct. 14, 2017 (Jo	E nathan Taylor 219 rushing and Quintez Cephus 100 receiving)
Had a 100-yard rusher Had a 300-yard passer	INDIVIDUALS	Jonathan Taylor, Wisconsin, Oct. 14, 2017 (219) Tanner Lee, Nebracka, Oct. 28, 2017 (431)

Had a 300-yard passer Had a 100-yard receiver Had 15 or more tackles Jonathan Taylor, Wisconsin, Oct. 14, 2017 (219) Tanner Lee, Nebraska, Oct. 28, 2017 (431) Ben Skowronek, Northwestern (117) Trevor Morris, Rutgers (15)

GAME NOTES - VS. IOWA



#1 D.J. Knox Junior Running Back

2017 GAME-BY-GAME RUSHING STATS

Opponent	Att.	Yds	Avg	TD	Long
Louisville	4	25	6.3	0	13
Ohio	6	14	2.3	0	4
at Missouri	2	21	10.5	0	11
Michigan	2	5	2.5	0	3
Minnesota	7	56	8.0	0	24
at Wisconsin	7	31	4.4	0	10
at Rutgers	13	84	6.5	0	41
Nebraska	9	66	7.3	0	30
Illinois	14	85	6.1	1	33
at Northwestern	6	22	3.7	0	16
at lowa					
Indiana					
Totals	70	409	5.8	1	41

2017 GAME-BY-GAME RECEIVING STATS

Opponent	Rec	Yds	Avg	TD	Long
Louisville	2	3	1.5	0	4
Ohio	0	0	0.0	0	0
at Missouri	1	9	9.0	0	9
Michigan	0	0	0.0	0	0
Minnesota	2	38	19.0	1	22
at Wisconsin	1	20	20.0	0	20
at Rutgers	1	2	2.0	0	2
Nebraska	0	15	15.0	0	15
Illinois	1	6	6.0	0	6
at Northwestern	1	7	7.0	0	7
at lowa					
Indiana					
Totals	9	100	11.1	1	22



#2 Elijah Sindelar Sophomore Quarterback

2017 GAME-BY-GAME PASSING STATS

Opponent	Cmp-Att-Int	Pct	Yds	TD L	ong
Louisville	15-31-1	48.4	118	2	26
Ohio	5-11-0	45.5	60	1	22
at Missouri	4-6-1	66.7	85	1	54
Michigan	7-16-0	43.8	103	1	36
Minnesota	19-26-0	67.8	248	1	39
at Wisconsin	13-29-1	44.8	155	0	31
at Rutgers	15-29-2	51.7	138	0	26
Nebraska	DNP				
Illinois	2-2-0	100.0	32	1	29
at Northwestern	37-60-1	61.7	376	2	34
at lowa					
Indiana					
Totals	117-210-6	55.7	1,315	9	54



#7 Isaac Zico _{Junior} Wide Receiver

2017 GAME-BY-GAME RECEIVING STATS

Opponent	Rec	Yds	Avg	TD	Long
Louisville	2	12	6.0	0	9
Ohio	0	0	0.0	0	-
at Missouri	1	6	6.0	0	6
Michigan	0	0	0.0	0	-
Minnesota	0	0	0.0	0	-
at Wisconsin	0	0	0.0	0	-
at Rutgers	1	2	2.0	0	2
Nebraska	0	0	0.0	0	-
Illinois	0	0	0.0	0	-
at Northwestern	0	0	0.0	0	-
at Iowa					
Indiana					
Totals	4	20	5.0	0	9

	Career Rushing Totals				Career Passing Totals						Career Recei						
Year	Att	Yds	Ävg/R	TD	Long	Year	Cmp-Att-Int	Pct.	Yds	TD	Long	Year	Rec	Yds	Avg/C	TD	Long
2014	0	0	0.0	0	Ō	2016	14-32-3	43.8	165	0	26	2017	4	20	5.0	0	9
2015	108	408	3.8	2	42	2017	117-210-6	55.7	1.315	9	54						
2016	DNP					Totals	131-242-9	54.1	1,480	9	54						
2017	70	409	5.8	1	41				.,								
Totals	178	817	4.6	3	42												

Career Highs	Career Highs	Career Highs
Attempts 22 at Marshall, 2015	Completionsat Northwestern, 2017	Receptions 2 vs. Louisville, 2017
Rushing Yards 102 at Marshall, 2015	Attempts 60at Northwestern, 2017	Receiving Yards 12 vs. Louisville, 2017
Long RushTwice	Passing Yards 376at Northwestern, 2017	Long Reception 9vs. Louisville, 2017
Rushing TD 1 Multiple times	Passing TDs 2	TD Receptions
	Long Pass 54 at Missouri, 2017	

GAME NOTES - VS. IOWA



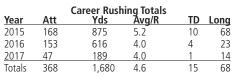
#8 Markell Jones Junior Running Back

2017 GAME-BY-GAME RUSHING STATS

Opponent	Att	Yds	Avg	TD	Long
Louisville	0	0	0.0	0	-
Ohio	DNP				
at Missouri	DNP				
Michigan	DNP				
Minnesota	12	52	4.3	1	12
at Wisconsin	8	20	2.5	0	5
at Rutgers	13	68	5.2	0	14
Nebraska	3	10	3.3	0	6
Illinois	7	36	5.1	0	11
at Northwestern	4	3	0.8	0	1
at lowa					
Indiana					
Totals	47	189	4.0	1	14

2017 GAME-BY-GAME RECEIVING STATS

Opponent	Rec	Yds	Avg	TD	Long
Louisville	0	0	0.0	0	-
Ohio	DNP				
at Missouri	DNP				
Michigan	DNP				
Minnesota	5	13	2.6	0	13
at Wisconsin	1	-1	-1.0	0	-1
at Rutgers	3	25	8.3	0	13
Nebraska	0	0	0.0	0	0
Illinois	1	10	10.0	0	10
at Northwestern	0	0	0.0	0	-
at lowa					
Indiana					
Totals	10	47	4.7	0	13



Year	Rec	Career Recei Yds	ving Totals Avg/C	TD	Long
2015	34	239	7.0	1	29
2016	32	215	6.7	0	31
2017	10	47	4.7	0	13
Totals	76	501	6.6	1	31

Career Highs

Rushes	24	vs. Eastern Kentucky, 2016
Rushing Yards	157	at Michigan State, 2015
Long Rush	68	at Michigan State, 2015
Rushing TDs	2	Twice
Receptions	5	Three times
Receiving Yards	68	at Northwestern, 2015
Long Reception	31	vs. Penn State, 2016
Receiving TDs	1	vs. Indiana State, 2015



Wide Receiver

#9

Terry

Wright

Junior

2017 GAME-BY-GAME RECEIVING STATS

Opponent	Rec	Yds	Avg	TD	Long
Louisville	0	0	0.0	0	-
Ohio	2	8	4.0	0	5
at Missouri	2	27	13.5	0	21
Michigan	4	64	16.0	0	36
Minnesota	4	31	7.8	0	15
at Wisconsin	DNP				
at Rutgers	4	28	7.0	0	16
Nebraska	2	14	70	0	11
Illinois	1	16	16.0	0	16
at Northwestern	6	60	10.0	0	17
at lowa					
Indiana					
Totals	25	248	9.9	0	36



#10 Gregory Phillips _{Senior} Wide Receiver

2017 GAME-BY-GAME RECEIVING STATS

Opponent	Rec	Yds	Avg	TD	Long
Louisville	7	59	8.4	0	13
Ohio	2	25	12.5	0	22
at Missouri	4	29	7.3	0	12
Michigan	0	0	0.0	0	-
Minnesota	2	15	7.5	0	9
at Wisconsin	2	26	13.0	0	14
at Rutgers	3	14	4.7	0	7
Nebraska	3	22	7.3	0	10
Illinois	1	29	29.0	0	29
at Northwestern	4	49	12.3	0	19
at Iowa					
Indiana					
Totals	28	268	9.6	0	29

Career Receiving Totals						
Year	Rec	Yds	Avg/C	TD	Long	Ye
2017	25	248	9.9	0	36	20

Career Receiving Totals					
Year	Rec	Yds	Avg/C	TD	Long
2014	10	151	15.1	0	29
2015	13	142	10.9	2	62
2016	17	172	10.1	0	26
2017	28	268	9.6	0	29
Totals	68	753	11.1	2	62

Caree	er Highs	
Receptions 6	at Northwestern, 2017	Rece
Receiving Yards 64	vs. Michigan, 2017	Receiv
Long Reception 36	vs. Michigan, 2017	Long
TD Receptions	Twice	Receiv

Career Highs				
Receptions	7	vs. Louisville, 2017		
Receiving Yards	92	vs. Bowling Green, 2015		
Long Reception	62	vs. Bowling Green, 2015		
Receiving TDs	1	Twice		





#11 David Blough _{Junior} Quarterback

2017 GAME-BY-GAME PASSING STATS

Opponent	Cmp-Att-In	t Pct	Yds	TD Long		
Louisville	18-26-2	69.2	175	2	22	
Ohio	11-13-0	84.6	235	3	62	
at Missouri	22-28-0	78.6	187	1	25	
Michigan	5-13-0	38.5	32	0	16	
Minnesota	6-10-2	60.0	59	1	20	
at Wisconsin	0-0-0	0.0	0	0	-	
at Rutgers	8-15-0	53.3	57	1	16	
Nebraska	16-28-0	57.1	164	1	25	
Illinois	16-24-0	66.7	194	0	36	
at Northwestern	DNP					
at lowa						
Indiana						
Totals	102-157-4	65.0	1,103	9	62	



#12 Jared Sparks R-Freshman Wide Receiver

2017 GAME-BY-GAME RUSHING STATS

Opponent	Att	Yds	Avg	TD	Long
Louisville	0	0	0.0	0	-
Ohio	4	24	6.0	0	10
at Missouri	6	22	3.7	0	12
Michigan	0	0	0.0	0	-
Minnesota	0	0	0.0	0	-
at Wisconsin	1	2	2.0	0	2
at Rutgers	2	22	11.0	0	18
Nebraska	1	1	1.0	0	1
Illinois	5	40	8.0	0	17
at Northwestern	2	5	2.5	0	3
at Iowa					
Indiana					
Totals	21	116	5.5	0	18



#21 Anthony Mahoungou _{Senior} Wide Receiver

2017 GAME-BY-GAME RECEIVING STATS

Opponent	Rec	Yds	Avg	TD	Long
Louisville	4	33	8.3	0	12
Ohio	2	51	25.5	1	31
at Missouri	3	35	11.7	0	21
Michigan	1	24	24.0	0	24
Minnesota	2	76	38.0	0	39
at Wisconsin	4	34	8.5	0	12
at Rutgers	4	47	11.8	1	21
Nebraska	1	12	12.0	0	12
Illinois	0	0	0.0	0	-
at Northwestern	3	25	8.3	1	12
at lowa					
Indiana					
Totals	24	347	13.9	3	39

2017 GAME-BY-GAME RECEIVING STATS

Opponent	Rec	Yds	Avg	TD	Long
Louisville	0	0	0.0	0	-
Ohio	0	0	0.0	0	-
at Missouri	1	6	6.0	0	6
Michigan	0	0	0.0	0	-
Minnesota	4	48	12.0	0	24
at Wisconsin	0	0	0.0	0	-
at Rutgers	1	22	22.0	0	22
Nebraska	1	6	6.0	0	6
Illinois	0	0	0.0	0	0
at Northwestern	11	130	11.8	0	34
at Iowa					
Indiana					
Totals	18	212	11.8	0	34

Career Passing Totals						Career Rushing Totals					Career Receiving Totals						
Year	Cmp-Att-Int	Pct.	Yds	TDL	ong	Year	Att	Yds	Ävg/C	TD	Long	Year	Rec	Yds	Avg/C	TD	Long
2015	169-293-8	57.7	1,574	10	83	2017	21	116	5.5	0	18	2015	8	93	11.6	0	24
2016	295-517-21	57.1	3,352	25	89							2016	13	99	7.6	0	16
2017	102-157-4	65.0	1,103	9	62			Career Rece				<u>2017</u>	24	347	13.9	3	39
Totals	566-967-33	58.5	6,029	11	89	Year	Rec	Yds	Avg/C	TD	Long	Totals	45	529	11.8	3	39
TOLOIS	200-201-22	50.5	0,029	44	09	2017	18	212	11.8	0	34					-	

Career Highs	Career Highs	Career Highs
Completions	Rushes 6 6 at Missouri, 2017	Receptions7vs. Northwestern, 2016
Attempts 59 vs. lowa, 2016	Rushing Yards 40vs. Illinois, 2017	Receiving Yards 76 vs. Minnesota, 2017
Passing Yards	Long Rush 18at Rutgers, 2017	Long Reception 39 vs. Minnesota, 2017
Passing TDs 5 vs. lowa, 2016	Receptions 11at Northwestern, 2017	TD Receptions 1 Multiple times
Long Pass	Receiving Yards 130at Northwestern, 2017	
-	Long Reception 34at Northwestern, 2017	

GAME NOTES - VS. IOWA



#33 Jackson Anthrop R-Freshman Wide Receiver

2017 GAME-BY-GAME RECEIVING STATS

Opponent	Rec	Yds	Avg	TD	Long
Louisville	7	82	11.7	2	26
Ohio	4	39	9.8	1	14
at Missouri	6	36	6.0	1	17
Michigan	1	0	0.0	0	0
Minnesota	3	50	16.7	0	35
at Wisconsin	2	21	10.5	0	12
at Rutgers	4	39	9.8	0	26
Nebraska	6	55	9.2	1	19
Illinois	2	23	11.5	0	13
at Northwestern	2	8	4.0	0	6
at Iowa					
Indiana					
Totals	37	353	9.5	5	35



#34 Richie Worship Sophomore Running Back

2017 GAME-BY-GAME RUSHING STATS

Opponent	Att	Yds	Avg	TD	Long
Louisville	1	-4	-4.0	0	-4
Ohio	3	16	5.3	0	7
at Missouri	6	13	2.2	1	4
Michigan	2	18	9.0	0	14
Minnesota	1	6	6.0	0	6
at Wisconsin	3	13	4.3	0	7
at Rutgers	5	51	10.2	0	26
Nebraska	18	89	4.9	1	25
Illinois	10	44	4.4	1	14
at Northwestern	4	11	2.8	0	5
at lowa					
Indiana					
Totals	53	257	4.8	3	26

2017 GAME-BY-GAME RECEIVING STATS

Rec	Yds	Avg	TD	Long
1	8	8.0	1	8
0	0	0.0	0	-
1	1	1.0	1	1
0	0	0.0	0	-
0	0	0.0	0	-
0	0	0.0	0	-
1	10	10.0	0	10
1	7	7.0	0	7
5	43	8.6	0	17
1	4	4.0	0	4
10	73	7.3	2	17
	1 0 1 0 0 0 1 1 5 1	$ \begin{array}{cccccccccccccccccccccccccccccccccccc$	$\begin{array}{cccccccccccccccccccccccccccccccccccc$	$\begin{array}{cccccccccccccccccccccccccccccccccccc$



Running Back 2017 GAME-BY-GAME RUSHING STATS

Opponent	Att	Yds	Avg	TD	Long
Louisville	1	-1	-1.0	0	-1
Ohio	9	62	6.9	0	15
at Missouri	6	10	1.7	0	7
Michigan	5	12	2.4	0	4
Minnesota	DNP				
at Wisconsin	DNP				
at Rutgers	DNP				
Nebraska	DNP				
Illinois	DNP				
at Northwestern	DNP				
at lowa					
Indiana					
Totals	21	83	4.0	0	15

2017 GAME-BY-GAME RECEIVING STATS

Opponent	Rec	Yds	Avg	TD I	ong
Louisville	0	0	0.0	0	-
Ohio	0	0	0.0	0	-
at Missouri	1	6	6.0	0	6
Michigan	2	5	2.5	0	4
Minnesota	DNP				
at Wisconsin	DNP				
at Rutgers	DNP				
Nebraska	DNP				
Illinois	DNP				
at Northwestern	DNP				
at lowa					
Indiana					
Totals	3	11	3.7	0	
6					

Career Receiving Totals						Career Rushing Totals						Career Rushing Totals					
Year	Rec	Yds	Avg/C	TD	Long	Year	Att	Yds	Ăvg/R	TD	Long	Year	Att	Yds	Ăvg/C	TD	Long
2017	37	353	9.5	5	35	2016	35	133	3.8	2	24	2016	48	314	6.5	2	48
						2017	53	257	4.8	3	26	2017	21	83	4.0	0	15
						Totals	88	390	4.4	5	26	Totals	69	397	5.8	2	48

Career Highs	Career Highs	Career Highs
Receptions	Rushes	Rushesat Illinois, 2016
Receiving Yards 82 vs. Louisville, 2017	Rushing Yards 89 Nebraska, 2017	Rushing Yards
Long Reception 35 vs. Minnesota, 2017 TD Receptions 2vs. Louisville, 2017	Long Rush 26at Rutgers, 2017 Rushing TDs 1	Long Rush
		Receptions

GAME NOTES - VS. IOWA



#88 Cole Herdman Junior Tight End

2017 GAME-BY-GAME RECEIVING STATS

Opponent	Rec	Yds	Avg	TD	Long
Louisville	4	59	14.8	0	19
Ohio	2	87	43.5	1	62
at Missouri	1	54	54.0	0	54
Michigan	1	13	13.0	0	13
Minnesota	2	30	15.0	1	20
at Wisconsin	1	7	7.0	0	7
at Rutgers	1	6	6.0	0	6
Nebraska	DNP				
Illinois	1	3	3.0	1	3
at Northwestern	3	25	8.3	0	11
at Iowa					
Indiana					
Totals	16	284	17.8	3	62



#89 Brycen Hopkins Sophomore Tight End

2017 GAME-BY-GAME RECEIVING STATS

Opponent	Rec	Yds	Avg	TD	Long
Louisville	3	34	11.3	1	22
Ohio	4	85	21.3	1	38
at Missouri	2	22	11.0	0	17
Michigan	3	29	9.7	1	16
Minnesota	1	6	6.0	0	6
at Wisconsin	2	48	24.0	0	31
at Rutgers	0	0	0.0	0	-
Nebraska	1	23	23.0	0	23
Illinois	3	53	17.6	0	21
at Northwestern	1	3	3.0	0	3
at Iowa					
Indiana					
Totals	20	303	15.2	3	38

		Career Receivir	ng Tota	als				Career Receiv	ing Tota	ıls	
Year	Rec	Yds	Avg/C	TD	Long	Year	Rec	Yds	Avg/C	TD	Long
2015	18	139	7.7	2	13	2016	10	183	18.3	4	51
2016	35	344	9.8	3	53	2017	20	303	15.1	3	38
2017	16	284	17.8	3	62	Totals	30	486	16.2	7	51
Totals	69	767	11.1	8	62						

Career Highs	Career Highs
Receptions	Receptions 4 vs. Ohio, 2017
Receiving Yards 104 vs. Iowa, 2016	Receiving Yards 85vs. Ohio, 2017
Long Reception 62vs. Ohio, 2017	Long Reception
Receiving TDs 1Multiple Times	TD Receptions 2 vs. lowa, 2016

GAME NOTES - VS. IOWA



#2 Da'Wan Hunte 5th-Year Cornerback



Opponent	U-A-T	TFL	Sacks	s Misc.
Louisville	2-2-4	0.0	0.0	PBU
Ohio	5-0-5	0.0	0.0	PBU
at Missouri	0-0-0	0.0	0.0	-
Michigan	1-2-3	0.0	0.0	PBU
Minnesota	3-1-4	0.0	0.0	PBU
at Wisconsin	2-0-2	0.0	0.0	INT
at Rutgers	3-1-4	1.0	0.0	-
Nebraska	2-1-3	0.0	0.0	PBU
Illinois	DNP			
at Northwestern	3-0-3	0.0	0.0	-
at lowa				
Indiana				
Totals	21-7-28	0.0	0.0	5 PBU, INT



#3 Kamal Hardy _{Senior} Cornerback

2017 GAME-BY-GAME STATS

Opponent	U-A-T	TFL	Sacks	Misc.
Louisville	0-0-0	0.0	0.0	-
Ohio	DNP			
at Missouri	2-0-2	0.0	0.0	INT
Michigan	1-0-1	0.0	0.0	-
Minnesota	0-0-0	0.0	0.0	-
at Wisconsin	DNP			
at Rutgers	0-0-0	0.0	0.0	-
Nebraska	6-2-8	0.0	0.0	-
Illinois	2-0-2	0.0	0.0	-
at Northwestern	0-0-0	0.0	0.0	-
at lowa				
Indiana				
Totals	11-2-13	0.0	0.0	INT



#4 Ja'Whaun Bentley ^{Senior} Linebacker

2017 GAME-BY-GAME STATS

Opponent	U-A-T	TFL	Sacks	Misc.
Louisville	7-3-10	0.0	0.0	2 FF
Ohio	3-3-6	1.0	0.0	PBU
at Missouri	2-6-8	1.0	0.0	PBU
Michigan	3-2-5	1.0	0.0	-
Minnesota	2-3-5	1.0	0.0	INT, TD
at Wisconsin	6-6-12	0.5	0.0	-
at Rutgers	5-2-7	1.0	0.0	-
Nebraska	5-4-9	0.5	0.0	PBU
Illinois	7-5-12	2.5	0.0	-
at Northwestern	4-3-7	1.0	0.0	-
at lowa				
Indiana				
Totals	44-37-81	9.5	0.0	2 FF, 3 PBU

INT, TD

Career Totals				Career Totals					Career Totals					
Year	U-A-T	TFL	Sacks	Misc	Year	U-A-T	TFL	Sacks	Misc	Year	U-A-T	TFL	Sacks	Misc
2014	1-1-2	0.0	0.0	-	2016	0-1-1	0.0	0.0	PBU	2014	43-33-76	3.5	0.0	PBU
2015	10-8-18	2.5	2.0	FF	<u>2017</u>	11-2-13	0.0	0.0	INT	2015	26-23-49	7.5	0.0	2 PBU
2016	31-16-47	1.5	0.5	6 PBU	Totals	11-3-14	0.0	0.0	PBU, INT	2016	37-13-50	7.0	0.0	PBU
2017	21-7-28	1.0	0.0	<u>5 PBU</u>						2017	44-37-81	9.5	0.0	2 FF, 3 PBU
Totals	63-32-95	5.0	2.5	11 PBU, FF, INT										INT, TD
										Totals	150-106-25	6 27.5	0.0	7 PBU, 2 FF

00-106-256 27.5 0.0 7 PBU, 2 FF INT, TD

Career Highs	Career Highs	Career Highs		
Total Tackles	Total Tackles 8 Nebraska, 2017	Total Tackles		
Solo Tackles66vs. Nevada, 2016	Solo Tackles 6 Nebraska. 2017	Solo Tackles9vs. Bowling Green, 2015		
Tackles for Loss	Tackles for Loss	Tackles for Loss		
SacksTwice	Sacks	Sacks		
PBUs at Minnesota, 2016	PBUsEastern Kentucky, 2016	PBUs 2 vs. Bowling Green, 2015		

GAME NOTES - VS. IOWA



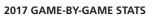
#5 T.J. Jallow Junior Safety

2017 GAME-BY-GAME STATS

Opponent	U-A-T	TFL	Sacks	Misc.
Louisville	4-2-6	0.0	0.0	-
Ohio	0-0-0	0.0	0.0	-
at Missouri	DNP			
Michigan	1-2-3	0.0	0.0	-
Minnesota	2-0-2	1.0	0.0	
at Wisconsin	2-1-3	0.0	0.0	PBU
at Rutgers	DNP			
Nebraska	DNP			
Illinois	1-0-1	0.0	0.0	-
at Northwestern	0-0-0	0.0	0.0	-
at Iowa				
Indiana				
Totals	10-5-15	1.0	0.0	PBU



#6 T.J. McCollum Graduate Linebacker



sc.	Opponent	U-A-T	TFL	Sacks	Misc.	(
-	Louisville	6-3-9	0.0	0.0	PBU	L
-	Ohio	4-5-9	0.0	0.0	-	C
	at Missouri	1-0-1	1.0	0.0	-	а
-	Michigan	8-1-9	0.0	0.0	-	Ν
	Minnesota	6-6-12	1.0	0.0	-	Ν
BU	at Wisconsin	DNP				а
	at Rutgers	DNP				а
	Nebraska	DNP				Ν
-	Illinois	DNP				
-	at Northwestern	6-4-10	1.5	1.0	PBU	a
	at lowa					а
	Indiana					<u>lı</u>
BU	Totals	31-19-50	3.5	1.0	2 PBU	T





2017 GAME-BY-GAME STATS

Opponent	U-A-T	TFL	Sacks	Misc.
Louisville	2-1-3	0.0	0.0	-
Ohio	0-1-1	0.0	0.0	-
at Missouri	0-2-2	0.0	0.0	-
Michigan	2-0-2	0.0	0.0	-
Minnesota	1-1-2	0.0	0.0	-
at Wisconsin	3-0-3	0.0	0.0	
at Rutgers	0-1-1	0.5	0.0	-
Nebraska	1-4-5	0.0	0.0	-
Illinois	1-0-1	0.0	0.0	-
at Northwestern	2-1-3	0.5	0.0	PBU
at lowa				
Indiana				
Totals	12-11-23	1.0	0.0	PBU

Career Totals			Career Totals (Purdue)					Career Totals						
Year	U-A-T	TFL	Sacks	Misc	Year	U-A-T	TFL	Sacks	Misc	Year	U-A-T	TFL	Sacks	Misc
Totals	10-5-15	1.0	0.0	PBU	2017	31-19-50	3.5	1.0	2 PBU	2015	4-6-10	0.0	0.0	PBU
										2016	21-15-36	6.0	2.5	FR
										2017	12-11-23	1.0	0.0	PBU
										Totals	37-32-69	7.0	2.5	2 PBU, FR

Career Highs	Career Highs (Purdue)	Career Highs
Total Tackles 6vs. Louisville, 2017	Total Tackles 12 vs. Minnesota, 2017	Total Tackles
Solo Tackles 4 vs. Louisville, 2017	Solo Tackles	Solo Tackles55vs. lowa, 2016
Tackles for Loss 1.0 vs. Minnesota, 2017	Tackles for Loss 1.0 Twice	Tackles for Loss
Sacks	Sacks	Sacks vs. Nevada, 2016
PBUsvs. Minnesota, 2017	PBUsvs. Louisville, 2017	PBUs Twice

GAME NOTES - VS. IOWA



#8 Josh Okonye Graduate Cornerback



Opponent	U-A-T	TFL	Sacks	Misc.
Louisville	5-4-9	1.0	0.0	PBU
Ohio	2-2-4	0.0	0.0	PBU
at Missouri	2-2-4	0.0	0.0	PBU
Michigan	7-1-8	0.0	0.0	PBU
Minnesota	1-0-1	0.0	0.0	PBU
at Wisconsin	5-2-7	0.0	0.0	-
at Rutgers	4-1-5	2.5	1.0	-
Nebraska	3-1-4	0.0	0.0	PBU
Illinois	2-2-4	0.0	0.0	2 PBU
at Northwestern	1-0-1	0.0	0.0	-
at Iowa				
Indiana				
Totals	32-15-47	3.5	1.0	8 PBU



at Rutgers

at Northwestern

Nebraska

Illinois

at lowa Indiana

Totals

0-1-1

1-0-1

2-0-2

13-1-14 4.5

0-0-0

2017 GAME-BY-GAME STATS								
Opponent	U-A-T	TFL	Sacks	Misc.				
Louisville	0-0-0	0.0	0.0	-				
Ohio	1-0-1	0.0	0.0	-				
at Missouri	0-0-0	0.0	0.0	-				
Michigan	3-0-3	0.0	0.0	FF				
Minnesota	3-0-3	0.0	0.0	-				
at Wisconsin	3-0-3	3.0	0.0	FF, FR				

0.5

0.0

1.0

0.0

0.0

0.0

1.0

0.0

1.0

-

-

2 FF, FR



#13 Gelen Robinson Senior **Defensive Tackle**

2017 GAME-BY-GAME STATS

Opponent	U-A-T	TFL	Sacks	Misc.
Louisville	2-3-5	0.0	0.0	-
Ohio	1-1-2	0.0	0.0	FR, PBU
at Missouri	1-0-1	0.0	0.0	-
Michigan	5-1-6	3.0	0.0	-
Minnesota	1-3-4	0.0	0.0	-
at Wisconsin	1-2-3	0.0	0.0	-
at Rutgers	1-2-3	0.0	0.0	-
Nebraska	7-2-9	5.5	2.0	FF
Illinois	0-0-0	0.0	0.0	PBU
at Northwestern	4-0-4	1.0	0.0	-
at lowa				
Indiana				
Totals	23-14-37	9.5	2.0	FR, 2 PBU

Career Totals (Purdue)			Career Totals					Career Totals						
Year	U-A-T	TFL	Sacks	Misc	Year	U-A-T	TFL	Sacks	Misc	Year	U-A-T	TFL	Sacks	Misc
2016	32-15-47	3.5	1.0	8 PBU	2016	8-3-11	3.0	1.0	-	2014	14-6-20	4.0	2.0	-
					2017	13-1-14	4.5	1.0	2 FF, FR	2015	17-15-32	9.0	1.5	FF
					Totals	21-4-25	7.5	2.0	2 FF, FR	2016	36-25-61	8.0	5.0	INT, FF
									-	2017	23-14-37	95	2.0	FR 2 PRU FF

Totals 3 FF, FR, INT, 90-60-150 30.5 10.5 2 PBU

Career Highs (Purdue)	Career Highs	Career Highs		
Total Tackles 9 vs. Louisville, 2017	Total Tackles66 Total Tacklesat Nebraska, 2016	Total Tackles 9 vs. Nebraska, 2017		
Solo Tackles	Solo Tackles55 Average Solo Tackles	Solo Tackles		
Tackles for Loss 2.5at Rutgers, 2017	Tackles for Loss 3.0	Tackles for Loss 5.5 vs. Nebraska, 2017		
Sacksat Rutgers, 2017	Sacks Twice	Sacksvs. Nebraska, 2017		
PBUsvs. Illinois, 2017	PBUs	PBUsvs. Ohio, 2017		

GAME NOTES - VS. IOWA



#21 Markus Bailey Sophomore Linebacker



#27 Navon Mosley Sophomore Safety



#36 Danny Ezechukwu 5th-Year **Defensive End**

2017 GAME-BY-GAME STATS

Opponent	U-A-T	TFL	Sacks	Misc.
Louisville	3-1-4	0.0	0.0	FR, PBU
Ohio	4-2-6	2.0	1.0	FR
at Missouri	1-0-1	1.0	0.0	-
Michigan	3-1-4	1.0	1.0	FR
Minnesota	3-0-3	0.0	0.0	FF
at Wisconsin	2-2-4	0.0	0.0	INT
at Rutgers	0-0-0	0.0	0.0	-
Nebraska	2-1-3	0.0	0.0	-
Illinois	3-1-4	2.0	2.0	-
at Northwestern	2-0-2	0.0	0.0	-
at lowa				
Indiana				
Totals	23-8-31	6.0	4.0	3 FR, PBU, FF, INT

2017	GAME-BY-GAME STATS	
2017	GAME DI GAME SIAIS	

Opponent	U-A-T	TFL	Sacks	Misc.
Louisville	1-3-4	0.0	0.0	FR
Ohio	6-1-7	0.0	0.0	FF
at Missouri	2-2-4	0.0	0.0	INT
Michigan	6-3-9	2.0	2.0	-
Minnesota	6-1-7	0.0	0.0	-
at Wisconsin	10-0-10	2.0	1.0	-
at Rutgers	4-4-8	0.5	0.0	-
Nebraska	3-2-5	1.0	1.0	PBU
Illinois	3-1-4	1.5	1.0	-
at Northwestern	3-2-5	0.5	0.0	PBU
at Iowa				
Indiana				
Totals	44-19-63	7.5	5.0	FF, FR, INT, 2 PBU
				∠ rdu

Opponent	U-A-T	TFL	Sacks	Misc.
Louisville	6-1-7	0.0	0.0	-
Ohio	1-1-2	0.0	0.0	-
at Missouri	1-2-3	0.0	0.0	-
Michigan	3-1-4	0.0	0.0	INT
Minnesota	3-2-5	0.5	0.0	2 PBU, FR
at Wisconsin	4-1-5	0.0	0.0	-
at Rutgers	2-3-5	0.0	0.0	-
Nebraska	2-1-3	0.0	0.0	-
Illinois	2-1-3	0.0	0.0	-
at Northwestern	6-5-11	0.5	0.0	PBU
at lowa				
Indiana				
Totals	30-18-48	1.0	0.0	INT, FR
				3 PBU

		otals		Career Totals						Career Totals					
Year	U-A-T	TFL	Sack	s Misc	Year	U-A-T	TFL	Sacks	Misc	Year	U-A-T	TFL	Sacks	<u>Misc</u>	
2015	9-3-12	0.0	0.0	PBU	2016	35-14-49	0.0	0.0	PBU	2014	27-16-43	3.0	1.5	PBU, INT, FF	
2016	61-36-97	6.0	0.0	4 INT, 2 PBU	<u>2017</u>	30-18-48	1.0	0.0	<u>3 PBU, INT, FR</u>	2015	40-39-79	2.0	1.0	FR, TD, FF, 2 PBU, INT	
2017	44-19-63	7.5	5.0	FF, FR, INT, 2 PBU	Totals	65-32-97	1.0	0.0	4 PBU, INT, FR	2016	30-22-52	1.5	0.0	-	
Totals	114-58-172	13.5	5.0	5 INT, 5 PBU, FF, FR						<u>2017</u>	23-8-31	6.0	4.0	<u>3 FR, PBU, FF, INT</u>	
										Totals	120-85-205	12.5	6.5 4	4 FR, TD, 3 FF, 3 INT,	

4 PBU

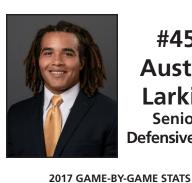
Career Highs	Career Highs	Career Highs
Total TacklesTwice	Total Tackles13at Illinois, 2016	Total Tackles 12 at Nebraska, 2014
Solo Tackles 10 at Wisconsin, 2017	Solo Tackles	Solo Tackles
Tackles for Loss	Tackles for Loss 0.5 Twice	Tackles for Loss 2.0 Twice
Sacks 2.0 vs. Michigan, 2017	Sacks	Sacksvs. Illinois, 2017
PBUsMultiple times	PBUsvs. Minnesota, 2017	PBUs Multiple times

GAME NOTES - VS. IOWA



Opponent Louisville Ohio

#41 Jacob Thieneman Junior Safety



#45 Austin Larkin Senior **Defensive End**



#55 Derrick **Barnes** Freshman Linebacker

2017 GAME-BY-GAME STATS

	U-A-T	TFL	Sacks	Misc.	Opponent	U-A-T	TFL	Sacks	Misc.	Opponent	U-A-T	TFL	Sacks	Misc.
	5-2-7	0.0	0.0	FR	Louisville	1-2-3	0.0	0.0	-	Louisville	DNP			
	4-4-8	0.0	0.0	-	Ohio	2-0-2	0.0	0.0	FF	Ohio	1-0-1	0.0	0.0	-
	4-1-5	1.0	0.0	-	at Missouri	1-0-1	0.0	0.0	-	at Missouri	3-2-5	0.0	0.0	-
	3-1-4	1.0	1.0	-	Michigan	0-0-0	0.0	0.0	-	Michigan	2-1-3	0.0	0.0	-
	2-2-4	0.0	0.0	-	Minnesota	0-0-0	0.0	0.0	-	Minnesota	0-0-0	0.0	0.0	-
	4-1-5	1.0	0.0	-	at Wisconsin	1-0-1	0.0	0.0	-	at Wisconsin	0-0-0	0.0	0.0	-
	2-4-6	0.5	0.0	PBU	at Rutgers	1-0-1	0.0	0.0	-	at Rutgers	2-1-3	0.5	0.0	-
	1-6-7	0.0	0.0	-	Nebraska	1-1-2	0.0	0.0	-	Nebraska	1-1-2	0.0	0.0	-
	4-0-4	1.0	1.0	INT	Illinois	0-0-0	0.0	0.0	-	Illinois	1-0-1	0.0	0.0	FF
l	6-2-8	0.0	0.0	-	at Northwestern at Iowa Indiana	3-3-6	1.0	0.0	-	at Northwestern at Iowa Indiana	0-0-0	0.0	0.0	-
	35-23-58	4.5	2.0 FR, I	PBU, INT	Totals	10-6-16	1.0	0.0	FF	Totals	10-5-15	0.5	0.0	-

Career Totals						Career Totals					Career Totals					
Year	U-A-T	TFL	Sacks	s Misc	Year	U-A-T	TFL	Sacks	Misc	Year	U-A-T	TFL	Sacks	Misc		
2016	12-4-16	1.0	0.0	INT, PBU	2016	10-8-18	3.5	2.5	-	2017	10-5-15	0.5	0.0	FF		
<u>2017</u>	35-23-58	4.5	2.0	FR, PBU, INT	2017	10-6-16	1.0	0.0	FF							
Totals	47-27-74	5.5	2.0	2 INT, 2 PBU, FR	Totals	20-14-34	4.5	2.5	FF							

Career Highs	Career Highs	Career Highs
Total Tackles	Total Tackles 6at Northwestern, 2017	Total Tackles 5 at Missouri, 2017 Solo Tackles
Tackles for Loss 1.0 Multiple times Sacks 1.0 vs. Michigan, 2017 PBUs Twice	Tackles for Loss 1.0 Multiple times	

2017 GAME-BY-GAME STATS

Unio	4-4-8	0.0	0.0	-
at Missouri	4-1-5	1.0	0.0	-
Michigan	3-1-4	1.0	1.0	-
Minnesota	2-2-4	0.0	0.0	-
at Wisconsin	4-1-5	1.0	0.0	-
at Rutgers	2-4-6	0.5	0.0	PBU
Nebraska	1-6-7	0.0	0.0	-
Illinois	4-0-4	1.0	1.0	INT
at Northwestern	6-2-8	0.0	0.0	-
at lowa				
Indiana				
Totals	35-23-58	4.5	2.0 FR, PB	J, INT



GAME NOTES - VS. IOWA

Schedule/Game Results

Date	Opponent	Score	Overall	Conference	Time	Attend
Sept. 2	vs. #16 Louisville	28-35	0-1	0-0	3:50	37,394
Sept. 8	Ohio	44-21	1-1	0-0	3:05	45,633
Sept. 19	at Missouri	35-3	2-1	0-0	3:11	53,262
Sept. 23	#8 Michigan *	10-28	2-2	0-1	3:28	60,042
Oct. 7	Minnesota *	31-17	3-2	1-1	4:55	42,085
Oct. 14	at #7 Wisconsin *	9-17	3-3	1-2	3:07	78,580
Oct. 21	at Rutgers *	12-14	3-4	1-3	3:17	38,278
Oct. 28	Nebraska *	24-25	3-5	1-4	3:26	41,411
Nov. 4	Illinois *	29-10	4-5	2-4	3:17	46,027
Nov. 11	#25 Northwestern *	13-23	4-6	2-5	3:24	33,765
Nov. 18	at lowa *					

Nov. 25 Indiana *

* indicates conference game.

Team Statistics

	leam Statistics	
TEAM STATISTICS	PUR	<u>OPP</u>
SCORING Points Per Game	235 23.5	193
Points Off Turnovers	23.5 44	19.3 23
FIRST DOWNS	213	194
	84	72
Rushing Passing	112	103
Penalty	17	103
RUSHING YARDAGE	1474	1394
Yards gained rushing	1684	1629
Yards lost rushing	210	235
Rushing Attempts	335	376
Average Per Rush	4.4	3.7
Average Per Game	147.4	139.4
TDs Rushing	9	9
PASSING YARDAGE	2464	2302
Comp-Att-Int	221-371-10	183-318-7
Average Per Pass	6.6	7.2
Average Per Catch	11.1	12.6
Average Per Game	246.4	230.2
TDs Passing	18	12
TOTAL OFFENSE	3938	3696
Total Plays	706	694
Average Per Play	5.6	5.3
Average Per Game	393.8	369.6
KICK RETURNS: #-Yards	28-466	16-357
PUNT RETURNS: #-Yards	17-55	8-103
INT RETURNS: #-Yards	7-219	10-85
KICK RETURN AVERAGE	16.6	22.3
PUNT RETURN AVERAGE	3.2	12.9
INT RETURN AVERAGE	31.3	8.5
FUMBLES-LOST	13-5	12-9
PENALTIES-Yards	63-561	71-591
Average Per Game	56.1	59.1
PUNTS-Yards	53-2196	62-2495
Average Per Punt	41.4	40.2
Net punt average	38.7	38.1
KICKOFFS-Yards	48-2953	45-2750
Average Per Kick	61.5	61.1
Net kick average	37.9	41.9
TIME OF POSSESSION/Game	28:44	31:16
3RD-DOWN Conversions	44/138	54/153
3rd-Down Pct	32%	35%
4TH-DOWN Conversions	11/19	9/17
4th-Down Pct	58%	53%
SACKS BY-Yards	16-119	25-160
MISC YARDS	0	7
TOUCHDOWNS SCORED	28	22
FIELD GOALS-ATTEMPTS	14-20	14-14
ON-SIDE KICKS	0-2	0-0
RED-ZONE SCORES	(33-37) 89%	(28-35) 80%
RED-ZONE TOUCHDOWNS	(21-37) 57%	(15-35) 43%
PAT-ATTEMPTS	(23-24) 96%	(19-19) 100%
ATTENDANCE	235198	203885
Games/Avg Per Game	5/47040	4/50971
Neutral Site Games		1/42647
	Score by Quarters	
1st	2nd 3rd 4th	Total
Purdue 47	81 47 60	235
Opponents 52	43 48 50	193

		Indi	vidua	al Sta	atistic	S			
RUSHING	GP	Att	Gain	Loss	Net	Avg	TD	Lng	Avg/G
D.J. Knox	10	70	412	3	409	5.8	1	41	40.9
Tario Fuller	3	43	269	8	261	6.1	2	39	87.0
Richie Worship	10	53	263	6	257	4.8	3	26	25.7
Markell Jones	7	47	194	5	189	4.0	1	14	27.0
Jared Sparks	10	21	119	3	116	5.5	0	18	11.6
David Blough	9	42	186	83	103	2.5	2	21	11.4
B. Lankford-Johnson	4 9	21 5	88 4E	5 0	83	4.0	0 0	15 16	20.8
Terry Wright Gregory Phillips	9 10	2	45 26	0	45 26	9.0 13.0	0	21	5.0 2.6
Joe Schopper	10	1	13	0	13	13.0	0	13	2.0
Jackson Anthrop	10	6	12	6	6	1.0	0	4	0.6
Team	2	4	0	6	-6	-1.5	0	0	-3.0
Elijah Sindelar	9	20	57	85	-28	-1.4	0	21	-3.1
Total	10	335	1684	210	1474	4.4	9	41	147.4
Opponents	10	376	1629	235	1394	3.7	9	74	139.4
PASSING	G	Effic		Att-Int	Pct	Yds	TD o	Lng	Avg/G
Elijah Sindelar	9	116.74	117-21		55.7	1315	9	54	146.1
David Blough	9	137.80	102-15	o/-4	65.0	1103	9	62	122.6
Team	2	0.00	0-2-0		0.0	0	0	0	0.0
Joe Schopper	10	284.80	1-1-0		100.0	22 24	0 0	22 24	2.2 2.4
Jackson Anthrop Total	10	301.60 125.98	1-1-0	71 10	100.0 59.6	24 2464	18	24 62	2.4 246.4
Opponents	10 10	125.98	221-37 183-31		59.0 57.5	2464	18	62 46	246.4
орронентз	10	120.41	102-2	10-7	57.5	2302	12	40	230.2
RECEIVING	G	No.	Yds	Avg	TD	Long	Avg/G		
Jackson Anthrop	10	37	353	9.5	5	35	35.3		
Gregory Phillips	10	28	268	9.6	0	29	26.8		
Anthony Mahoungou	10	25	347	13.9	3	39	34.7		
Terry Wright	9	25	248	9.9	0	36	27.6		
Brycen Hopkins	10	20	303	15.1	3	38	30.3		
Jared Sparks	10	18	212	11.8	0	34	21.2		
Cole Herdman	9	16	284	17.8	3	62	31.6		
Richie Worship Markell Jones	10 7	10 10	73 47	7.3 4.7	2 0	17 13	7.3 6.7		
D.J. Knox	, 10	9	47	4.7 11.1	1	22	10.0		
Jarrett Burgess	4	8	108	13.5	1	36	27.0		
Tario Fuller	3	5	37	7.4	0	25	12.3		
Isaac Zico	9	4	20	5.0	0 0	9	2.2		
B. Lankford-Johnson	4	3	11	3.7	0	6	2.8		
David Blough	9	1	24	24.0	0	24	2.7		
Ben Makowski	8	1	22	22.0	0	22	2.8		
Corey Holmes	4	1	7	7.0	0	7	1.8		
Total	10	221	2464	11.1	18	62	246.4		
Opponents	10	183	2302	12.6	12	46	230.2		
PUNT RETURNS	No.	Yds	Avg	TD	Long				
Jackson Anthrop	16	23	1.4	0	7				
Garrett Hudson	1	14	14.0	Ő	0				
Race Johnson	0	18	0.0	0	18				
Total	17	55	3.2	0	18				
Opponents	8	103	12.9	0	39				
	ы.	V-I-	A	TD	1				
KICK RETURNS	<u>No.</u>	Yds	Avg 18.0	<u>TD</u>	Long				
D.J. Knox KeyRon Catlett	16 5	288 62	18.0 12.4	0 0	44 21				
Richie Worship	3	63	21.0	0	21				
Markell Jones	2	29	14.5	0	18				
Garrett Hudson	1	4	4.0	0	4				
Jackson Anthrop	1	20	20.0	0	20				
Total	28	466	16.6	0	44				
Opponents	16	357	22.3	0	43				
INTERCEPTIONS		No.	Yds	Avg	TD	Long			
Da'Wan Hunte		1	42	42.0	0	42			
Kamal Hardy		1	34	34.0	0	34			
Markus Bailey		1	22	22.0	0	22			
Ja'Whaun Bentley		1	76	76.0	1	76			
Navon Mosley		1	7	7.0	0	7			
Jacob Thieneman		1	0	0.0	0	0			
Danny Ezechukwu		1	38	38.0	0	38			
Total Opponents		7	219	31.3 ° E	1	76 61			
		10	85	8.5	1	61			



GAME NOTES - VS. IOWA

Individual Statistics No. Yds Avg TD Long

FUMBLE RETURNS

Markus Bailey		1	19	19.0	0	19			
Danny Ezechukwu		1	32	32.0	0	32			
Total		2	51	25.5	0	32			
Opponents		0	0	0.0	0	0			
				PA	Ts				
SCORING	TD	FGs	Kick	Rush	Rcv	Pass	DXP	Saf	Points
Spencer Evans	0	7-10	12-13	0-0	0	0-0	0	0	33
J.D. Dellinger	0	7-10	11-11	0-0	0	0-0	0	0	32
Richie Worship	5	0-0	0-0	0-0	0	0-0	0	0	30
Jackson Anthrop	5	0-0	0-0	0-0	0	0-0	0	0	30
Brycen Hopkins	3	0-0	0-0	0-0	0	0-0	0	0	18
Anthony Mahoungou	3	0-0	0-0	0-0	0	0-0	0	0	18
Cole Herdman	3	0-0	0-0	0-0	0	0-0	0	0	18
D.J. Knox	2	0-0	0-0	0-0	0	0-0	0	0	12
Tario Fuller	2	0-0	0-0	0-0	0	0-0	0	0	12
David Blough	2	0-0	0-0	0-0	0	0-1	0	0	12
Ja'Whaun Bentley	1	0-0	0-0	0-0	0	0-0	0	0	6
Jarrett Burgess	1	0-0	0-0	0-0	0	0-0	0	0	6
Markell Jones	1	0-0	0-0	0-0	0	0-0	0	0	6
Gregory Phillips	0	0-0	0-0	0-0	1	0-0	0	0	2
Elijah Sindelar	0	0-0	0-0	0-0	0	1-2	0	0	0
Jared Sparks	0	0-0	0-0	0-1	0	0-0	0	0	0
Total	28	14-20	23-24	0-1	1	1-3	0	0	235
Opponents	22	14-14	19-19	0-1	0	0-2	0	0	193
TOTAL OFFENSE	G	Plays	Rush	Pass	Total	Avg/G			
Elijah Sindelar	9	230	-28	1315	1287	143.0			
David Blough	9	199	103	1103	1206	134.0			
D.J. Knox	10	70	409	0	409	40.9			
Tario Fuller	3	43	261	0	261	87.0			
Richie Worship	10	53	257	0	257	25.7			
Markell Jones	7	47	189	0	189	27.0			
Jared Sparks	10	21	116	0	116	11.6			
B. Lankford-Johnson	4	21	83	0	83	20.8			
Terry Wright	9	5	45	0	45	5.0			
Joe Schopper	10	2	13	22	35	3.5			
Jackson Anthrop	10	7	6	24	30	3.0			
Gregory Phillips	10	2	26	0	26	2.6			
Team	2	6	-6	0	-6	-3.0			
Total	10	706	1474	2464	3938	393.8			
Opponents	10	694	1394	2302	3696	369.6			
opponents	10	τCO	1554	2302	3030	505.0			

FIELD GOALS	FGM-FGA	Pct	01-19	20-29	30-39	40-49	50-99	Lg	Blk
J.D. Dellinger	7-10	70.0	1-1	4-4	1-1	1-3	0-1	40	1
Spencer Evans	7-10	70.0	0-0	2-2	3-3	2-4	0-1	49	0

FG SEQUENCE	Purdue	Opponents
Louisville	53	(23),(32),(30)
Ohio	(36),(22),(38)	-
Mizzou	48,47	(29)
Michigan	(29)	-
Minnesota	52,(19)	(38)
Wisconsin	(36),42,(49),(40)	(46)
Rutgers	(26),(24)	-
Nebraska	(20)	(44),(21),(37),(25)
Illinois	(26),(42),(30)	(31)
Northwestern	42	(19),(24),(36)

Numbers in (parentheses) indicate field goal was made.

PUNTING	No.	Yds	Avg	Long	TB FC 120	50+	Blkd	
Joe Schopper	53	2196	41.4	63	2 31 20	13	0	
Total	53	2196	41.4	63	2 31 20	13	0	
Opponents	62	2495	40.2	65	4 28 18	10	2	
KICKOFFS	No.	Yds	Avg	TB	OB	Retn	Net	YdLn
KICKOFFS Spencer Evans	<u>No.</u> 47	Yds 2888	Avg 61.4	TB 31	OB	Retn	Net	YdLn
						Retn	Net	YdLn
Spencer Evans		2888	61.4	31	0	Retn 357	<u>Net</u> 37.9	YdLn 27

			vidua					
ALL PURPOSE	G	Rush	Rec	PR	KOR	IR	Tot	Avg/G
D.J. Knox	10	409	100	0	288	0	797	79.7
Jackson Anthrop	10	6	353	23	20	0	402	40.2
Richie Worship	10	257	73	0	63	0	393	39.3
Anthony Mahoungou	10	0	347	0	0	0	347	34.7
Jared Sparks	10	116	212	0	0	0	328	32.8
Brycen Hopkins	10	0	303	0	0	0	303	30.3
Tario Fuller	3	261	37	0	0	0	298	99.3
Gregory Phillips	10	26	268	0	0	0	294	29.4
Terry Wright	9	45	248	0	0	0	293	32.6
Cole Herdman	9	0	284	0	0	0	284	31.6
Markell Jones	7	189	47	0	29	0	265	37.9
David Blough	9	103	24	0	0	0	127	14.1
Jarrett Burgess	4	0	108	0	0	0	108	27.0
B. Lankford-Johnson	4	83	11	0	0	0	94	23.5
Ja'Whaun Bentley	10	0	0	0	0	76	76	7.6
KeyRon Catlett	4	0	0	0	62	0	62	15.5
Da'Wan Hunte	9	0	0	0	0	42	42	4.7
Danny Ezechukwu	10	0	0	0	0	38	38	3.8
Kamal Hardy	7	0	0	0	0	34	34	4.9
Markus Bailey	10	0	0	0	0	22	22	2.2
Ben Makowski	8	0	22	0	0	0	22	2.8
Isaac Zico	9	0	20	0	0	0	20	2.2
Race Johnson	5	0	0	18	0	0	18	3.6
Garrett Hudson	10	0	0	14	4	0	18	1.8
Joe Schopper	10	13	0	0	0	0	13	1.3
Navon Mosley	10	0	0	0	0	7	7	0.7
Corey Holmes	4	0	7	0	0	0	7	1.8
Team	2	-6	0	0	0	0	-6	-3.0
Elijah Sindelar	9	-28	0	0	0	0	-28	-3.1
Total	10	1474	2464	55	466	219	4678	467.8
Opponents	10	1394	2302	103	357	85	4248	424.8



GAME NOTES - VS. IOWA

Defensive Statistics														
				-Tackles			Sacks	Pass	Def		Fumbl	esl	Blkd	
	DEFENSIVE LEADERS	GP	Solo	Ast	Total	TFL/Yds	No-Yards	Int-Yds	BrUp	QBH	Rcv-Yds	FF	Kick	Saf
4	Ja'Whaun Bentley	10-9	44	37	81	9.5-21		1-76	3			2		
21	Markus Bailey	10-10	44	19	63	7.5-48	5.0-43	1-22	2		1-19	1		
41	Jacob Thieneman	10-9	35	23	58	4.5-16	2.0-13	1-0	1		1-0			
6	T.J. McCollum	7-6	31	19	50	3.5-11	1.0-5		2					
27	Navon Mosley	10-9	30	18	48	1.0-4		1-7	3		1-0			
8	Josh Okonye	10-10	32	15	47	3.5-17	1.0-11		8					
13	Gelen Robinson	10-10	23	14	37	9.5-24	2.0-9		2		1-0	1		
36	Danny Ezechukwu	10-10	23	8	31	6.0-37	4.0-32	1-38	1		3-32	1		
16	Garrett Hudson	10-3	20	10	30	2.5-3							2	
2	Da'Wan Hunte	9-9	21	7	28	1.0-2		1-42	5					
7	Eddy Wilson	10-1	12	11	23	1.0-0			1					
45	Austin Larkin	10-9	10	6	16	1.0-6						1		
5	T.J. Jallow	6-2	10	5	15	1.0-1			1					
55	Derrick Barnes	9-2	9	5	14	0.5-1								
9	Lorenzo Neal	10-9	13	1	14	4.5-10	1.0-6				1-0	2		
3D	Kamal Hardy	7-1	11	2	13			1-34						
14	Antonio Blackmon	8-0	7	2	9				2					
11	Antoine Miles	9-0	2	7	9	1.5-2								
29	Simeon Smiley	10-0	6	2	8				1					
17	Cornel Jones	6-0	4	1	5									
24	Tim Cason	2-0	4		4				1			1		
50	Keiwan Jones	3-1	1	2	3									
10	Mike Little	8-0	1	2	3									
31	Joe Schopper	10-0	3		3									
35	Wes Cook	7-0	1	1	2									
ΤM	Team	2-0		2	2									
12	Jared Sparks	10-4	1	1	2									
98	Kai Higgins	10-0	2		2									
44	Anthony Watts	7-0	1		1									
13	Spencer Evans	10-0	1		1									
30	Tobias Larry	7-0	1		1									
11	David Blough	9-5		1	1									
75	Shane Evans	10-10	1		1									
46	Race Johnson	5-0	1		1									
38	Brennan Thieneman	8-0		1	1									
33	Jackson Anthrop	10-8	1		1									
83	Malcolm Dotson	8-0									1-0			
48	Rob Simmons	6-0												
	Total	10-0	406	222	628	58-203	16-119	7-219	33		9-51	9	2	
	Opponents	10-0	414	240	654	48.0-219	25-160	10-85	50		5-0	8	1	



GAME NOTES - VS. IOWA

2017 NUMERICAL ROSTER

				NUME	RICAL	ROSTER
No.	Name	CI.	Pos.	Ht.	Wt.	Hometown (High School/Previous College)
1	** D.J. Knox	Jr.	RB	5-7	210	Fairburn, Ga. (Creekside)
1	Dedrick Mackey	Fr.	CB	5-11	175	Miami, Fla. (Booker T. Washington)
2	*** Da'Wan Hunte	5th	CB	5-9	190	Miami, Fla. (Miami Central)
2	* Elijah Sindelar	So.	QB	6-4	230	Princeton, Ky. (Caldwell County)
3	D'J Edwards	Fr.	WR	6-1	190	West Palm Beach, Fla. (Palm Beach Lakes)
3	* Kamal Hardy	Sr.	CB	5-11	185	Miramar, Fla. (Monroe College)
4	*** Ja'Whaun Bentley	Sr.	LB	6-2	260	Glenarden, Md. (DeMatha Catholic)
5	Griffin Alstott	Fr.	QB	6-2	205	St. Petersburg, Fla. (Northside Christian School)
5	T.J. Jallow	Jr.	S	6-2	200	Olive Branch, Miss. (East Mississippi Community College)
6	Tyler Hamilton	Fr.	WR	5-9	175	Hilton Head, S.C. (Hilton Head)
6	T.J. McCollum	5th	LB	6-3	235	Birmingham, Ala. (Western Kentucky University)
7	** Eddy Wilson	Jr.	DT	6-4	295	Pontiac, Mich. (West Bloomfield)
7	Isaac Zico	Jr.	WR	6-1	190	Milledgeville, Ga. (Georgia Military College)
8 8	** Markell Jones	Jr. 5th	RB CB	5-11 6-0	200 200	Columbus, Ind. (Columbus East)
8 9	Josh Okonye * Lorenzo Neal	So.	DT	6-0 6-2	325	Sugar Land, Texas (Wake Forest University) Houston, Texas (Saint Thomas)
9	Terry Wright	зо. Jr.	WR	5-11	180	Memphis, Tenn. (Coffeyville Community College)
10	*** Gregory Phillips	Sr.	WR	6-0	200	Lithonia, Ga. (Arabia Mountain)
10	* Mike Little	So.	CB	6-0	195	Newhall, Calif. (Notre Dame)
10	** David Blough	Jr.	QB	6-1	205	Carrolton, Texas (Creekview)
11	* Antoine Miles	5th.	DE	6-2	250	Canton, Ohio (McKinely)
12	Jared Sparks	R-Fr.	QB	6-1	205	Geismar, La. (Dutchtown)
13	Spencer Evans	Jr.	К	6-1	200	Arlington, Texas (Baylor University)
13	Aidan O'Connell	Fr.	QB	6-3	190	Lincolnshire, Ill. (Stevenson)
13	*** Gelen Robinson	Sr.	DE	6-1	280	Schererville, Ind. (Lake Central)
14	* Antonio Blackmon	Jr.	СВ	6-0	195	Fort Wayne, Ind. (Bishop Dwenger)
14	Danny Carollo	R-Fr.	QB	6-1	205	Lake Forest, III. (Lake Forest)
16	*** Garrett Hudson	5th	LB	6-2	245	Tallahassee, Fla. (North Florida Christian)
17	Cornel Jones	Fr.	LB	6-2	240	Miami, Fla. (Miami Central)
17	Nick Sipe	Fr.	QB	6-4	200	Villa Park, Calif. (Villa Park)
18	KeyRon Catlett	Fr.	WR	5-10	180	Hopkinsville, Ky. (Christian County)
18	Cameron Northern	Fr.	QB	6-3	215	Jeffersonville, Ind. (Jeffersonville)
19	Aaron Banks	Jr.	QB	6-4	200	Indianapolis, Ind. (Brebeuf)
20	Benaiah Franklin	R-Fr.	WR	6-1	195	Marietta, Ga. (Wheeler)
20	Kenneth Major	Fr.	CB	6-0	190	Hopkinsville, Ky. (Christian County)
21	** Markus Bailey	So.	LB	6-1	235	Columbus, Ohio (Hilliard Davidson)
21 22	** Anthony Mahoungou Sawyer Dawson	Sr. So.	WR LB	6-3 6-1	210 235	Paris, France (West Hills College) Lakeland, Fla. (Plant City)
22	* Josh Hayes	So.	CB	6-0	185	Indianapolis, Ind. (Pike)
23	** Tim Cason	зо. Jr.	CB	6-0	185	Clarkston, Mich. (Clarkston)
24	* Tario Fuller	So.	RB	6-0	190	Sugar Hill, Ga. (Lanier)
25	Brandon Shuman	So.	CB	5-11	170	Miami, Fla. (Gulliver Prep)
26	Carter McGinnis	Fr.	RB	6-0	205	Noblesville, Ind. (Guerin Catholic)
26	* C.J. Parker	Sr.	S	6-1	205	Menifee, Calif. (Mount San Jacinto College)
27	* Navon Mosley	So.	S	6-0	190	West Bloomfield, Mich. (West Bloomfield)
28	Jacob Abrams	Fr.	CB	6-2	195	Carmel, Ind. (Carmel)
29	Simeon Smiley	R-Fr.	CB	6-0	205	Pensacola, Fla. (Pensacola Catholic)
30	Tobias Larry	Fr.	LB	6-1	210	Lakeland, Fla. (Kathleen)
31	Robert McWilliams III	Fr.	DE	6-4	210	South Miami, Fla. (Coral Gables)
31	** Joe Schopper	Jr.	Р	6-0	210	Indianapolis, Ind. (Cathedral)
32	* Jack Wegher	So.	RB	5-10	205	Sioux City, S.D. (IMG Academy)
33	Jackson Anthrop	R-Fr.	WR	5-11	185	West Lafayette, Ind. (Central Catholic)
34	Jonah Williams	Fr.	LB	6-3	235	West Lafayette, Ind. (West Lafayette)
34	* Richie Worship	So.	RB	6-0	260	Cleveland, Ohio (Valley Forge)
35 36	Wes Cook *** Danny Ezechukwu	Sr. 5th	S	5-10 6-2	190 250	Westminster, Md. (East Carolina) Lithonia, Ga. (Arabian Mountain)
37	* Brian Lankford-Johnson	So.	LB RB	6-0	190	St. Paul, Minn. (Palm Bay (Fla.))
38	Zac Collins	50. Fr.	K	6-1	190	Louisville, Ky. (Saint Xavier)
38	Brennan Thieneman	R-Fr.	S	6-1	200	Noblesville, Ind. (Guerin Catholic)
39	Zach Randall	Fr.	LB	6-0	210	Fishers, Ind. (Hamilton Southeastern)
40	Ronnie Hill	So.	S	6-0	200	Indianapolis, Ind. (Cathedral)
40	Alexander Horvath	Fr.	RB	6-3	220	Mishawaka, Ind. (Marian)
41	* Jacob Thieneman	Jr.	S	6-1	210	Noblesville, Ind. (Guerin Catholic)
42	Brian Bravo	Jr.	К	6-2	195	North Aurora, III. (Joliet Catholic)
42	David Day	So.	СВ	5-9	185	Indianapolis, Ind. (North Central)
43	Andy Chelf	So.	S	6-0	190	Southlake, Texas (Southlake Carroll)
43	Myles Homan	So.	К	6-1	220	Cincinnati, Ohio (St. Xavier)
44	Anthony Watts	R-Fr.	DT	6-4	295	Houston, Texas (Jack Yates)
45	* Lane Beeler	Jr.	RB	5-10	230	West Point, Ind. (McCutcheon)
45	* Austin Larkin	5th	DE	6-3	255	University City, Mo. (City College of San Francisco)
46	** Race Johnson	5th	СВ	5-11	185	Carmel, Ind. (Carmel)



GAME NOTES -	VS. IOWA
---------------------	----------

No.	Name	Cl.	Pos.	Ht.	Wt.	Hometown (High School/Previous College)
47	** Ben Makowski	Jr.	LS	6-2	250	Osceola, Ind. (Penn)
48	Ryan Sadkowski	Jr.	LS	5-11	225	Glen Ellyn, Ill. (Glenbard South)
48	Rob Simmons	Jr.	LB	6-5	230	Philadelphia, Pa. (Valley Forge Military Academy)
49	Dennis Johnson	Fr.	S	6-3	180	Fort Wayne, Ind. (Fort Wayne South)
50	* Keiwan Jones	Jr.	DT	6-2	280	Ocala, Fla. (Dunnellon)
50	* Bearooz Yacoobi	Jr.	OL	6-5	300	Dearborn, Mich. (Dearborn)
51	Bryce Brown	R-Fr.	OL	6-1	280	Evansville, Ind. (Evansville North)
52	Tanner Hawthorne	R-Fr.	OT	6-6	290	Glendale, Ariz. (Centennial)
53	** Kirk Barron	Jr.	С	6-2	305	Mishawaka, Ind. (Marian)
55	Derrick Barnes	Fr.	LB	6-1	250	Covington, Ky. (Holy Cross)
55	* Michael Mendez	So.	OL	6-4	295	Los Fresnos, Texas (Los Fresnos)
56	Viktor Beach	Fr.	OL	6-4	310	Fort Meyers, Fla. (Bishop Verot)
57	Semisi Fakasiieiki	R-Fr.	DE	6-3	255	Compton, Calif. (Dominguez)
58	Ryan Flaherty	R-Fr.	OL	6-3	280	New Carlisle, Ind. (New Prairie)
60	* Eric Swingler	Jr.	OL	6-6	305	Munster, Ind. (Munster)
64	Eric Ferguson	R-Fr.	OL	6-1	295	Noblesville, Ind. (Noblesville)
65	Marc Roland	Fr.	OL	6-3	275	Indianapolis, Ind. (Roncalli)
66	* Alex Criddle	So.	DT	6-3	310	Broken Arrow, Okla. (Thomas Edison Academy)
68	* Peyton Truitt	So.	OL	6-5	285	West Lafayette, Ind. (West Lafayette)
70	David Steinmetz	5th	OL	6-8	310	Grafton, Mass. (University of Rhode Island)
71	Sam Loebig	R-Fr.	OL	6-3	315	Bethesda, Md. (Bethesda-Chevy Chase)
72	Jalen Jackson	Fr.	OL	6-2	265	Powder Springs, Ga. (McEachern)
73	Ethan Smart	Jr.	OL	6-6	310	Southaven, Miss. (Northeast Mississippi Community College)
74	Graham Keller	Fr.	OL	6-4	270	Noblesville, Ind. (Guerin Catholic)
75	Shane Evans	Jr.	OL	6-4	310	Crystal Lake, Ill. (Northern Illinois University)
76	Mark Stickford	Fr.	OL	6-5	265	Carmel, Ind. (Carmel)
77	DJ Washington	Fr.	OL	6-4	285	Louisville, Ky. (Ballard)
78	Grant Hermanns	R-Fr.	OL	6-7	295	Albuquerque, N.M. (Rio Rancho)
79	* Matt McCann	So.	OL	6-6	315	Fishers, Ind. (Bishop Chatard)
80	** Jarrett Burgess	Jr.	WR	6-3	220	Miami, Fla. (Florida Christian)
81	Darius Pittman	Fr.	TE	6-3	250	Gulfport, Miss. (Saint Stanislaus)
82	Wade Buckman	R-Fr.	TE	6-6	235	Holland, Mich. (Holland)
83	* Malcolm Dotson	So.	WR	6-2	200	Indianapolis, Ind. (Cathedral)
84	Jess Trussell	So.	TE	6-6	245	Arlington, Texas (James Martin)
85	* J.D. Dellinger	So.	K	6-2	195	Charlotte, N.C. (Charlotte County Day)
86	Noah Ellison	50. Fr.	WR	6-1	195	Louisville, Ky. (Trinity)
80 87	Ryan James	Fr.	WR	6-4	200	Chicago, Ill. (De La Salle)
88	** Cole Herdman	Jr.	TE	6-4	200	Leesburg, Va. (Flint Hill)
89	* Brycen Hopkins	So.	TE	6-5	240	Nashville, Tenn. (Ensworth)
89 91	, .	50. So.	DE	6-5		
	Chazmyn Turner Giovanni Reviere				260	Mooresville, N.C. (Mooresville)
92		Fr.	DE	6-5	260	Chattanooga, Tenn. (McCallie School)
94	Allen Daniels	Fr.	DT	6-2	305	Dacula, Ga. (Dacula)
96	Ray Ellis	Jr.	DT	6-4	305	San Jose, Calif. (City College of San Francisco)
96	Jake Herr	So.	Р	6-5	230	Carmel, Ind. (Carmel)
97	Brooks Royal	Fr.	LS	6-2	170	Fitzgerald, Ga. (Fitzgerald)
97	Mike Zeigler	So.	DE	6-4	260	Springfield, Ill. (Southern Illinois University)
98	Kai Higgins	So.	DE	6-4	240	Pomona, Calif. (Chaffey College)
	* denotes letters earned.	Cl. denot	es athletic eli	gibility in the f	all.	

Head Coach: Jeff Brohm

Assistant Coaches: Brian Brohm (Co-Offensive Coordinator/Quarterbacks), Nick Holt (Co-Defensive Coordinator/Linebackers), Tony Levine (Co-Offensive Coordinator/ Special Teams Coordinator/Tight Ends), Anthony Poindexter (Co-Defensive Coordinator/Secondary), JaMarcus Shephard (Passing Game Coordinator/Wide Receivers), Chris Barclay (Running Backs), Derrick Jackson (Cornerbacks), Reggie Johnson (Defensive Line), Dale Williams (Offensive Line)

Quality Control: Dan Rowe (Defensive Quality Control), Ryan Wallace (Special Teams/Offensive Quality Control),

Kevin Wolthausen (Special Teams/Defensive Quality Control)

Strength & Conditioning Staff: Justin Lovett (Director of Football Strength & Conditioning), Domenic Reno (Senior Associate Director), Dennis Love (Associate Director), Jeff Eaton (Assistant Director), Chris Giacchino (Assistant Director)

Graduate Assistants: JMichael Jonard, Joe Montag, Sean Robinson, Justin Sinz

Executive Director of Administration and Operations/Chief of Staff: Greg Brohm

Director of Internal Relations: Robert Sampson

Director of Player Personnel: Don Dunn

Director of Player Development: Sean Pugh