@HawkeyeFootball Game Notes



9/10	North Texas	2:30 p.m./ESPN2
9/23	Penn State*	TBD
9/30	at Michigan State*	TBD
10/7	Illinois (HC)*	11:01 a.m.
10/14	Open	
10/21	at Northwestern*	TBD
10/28	Minnesota (FW)*	TBD
11/4	Ohio State*	TBD
11/11	at Wisconsin*	TBD
11/18	Purdue*	TBD
11/24	at Nebraska*	3 p.m./FS1

* -- Big Ten Conference Game WYOMING RESULTS/SCHEDULE

0-0, 0-0 MWC

9/2	at lowa	11:01 a.m/BTN		
9/9	Gardner-Webb	3 p.m.		
9/16	Oregon	6 p.m.		
9/23	Hawai'i*	TBA		
9/30	Texas State	3 p.m.		
10/7	Open			
10/14	at Utah State*	3:30 p.m.		
10/21	at Boise State*	TBA		
10/28	New Mexico*	TBA		
11/4	Colorado State*	6 p.m.		
11/11	at Air Force*	TA		
11/18	Fresno State*	1 p.m.		
11/25	at San Jose State*	TBA		
* Mo	* Moutain West Conference Game			

Moutain West Conference Game

2017 BIG TEN COACHES TELECONFERENCE

The Big Ten coaches teleconferences are held each Tuesday beginning Aug. 29, with the final weekly call scheduled for Nov. 21. Media wishing to participate in the teleconference can contact the Big Ten Office at 847-696-1010 to obtain the call-in information. All times listed below are central time:

11:00	Chris Ash, Rutgers
11:08	Jim Harbaugh, Michigan
11:16	Paul Chryst, Wisconsin
11:24	Mike Riley, Nebraska
11:32	Mark Dantonio, Michigan State
11:40	Kirk Ferentz, Iowa
11:48	P.J. Fleck, Minnesota
11:56	Pat Fitzgerald, Northwestern
12:04	Lovie Smith, Illinois
12:12	DJ Durkin, Maryland
12:20	Jeff Brohm, Purdue
12:28	James Franklin, Penn State
12:36	Urban Meyer, Ohio State
12:44	Tom Allen, Indiana

Overall Record: 147-113 (21 yrs) Record at Iowa: 135-92(18 yrs)



WYOMING COWBOYS **Record:** 0-0 Ranking: NR Ranking: NR Head Coach: Craig Bohl Alma Mater: Nebraska Overall Record: 118-56 (14 yrs) Record at Wyoming: 14-24 (3 yrs)



Twitter: @ThelowaHawkeyes / @IowaFBLive Satellite Radio: Sirius Channel 119; XM Channel 196



TV: BTN

Senior LB Josey Jewell is a preseason first team All-American by the Associated Press; he's on the Big Ten Conference Preseason Players to Watch List, and is named on five national award watch lists: Lott Impact, Bednarik, Butkus, Nagurski, and Wuerffel.



RB Akrum Wadley, who rushed for 1,081 yards in 2016, could become the fourth Hawkeye in program history to produce back-to-back 1,000-yard rushing seasons, and the first since Fred Russell went back-to-back in 2002 (1,355) and 2003 (1,264).



Iowa's quarterbacks have a combined 13 career pass attempts, and its receiving corps has only one player (Matt VandeBerg) with a career reception as a Hawkeye.



Since Ferentz's first season in 1999, Iowa has had more AP top-10 finishes than Miami, Nebraska, Notre Dame, Penn State, and Tennessee.



Kinnick Stadium's playing surface is new in 2017, and for the first time in the field's 89-year history, a Tigerhawk is featured at midfield.



Ferentz teams have finished in the Associated Press top-10 on five occasions, and in four of those seasons the Hawkeyes were led by a first-year starter -- Banks in 2002, Nathan Chandler in 2003, Drew Tate in 2004, and C.J. Beathard in 2015.



Iowa's offensive line has a combined 117 starts.



Iowa is 15-3 in season openers since 1999 and 15-1 since 2001. The Hawkeyes average 35.9 ppg in the 14 wins, and 11.3 ppg in the three losses.





OB

RB

4 NATHAN STANLEY | SO | 6-5 | 235 Menomonie, Wisconsin (Menomonie) • 0 career starts/7 career games played

- 1 of 10 true freshman to play in 2016
- 5-of-9 career passing, 62 yards
- 1st true freshman QB to play since Drew Tate in '03 • 0 career rushing attempts

8 TYLER WIEGERS | JR | 6-4 | 225 Lake Orion, Michigan (Detroit County Day) • 0 career starts/4 career games played

- 3-of-4 career passing, 32 vards
 - Last pass attempt was Oct. 17, 2015 at NW
 - Redshirted in 2014
 - · Biomedical engineering major

25 AKRUM WADLEY | SR | 5-11 | 195 Newark, N.J. (Weequahic) • 4 career starts/30 career games played Maxwell/Doak Walker Award Watch Lists • Career and team-high 1,081 rushing yards in '16 • Returning leader in rec. (36) and rec. vds (315)

• Ranks 18th in career rushing yards (284-1,763)



- Webster City, Iowa (Webster City) • 22 career starts/27 career games played
- Joined team as a walk-on in 2013
- Put on scholarship prior to 2014
- 2017 Leadership Group
- · Environmental science major

64 KEEGAN RENDER | JR | 6-4 | 310

Indianala, Iowa (Indianola)

- 7 career starts/27 career games played
- Started 8 games in '16: 7 at LG, 1 at RG • First career start vs. NDSU (9/17/16)
- Appeared in all 14 games in 2015
- Redshirted in 2014



78 JAMES DANIELS | JR | 6-4 | 295 Warren, Ohio (Harding)

- 13 career starts/24 career games played
- Remington Trophy Watch List

79 SEAN WELSH | SR | 6-3 | 295

• 36 career starts/39 career games played

- Outland Trophy Watch List
- 2016 third team All-Big Ten

Springboro, Ohio (Springboro)

· Outland Trophy Watch List

• 2016 Sophomore All-American (Campus Insiders)

• Second team preseason All-American by SI.com

2016 second team All-America (USA Today)



• 2016 third team All-Big Ten 75 IKE BOETTGER | SR | 6-6 | 307 Cedar Falls, Iowa (Cedar Falls)

- 19 career starts/27 career games played
- 2016 honorable mention All-Big Ten
- Graduated in Spring 2017 (Enterprise Leadership)
- 2017 Leadership Group
- Moved from TE to OL in 2013











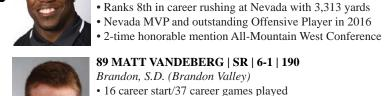




















TE NOAH FANT | SR | 6-4 |252

Omaha, Nebraska (Omaha South)

- 0 career starts/11 career games played
- 9 receptions, 70 yards, one TD in 2016 • 1 career TD, 5-yard reception at Purdue
- Career highs in rec. (3) and yards (25) at Illinois
- 1 of 10 true freshman to play in 2016

38 T.J. HOCKENSON | R-FR | 6-5 | 243

Chariton, Iowa (Chariton)

- 0 career starts/0 career games played
- Redshirted in 2016
- Elite first team all-state as high school senior
- · High school records for receiving yards in game, season and career

• First team all-conference as a freshman and sophomore

• HS school record for TDs in game, season, and career

• High school tight end and defensive back

45 DRAKE KULICK | SR | 6-1 | 240

- Muscatine, Iowa (Muscatine)
- 6 career starts/25 career games played
- Moved from LB to FB priot to 2014
- 2016 Academic All-Big Ten, Coaches Apprecation Award
- Graduated in Spring, 2017
- Joined team in 2013 as a walk-on



- Madison, Wisconsin (Monona Grove)
- 0 career games played/redshirted in 2016
- Team Leader Award, offense, in 2016

20 JAMES BUTLER | SR | 5-9 | 210

Bloomingdale, Illinois (Saint Francis)

• Earned undergraduate degree in three years

• Missed 9 games in '16, granted medical redshirt for '17

• 65 rec. in '15 ranks third in single-season history

• 19 straight games played with reception

80 DEVONTE YOUNG | SO | 6-0 | 200

• 0 career starts/12 career games played

• 1 of 10 true freshman to play in 2016

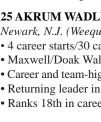
· Recorded no statistics as a freshman

Waldorf, Maryland (North Point)

• Graduated and got married in Spring, 2017

• Graduate transfer from Nevada

- Blue-Grey All-American as a high school senior • Conference Player of the Year, First Team All-State
- 333 carries, 2,779 yards, 28 TDs as a senior







C

RG

RT







• First career start vs. FLA at 2017 Outback Bowl

• Played wide receiver in 2015 spring camp

• Career-high 3 tackles vs. FLA at 2017 Outback Bowl

15 JOSHUA JACKSON | JR | 6-1 | 192

• 1 career start/26 career games played

30 JAKE GERVASE | JR | 6-1 | 210

• 0 career starts/19 career games played

• Team Hustle Award, special teams in 2016

11 MICHAEL OJEMUDIA | SO | 6-2| 200

Farmington Hills, Michigan (Harrison)

• 0 career starts/13 career games played

· Scheduled to make his first career start

• Quarterback, defensive back, punter as a prep

• Joined team as a walk-on and redshirted in 2014

Davenport, Iowa (Assumption)

• 2016 Academic All-Big Ten

Corinth Texas (Lake Dallas)

• Physical therapy major



DT

DE

LB

98 ANTHONY NELSON | SO | 6-7 | 260

- Urbandale, Iowa (Waukee)
- 1 career start/13 career games played
- Preseason third team All-Big Ten (Athlon Sports)
- 2016 Academic All-Big Ten Ten • 6 sacks in 2016 ranked second on the team
- Father Jeff Nelson played DL at Iowa

95 CEDRICK LATTIMORE | SO | 6-5 | 295

Redford, Michigan (East English Village) • 0 career starts/6 career games played

- 1 of 10 true freshman to play in 2016
- Only career tackle was QB sack that forced fumble
- School record 17 sacks as high school senior
- Sports medicine major



99 NATHAN BAZATA | SR | 6-2 | 287

Howells, Nebraska (Howells-Dodge)

- 24 career starts/36 career games played
- Preseason fourth team All-Big Ten (Athlon Sports)
- Three-time Academic All-Big Ten
- 2016 and 2017 Leadership Group • Engaged to be married in March, 2018
- 64 PARKER HESSE | JR | 6-3 | 257
- Waukon, Iowa (Waukon)
- 21 career starts/26 career games played
- 2016 honorable mention All-Big Ten
- 2015 B1G All-Freshman team by BTN.com
- Earned undergraduate degree in Spring, 2017
- Moved from LB to DE near end of 2014 season

44 BEN NIEMANN | SR | 6-3 | 233

Sycamore, Illinois (Sycamore)

- 27 career starts/40 career games played • Preseason fourth team All-Big Ten (Athlon Sports)
- Father Jay is an assistant coach at Rutgers
- Brother Nick is a redshirt freshman linebacker
- 2016 and 2017 Leadership Group



43 JOSEY JEWELL | SR | 6-2 | 236

- Decorah, Iowa (Decorah) • 31 career starts/38 career games played
- AP Preseason First Team All-American
- Lott IMPACT Trophy Watch List

41 BO BOWER | SR | 6-1 | 235

West Branch, Iowa (West Branch)

• 2016 and 2017 Leadership Group

• 26 career starts/40 career games played

- Bednarik/Butkus/Nagurski Watch Lists
- Team leader in tackles in '15 (126) and '16 (124)

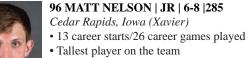
• Career-high 91 tackles in '16, second on the team

• 88-yard INT return for TD in '16, 7th longest in history

• Walk-on in 2013, put on scholarship in 2014



DI.



- Started all 13 games in 2016
- 2015 and 2016 Academic All-Big Ten
- 5.5 sacks in 2016 ranked third on the team

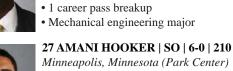








RC



• 5 career tackles

- 0 career starts/13 career games played
- 1 of 10 true freshman to play in 2016
- Saw action in all 13 games in 2016, primarily on special teams
- Played DB, QB, RB and WR as a prep
- High school single-season record 11 INTs

97 TYLER KLUVER | SR | 6-0 | 220

- Marshalltown, Iowa (Marshalltown)
- 0 career starts/39 career games played
- Handled all deep snaps from 2014-16 (punt, PAT, FG)
- Redshirted in 2013, joined program as a walk-on
- Put on scholarship in 2016
- All-American long snapper as a prep

91 MIGUEL RECINOS | JR | 6-1 | 192

Mason City, Iowa (Mason City)

- 0 career starts/4 career games played
- 2-for-2 in extra point attempts
- 1-for-3 career field goal attemps
- Career-long 47-yard FG vs. Wisconsin in 2016
- Joined team in 2014 as a walk-on

7 COLTEN RASTETTER | SO | 6-2 | 210

- Guttenberg, Iowa (Clayton Ridge)
 - 0 career starts/1 career games played
 - 1 career punt, 42 yards vs. Iowa State in 2016
 - Joined program and redshirted in 2015
 - First team all-state punter and wide receiver in 2014
 - · Sports management major















DB









LS













GENERAL INFORMATION

Location: Iowa City, Iowa Founded: 1847 Enrollment: 33,334 President: Bruce Harreld Director of Athletics: Gary Barta Conference: Big Ten (West Division) Nickname: Hawkeyes Mascot: Herky Colors: Black and Gold (PMS 116) First Year of Football: 1889 All-Time Record: 633-548-39 All-Time Bowl Record: 14-15-1 National Champions: 1921, '56, '58, '60

STADIUM INFORMATION

Stadium: Kinnick Stadium Opened: 1929 Capacity: 70,585 Playing Surface: Field Turf All-Time Record: 280-180-15

TEAM INFORMATION

Basic Offense: Multiple Basic Defense: 4-3 Lettermen Returning in 2017: 47 (21 offense, 23 defense, 3 specialist) Letterman Lost: 18 (12 offense, 5 defense, 1 specialist) Starters Returning/Lost: 15/8

UI ATHLETIC COMMUNICATIONS

Office: (319) 335-9411

Director (Contact): Steve Roe

E-Mail: steven-roe@uiowa.edu Associate (Secondary Contact): Matt Weitzel E-Mail: matthew-weitzel@uiowa.edu

Associate: Chris Brewer

E-Mail: ... christopher-brewer@uiowa.edu Associate: James Allan

E-Mail:james-allan@uiowa.edu Administrative Assistant: Rhonda Wetjen E-Mail:rhonda-wetjen@uiowa.edu

Mailing Address:

S300 Carver-Hawkeye Arena Iowa City, IA 52242-1020

FOLLOW THE #HAWKEYES

Hawkeye fans join the twitter conversation during each game by following **@lowaFBLive** and **@ThelowaHawkeyes**. Also, fans are encouraged to include **#Hawkeyes** in your tweets. Get insider information about the lowa football team at **@HawkeyeFootball**.

HAWKEYE HISTORY

Iowa has played 1,220 games since beginning football in 1889. Iowa's overall record is 633-548-39 (.535). That includes a 397-216-16 (.641) record in home games, a 236-332-23 (.418) record in games away from Iowa City, a 320-369-25 (.464) mark in Big Ten games and a 280-180-15 (.600) record in Kinnick Stadium.

THE SERIES

Iowa is undefeated in two previous meetings with Wyoming. The Hawkeyes defeated the Cowboys, 21-7, at Kinnick Stadium in 1953, and 20-19 at the 1987 Holiday Bowl in San Diego, California.

*10/17/53	W	21-7	
12/30/87	W	20-19	
* at Iowa City			

LAST MEETING – Dec. 30, 1987 – Holiday Bowl – San Diego, California

Iowa's defense and special teams scored two touchdowns and FB David Hudson scored on a short run in the fourth period to rally the Hawkeyes to a 20 19 triumph over Wyoming in the 10th Holiday Bowl. Merton Hanks deflected a second period punt, the first of his

two blocked kicks, and Jay Hess covered it in the end zone for a score. Anthony Wright cut the deficit to 19 13 with a 33 yard interception return. Greg Worker's 52 yard FG attempt was blocked by Hanks with 46 seconds left to preserve the victory. Wright, who had six tackles, was Iowa's game MVP. Wyoming had a 12 0 lead before Hess got the Hawkeyes on the scoreboard, but Iowa still trailed 19-7 at halftime before pitching a shutout in the second half.

	IOWA	WYOMING
Score	20	19
First Downs	17	19
Rushes-Yds.	36-94	21-43
Passing Yds.	237	332
Passes (C-A-I)	21-35-0	28-51-1
Total Offense	71-331	72-375
Punts-Avg.	8-42	6-30
Fumbles-Lost	1-1	0-0
Penalties-Yards	6-57	7-61

RUN AFTER HANDOFF, RUN AFTER CATCH, RETURN FOR SENIOR SEASON

Senior RB Akrum Wadley announced on Jan. 5 he would return to lowa for his senior season. Wadley led the Hawkeyes in rushing yards (1,081) and all-purpose yards (1,396), and ranked second in receptions (36) in 2016. All three totals were career highs. He scored 13 touchdowns, tied for sixth in the Big Ten, and was named third team All-Big Ten by league coaches. He ranks 18th in career rushing yards (1,763) and 20th in career scoring (132 points).

He combined for 25 catches, 199 yards receiving, and two receiving touchdowns the final six weeks of 2016. He posted career bests in receptions (7) and receiving yards (72) in Week 8 against Wisconsin, and shared the team lead with five receptions in Week 9 at Penn State (32 yards, TD). He led Iowa with five catches, 52 receiving yards, and scored the team's only touchdown (3-yard reception) against Michigan.

Wadley rushed 22 times for 115 yards against Florida at the 2017 Outback Bowl, exceeding the 1,000-yard mark for the first time in his career. He became the 47th Hawkeye in program history to rush for 1,000 yards in a single season.

1,000-YARD RUSHERS

The Hawkeyes are the only FBS team with two players that rushed for 1,000-plus yards in 2016. Senior RB Akrum Wadley led the Hawkeyes in rushing yards (1,081) and all-purpose yards (1,396), and ranked second in receptions (36) in 2016. All three totals were career highs.

Senior RB James Butler rushed for 1,336 yards and 12 touchdowns as a junior at Nevada in 2016. He added three more receiving touchdowns to go along with 381 receiving yards. He is a two-time All-Mountain West honorable mention selection.



Game #1 vs. Wyoming

@HawkeyeFootball Game Notes

HEAD COACH KIRK FERENTZ

Kirk Ferentz (pronounced FAIR-rintz, rhymes with parents) enters his 19th season as head football coach at Iowa. He is the dean of NCAA Division I football coaches. His contract runs through the 2025 season.

 Named Big Ten Coach of the Year for the fourth time in his career (2002, 2004, 2009, 2015). Only Michigan's Bo Schembechler (6) has more conference coach of the year awards.



- Guided Iowa to Big Ten titles in 2002 and 2004, and the Big Ten West Division title in 2015.
- Named Woody Hayes, Eddie Robinson, and Bobby Dodd Coach of the Year in 2015. Was a finalist for the Maxwell Football Club, Paul "Bear" Bryant Coach of the Year award.
- Ferentz is seventh with 135 overall wins as a member of the Big Ten Conference. He has 82 Big Ten wins, which ranks sixth all-time.
- Named the 2002 Associated Press and Walter Camp National Coach of the Year and AFCA Regional Coach of the Year.
- Iowa has made two BCS bowl appearances, including a 24-14 win in the 2010 FedEx Orange Bowl, and one CFP Bowl (2016).
- Iowa has played in 10 January bowl games with four January bowl victories (2004 Outback Bowl, 2005 Capital One Bowl, 2009 Outback Bowl and 2010 FedEx Orange Bowl).
- Iowa has posted a 126-71 (.640) overall mark and a 78-49 (.614) Big Ten record since 2001. Ferentz has placed in the top one-half of the conference 11 times, including Big Ten titles in 2002 and 2004, a second-place finish in 2009, and a West Division title in 2015.
- At Iowa, Ferentz holds an overall record of 135-92 (.595) and an 82-63 (.565) mark in Big Ten games. Through 21 seasons as a college head coach, he holds a career mark of 147-113 (.565). He had an overall record of 12-21 at Maine from 1990-92.
- The only Division I head coach to coach three sons at the same college. Brian, an assistant coach since 2012 and Iowa's first-year offensive cordinator, was a Hawkeye letterman from 2003-05. James was a three-year starter on the Hawkeye offensive line before graduating in May, 2013. Steven was a senior offensive lineman in 2016.

FERENTZ COACHING RECORD AT IOWA (18 YEARS)

FERENTZ COACHING RECORD AT IOWA (18 TEARS)					
YEAR	OVERALL	(PCT)	BIG TEN	(PCT)	BOWL
2017	0-0	.000	0-0	.000	
2016	8-5	.615	6-3	.667	Outback
2015	12-2	.857	8-0	1.000	Rose
2014	7-6	.538	4-4	.500	TaxSlayer
2013	8-5	.615	5-3	.625	Outback
2012	4-8	.333	2-6	.250	
2011	7-6	.538	4-4	.500	Insight
2010	8-5	.615	4-4	.500	Insight
2009	11-2	.846	6-2	.750	Orange
2008	9-4	.692	5-3	.625	Outback
2007	6-6	.500	4-4	.500	
2006	6-7	.462	2-6	.250	Alamo
2005	7-5	.583	5-3	.625	Outback
2004	10-2	.833	7-1	.875	Capital One
2003	10-3	.769	5-3	.625	Outback
2002	11-2	.846	8-0	1.000	Orange
2001	7-5	.583	4-4	.500	Alamo
2000	3-9	.250	3-5	.375	
<u>1999</u>	1-10	.091	0-8	.000	
Overall	135-92	.595	82-63	.565	

FERENTZ CLOSES ON B1G, HAWKEYE LEGENDS

Kirk Ferentz has 135 overall wins and 82 Big Ten wins as lowa's head coach. The 82 conference wins rank sixth among the conference's all-time winningest coaches in Big Ten games.

Ferentz's 135 wins in all games coached as a member of the Big Ten Conference rank seventh in league history and second alltime at Iowa. He is one victory from equaling Henry Williams of Minnesota, who won 136 games, and eight wins from tying Hayden Fry as the Hawkeyes' all-time winningest football coach.

Both Ferentz (135, 82) and Fry (143, 96) rank in the top seven in overall wins and Big Ten wins. Only Iowa and Michigan have two coaches ranked in the top 10 of both win categories (Bo Schembechler 194, 143; and Lloyd Carr 122, 81).

FERENTZ TOPS IN LONGEVITY

Kirk Ferentz enters his 19th season as Iowa's head football coach. He is the longest tenured active head coach in college football. Ferentz was named Iowa head coach on Dec. 2, 1998. Gary Patterson of TCU is No. 2 in coaching tenure. Patterson's first year with the Horned Frogs was 2001. Among Big Ten coaches, only Pat Fitzgerald (2006) and Mark Dantonio (2007) have been at their current schools for 10 seasons or more.

BIG TEN PERFECTION

University of Iowa head coach Kirk Ferentz has twice navigated the Big Ten regular season schedule with an undefeated record. The Hawkeyes were 8-0 in 2002 and shared the Big Ten championship with Ohio State, and 8-0 in 2015, winning the Big Ten West Division title.

Since 1954, when the conference schedule expanded to seven games, only six Big Ten coaches, including Ferentz, have multiple undefeated Big Ten seasons.

Coach (School)	Record	Year
Duffy Daugherty (MSU)	7-0	1965
Duffy Daugherty (MSU)	7-0	1966
Kirk Ferentz (Iowa)	8-0	2002
Kirk Ferentz (Iowa)	8-0	2015
Woody Hayes (OSU)	7-0	1954
Woody Hayes (OSU)	7-0	1957
Woody Hayes (OSU)	7-0	1968
Woody Hayes (OSU)	7-0	1970
Woody Hayes (OSU)	8-0	1975
Urban Meyer (OSU)	8-0	2012
Urban Meyer (OSU)	8-0	2013
Urban Meyer (OSU)	8-0	2014
Bo Schembechler (Michigan)	8-0	1971
Bo Schembechler (Michigan)	8-0	1980
Bo Schembechler (Michigan)	8-0	1989
Jim Tressel (OSU)	8-0	2002
Jim Tressel (OSU)	8-0	2006



2016 BIG TEN STANDINGS

WEST DIVISION				
Team	Big Ten	Pct.	Overall	Pct.
Wisconsin	7-2	.778	11-3	.769
Iowa	6-3	.667	8-5	.615
Nebraska	6-3	.667	9-4	.692
Minnesota	5-4	.556	9-4	.692
Northwestern	5-4	.556	7-6	.538
Illinois	2-7	.222	3-9	.250
Purdue	1-8	.111	3-9	.250
EAST DIVISIO	ON			
Team	Big Ten	Pct.	Overall	Pct.
Penn State	8-1	.889	11-3	.786
Ohio State	8-1	.889	11-2	.846
Michigan	7-2	.778	10-3	.769
Indiana	4-5	.444	6-7	.462
Maryland	3-6	.333	6-7	.462
Michigan State	e 1-8	.111	3-9	.250
Rutgers	0-9	.000	2-10	.167

PRESEASON NATIONAL RANKINGS

AP Poll	Amway Coaches Poll			
 Alabama Ohio State Florida State USC Clemson Penn State Oklahoma Washington Wisconsin Oklahoma State Michigan Auburn LSU Stanford Georgia Louisville Florida Miami (FL) South Florida Kansas State Virginia Tech West Virginia Texas Washington St. 	 Alabama Ohio State Florida State Florida State Florida State USC Clemson Penn State Oklahoma Michigan Wisconsin Oklahoma State LSU Auburn Stanford Georgia Florida Louisville Miami Kansas State West Virginia South Florida Virginia Tech Texas Tennessee 			
25. Tennessee	25. Utah			
HAWKEYES IN THE POLLS				

Date	AP	СР	S16	CFP
Pre.	NR	NR	NR	
9/4				

AP=Associated Press; CP=Coaches; S16=Super 16; CFP=College Football Poll

FRESH ARMS, FRESH LEGS

Iowa's quarterbacks have a combined 13 career pass attempts, and its receiving corps has only one player with a career reception as a Hawkeye. That leads to an inexperienced group, but it also means many fresh faces can build on last year's 153.2 passing yards per game. That number that ranked 118th nationally and 13th in the Big Ten.

Sophomore Nathan Stanley was the only Hawkeye quarterback not named C.J. Beathard to attempt a pass in 2016. Stanley was 5-for-9 passing for 62 yards in seven games. He was the first true freshman to play quarterback since Drew Tate in 2003.

Junior Tyler Wiegers was Iowa's No. 2 quarterback in 2015, but sat behind Beathard and Stanley in 2016. He did not see any action last year, but was 3-for-4 passing for 32 yards in four appearances in 2015.

The Hawkeye quarterbacks will benefit from the return of senior WR Matt VandeBerg, who was granted a fifth-year medical redshirt after missing the final nine games in 2016 with an injury. VandeBerg led the Hawkeyes in receptions, receiving yards, and receiving touchdowns (19-285-3) before his injury. He is the only wide receiver on the team with a career reception at the University of Iowa. Senior Akrum Wadley, Iowa's starting running back, is Iowa's top returning receiver. Wadley had a career-best 36 receptions for 315 yards in 2016, both ranked second on the team.

Junior wide receiver Matt Quarells also joins the rotation. The graduate transfer from New Mexico had 13 career receptions and 203 yards receiving in two seasons with the Lobos.

A PLEASANT RESOLUTION TO THE CASE OF THE UNKNOWN

Iowa's quarterback position has a combined 11 NCAA football appearances (Nathan Stanley appeared in seven games in 2016, Tyler Wiegers appeared in four games in 2015). Neither player has a career start. Iowa is one of eight schools entering 2017 with zero career starts at the quarterback position. The 11 combined appearances tie for the sixth fewest in FBS.

No matter who lines up under center, that person will be a first-year starter. The good news is that since 1999, both of Kirk Ferentz's Big Ten championships have been with a first-year starting quarterback. Brad Banks led Iowa to a share of the conference title in 2002, and Drew Tate did the same in 2004. In 2015, first-year starter C.J. Beathard was given the keys to the offense and drove Iowa to the Big Ten championship game and Rose Bowl.

Ferentz teams have also finished in the Associated Press top-10 on five occasions, and in four of those seasons the Hawkeyes were led by a first-year starter -- Banks in 2002, Nathan Chandler in 2003, Tate in 2004, and Beathard in 2015.

WADLEY PURSUES RARE FEAT

Senior RB Akrum Wadley, who rushed for 1,081 yards in 2016, could become the fourth Hawkeye in program history to produce back-to-back 1,000-yard rushing seasons, and the first since Fred Russell went back-to-back in 2002 (1,355) and 2003 (1,264). The other Hawkeyes with back-to-back 1,000-yard seasons include Sedrick Shaw (1,002 in 1994, 1,477 in 1995, 1,116 in 1996) and Ladell Betts (1,090 in 2000 and 1,060 in 2001).

GRADUATE NEWCOMERS

Graduate transfers RB James Butler and WR Matt Quarells joined the Hawkeyes in fall training camp after earning their degrees from Nevada and New Mexico, respectively. Butler rushed for 1,336 yards and 12 touchdowns as a junior in 2016. He added three more receiving touchdowns to go along with 381 receiving yards. He is a two-time All-Mountain West honorable mention selection. The senior has one year of eligibility remaining. He is a native of Bloomingdale, Illinois.

Quarells played in 13 games in 2016, catching 11 balls for 180 yards and one touchdown in the Lobos' triple option offense. The junior has two years of eligibility remaining. He is a native of St. Louis.



2016 STATISTICAL COMPARISON

	IOWA	WYO
Scoring Average	24.9	35.9
Scoring Defense	18.8	34.1
Rushing Yards	171.8	205.4
Passing Yards	153.2	229.1
Total Offense	325.0	434.5
Rushing Defense	149.8	203.6
Passing Defense	201.4	249.5
Total Defense	351.2	453.1
Punt Return Average	12.5	6.5
KO Return Average	26.0	22.2
Turnover Margin	+6	-3

PRONUNCIATION GUIDE

Head Coach Kirk Ferentz	FAIR-ints
Asst. Coach Brian Ferentz	FAIR-ints
Asst. Coach Tim Polasek _	FAIR-ints PAWL-uh-seck
Toks Akinribade	PAWL-uh-seck Toeks A-KIN-ri-body ACHE-ree
Lane Akre	ACHE-ree
Nathan Bazata	BUZZH-uh-ta
Ike Boettger	BUTT-gir
Kyshaun Bryan	KEY-shaun
Djimon Colber	JYE-mun
Trey Creamer	CREAM-ir
A.J. Epensesa	EPP-uh-NESS-uh
Adrian Falconer	FALCON-ir
Daniel Gaffey	GAFF-ee
Ryan Gersonde	fir-SAUN-dau
Jake Gervase	
Camron Harrell	HUH-rel
Tommy HerlOn	HAIR-un
Parker Hesse	HESS-ee
Jake Hulett	HUGH-let
Jake Hulett	AH-lair-ick
Dalles Jacobus	DALLAS JUN-COE-DUS
Marcel Joly	JOLLY
Tyler Kluver	CLUE-vir
Jack Koerner	KERN-ir
Tommy Kujawa	
Drake Kulick	KOO-lick
	mar-CASE
John Milani	
Ben Niemann	KNEE-mun
Nick Niemann	KNEE-mun
	oh-jay-MOO-dee-uh
Peter Pekar	PEE-kar
Colten Rastatter	RASS-tet-ir
	muh-GEL ray-SEE-nos
Brady Reiff	REEF
	ru-GUM-buh
Kyler Schoot	SHOT
Austin Schulte	SHUL-tee
Inmir Smith-Marsette	AH-meer Smith MAR-set
Jason Sobotka	suh-BOT-kuh
Austin Spiewak	
Jackson Subbert	SUE-birt
	vuh-VO-duh
	ACK-rum
Tyler Wiegers	
0	WHEAT-ing Wiz-NIS-ski
Jon Wisnieski	VV1Z-1V1S-SKI

HAWKEYES RETURN NATION'S TOP OFFENSIVE LINE UNIT

Seniors Ike Boettger (LT, LG, RT), Boone Myers (LT, LG), and Sean Welsh (RG, RT); juniors James Daniels (C), Lucas LeGrand (C), and Keegan Render (LG, RG); and sophomore Levi Paulsen (RG) all started at least one game for an offensive line that won the Joe Moore Award in 2016. The Joe Moore Award honors offensive line units that display a high level of toughness, effort, teamwork, consistency, technique, and "finishing". It is the only major college football award to honor a unit.

The Hawkeyes were selected over national runner-up Alabama and third-ranked Ohio State. Iowa was selected by a voting committee comprised solely of people who played or coached the offensive line position, including all of the current offensive line coaches at the Division I/FBS level as well as former players, coaches and colleagues of Coach Moore, and select media. Iowa's offense averaged 171.8 rushing yards per game -- averaging 4.5 yards per carry, and more than two yards before contact -- and 325 yards total offense per game.

BRIAN FERENTZ NAMED OFFENSIVE COORDINATOR

Brian Ferentz, a former Hawkeye football team captain and three year letterman for the University of Iowa football team, was named Iowa's offensive coordinator on Jan. 9, 2017. He also coaches Iowa's running backs.

Ferentz, the eldest son of UI head coach Kirk Ferentz, was an Iowa offensive lineman from 2011-15. He joined the Iowa coaching staff in 2012, serving as offensive line coach and adding the title of run-game coordinator in 2015.

In 2016, Iowa's offensive line was the recipient of the Joe Moore Award, which goes to the best offensive line in college football. Due to injuries, Iowa was forced to use seven starting combinations on the offensive line, but the Hawkeyes were able to produce two 1,000-yard rushers in the same season for the first time in program history. The Hawkeyes were also a finalist for the Joe Moore Award in 2015.

Under Ferentz's direction, left tackle Brandon Scherff won the 2014 Outland Trophy, was the Rimington-Pace Offensive Lineman of the Year in the Big Ten; and earned unanimous consensus All-America honors. Scherff was the fifth player selected in the 2015 NFL Draft (Washington Redskins), while right tackle Andrew Donnal was selected by the St. Louis Rams in the fourth round. Center Austin Blythe was selected in the 2016 NFL Draft (Indianapolis).

Ferentz joined the Hawkeye staff after spending four years with the NFL's New England Patriots. He has been recognized by ESPN.com as one of the top assistant coaches in the Big Ten Conference under the age of 40. Prior to joining the Hawkeyes staff, Ferentz worked under Patriots head coach Bill Belichick and current Houston Texans head coach Bill O'Brien, serving as New England's tight ends coach in 2011, helping the Patriots win the AFC championship and a spot in the 2012 Super Bowl. He was an offensive assistant coach in 2010, working exclusively with the tight ends.

WALLACE, WOODS ADD COORDINATOR TITLES

Tight ends coach LeVar Woods added the title of special teams coordinator in 2017. Woods had assisted with special teams since joining the coaching staff in 2012.

Linebackers coach Seth Wallace added the title of assistant defensive coordinator in 2017. Wallace was defensive coordinator at Valdosta State before joining the Hawkeye coaching staff in 2014. He was recruiting coordinator his first two seasons. He coached defensive backs in 2015 and has coached linebackers since 2016.

COPELAND, O'KEEFE, POLASEK JOIN COACHING STAFF

lowa has three new faces on the 2017 coaching staff. Kelton Copeland will coach the Hawkeye receivers after spending the past four years at Northern Illinois. Ken O'Keefe is back on staff as quarterbacks coach. O'Keefe was lowa's offensive coordinator from 1999-2011 and lowa's quarterbacks coach from 2000-11. Tim Polasek, lowa's offensive line coach, spent the past three seasons as North Dakota State's offensive coordinator.



HAWKEYE FOOTBALL BY THE NUMBERS

100	Ferentz became the 12th coach to
	win 100 games at a Big Ten school
	(at MSU, 19-16 2OT, 10/13/12)
62	Calvin Iones' retired number, one

- of two in school history
- 63 NFL Draft picks under Kirk Ferentz
- 43 Hawkeyes who have played in the Super Bowl
- 30 Former Hawkeyes active in the NFL
- **30** Bowl games (14-15-1)
- 27 All-America honors under Ferentz25 Players have combined to earn
- Academic All-America honors on 45 occasions under Ferentz
- 25 Consensus All-Americans (nine under Kirk Ferentz)
- 24 Heisman Trophy winner (1939) Nile Kinnick's retired number
- 23 Times finished a season ranked
- 14 Bowl wins, CFB Hall of Famers
- **14** First or second round NFL
- draft picks under Kirk Ferentz
- **12** School record 12 wins in 2015
- **11**Big Ten Championships
- 9 Former players recognized on Kinnick Stadium Wall of Honor
- 7 Players under Ferentz who have won national awards
- 6 Bowl wins under Kirk Ferentz
- Five times finished the year ranked in top 10 over the past 12 seasons
- 4 Kirk Ferentz has been named B1G Coach of the Year
- 3 Three times won 11 games or more under Kirk Ferentz (2002, 2009, 2015)
- 1 Only one lowa coach ranks above Kirk Ferentz in career wins, Hayden Fry (143)

2016 ON THE AVERAGE

DOWN	PLAYS	AVG.
First Down	352	6.2
Second Down	269	5.4
Third Down	174	2.8
Fourth Down	17	5.9

2016 IOWA BY QUARTERS

QUARTER First Second Third Fourth OT	IOWA 79 108 57 80 0	OPPONENTS 33 62 66 84 0		
2016 POINTS OFF TURNOVERS				
lowa Opponents	T/O Gained 18 12	Pts Scored 65 27		

IOWA LEADERSHIP GROUP

The University of Iowa football program has 17 players in its 2017 Leadership Group. The group includes five seniors, four juniors, four sophomores, two redshirt freshmen, and two true freshmen. The Leadership Group will vote on the weekly gameday captains, be involved in team decision-making throughout the season, and provide feedback to the head coach. Players were selected by team vote.

The group consists of seniors DL Nathan Bazata, LB Josey Jewell, LB Ben Niemann, WR Matt VandeBerg, OL Sean Welsh, juniors OL James Daniels, DE Parker Hesse, DB Brandon Snyder, and QB Tyler Wiegers, sophomores LB Amani Jones, DE Anthony Nelson, FB Brady Ross, and QB Nathan Stanley, redshirt freshmen LB Nick Niemann and RB Toren Young, and first-year freshmen DE A.J. Epenesa and OL Tristan Wirfs.

BACK ON CAMPUS

Four former players are on the University of Iowa football staff in 2017. Brian Ferentz, a three-year letterman from 2003-05, enters his sixth year on staff and first as offensive coordinator.

LeVar Woods, a three-year letterman from 1998-2000, enters his 10th year on the lowa staff, his third coaching tight ends after coaching linebackers for three seasons. Woods was named Special Teams Coordinator in 2017. Woods rejoined the program as an administrative assistant in 2008.

Kelvin Bell joined the Iowa program as a defensive lineman in 2000, but had his career cut short due to injury. He returned to the program as a graduate assistant and served as director of on-campus recruiting from 2012-13 before being named recruiting coordinator and defensive assistant coach in February, 2016.

Broderick Binns, a four-year letterman from 2008-11, was named director of player development in April, 2016. Binns previously served as a graduate assistant in 2014 and 2015, working with the Hawkeye special teams.

BIG TEN BOWL GAMES SINCE 2001

lowa has posted a 6-8 bowl record under head coach Kirk Ferentz. Since the 2001 season, only Ohio State and Wisconsin have won more bowl games (including the FBS championship game), than Iowa. The following is the record for Big Ten teams in bowl games since 2001:

Team	Record	Pct.	Team	Record	Pct.
Ohio State	8-7	.533	Wisconsin	7-8	.467
IOWA	6-8	.429	Purdue	3-5	.375
Rutgers	6-3	.667	Michigan	4-9	.308
Penn State	6-7	.462	Illinois	2-3	.400
Maryland	5-5	.500	Northwestern	2-7	.222
Michigan State	5-6	.455	Minnesota	5-7	.417
Nebraska	6-8	.429	Indiana	0-3	.000

VANDEBERG RETURNS FOR 5TH YEAR

Senior WR Matt VandeBerg missed Iowa's final nine games of 2016 due to a foot injury sustained in practice on Sept. 26. VandeBerg (6-1, 190), played in the first four games of the season, leading the team in receptions, receiving yards, and receiving touchdowns (19-284-3 TDs) before the injury.

On Dec. 21, the Big Ten Conference granted the University of Iowa's medical hardship waiver request on behalf of VandeBerg and granted the wide receiver a fifth year of eligibility.

VandeBerg has 106 career receptions, tying Quinn Early for 19th in program history. He has 1,302 career receiving yards, 27th in program history.



IOWA CAREER RECEPTIONS

	Name	No-Yards	TDs	Years
1.	K. Martin-Manley	174-1,799	12	2011-14
2.	D. Johnson-Koulianos	173-2,616	17	2007-10
3.	Marvin McNutt, Jr.	170-2,861	28	2008-11
4.	Kevin Kasper	157-1,947	11	1997-00
5.	Khalil Hill	152-1,892	15	1998-01
6.	Danan Hughes	146-2,216	21	1989-92
	Ronnie Harmon	146-2,045	10	1982-85
8.	Tim Dwight	139-2,271	21	1994-97
9.	Ed Hinkel	135-1,588	15	2002-05
10.	Marv Cook	126-1,825	6	1986-88
11.	Clinton Solomon	118-1,864	14	2002,04-05
12.	Scott Chandler	117-1,467	10	2003-06
13.	Al Bream	114-1,642	7	1966-68
14.	Bill Happel	112-1,685	10	1982-85
	Keenan Davis	112-1,470	7	2009-12
16.	Dave Moritz	109-1,912	9	1980-83
17.	Travis Watkins	108-1,765	10	1986-89
18.	Harold Jasper	107-1,863	8	1991-94
19.	Quinn Early	106-1,845	13	1984-87
	Matt VandeBerg	106-1,302	8	2013-pr.

IOWA CAREER RUSHING YARDS

	Name	No-Yards	Avg.	TDs Years
1.	Sedrick Shaw	837-4,156	5.0	33 1993-96
2.	Ladell Betts	831-3,686	4.4	25 1998-01
3.	Albert Young	660-3,173	4.8	23 2004-07
4.	Tavian Banks	505-2,977	5.9	33 1994-97
5.	Fred Russell	514-2,760	5.4	17 2001-03
6.	Mark Weisman	599-2,602	4.3	32 2012-14
7.	Tony Stewart	532-2,562	4.8	17 1987-90
8.	Owen Gill	489-2,556	5.2	22 1981-84
9.	Ronnie Harmon	443-2,271	5.1	22 1982-85
10.	Shonn Greene	376-2,228	5.9	22 2005 08
11.	Eddie Phillips	465-2,177	4.7	19 1980-83
12.	Dennis Mosley	458-2,133	4.6	14 1976-79
13.	Jordan Canzeri	390-2,073	5.3	14 2011-15
14.	Marcus Coker	395-2,006	5.1	18 2010-11
15.	Levi Mitchell	425-1,927	4.5	10 1969-71
16.	LeShun Daniels, Jr.	408-1,888	4.6	19 2013-16
17.	Adam Robinson	384-1,775	4.6	15 2009-10
18.	Akrum Wadley	284-1,763	6.2	18 2014-pr.

IOWA CAREER TACKLES

	Name	Total	Solo	Asst.	Years
1.	Larry Station	492	308	184	1982-85
2.	Andre Jackson	465	275	190	1972-75
3.	Abdul Hodge	453	289	164	2002-05
4.	Brad Quast	435	234	201	1986-89
5.	Chad Greenway	416	252	164	2002-05
6.	James Morris	400	180	220	2010-13
7.	Fred Barr	376	217	159	1999-02
8.	Tom Rusk	361	247	114	1975-78
9.	Matt Hughes	354	206	148	1995-98
10.	Bob Sanders	348	235	113	2000-03
11.	Dave Haight	346	213	133	1985-88
12.	Aaron Kampman	342	209	133	1998-01
13.	Melvin Foster	337	155	182	1987-90
14.	Bobby Diaco	334	175	159	1992-95
15.	George Davis	330	216	114	1983-86
16.	Christian Kirksey	315	151	164	2010-13
17.	Mike Wells	313	185	128	1990-93
18.	Josey Jewell	301	142	159	2014-pr.
19.	Damien Robinson	291	183	108	1993-96
20.	Jason Olejniczak	275	176	99	1990-93

IN THE RANKINGS

Iowa's 2017 schedule includes three schools ranked in the top 10 of the AP preseason poll. They include No. 2 Ohio State (11/4), No. 6 Penn State (9/23), and No. 9 Wisconsin (11/11). Games against Penn State and Ohio State are at Kinnick Stadium. Iowa faces Wisconsin in Madison.

 Iowa's most recent wins versus nationally-ranked opponents:

 Home:
 40-10 over #15 Nebraska, 11/25/16

 14-13 over #2 Michigan, 11/12/16
 24-16 over #13 Michigan, 11/5/11

 Road:
 40-10 over #20 Northwestern, 10/17/15

 10-6 over #18 Wisconsin, 10/3/15
 38-28 over #24 Michigan, 10/16/10

 Neutral:
 27-24 over #12 Missouri, Insight Bowl, 12/28/10

 24-14 over #9 Georgia Tech, Orange Bowl, 1/5/10

 30-25 over #11 LSU, Capital One Bowl, 1/1/05

CENTER STAGE

Kinnick Stadium's playing surface is new in 2017, and for the first time in the field's 89-year history, a Tigerhawk is featured at midfield. The stadium surface featured a block "I" at midfield from 1972-80, but that university logo was removed when a new surface was installed prior to the 1981 season. Midfield has been without a logo since.

The new playing surface is the first of the three-phase Kinnick Edge project, which will see the entire north end zone stands replaced following the 2017 season. Visit kinnickedge. org for more information.

HAWKEYE LEGACIES

lowa has nine players on its 2017 roster whose father played for the Hawkeyes: DL Will Anthony (Jason in 1991), WR Brandon Bishop (Willie in 1986), TE Drew Cook (Marv in 1985-88), DL A.J. Epenesa (Epenesa in 1997), LS Tyler Kluver (Todd in 1986-87), WR Henry Marchese (John in 1985), DE Anthony Nelson (Jeff in 1990-92), TE Peter Pekar (Jim in 1980-81), and QB Ryan Schmidt (Rick 1984-85).

Iowa has four sets of the brothers on the team: DL Jack Kallenberger and OL Mark Kallenberger, LB Ben Niemann and LB Nick Niemann, OL Landan Paulsen and OL Levi Paulsen, LB Kyle Taylor and SS Miles Taylor.

Iowa has four players whose brothers played at Iowa: LS Marshall Coluzzi (Ron in 2016), OL James Daniels (LeShun in 2013-16), DL Brady Reiff (Riley in 2008-11), OL Kevin Ward (Ryan in 2012-16).

LS Austin Spiewak is the grandson of Gary Grouwinkel, who played for Iowa in the 1957 and 1957 Rose Bowl Games.

CAREER 100-YARD PERFORMANCES 2017 HAWKEYES				
RUSHING				
LONG				
27				
75				
22				
75				
54				
38				
65				
41				
26				
MATT VANDEBERG (2)				
LONG				
31				
48				



hawkeyesports.com

youtube.com/gohawkstv

2016 IOWA STATISTICS

BIG TEN TOP 10				
INDIVIDUAL Bilou McCorror	CATEGORY Durat Boture TDo		BIG TEN	NCAA
Riley McCarron Desmond King	Punt Return TDs Combined Kick Returns	1 1,014	1st 1st	7th 7th
Desmond King	Kickoff Returns	27.8	2nd	12th
Josey Jewell	Total Tackles	124(9.5)	2nd	19th
Desmond King	Punt Returns	26(10.15)	3rd	20th
Brandon Snyder	Forced Fumbles	3	3rd	21st
Leshun Daniels, Jr.	Rushing TDs	10	5th	64th
Akrum Wadley	Rushing TDs	10	5th	64th
Ron Coluzzi Akrum Wadley	Punt Avg. Rushing YPC	41.1 6.43	5th 7th	68th 66th
Jaleel Johnson	Sacks	7.5 (.58)	7th	62nd
C.J. Beathard	Passing TDs	17	7th	62nd
Akrum Wadley	Total Rushing Yards	1,081	7th	53rd
Leshun Daniles, Jr.	Total Rushing Yards	1,058	8th	57th
C.J. Beathard	Passing Efficiency	122.3	9th	80th
Akrum Wadley C.J. Beathard	Scoring Completion Percentage	78 (6.5) .565	9th 9th	116th 84th
Anthony Nelson	Forced Fumbles	.505	10th	76th
Jack Hockaday	Forced Fumbles	2	10th	76th
Desmond King	Interceptions	(.2)	12th	104th
Manny Rugamba	Interceptions	(.2)	12th	104th
Brandon Snyder	Interceptions	(.2)	12th	104th
George Kittle	Yards Per Reception	14.27	14th	147th
Keith Duncan LeShun Daniels, Jr.	Scoring Rushing YPC	65(5.0) 4.97	19th 19th	173rd 96th
George Kittle	Reception TDs	4.97	19th	184th
Riley McCarrn	Reception TDs	4	19th	184th
Bo Bower	Total Tackles	91(7.0)	20th	149th
LeShun Daniels, Jr.	Scoring	62 (4.8)	22nd	192nd
NCAA TOP 10 IN BOLD				
TEAM	STAT	BIG	TEN	NCAA
Turnovers Lost	12	19		5th
KO Returns	25.97	19		7th
Punt Returns Fourth Down Conversior	12.48	2n		11th
Red Zone Offense	is .647 .878	2n 2n		11th 34th
		21	iu	5401
Fumbles Forced	14 (1.08)	2n	ld	24th
Fumbles Forced Scoring Defense	14 (1.08) 18.8	2n 4t		24th 13th
	18.8 115.4		h	
Scoring Defense Pass Efficiency Defense Tackles for Loss Allowed	18.8 115.4 68 (5.23)	4t 4t 4t	h h h	13th 19th 44th
Scoring Defense Pass Efficiency Defense Tackles for Loss Allowed Kickoff Avg.	18.8 115.4 68 (5.23) 62.2	4t 4t 4t 4t	h h h h	13th 19th 44th 41st
Scoring Defense Pass Efficiency Defense Tackles for Loss Allowed Kickoff Avg. Red Zone Defense	18.8 115.4 68 (5.23) 62.2 .75	4t 4t 4t 4t 5t	h h h h	13th 19th 44th 41st 13th
Scoring Defense Pass Efficiency Defense Tackles for Loss Allowed Kickoff Avg. Red Zone Defense Total Defense	18.8 115.4 68 (5.23) 62.2 .75 351.2	4t 4t 4t 5t 5t	h h h h h	13th 19th 44th 41st 13th 23rd
Scoring Defense Pass Efficiency Defense Tackles for Loss Allowed Kickoff Avg. Red Zone Defense Total Defense Passing Defense	18.8 115.4 68 (5.23) 62.2 .75	4t 4t 4t 4t 5t	h h h h h h	13th 19th 44th 41st 13th
Scoring Defense Pass Efficiency Defense Tackles for Loss Allowed Kickoff Avg. Red Zone Defense Total Defense	18.8 115.4 68 (5.23) 62.2 .75 351.2 201	4t 4t 4t 5t 5t 5t	h h h h h h h h	13th 19th 44th 41st 13th 23rd 29th
Scoring Defense Pass Efficiency Defense Tackles for Loss Allowed Kickoff Avg. Red Zone Defense Total Defense Passing Defense Punting Avg. Fumbles Recovered Fewest Yards Penalized	18.8 115.4 68 (5.23) 62.2 .75 351.2 201 37.92 9 537	4t 4t 4t 5t 5t 5t 5t 5t 5t	h h h h h h h h h h	13th 19th 44th 41st 13th 23rd 29th 53rd 54th 19th
Scoring Defense Pass Efficiency Defense Tackles for Loss Allowed Kickoff Avg. Red Zone Defense Total Defense Passing Defense Punting Avg. Fumbles Recovered Fewest Yards Penalized Third Down Defense	18.8 115.4 68 (5.23) 62.2 .75 351.2 201 37.92 9 537 .35	4t 4t 4t 5t 5t 5t 5t 5t 5t 5t	h h h h h h h h h h h	13th 19th 44th 41st 13th 23rd 29th 53rd 54th 19th 27th
Scoring Defense Pass Efficiency Defense Tackles for Loss Allowed Kickoff Avg. Red Zone Defense Total Defense Passing Defense Punting Avg. Fumbles Recovered Fewest Yards Penalized Third Down Defense First Downs Allowed	18.8 115.4 68 (5.23) 62.2 .75 351.2 201 37.92 9 537 .35 236	4t 4t 4t 5t 5t 5t 5t 5t 5t 6t	h h h h h h h h h h h h	13th 19th 44th 13th 23rd 29th 53rd 54th 19th 27th 20th
Scoring Defense Pass Efficiency Defense Tackles for Loss Allowed Kickoff Avg. Red Zone Defense Total Defense Passing Defense Punting Avg. Fumbles Recovered Fewest Yards Penalized Third Down Defense First Downs Allowed Fewest Penalties/Game	18.8 115.4 68 (5.23) 62.2 .75 351.2 201 37.92 9 537 .35 236 5.00	4t 4t 4t 5t 5t 5t 5t 5t 6t 6t	h h h h h h h h h h h h	13th 19th 44th 13th 23rd 29th 53rd 53rd 54th 19th 27th 20th 24th
Scoring Defense Pass Efficiency Defense Tackles for Loss Allowed Kickoff Avg. Red Zone Defense Total Defense Passing Defense Punting Avg. Fumbles Recovered Fewest Yards Penalized Third Down Defense First Downs Allowed	$18.8 \\ 115.4 \\ 68 (5.23) \\ 62.2 \\75 \\ 351.2 \\ 201 \\ 37.92 \\ 9 \\ 537 \\35 \\ 236 \\ 5.00 \\ 6(.46) \\ \end{cases}$	4t 4t 4t 5t 5t 5t 5t 5t 5t 6t	h h h h h h h h h h h h h h h h h	13th 19th 44th 13th 23rd 29th 53rd 54th 19th 27th 20th
Scoring Defense Pass Efficiency Defense Tackles for Loss Allowed Kickoff Avg. Red Zone Defense Total Defense Passing Defense Punting Avg. Fumbles Recovered Fewest Yards Penalized Third Down Defense First Downs Allowed Fewest Penalties/Game Turnover Margin	18.8 115.4 68 (5.23) 62.2 .75 351.2 201 37.92 9 537 .35 236 5.00	4t 4t 4t 5t 5t 5t 5t 5t 6t 6t	, h h h h h h h h h h h h h h h h h h h	13th 19th 44th 41st 23rd 29th 53rd 54th 19th 27th 20th 24th 28th
Scoring Defense Pass Efficiency Defense Tackles for Loss Allowed Kickoff Avg. Red Zone Defense Total Defense Passing Defense Punting Avg. Fumbles Recovered Fewest Yards Penalized Third Down Defense First Downs Allowed Fewest Penalties/Game Turnover Margin Passes Defended Kick/Punts Blocked QB Sacks	$\begin{array}{c} 18.8\\ 115.4\\ 68 (5.23)\\ 62.2\\ .75\\ 351.2\\ 201\\ 37.92\\ 9\\ 537\\ .35\\ 236\\ 5.00\\ 6(.46)\\ 63 (4.85)\end{array}$	4t 4t 4t 5t 5t 5t 5t 6t 6t 6t 6t 7t	·h h h h h h h h h h h h h h h h h h h	13th 19th 44th 41st 13th 23rd 29th 53rd 54th 19th 27th 20th 24th 28th 32nd 71st 54th
Scoring Defense Pass Efficiency Defense Tackles for Loss Allowed Kickoff Avg. Red Zone Defense Total Defense Passing Defense Punting Avg. Fumbles Recovered Fewest Yards Penalized Third Down Defense First Downs Allowed Fewest Penalties/Game Turnover Margin Passes Defended Kick/Punts Blocked QB Sacks Rushing Defense	$18.8 \\ 115.4 \\ 68 (5.23) \\ 62.2 \\ .75 \\ 351.2 \\ 201 \\ 37.92 \\ 9 \\ 537 \\ .35 \\ 236 \\ 5.00 \\ 6(.46) \\ 63 (4.85) \\ 1 \\ 28 (2.15) \\ 149.8 \\ \end{cases}$	4t 4t 4t 5t 5t 5t 5t 6t 6t 6t 7t 7t	h h h h h h h h h h h h h h h h h h h	13th 19th 44th 41st 13th 23rd 29th 53rd 54th 19th 27th 20th 24th 28th 32nd 71st 54th 49th
Scoring Defense Pass Efficiency Defense Tackles for Loss Allowed Kickoff Avg. Red Zone Defense Total Defense Passing Defense Punting Avg. Fumbles Recovered Fewest Yards Penalized Third Down Defense First Downs Allowed Fewest Penalties/Game Turnover Margin Passes Defended Kick/Punts Blocked QB Sacks Rushing Defense Field Goal Pct.	$18.8 \\ 115.4 \\ 68 (5.23) \\ 62.2 \\ .75 \\ 351.2 \\ 201 \\ 37.92 \\ 9 \\ 537 \\ .35 \\ 236 \\ 5.00 \\ 6(.46) \\ 63 (4.85) \\ 1 \\ 28 (2.15) \\ 149.8 \\ 10/14 (.714) \\ \end{cases}$	4t 4t 4t 5t 5t 5t 5t 5t 6t 6t 6t 7t 7t 8t	h h h h h h h h h h h h h h h h h h h	13th 19th 44th 13th 23rd 29th 53rd 54th 19th 20th 24th 28th 32nd 71st 54th 49th 71st
Scoring Defense Pass Efficiency Defense Tackles for Loss Allowed Kickoff Avg. Red Zone Defense Total Defense Passing Defense Punting Avg. Fumbles Recovered Fewest Yards Penalized Third Down Defense First Downs Allowed Fewest Penalties/Game Turnover Margin Passes Defended Kick/Punts Blocked QB Sacks Rushing Defense Field Goal Pct. PAT Kicking	$18.8 \\ 115.4 \\ 68 (5.23) \\ 62.2 \\ .75 \\ 351.2 \\ 201 \\ 37.92 \\ 9 \\ 537 \\ .35 \\ 236 \\ 5.00 \\ 6(.46) \\ 63 (4.85) \\ 1 \\ 28 (2.15) \\ 149.8 \\ 10/14 (.714) \\ 38/39 (.974) \\ \end{cases}$	4t 4t 4t 5t 5t 5t 5t 6t 6t 6t 6t 7t 7t 8t	· h h h h h h h h h h h h h h h h h h h	13th 19th 44th 41st 23rd 29th 53rd 54th 19th 27th 20th 24th 28th 32nd 71st 54th 49th 71st 63rd
Scoring Defense Pass Efficiency Defense Tackles for Loss Allowed Kickoff Avg. Red Zone Defense Total Defense Passing Defense Punting Avg. Fumbles Recovered Fewest Yards Penalized Third Down Defense First Downs Allowed Fewest Penalties/Game Turnover Margin Passes Defended Kick/Punts Blocked QB Sacks Rushing Defense Field Goal Pct. PAT Kicking KO Coverage	$18.8 \\ 115.4 \\ 68 (5.23) \\ 62.2 \\ .75 \\ 351.2 \\ 201 \\ 37.92 \\ 9 \\ 537 \\ .35 \\ 236 \\ 5.00 \\ 6(.46) \\ 63 (4.85) \\ 1 \\ 28 (2.15) \\ 149.8 \\ 10/14 (.714) \\ 38/39 (.974) \\ 20.38 \\ 10/14 (.714) \\ 38/39 (.974) \\ 20.38 \\ 10/14 (.714) \\ 38/39 (.974) \\ 20.38 \\ 10/14 (.714) \\ .0000 \\ .00$	4t 4t 4t 5t 5t 5t 5t 5t 6t 6t 6t 6t 7t 7t 8t 8t	· h h h h h h h h h h h h h h h h h h h	13th 19th 44th 41st 23rd 29th 53rd 54th 19th 27th 24th 28th 32nd 71st 54th 49th 71st 63rd 58th
Scoring Defense Pass Efficiency Defense Tackles for Loss Allowed Kickoff Avg. Red Zone Defense Total Defense Passing Defense Punting Avg. Fumbles Recovered Fewest Yards Penalized Third Down Defense First Downs Allowed Fewest Penalties/Game Turnover Margin Passes Defended Kick/Punts Blocked QB Sacks Rushing Defense Field Goal Pct. PAT Kicking	$18.8 \\ 115.4 \\ 68 (5.23) \\ 62.2 \\ .75 \\ 351.2 \\ 201 \\ 37.92 \\ 9 \\ 537 \\ .35 \\ 236 \\ 5.00 \\ 6(.46) \\ 63 (4.85) \\ 1 \\ 28 (2.15) \\ 149.8 \\ 10/14 (.714) \\ 38/39 (.974) \\ \end{cases}$	4t 4t 4t 5t 5t 5t 5t 6t 6t 6t 6t 7t 7t 8t	·h h h h h h h h h h h h h h h h h h h	13th 19th 44th 41st 23rd 29th 53rd 54th 19th 27th 20th 24th 28th 32nd 71st 54th 49th 71st 63rd
Scoring Defense Pass Efficiency Defense Tackles for Loss Allowed Kickoff Avg. Red Zone Defense Total Defense Passing Defense Punting Avg. Fumbles Recovered Fewest Yards Penalized Third Down Defense First Downs Allowed Fewest Penalties/Game Turnover Margin Passes Defended Kick/Punts Blocked QB Sacks Rushing Defense Field Goal Pct. PAT Kicking KO Coverage Rushing Offense	$\begin{array}{c} 18.8\\ 115.4\\ 68 (5.23)\\ 62.2\\ .75\\ 351.2\\ 201\\ 37.92\\ 9\\ 537\\ .35\\ 236\\ 5.00\\ 6(.46)\\ 63 (4.85)\\ 1\\ 28 (2.15)\\ 149.8\\ 10/14 (.714)\\ 38/39 (.974)\\ 20.38\\ 171.8\\ 18\\ 9 (.69)\end{array}$	4t 4t 4t 5t 5t 5t 5t 5t 6t 6t 6t 6t 6t 8t 8t 8t 8t	·h h h h h h h h h h h h h h h h h h h	13th 19th 44th 13th 23rd 29th 53rd 54th 19th 27th 20th 24th 28th 32nd 71st 54th 49th 71st 63rd 63rd 67th 78th 81st
Scoring Defense Pass Efficiency Defense Tackles for Loss Allowed Kickoff Avg. Red Zone Defense Total Defense Passing Defense Punting Avg. Fumbles Recovered Fewest Yards Penalized Third Down Defense First Downs Allowed Fewest Penalties/Game Turnover Margin Passes Defended Kick/Punts Blocked QB Sacks Rushing Defense Field Goal Pct. PAT Kicking KO Coverage Rushing Offense Turnovers Gained Interceptions Pass Efficiency	$18.8 \\ 115.4 \\ 68 (5.23) \\ 62.2 \\ .75 \\ 351.2 \\ 201 \\ 37.92 \\ 9 \\ 537 \\ .35 \\ 236 \\ 5.00 \\ 6(.46) \\ 63 (4.85) \\ 1 \\ 28 (2.15) \\ 149.8 \\ 10/14 (.714) \\ 38/39 (.974) \\ 20.38 \\ 171.8 \\ 18 \\ 9 (.69) \\ 122.5 \\ 122.5 \\ 122.5 \\ 122.5 \\ 122.5 \\ 115.4 \\$	4t 4t 4t 5t 5t 5t 5t 6t 6t 6t 6t 6t 8t 8t 8t 8t 8t 9t 9t	· h h h h h h h h h h h h h h h h h h h	13th 19th 44th 41st 23rd 29th 53rd 54th 19th 20th 20th 24th 28th 32nd 71st 54th 49th 71st 63rd 58th 63rd 58th 71st 63rd 58th
Scoring Defense Pass Efficiency Defense Tackles for Loss Allowed Kickoff Avg. Red Zone Defense Total Defense Passing Defense Punting Avg. Fumbles Recovered Fewest Yards Penalized Third Down Defense First Downs Allowed Fewest Penalties/Game Turnover Margin Passes Defended Kick/Punts Blocked QB Sacks Rushing Defense Field Goal Pct. PAT Kicking KO Coverage Rushing Offense Turnovers Gained Interceptions Pass Efficiency Scoring Offense	$\begin{array}{c} 18.8\\ 115.4\\ 68 (5.23)\\ 62.2\\75\\ 351.2\\ 201\\ 37.92\\ 9\\ 537\\35\\ 236\\ 5.00\\ 6(.46)\\ 63 (4.85)\\ 1\\ 28 (2.15)\\ 149.8\\ 10/14 (.714)\\ 38/39 (.974)\\ 20.38\\ 171.8\\ 18\\ 9 (.69)\\ 122.5\\ 24.9\end{array}$	4t 4t 4t 5t 5t 5t 5t 5t 6t 6t 6t 6t 6t 8t 8t 8t 8t 8t 9t 9t 10	· h h h h h h h h h h h h h h h h h h h	13th 19th 44th 41st 23rd 29th 53rd 54th 19th 27th 20th 24th 28th 32nd 71st 63rd 54th 49th 71st 63rd 58th 67th 81st 89th
Scoring Defense Pass Efficiency Defense Tackles for Loss Allowed Kickoff Avg. Red Zone Defense Total Defense Passing Defense Punting Avg. Fumbles Recovered Fewest Yards Penalized Third Down Defense First Downs Allowed Fewest Penalties/Game Turnover Margin Passes Defended Kick/Punts Blocked QB Sacks Rushing Defense Field Goal Pct. PAT Kicking KO Coverage Rushing Offense Turnover Gained Interceptions Pass Efficiency Scoring Offense QB Sacks Allowed	$\begin{array}{c} 18.8\\ 115.4\\ 68 (5.23)\\ 62.2\\ .75\\ 351.2\\ 201\\ 37.92\\ 9\\ 9\\ 537\\ .35\\ 236\\ 5.00\\ 6(.46)\\ 63 (4.85)\\ 1\\ 28 (2.15)\\ 149.8\\ 10/14 (.714)\\ 38/39 (.974)\\ 20.38\\ 171.8\\ 18\\ 9 (.69)\\ 122.5\\ 24.9\\ 30 (2.31)\\ \end{array}$	4t 4t 4t 5t 5t 5t 5t 5t 6t 6t 6t 6t 6t 6t 7t 7t 8t 8t 8t 8t 9t 9t 10	· h h h h h h h h h h h h h h h h h h h	13th 19th 44th 41st 23rd 29th 53rd 54th 19th 27th 20th 24th 28th 32nd 71st 54th 49th 71st 63rd 58th 67th 81st 89th 95th
Scoring Defense Pass Efficiency Defense Tackles for Loss Allowed Kickoff Avg. Red Zone Defense Total Defense Passing Defense Punting Avg. Fumbles Recovered Fewest Yards Penalized Third Down Defense First Downs Allowed Fewest Penalties/Game Turnover Margin Passes Defended Kick/Punts Blocked QB Sacks Rushing Defense Field Goal Pct. PAT Kicking KO Coverage Rushing Offense Turnovers Gained Interceptions Pass Efficiency Scoring Offense QB Sacks Allowed Fourth Down Defense	$\begin{array}{c} 18.8\\ 115.4\\ 68 (5.23)\\ 62.2\\ .75\\ 351.2\\ 201\\ 37.92\\ 9\\ 537\\ .35\\ 236\\ 5.00\\ 6(.46)\\ 63 (4.85)\\ 1\\ 28 (2.15)\\ 149.8\\ 10/14 (.714)\\ 38/39 (.974)\\ 20.38\\ 171.8\\ 18\\ 9 (.69)\\ 122.5\\ 24.9\\ 30 (2.31)\\ .571\end{array}$	4t 4t 4t 5t 5t 5t 5t 5t 6t 6t 6t 6t 6t 6t 6t 8t 8t 8t 8t 8t 9t 9t 11	· h h h h h h h h h h h h h h h h h h h	13th 19th 44th 41st 13th 23rd 29th 53rd 54th 19th 27th 24th 28th 32nd 71st 54th 49th 71st 63rd 58th 67th 78th 81st 89th 85th
Scoring Defense Pass Efficiency Defense Tackles for Loss Allowed Kickoff Avg. Red Zone Defense Total Defense Passing Defense Punting Avg. Fumbles Recovered Fewest Yards Penalized Third Down Defense First Downs Allowed Fewest Penalties/Game Turnover Margin Passes Defended Kick/Punts Blocked QB Sacks Rushing Defense Field Goal Pct. PAT Kicking KO Coverage Rushing Offense Turnover Gained Interceptions Pass Efficiency Scoring Offense QB Sacks Allowed	$\begin{array}{c} 18.8\\ 115.4\\ 68 (5.23)\\ 62.2\\ .75\\ 351.2\\ 201\\ 37.92\\ 9\\ 9\\ 537\\ .35\\ 236\\ 5.00\\ 6(.46)\\ 63 (4.85)\\ 1\\ 28 (2.15)\\ 149.8\\ 10/14 (.714)\\ 38/39 (.974)\\ 20.38\\ 171.8\\ 18\\ 9 (.69)\\ 122.5\\ 24.9\\ 30 (2.31)\\ \end{array}$	4t 4t 4t 5t 5t 5t 5t 5t 6t 6t 6t 6t 6t 6t 7t 7t 8t 8t 8t 8t 9t 9t 10	· h h h h h h h h h h h h h h h h h h h	13th 19th 44th 41st 23rd 29th 53rd 54th 19th 27th 20th 24th 28th 32nd 71st 54th 49th 71st 63rd 58th 67th 81st 89th 95th
Scoring Defense Pass Efficiency Defense Tackles for Loss Allowed Kickoff Avg. Red Zone Defense Total Defense Passing Defense Punting Avg. Fumbles Recovered Fewest Yards Penalized Third Down Defense First Downs Allowed Fewest Penalties/Game Turnover Margin Passes Defended Kick/Punts Blocked QB Sacks Rushing Defense Field Goal Pct. PAT Kicking KO Coverage Rushing Offense Turnovers Gained Interceptions Pass Efficiency Scoring Offense QB Sacks Allowed Fourth Down Defense Time of Possession	$18.8 \\ 115.4 \\ 68 (5.23) \\ 62.2 \\ .75 \\ 351.2 \\ 201 \\ 37.92 \\ 9 \\ 537 \\ .35 \\ 236 \\ 5.00 \\ 6(.46) \\ 63 (4.85) \\ 1 \\ 28 (2.15) \\ 149.8 \\ 10/14 (.714) \\ 38/39 (.974) \\ 20.38 \\ 171.8 \\ 18 \\ 9 (.69) \\ 122.5 \\ 24.9 \\ 30 (2.31) \\ .571 \\ 27:27 \\ 27:27 \\ 27:27 \\ 20.38 \\ 30 (2.31) \\ .571 \\ 27:27 \\ 27:27 \\ 20.38 \\ 30 (2.31) \\ .571 \\ 27:27 \\ 27:27 \\ 20.38 \\ 30 (2.31) \\ .571 \\ 27:27 \\ 27:27 \\ 20.38 \\ 30 (2.31) \\ .571 \\ 27:27 \\ 27:27 \\ 20.38 \\ .521 \\$	4t 4t 4t 5t 5t 5t 5t 5t 6t 6t 6t 6t 6t 6t 7t 7t 8t 8t 8t 8t 9t 9t 10 11 11	· h h h h h h h h h h h h h h h h h h h	13th 19th 44th 23rd 29th 53rd 54th 19th 20th 24th 28th 32nd 71st 54th 49th 71st 63rd 54th 67th 78th 81st 89th 95th 87th 105th
Scoring Defense Pass Efficiency Defense Tackles for Loss Allowed Kickoff Avg. Red Zone Defense Total Defense Passing Defense Punting Avg. Fumbles Recovered Fewest Yards Penalized Third Down Defense First Downs Allowed Fewest Penalties/Game Turnover Margin Passes Defended Kick/Punts Blocked QB Sacks Rushing Defense Field Goal Pct. PAT Kicking KO Coverage Rushing Offense Turnovers Gained Interceptions Pass Efficiency Scoring Offense QB Sacks Allowed Fourth Down Defense Time of Possession Third Down Conversions Total Offense First Downs Gained	$\begin{array}{c} 18.8\\ 115.4\\ 68 (5.23)\\ 62.2\\ .75\\ 351.2\\ 201\\ 37.92\\ 9\\ 537\\ .35\\ 236\\ 5.00\\ 6(.46)\\ 63 (4.85)\\ 1\\ 28 (2.15)\\ 149.8\\ 10/14 (.714)\\ 38/39 (.974)\\ 20.38\\ 171.8\\ 18\\ 9 (.69)\\ 122.5\\ 24.9\\ 30 (2.31)\\ .571\\ 27.27\\ .318\end{array}$	4t 4t 4t 5t 5t 5t 5t 5t 6t 6t 6t 6t 6t 6t 7t 7t 7t 7t 10 11 11 11 11 12 21 22	· h h h h h h h h h h h h h h h h h h h	13th 19th 44th 41st 23rd 29th 53rd 54th 19th 27th 20th 24th 28th 32nd 71st 63rd 58th 67th 71st 63rd 58th 67th 81st 89th 81st 89th 95th 84th 105th 120th
Scoring Defense Pass Efficiency Defense Tackles for Loss Allowed Kickoff Avg. Red Zone Defense Total Defense Passing Defense Punting Avg. Fumbles Recovered Fewest Yards Penalized Third Down Defense First Downs Allowed Fewest Penalties/Game Turnover Margin Passes Defended Kick/Punts Blocked QB Sacks Rushing Defense Field Goal Pct. PAT Kicking KO Coverage Rushing Offense Turnover Gained Interceptions Pass Efficiency Scoring Offense QB Sacks Allowed Fourth Down Defense Time of Possession Third Down Defense Time of Possession Third Down Conversions Total Offense First Downs Gained Punt Return Defense	$\begin{array}{c} 18.8\\ 115.4\\ 68 (5.23)\\ 62.2\\ .75\\ 351.2\\ 201\\ 37.92\\ 9\\ 537\\ .35\\ 236\\ 5.00\\ 6(.46)\\ 63 (4.85)\\ 1\\ 28 (2.15)\\ 149.8\\ 10/14 (.714)\\ 38/39 (.974)\\ 20.38\\ 171.8\\ 18\\ 9 (.69)\\ 122.5\\ 24.9\\ 30 (2.31)\\ .571\\ 27:27\\ .318\\ 325\\ 217 (16.7)\\ 11.17\end{array}$	4t 4t 4t 5t 5t 5t 5t 5t 6t 6t 6t 6t 6t 6t 6t 7t 7t 8t 8t 8t 8t 9t 9t 10 11 11 11 12 12	· h h h h h h h h h h h h h h h h h h h	13th 19th 44th 41st 23rd 29th 53rd 54th 19th 27th 20th 24th 28th 32nd 71st 54th 49th 71st 63rd 58th 67th 71st 63rd 58th 81st 89th 95th 84th 87th 105th 121st
Scoring Defense Pass Efficiency Defense Tackles for Loss Allowed Kickoff Avg. Red Zone Defense Total Defense Passing Defense Punting Avg. Fumbles Recovered Fewest Yards Penalized Third Down Defense First Downs Allowed Fewest Penalties/Game Turnover Margin Passes Defended Kick/Punts Blocked QB Sacks Rushing Defense Field Goal Pct. PAT Kicking KO Coverage Rushing Offense Turnovers Gained Interceptions Pass Efficiency Scoring Offense QB Sacks Allowed Fourth Down Defense Time of Possession Third Down Conversions Total Offense First Downs Gained	$\begin{array}{c} 18.8\\ 115.4\\ 68 (5.23)\\ 62.2\\75\\ 351.2\\ 201\\ 37.92\\ 9\\ 537\\35\\ 236\\ 5.00\\ 6(.46)\\ 63 (4.85)\\ 1\\ 28 (2.15)\\ 149.8\\ 10/14 (.714)\\ 38/39 (.974)\\ 20.38\\ 171.8\\ 18\\ 9 (.69)\\ 122.5\\ 24.9\\ 30 (2.31)\\571\\ 27:27\\318\\ 325\\ 217 (16.7)\end{array}$	4t 4t 4t 5t 5t 5t 5t 5t 6t 6t 6t 6t 6t 6t 7t 7t 7t 7t 10 11 11 11 11 12 21 22	· h h h h h h h h h h h h h h h h h h h	13th 19th 44th 41st 23rd 29th 53rd 54th 19th 27th 20th 24th 28th 32nd 71st 63rd 58th 67th 71st 63rd 58th 67th 81st 89th 81st 89th 95th 84th 105th 120th

IOWA PROGRAM NOTES

- The Hawkeyes have earned bowl eligibility in 15 of the last 16 seasons.
- Iowa played in the Big Ten title game for the first time in program history on Dec. 5, 2015. Iowa earned Big Ten Conference championships in 2002 and 2004 and placed second in 2009. Iowa (8-0, 2002; 8-0, 2015) is one of three Big Ten teams to post a perfect mark in conference play since 1998 (BCS era), joining Michigan State (1) and Ohio State (5).
- Since the start of the 2003 season, Iowa has 113 wins, a total that ranks 24th-best in the nation.
- Iowa has ranked in the top 10 in the final Associated Press and CNN/USA Today coaches polls five times since 2002, including a ranking of seventh in both polls at the conclusion of the 2009 season. Iowa ranked eighth in 2002, 2003 and 2004. The Hawkeyes finished 2015 ranked ninth in the AP poll and 10th in the USA Today Coaches Poll. In the Big Ten, only Ohio State has more top 10 finishes since 2002.
- Since 1936 when the first AP poll was released, Iowa has appeared in the poll 312 times, the fifth highest total in the Big Ten (Ohio State, Michigan, Wisconsin, and MSU). Iowa has been the top-ranked team in the country 11 times.
- Iowa set a school record with 12 wins in 2015. The Hawkeyes won 11 games in 2002 (11-2), and 2009 (11-2). In 2009, Iowa started 9-0 and won 10 regular season games for just the fourth time in school history.
- Iowa won 10 or more games in three consecutive years (2002-04) for the first time in school history.
- Kirk Ferentz has been named Big Ten Coach of the Year four times (2002, 2004, 2009, 2015) and was named National Coach of the Year in 2002 and 2015. Only Michigan's Bo Schembechler (6) has more conference coach of the year honors. Iowa's Hayden Fry and Penn State's Joe Paterno both won the award three times.
- Iowa has had eight individual national award winners under head coach Kirk Ferentz. They include Brad Banks (2002 Davey O'Brien, Top Quarterback; 2002 Associated Press National Player of the Year); Dallas Clark (2002 Mackey, Top Tight End); Nate Kaeding (2002 Groza, Top Kicker); Robert Gallery (2003 Outland, Top Lineman); Shonn Greene (2008 Doak Walker, Top Running Back); Brandon Scherff (2014 Outland, Top Lineman), Desmond King (2015 Jim Thorpe).
- Iowa's offensive line earned the Joe Moore Award in 2016, an honor bestowed upon the top offensive line unit in the country.
- Iowa's football record in the 2000 decade was 80-45 (.640), a record that ranks as the best decade in Iowa football history, based on total wins. Iowa posted a record of 77-40-4 (.652) during the 1980's and the Hawkeyes were 62-53-2 (.538) in the 1990's. Iowa is 54-37 (.593) since 2010.
- Part of the Hawkeyes' long term success is due to the stability in the program. Iowa has had just two head coaches since 1979. Hayden Fry took over prior to the 1979 season and coached through the 1998 season, posting a record of 143-89-6. Current coach Kirk Ferentz replaced Fry and is leading the program for the 19th season. Ferentz also served as Iowa's offensive line coach from 1981-89 under Fry.

INSTANT REPLAY

Listed below are all the plays that have been reviewed in an Iowa game in 2017.

Game (Rvs) Reviewed Play (Confirmed/Reversed) Wyoming

IOWA IN OVERTIME

lowa holds a 6-4 record in overtime games. Iowa won its first overtime contest, defeating Penn State 26-23 on Nov. 4, 2000, in State College, Pa. The Hawkeyes are 2-3 in single overtime, 3-0 in double overtime and 1-1 in triple overtime. Iowa is 2-2 in overtime in Kinnick Stadium and 4-2 in overtime

road games	. Following	are Iowa s	overtime games:
Date	Result	OT's	Opponent
11/4/00	W, 26-23	Double	at Penn State
9/28/02	W, 42-35	Single	at Penn State
10/22/05	L, 23-20	Single	vs. Michigan
9/09/06	W, 20-13	Triple	at Syracuse
10/27/07	W, 34-27	Double	vs. Michigan St.
11/14/09	L, 27-24	Single	at Ohio State
9/10/11	L, 44-41	Triple	at Iowa State
10/13/12	W, 19-16	Double	at Michigan St.
10/26/13	W, 17-10	Single	vs. Northwestern
11/28/14	L, 37-34	Single	vs. Nebraska

CONSECUTIVE GAMES, NOT SHUTOUT

School	Games	Last Shutout
Nebraska	255	Sept. 21, 1996
	(26-0 at Arizona State	?)
IOWA	195	Oct. 14, 2000
	(31-0 at Illinois)	
Indiana	184	Oct. 14, 2000
	(58-0 at Michigan)	
Penn State	183	Oct. 6, 2001
	(20-0 vs. Michigan)	
Purdue	40	Nov. 2, 2013
	(56-0 vs. Ohio State)	
Michigan	36	Sept. 6, 2014
	(31-0 at Notre Dame,)
Wisconsin	28	Dec. 6, 2014
	(59-0 vs. Ohio State)	
Maryland	20	Oct. 3, 2015
	(28-0 vs. Michigan)	
Minnesota	20	Oct. 3, 2015
	(27-0 at Northwesterr	ı)
Northwest	ern 20	Oct. 10, 2015
	(38-0 at Michigan)	
Michigan S		Dec. 31, 2015
	vs. Alabama, CFP Sen	nifinal)
Illinois	1	Nov. 19, 2016
	(28-0 vs. Iowa)	
Rutgers	1	Nov. 19, 2016
	(39-0 vs. Penn State)	
Ohio State	0	Dec. 31, 2016
(31-0	vs. Clemson, CFP Ser	nifinal)

ALL ABOARD TO KINNICK STADIUM!

The Hawkeye Express, the passenger train that transports fans from Coralville to Kinnick Stadium, enters its 14th season in 2017.

Adults can ride the train for \$15, round trip, while children (12-and-under) ride for free. Tickets can be purchased in advance at the UI Ticket Office or on game day (cash only on game day) at the Hawkeye Express depot located near the boarding ramp. Media credentials are accepted as well. The trip to Kinnick Stadium is approximately 10 minutes.

Free parking is located in lots near the Comfort Suites and Coral Ridge Mall. Fans can begin boarding the train three hours prior to 11 a.m. kickoffs, and four hours prior to the start of afternoon and night games. Return trips begin at the start of the fourth period and run 90 minutes after the game.

The Hawkeye Express is owned by the Iowa Northern Railway Company and operates on the Iowa Interstate Railroad.

IOWA ANNOUNCES FOOTBALL GAME DAY ADJUSTMENTS

The University of Iowa has implemented changes intended to improve the safety and game day experience for fans attending Iowa football home games at Kinnick Stadium this fall. Changes include, but are not limited to, a partial closure of Hawkins Drive, a postgame two-lane traffic pattern on Melrose Avenue, single-game ADA parking, and information regarding the UI Hawkeye Marching Band pregame performance in the Recreation Building. A complete list of game day changes and procedures is available at http://hawkeyesports. com/footballgameday.

GRADUATE STUDENT-ATHLETES

Eight Hawkeyes completed their undergraduate degrees prior to the 2017 season. Seniors OL Ike Boettger, DL Daniel Gaffey, FB Drake Kulick, WR Matt VandeBerg, and TE Jon Wisnieski, and junior DL Parker Hesse all earned undergraduate degrees from the University of Iowa. Senior RB James Butler and junior WR Matt Quarells joined the Hawkeyes after earning their degrees from Nevada and New Mexico, respectively.

DEFENDING THE DEAN'S LIST

Of the 22 Hawkeye football student-athletes that made the UI Dean's during the 2016-17 academic year, 20 return in 2017-18. They include Toks Akinribade, Brandon Bishop, Sam Brincks, Drew Cook, James Daniels, Jake Hulett, Anthony Nelson, Matt Nelson, Levi Paulson, Colton Rastetter, Brady Reiff, Ryan Schmidt, Caleb Shudak, Brandon Snyder, Jacob Sobotka, Nathan Stanley, Jackson Subbert, Miles Taylor, Nate Wieting, and Jon Wisnieski.

TRUE FRESHMEN STARTERS SINCE 1999

Since 1999, Kirk Ferentz's first year as Iowa head coach, 18 true freshmen have started for the Hawkeyes.

2016 Manny Rugamba, CB (3 Games)	2009 Brandon Wegher, RB (2 Games)
2015 Jerminic Smith, WR (2 Games) 2015 James Daniels, LG (2 Games)	2006 Dominique Douglas, WR (11 Games) 2006 A.J. Edds, LB (1 Game)
2013 Matt VandeBerg, WR (2 Games) 2013 Desmond King, CB (12 Games)	2003 Mike Jones, LG (7 Games) 2003 Champ Davis, FB (1 Game)
2012 Greg Garmon, RB (1 Game)	2000 Benny Sapp, CB (8 Games) 2000 Bob Sanders, SS (4 Games)
2011 Jordan Canzeri, RB (1 Game)	2000 Jonathan Babineaux, FB (3 Games)
2010 Marcus Coker, RB (2 Games) 2010 James Morris, LB (4 Games)	1999 Fred Barr, LB (6 Games)



OVERALL WINS (all games played as member of B1G)

	Coach, Team	Wins	Seasons	Years
1.	Woody Hayes, OSU	205	28	1951-78
2.	Amos Alonzo Stagg, CHI	199	37	1896-32
3.	Bo Schembechler, MICH	194	21	1969-89
4.	Joe Paterno, PSU	162	19	1993-11
5.	Hayden Fry, IOWA	143	20	1979-98
6.	Henry Williams, MINN	136	22	1900-21
7.	Kirk Ferentz, IOWA	135	18	1999-pr.
8.	Robert Zuppke, ILL	131	29	1913-41
9.	Lloyd Carr, MICH	122	13	1995-07
10.	Barry Alvarez, WIS	119	18	1990-05

BIG TEN CONFERENCE WINS

	Coach, Team	Wins	Seasons	Years
1.	Woody Hayes, OSU	153	28	1951-78
2.	Bo Schembechler, MICH	143	21	1969-89
3.	Amos Alonzo Stagg, CHI	115	37	1896-32
4.	Hayden Fry, IOWA	96	20	1979-98
5.	Joe Paterno, PSU	95	19	1993-11
6.	Kirk Ferentz, IOWA	82	18	1999-pr.
7.	Lloyd Carr, MICH	81	13	1995-07
8.	Robert Zuppke, ILL	76	29	1913-41
9.	Duffy Daugherty, MSU	72	19	1954-72
10.	John Cooper	70	13	1988-00

HAWKEYES UNDER FERENTZ

Overall	135-92
vs. ranked teams	25-39
vs. unranked teams	
vs. Big Ten teams	
vs. Big Ten teams (home)	
vs. Big Ten teams (away)	
vs. Big Ten teams (neutral)	0-1
When rushing for 150 yards or r	nore86-17
When rushing for 200 yards or r	more54-6
When passing for 250 yards or r	more41-20
When passing for 300 yards or r	more10-8
When Iowa player rushes for 10	0 yards81-25
When opponent has 100-yard r	usher19-41
When opponent has 300-yard p	asser15-12
When scoring 30 points or more	e74-8
When scoring 20 points or more	e101-39
When opponent scores 25 point	ts or more16-58
When holding opponent to 10 p	ots or less52-1
When Iowa scores first	104-29
When Iowa leads at halftime	
When Iowa trails at halftime	
When game is tied at halftime	
When Iowa leads after 3 quarte	
When Iowa trails after 3 quarter	rs15-72
When game is tied after 3 quart	ers6-4
Games decided by 11 points or	
Games decided by 10 points or	
Games decided by 7 points or le	ess37-45
Games decided by 3 points or le	ess17-30
When Iowa has a positive turno	•
When opponent has a positive turn	•
When the turnover margin is ec	
When returning a punt/kickoff f	or a score9-6
Overtime games	
When temperature is 50 degree	
When temperature is below 50	•
When temperature is over 90 d	egrees3-3
When raining:	11-8

KIRK FERENTZ RADIO SHOW

Iowa Coach Kirk Ferentz is featured on "Hawk Talk with Kirk Ferentz" each week during the regular season. The radio call-in show is hosted by Gary Dolphin, the play-by-play voice of the Iowa Hawkeyes. The show airs live each Wednesday at 6:30 p.m. from Carlos O'Kelly's in Iowa City.

HOME GROWN HAWKEYES

Iowa's 2017 roster of 123 players includes 57 players from the state of Iowa. The roster includes 21 players from Illinois; nine from Wisconsin; six from Michigan; four from Maryland; three from Florida, New Jersey, South Dakota, and Texas; two from Minnesota, Missouri, Nebraska, and Ohio; and one from Georgia, Indiana, Kansas, Mississippi, Missouri, North Carolina, and Pennsylvania.

TROPHY GAMES

The Hawkeyes have four trophy games on the schedule in 2017. Iowa defends the Cy-Hawk trophy Sept. 9 at Iowa State, the Floyd of Rosedale trophy against Minnesota at Kinnick Stadium on Oct. 28, and the Heroes Trophy on Nov. 24 at Nebraska. Iowa will try to regain possession of the Heartland Trophy at Wisconsin on Nov. 11.

BLACK FRIDAY

Iowa and Nebraska will meet on Black Friday, the day after Thanksgiving, for the seventh consecutive season. The teams have split the last six meetings on Black Friday. The schools have played on Black Friday every year since Nebraska joined the Big Ten Conference. This season, for the first time since the rivalry was resumed, the game will kickoff at 3 p.m. (CT) and be televised on FS1.

2017 HALL OF FAME CLASS

The University of Iowa Athletic Department's 29th Hall of Fame class -- Tom Dunn, Kris (Fillat) Buchanan, Robert Gallery, Marty Kistler, Toni (Neykova) Bickford, Barb (Willis) Randall, and Andre Woolridge -- will be inducted into the National Iowa Varsity Club Athletics Hall of Fame on Friday, Sept. 1, 2017.

All former Hawkeye athletes who have won at least one major letter are eligible for the Iowa Athletics Hall of Fame. Athletes must have completed their eligibility at least 10 years and coaches/administrators at least five years prior to their selection.

The UI Athletics Hall of Fame induction ceremony is Sept. 1 at 6:30 p.m. (CT) inside the Grand Coral Ballroom at the Coralville Marriott Hotel and Convention Center. A hors d'oeuvres and cocktail reception precedes the induction ceremony at 5:30 p.m.

<u>FRYfest</u>

FRYfest is in its ninth year of celebrating all that is Hawkeye. The event, named after legendary UI football coach Hayden Fry, kicks off the UI football season each year at Coralville's Iowa River Landing.

Events include the World's Largest Hawkeye Tradeshow, panel discussions/autograph sessions with former Hawkeyes, Tailgate Row, Hawkeye Fashion Show, pep rally, fireworks, and an outdoor concert.

For more information on FRYfest: A Celebration of All that is Hawkeye, please visit FRYfest. com.make Big Ten road trips to Michigan State, Northwestern, Wisconsin, and Nebraska. Eight of Iowa's 12 regular season opponents participated in bowl games in 2016.



2017 PRESEASON HONORS

Nathan Bazata

Preseason third team All-Big Ten by College Sports Madness Preseason fourth team All-Big Ten by Athlon Sports

James Daniels

Rimington Award Preseason Watch List Outland Trophy Preseason Watch List Preseason fourth team All-America by Athlon Sports Preseason second team All-Big Ten by Athlon Sports Preseason second team All-Big Ten by College Sports Madness

Josey Jewell

Preseason first team All-America by Associated Press Big Ten Conference Preseason Watch List Lott IMPACT Trophy Preseason Watch List Bednarik Award Preseason Watch List Butkus Award Preseason Watch List Bronko Nagurski Trophy Preseason Watch List Wuerffel Trophy Preseason Watch List Preseason first team All-America by Athlon Sports Preseason first team All-America by College Sports Madness Preseason second team All-America by SI.com Named #29 on Sports Illustrated top 100 college football players Preseason first team All-Big Ten by Athlon Sports Preseason first team All-Big Ten by College Sports Madness

Boone Myers

Preseason third team All-Big Ten by College Sports Madness Preseason fourth team All-Big Ten by Athlon Sports

Anthony Nelson

Preseason third team All-Big Ten by Athlon Sports

Ben Niemann

Preseason fourth team All-Big Ten by Athlon Sports

Manny Rugamba

Preseason fourth team All-Big Ten by Athlon Sports

Matt VandeBerg

Preseason fourth team All-Big Ten by Athlon Sports

Akrum Wadley

Maxwell Award Preseason Watch List Doak Walker Award Preseason Watch List Preseason second team All-Big Ten by Athlon Sports Preseason second team All-Big Ten by College Sports Madness

Sean Welsh

Outland Trophy Preseason Watch List Preseason second team All-America by SI.com Preseason third team All-America by Athlon Sports Preseason third team All-America by College Sports Madness Preseason first team All-Big Ten by Athlon Sports Preseason first team All-Big Ten by College Sports Madness

IOWA FOOTBALL AND THE NFL

- Since 1999, Kirk Ferentz's first year as head coach, 120 former Hawkeyes have played in the NFL.
- At least one Iowa Hawkeye has been selected in every NFL Draft since 1978. Iowa's streak of 40 consecutive years with at least one selection ties as the seventh longest among all programs.
- Over the past 15 years, 137-of-154 (89 percent) of Iowa's senior starters have been drafted in the NFL or signed NFL free agent contracts.
- Over the past 10 years, Iowa has had 33 NFL Draft picks, second only to Ohio State (49) and tied with Penn State and Wisconsin.
- Since 2010, Iowa has had 30 players drafted in the NFL. Among Big Ten teams, only Ohio State has had more draft picks in that same time span (46). Michigan has also had 30 players selected in the NFL draft since 2010.
- Iowa has had four first round picks in the last eight NFL drafts -- OL Bryan Bulaga, 2010; DE Adrian Clayborn, 2011; OL Riley Reiff, 2012; OL Brandon Scherff, 2015. Only Ohio State (7) and Wisconsin (5) have more among Big Ten schools.
- Iowa had six players drafted in the 2012 NFL Draft, which tied for the most in the Big Ten and tied for fourth in the country.
- Former Hawkeye Marshal Yanda (Baltimore OL) is a six-time Pro-Bowler (2011-16) and was named NFL All-Pro in 2012, 2013, 2014, 2015, and 2016.
- In NFL 2011 regular season statistics, former Hawkeye linebackers Chad Greenway (Minnesota) and Pat Angerer (Indianapolis) finished third and fourth, respectively, in tackles. Greenway was named to the Pro Bowl in 2012 and 2013.
- Three former Hawkeyes were involved in the 2012 Super Bowl. DB Tyler Sash played for the Super Bowl champion New York Giants, while LB Jeff Tarpinian was on the injured reserve roster of the New England Patriots. Former Iowa center Brian Ferentz, now is his sixth year on staff and first as Iowa's offensive coordinator, was New England's tight ends coach.
- Former Iowa DB Sean Considine and OL Marshal Yanda won Super Bowl rings with the 2012 Baltimore Ravens in the 2013 Super Bowl.
- Former Iowa LB James Morris (injured reserve) earned a Super Bowl ring with the New England Patriots in 2015. Former TE Tony Moeaki played for the Seattle Seahawks in the same game.
- Former center James Ferentz was a member of the 2016 Super Bowl champion Denver Broncos.
- Former DT Jonathan Babineaux played for the Atlanta Falcons in Super Bowl LI. Former DE Adrian Clayborn and former DB Charles Godfrey were on the Atlanta injured reserve roster.
- Entering the 2017 season, every lowa senior starting tight end (12) under Kirk Ferentz has been drafted in the NFL or made an NFL team.
- All 11 members of Iowa's starting defensive unit in 2008 were either drafted or signed to NFL free agent contracts following the drafts.



92

91

88

76

72

72

69

68

66

64

63

62

62

61

61

61

60

60 59 59

58

58

58

57 56

56 56 56

56

53

53

52 51

51

51

Mar. 107

80

75

67

62

58 57

56

55

55 54 52

50

50

Iowa Wesleyan, 1890 91-0

Cornell, 1913...... 76-0

Des Moines, 1905 72-0

Northwestern, 1913...... 78-6

Northern Iowa, 1997...... 66-0

Northwestern, 1981...... 64-0

Cornell, 1920...... 63-0

Indiana, 1997 62-0

UTEP, 1986 69-7

Grinnell, 1900 63-2

Washington (Mo.), 1902 61-0

Knox, 1922 61-0

Cornell, 1894...... 60-0

Indiana, 1913 60-0

North Dakota St., 1947 59-0

Illinois, 1985..... 59-0

Drake, 1985..... 58-0

Upper Iowa, 1900 57-0 Western Michigan, 2013 59-3

Ball State, 2005 56-0

Ripon, 1928...... 61-6 Iowa State, 1985...... 57-3

Northern Illinois, 1986....... 57-3 Cincinnati, 1990...... 63-10 Kansas State, 1959...... 53-0

Minnesota, 1983 61-10

Iowa Defeats

Northern Illinois, 1991...... 58-7

Opponent, year Score Michigan, 19020-107

Illinois, 1902.....0-80

Minnesota, 1903 0-75

Minnesota, 1916......0-67


Michigan, 1970 0-55

USC, 1976......0-55 Kansas, 1895.....0-54

Minnesota, 1936...... 0-52 Notre Dame, 1967 6-56

Illinois, 1973.....0-50

Ohio State, 1950 21-83



Two punts were returned for a TD . . . by Iowa - - Kevonte Martin-Manley (83 and 63 yards), vs. Western Michigan, 9/21/13

A punt was blocked . . . by Iowa - - Aaron Mends vs. Maryland, 10/31/15 by an opponent - - Eric Murray at Minnesota, 11/8/14

A punt was blocked and returned for a TD... by Iowa -- Ben Niemann vs. Northwestern, 11/1/14 by an opponent -- Ryan Lewis (block), Pat Amara, Jr., return (TD) vs. Pittsburgh, 9/19/15

A field goal was blocked... by Iowa - - Josey Jewell, at Penn State, 11/5/16 by an opponent - - Jerel Worthy, Michigan State, 11/12/11

An interception was returned for a TD . . . by Iowa - - Desmond King (41 yards), at Purdue, 10/15/16 by an opponent - - Chauncey Gardner, Jr., (58 yards), vs. Florida, 1/2/17

Two interceptions were returned for a TD . . . by Iowa (individual) - - B.J. Lowery (35 and 13 yards) vs. Western Michigan, 9/21/13 by Iowa (team) -- Josey Jewell (34 yards), Bo Bower (88 yards) vs. North Texas, 9/26/15

A fumble was returned for a TD... by Iowa - - Christian Kirksey (52 yards), vs. Northern Illinois, 8/31/13 by an opponent - - Blake Dueitt (35 yards), vs. Ball State, 9/6/14

A blocked PAT attempt was returned for a score . . . by Iowa - - D.J. Johnson (99 yards), at Penn State, 9/28/02 by an opponent - - Jason Simmons (85 yards), at Ohio State, 11/2/91

A safety was scored . . . by Iowa - - Jaleel Johnson TFL De'Veon Smith on rush vs. Michigan, 11/12/16 by an opponent - - Iowa punter ran out of back of end zone vs. Iowa State, 9/13/08

A player rushed for over 200 yards . . . by Iowa - - Akrum Wadley (26-204), at Northwestern, 10/17/15 by an opponent - - Melvin Gordon (31-200), Wisconsin, 11/22/14

A player passed for over 300 yards... by Iowa - - Jake Rudock (311), Wisconsin, 11/22/14 by an opponent - - David Blough (458), Purdue, 10/15/16

A player scored four TDs . . . by Iowa - - Akrum Wadley (4 rush), at Northwestern, 10/17/15 by an opponent - - Darnell Autry (3 rush, 1 rec.), Northwestern, 11/9/96

A team rushed for over 400 yards . . . by lowa - - vs. Tulsa (408 yards), 9/13/97 by an opponent - - Indiana (433 yards), 9/30/00

A team passed for over 400 yards . . . by lowa - - vs. Indiana (426 yards), 10/23/99 by an opponent - - Purdue (458 yards), 10/15/16

A team gained over 600 yards of total offense . . . by lowa - - vs. Minnesota (613 yards), 11/19/05 by an opponent - - Wisconsin (604 yards), 11/13/99

A team scored over 50 points . . . by lowa - - vs. North Texas (62 points), 9/26/15 by an opponent - - at Minnesota (51 points), 11/8/14

A team was held under 75 yards rushing . . . by Iowa - - at Illinois (24-61 yards), 11/19/16 by an opponent - - at Penn State (26-30 yards), 11/5/16

A team was held under 100 yards passing . . . by Iowa - - at Nebraska (97 yards), 11/27/15 by an opponent - - vs. Florida (55 yards), 1/2/17

A team was held under 200 yards of total offense . . . by Iowa - - at Illinois (198 yards), 11/19/16 by an opponent - - Minnesota (171 yards), 11/21/09

lowa scored 3 or more non-offensive touchdowns... by lowa - - vs. Western Michigan (2 punts, 2 interceptions), 9/21/13





30 Bowl Games

11 Big Ten Championships

25 Consensus All-Americans

14 CFB Hall of Fame Inductees

PASSING

Nathan Stanley (So.)

Att: 3 at Purdue (10/15/16) Comp: 2, 2X, last at Purdue (10/15/16) Yards: 45 vs. North Dakota St. (9/17/16) Long: 37 vs. North Dakota St. (9/17/16)

Tyler Wiegers (Jr.)

Att: 2 at Northwestern (10/17/15) Comp: 1, 3X, last at Northwestern (10/17/15) Yards: 22 at Northwestern (10/17/15) TDs: --Long: 22 at Northwestern (10/17/15)

RUSHING

Toks Akinribade (So.) Att: 7 vs. Iowa State (9/10/16) Yards: 21 vs. Iowa State (9/10/16) Long: 7 vs. Iowa State (9/10/16)

Marcel Joly (Jr.)

Att: 1 vs. Illinois St. (9/5/15) Yards: 8 vs. Illinois St. (9/5/15) Long: 8 vs. Illinois St. (9/5/15) TD: --

Drake Kulick (Sr.) Att: 3 at Northwestern (10/17/15) Yards: 8 at Northwestern (10/17/15) Long: 6 at Northwestern (10/17/15)

Brady Ross (So.) Att: 1 at Illinois (11/19/16) Yards: 2 at Illinois (11/19/16) Long: 2 at Illinois (11/19/16)

Matt VandeBerg (Sr.)

Att: 1, 3X, last vs. Iowa State (9/10/16) Yards: 25 vs. Iowa State (9/10/16) Long: 25 vs. Iowa State (9/10/16)

Akrum Wadley (Sr.)

Att: 26 at Northwestern (10/17/15) Yards: 204 at Northwestern (10/17/15) TDs: 4 at Northwestern (10/17/15) Long: 75, 2X, last vs. Nebraska (11/25/16)

Kevin Ward (Sr.)

Att: 1 vs. North Texas (9/26/15) Yards: 5 vs. North Texas (9/26/15) Long: 5 vs. North Texas (9/26/15) TD: --

RECEIVING

Noah Fant (So.) Catches: 3 at Illinois (11/19/16) Yards: 25 at Illinois (11/19/16) Long: 14 vs. Wisconsin (10/22/16)

Austin Kelly (Jr.)

Catches: 1 at Purdue (10/15/16) Yards: 5 at Purdue (10/15/16) Long: 5 at Purdue (10/15/16)

Drake Kulick (Sr.)

Catches: 1 at Northwestern (10/17/15) Yards: 22 at Northwestern (10/17/15) Long: 22 at Northwestern (10/17/15)

Peter Pekar (Sr.)

Catches: 1 vs. Florida (1/2/17) Yards: 5 vs. Florida (1/2/17) Long: 5 vs. Florida (1/2/17)

Brady Ross (So.)

Catches: 1 at Rutgers (9/24/16) Yards: 6 at Rutgers (9/24/16) Long: 6 at Rutgers (9/24/16)

Matt VandeBerg (Sr.)

Catches: 9 at Iowa State (9/12/15) Yards: 129 vs. Iowa State (9/10/16) Long: 48 at Iowa State (9/12/15) TD: 2 vs. North Dakota St. (9/17/16)

Akrum Wadley (Sr.)

Catches: 7 vs. Wisconsin (10/22/16) Yards: 72 vs. Wisconsin (10/22/16) Long: 31 vs. Stanford (1/1/16) TD: 1, 4X, last vs. Michigan (11/12/16)

DEFENSE

Nathan Bazata (Sr.)

Tackles: 6 vs. Miami (Ohio) (9/3/16) Solo: 3, 2X, last vs. Stanford (1/1/16) Asst: 5 vs. North Dakota St. (9/17/16) TFL: 1.0, 6X, last at Minnesota (10/8/16) Sack: 1, 3X, last vs. North Dakota St. (9/17/16) Blk: 1 vs. Illinois St. (9/5/15) QH: 1 at Iowa State (9/12/15) PB: 2 vs. Iowa State (9/10/16) FR: 1 vs. North Texas (9/26/15)

Bo Bower (Sr.)

Tackles: 11 vs. North Dakota St. (9/17/16) Solos: 7 at Purdue (10/15/16) Asst: 9 vs. North Dakota St. (9/17/16) Sacks: 1, 3X, last vs. Michigan State (12/5/15) TFL: 1, 5X, last vs. Nebraska (11/27/15) INT: 1, 3X, last vs. North Texas (9/26/15) PB: 1, 7X, last at Illinois (11/19/16) FF: 1 at Minnesota (10/8/16) QH: 1, 3X, last at Nebraska (11/27/15)

Sam Brincks (Jr.)

Tackles: 2 vs. Iowa State (9/10/16) Asst: 2 vs. Iowa State (9/10/16) TFL: 0.5 at Illinois (11/19/16) PB: 1 vs. Iowa State (9/10/16) FR: 1 vs. Miami (Ohio) (9/3/16)

Adrian Falconer (Jr.)

Tackles: 1, 2X, last at Illinois (11/19/16) Solo: 1, 2X, last at Illinois (11/19/16)

Jake Gervase (Jr.)

Tackles: 2, 2X, last vs. Nebraska (11/25/16) Solo: 2, 2X, last vs. Nebraska (11/25/16) Asst: 1 vs. North Texas (9/26/15)

Parker Hesse (Jr.)

Tackles: 6, 3X, last at Nebraska (11/27/15) Solo: 4, 2X, last at Indiana (11/7/15) Assists: 4 vs. North Texas (9/26/15) Sacks: 2 at Rutgers (9/24/16) TFL: 2.5 at Rutgers (9/24/16) INT: 1 at Nebraska (11/27/15) QH: 1, 3X, last vs. Michigan (11/12/16) FR: 1, 2X, last vs. Michigan (11/12/16) PB: 1, 5X, last vs. Florida (1/2/17)

Josh Hockaday (Jr.)

Tackles: 6 vs. Miami (Ohio) (9/3/16) Solo: 3 vs. Miami (Ohio) (9/3/16) Asst: 3 vs. Miami (Ohio) (9/3/16) FF: 1, 2X, last vs. Michigan (11/12/16) PB: 1 vs. Miami (Ohio) (9/3/16)

Amani Hooker (So.)

Tackles: 1, 4X, last vs. Florida (1/2/17) Solo: 1 at Illinois (11/19/16) Asst: 1 at Minnesota (10/8/16)

Joshua Jackson (Jr.)

Tackles: 3 vs. Florida (1/2/17) Solo: 3 vs. Florida (1/2/17) Asst: 2 at Iowa State (9/12/15) TFL: 1 vs. Florida (1/2/17) PB: 2 vs. Nebraska (11/25/16)

Garret Jansen (So.)

Tackles: 3 vs. Iowa State (9/10/16) Solo: 2 vs. Iowa State (9/10/16) Asst: 1 vs. Iowa State (9/10/16)

Josey Jewell (Sr.)

Tackles: 16, 2X, last vs. Wisconsin (10/22/16) Solos: 11 at Indiana (11/7/15) Asst: 10, 2X, last vs. Wisconsin (10/22/16) Sacks: 2 at Northwestern (10/17/15) TFL: 2.5 at Northwestern (10/17/15) INT: 1, 4X, last vs. Stanford (1/1/16) FF: 1, 2X, last vs. Wisconsin (10/22/16) FR: 1 vs. Illinois (10/10/15) PB: 3 vs. Nebraska (11/25/16) QH: 2 vs. Michigan State (12/5/15) BLK: 1 at Penn State (11/5/16) (FG)

Amani Jones (So.)

Tackles: 1 at Purdue (10/15/16) Solo: 1 at Purdue (10/15/16) PB: 1 at Purdue (10/15/16)

Tyler Kluver (Sr.)

Tackles: 1 vs. Wisconsin (10/22/16) Solo: 1 vs. Wisconsin (10/22/16)





Cedrick Lattimore (So.)

Tackles: 1 at Illinois (11/19/16) Solo: 1 at Illinois (11/19/16) Sack: 1 at Illinois (11/19/16) TFL: 1 at Illinois (11/19/16) FF: 1 at Illinois (11/19/16)

Aaron Mends (Jr.)

Tackles: 2, 2X, last vs. Iowa State (9/10/16) Solo: 1, 3X, last vs. Florida (1/2/17) Assts. 2 vs. Illinois St. (9/5/15) QH: 1 at Nebraska (11/27/15) Sack: 1, 2X, last vs. Florida (1/2/17) TFL: 1 vs. Florida (1/2/17) Punt Block: 1 vs. Maryland (10/31/15)

Anthony Nelson (So.)

Tackles: 6, 2X, last at Rutgers (9/24/16) Solo: 4 at Rutgers (9/24/16) Assts: 4 vs. Miami (Ohio) (9/3/16) Sacks: 2.5 vs. Miami (Ohio) (9/3/16) TFL: 2.5 vs. Miami (Ohio) (9/3/16) FF: 2 vs. Miami (Ohio) (9/3/16) PB: 1 vs. Miami (Ohio) (9/3/16) QH: 1, 3X, last vs. Florida (1/2/17)

Matt Nelson (Jr.)

Tackles: 6 at Rutgers (9/24/16) Solo: 4 at Rutgers (9/24/16) Asst: 5 vs. North Dakota St. (9/17/16) Sack: 2 at Rutgers (9/24/16) TFL: 3 at Rutgers (9/24/16) FR: 1, 3X, last vs. Northwestern (10/1/16)

Ben Niemann (Sr.)

Tackles: 11 vs. North Dakota St. (9/17/16) Solos: 5, 2X, last at Rutgers (9/24/16) Asst: 6 vs. North Dakota St. (9/17/16) Sack: 1, 4X, last at Indiana (11/7/15) Int: 1 vs. Iowa State (9/10/16) Blk: 1 vs. Northwestern (11/1/14) TFL: 2.5 vs. Illinois St. (9/5/15) PB: 1, 6X, last vs. Nebraska (11/25/16) QH: 1, 4X, last vs. Michigan (11/12/16)

Michael Ojemudia (So.)

Tackles: 2, 2X, last vs. Iowa State (9/10/16) Solo: 2 vs. Iowa State (9/10/16) Asst: 2 vs. Miami (Ohio) (9/3/16) PB: 1 vs. Iowa State (9/10/16)

Brady Reiff (So.)

Tackles: 1 at Illinois (11/19/16) Asst: 1 at Illinois (11/19/16) TFL: 0.5 at Illinois (11/19/16)

Brady Ross (So.)

Tackles: 1, 3X, last at Penn State (11/5/16) Solo: 1, 3X, last at Penn State (11/5/16) FR: 1 vs. Michigan (11/12/16)

Manny Rugamba (So.)

Tackles: 7 at Illinois (11/19/16) Solo: 5 at Illinois (11/19/16) Asst: 2, 2X, last at Illinois (11/19/16) INT: 1, 2X, last vs. Michigan (11/12/16) FF: 1 at Illinois (11/19/16) FR: 1 at Illinois (11/19/16) TFL: 0.5 vs. Michigan (11/12/16) PB: 3 vs. Michigan (11/12/16)

Brandon Snyder (Jr.)

Tackles: 13 at Rutgers (9/24/16) Solo: 8, 2X, last at Penn State (11/5/16) Asst: 4, 3X, last at Penn State (11/5/16) INT: 1, 3X, last vs. Florida (1/2/17) TFL: 2 at Penn State (11/5/16) FF: 1, 3X, last vs. Florida (1/2/17) FR: 1, 2X, last at Minnesota (10/8/16) PB: 2 at Illinois (11/19/16)

Miles Taylor (Sr.)

Tackles: 8, 3X, last at Rutgers (9/24/16) Solo: 7 vs. Stanford (1/1/16) Asst: 6 at Nebraska (11/27/15) TFL: 1, 3X, last at Rutgers (9/24/16) PB: 1, 4X, last vs. Stanford (1/1/16) FR: 1 vs. Maryland (10/31/15) INT: 1 vs. Maryland (10/31/15) Sack: 1 vs. Michigan State (12/5/15)

Kevin Ward (Sr.)

Tackles: 3 vs. North Texas (9/26/15) Solo: 3 vs. North Texas (9/26/15) Asst: 1, 3X, last vs. Iowa State (9/10/16) TFL: 1 vs. North Texas (9/26/15) PB: 1 at Minnesota (10/8/16)

Kristian Welch (So.)

Tackles: 2 vs. Nebraska (11/25/16) Solo: 2 vs. Nebraska (11/25/16) Asst: 1 vs. Miami (Ohio) (9/3/16)

Devonte Young (So.)

Tackles: 1 at Penn State (11/5/16) Solo: 1 at Penn State (11/5/16)

PUNT RETURNS

Matt VandeBerg (Sr.)

Returns: 3, 3X, last vs. Nebraska (11/28/14) Yards: 32 vs. Nebraska (11/28/14) Long: 23 vs. Northern Iowa (8/30/14)

KICKOFF RETURNS

Drake Kulick (Sr.) Returns: 1 vs. Wisconsin (10/22/16) Yards: 13 vs. Wisconsin (10/22/16)

Yards: 13 vs. Wisconsin (10/22/16) Long: 13 vs. Wisconsin (10/22/16)

Brady Ross (So.)

Returns: 1, 2X, last at Purdue (10/15/16) Yards: 13 vs. North Dakota St. (9/17/16) Long: 13 vs. North Dakota St. (9/17/16)

Matt VandeBerg (Sr.)

Returns: 2 vs. Northern Iowa (8/30/14) Yards: 32 vs. Northern Iowa (8/30/14) Long: 23 vs. Northern Iowa (8/30/14)

SPECIALISTS

Keith Duncan (So.)

FG: 2, 3X, last vs. Michigan (11/12/16) FGA: 3 vs. Wisconsin (10/22/16) PAT: 7 at Purdue (10/15/16) Long: 41 vs. Wisconsin (10/22/16)

Colten Rastetter (So.)

Punts: 1 vs. Iowa State (9/10/16) Yards: 42 vs. Iowa State (9/10/16) Avg. 42.0 vs. Iowa State (9/10/16) Long: 42 vs. Iowa State (9/10/16)

Miguel Recinos (Jr.)

FG: 1 vs. Wisconsin (10/22/16) FGA: 1, 3X, last vs. Michigan (11/12/16) PAT: 2 vs. North Texas (9/26/15)



JWA FOOT 30 Bowl Games 11 Big Ten Championships 25 Consensus All-Americans 14 CFB Hall of Fame Inductees

MOST POINTS

1.	62 vs. Northwestern 62 vs. North Texas	11-9-02
	62 vs. North Texas	9-25-15
2.	59 vs. Northwestern	11-10-01
	59 vs. Western Michigan	9-21-13
4.	57 vs. Akron	8-31-02
5.	56 vs. Ball State	
	56 vs. Buffalo	9-6-03

FEWEST POINTS ALLOWED

1.	0 at Illinois	
	0 vs. Ball State	
	0 vs. Minnesota	11-21-09
	0 at Minnesota	11-22-08
	0 vs. Florida International	9-6-08
	0 vs. Syracuse	9-8-07
	0 vs. Ball State	9-3-05
	0 vs. Kent State	9-1-01
	0 vs. Northern Illinois	9-18-99

MOST FIRST DOWNS

1.	30 vs. Kent State	9-1-01
2.	29 vs. Indiana	9-30-00
	29 vs. Indiana	10-23-99
4.	28 at Purdue	11-9-13
	28 vs. Louisiana-Monroe	9-24-11
	28 vs. Ball State	9-26-10
	28 at Indiana	10-11-08
	28 vs. Minnesota	11-19-05
	28 vs. Buffalo	9-6-03

FEWEST FIRST DOWNS ALLOWED

1.	5 vs. Syracuse	9-8-07
2.	6 vs. Eastern Illinois	
	6 at Minnesota	11-22-08
	6 vs. Penn State	10-23-04
5.	8 vs. Ball State	9-26-10
	8 vs. Arizona	9-19-09
7.	9 vs. Georgia Tech	1-5-10
	9 vs. Penn State	
	9 vs. Western Michigan	9-21-13
	9 at Purdue	9-27-14

MOST RUSHING ATTEMPTS

1.	60 vs. Kent State	9-4-04
	60 at Iowa State	9-14-13
3.	59 vs. Northwestern	11-10-01
4.	58 vs. Missouri State	9-7-13
	58 vs. Western Michigan	9-21-13
6.	56 vs. Minnesota	11-16-02
7.	55 at Illinois	11-15-14
8.	53 vs. Minnesota	11-17-01
	53 at Purdue	10-15-16
9.	53 at Purdue 52 at Purdue	
9. 10.		
	52 at Purdue	11-9-13 10-11-08
	52 at Purdue 51 at Indiana	11-9-13 10-11-08 10-25-03
	52 at Purdue 51 at Indiana 51 vs. Penn State	11-9-13 10-11-08 10-25-03 9-27-14
	52 at Purdue 51 at Indiana 51 vs. Penn State 51 at Purdue	11-9-13 10-11-08 10-25-03 9-27-14 10-10-15
	52 at Purdue 51 at Indiana 51 vs. Penn State 51 at Purdue 51 vs. Illinois	11-9-13 10-11-08 10-25-03 9-27-14 10-10-15

FEWEST RUSHING ATT., OPPONENT

1.	17 by Miami (Ohio)	9-7-02
2.	19 by Kent State	9-4-05
3.	20 by Michigan State	10-30-10
	20 by Michigan	10-26-02
	20 by Utah State	9-21-02
	20 by Texas Tech	11-29-01
	20 by Western Michigan	9-21-13

	MC	OST RUSHING YARDS	
1	1.	376 vs. Akron	8-31-02
	2.	365 vs. Minnesota	11-16-02
	1	365 at Purdue	
	3.	318 at Purdue	11-9-13
	4.	304 at Illinois	11-15-14
	5.	301 vs. Illinois	10-1-05
	6.	300 vs. Utah State	9-21-02
	7.	298 vs. Missouri State	9-7-13
	8.	294 at Northwestern	10-17-15

FEWEST RUSHING YARDS ALLOWED

1.	-13 vs. Kent State	9-4-04
2.	7 at Minnesota	11-22-08
3.	10 vs. Montana	9-2-06
4.	14 vs. Miami (Ohio)	9-7-02
5.	19 vs. Wisconsin	

MOST PASSES ATTEMPTED

1	61 vs. Indiana	10-23-99
2.	56 at Maryland	10-18-14
3.	55 vs. Florida	1-1-06
	55 vs. Ball State	9-6-14
5.	51 vs. Minnesota	11-20-99
6.	48 vs. Pittsburgh	9-17-11
7.	47 vs. Michigan State	11-12-11
8.	46 vs. Michigan State	10-5-13
	46 vs. Purdue	11-6-04
10.	45 vs. Oklahoma	12-30-11
	45 vs. Ohio State	10-30-99

MOST PASSES COMPLETED

1.	36 vs. Indiana	9-30-99
2.	35 vs. Ball State	9-6-14
3.	32 vs. Florida	1-1-06
	32 at Maryland	
5.	31 vs. Pittsburgh	9-17-11
	31 vs. Northern Iowa	8-30-14
7.	30 vs. Indiana	9-30-00
8.	29 vs. Ohio State	10-30-99
9.	28 vs. Minnesota	11-20-99

FEWEST PASSES ATT., OPPONENT

1.	9 by Georgia Tech	1-5-10
2.	10 by Northwestern	10-27-12
3.	13 by Nebraska	9-23-00
	13 by Iowa State	9-11-99
5.	14 by Nebraska	11-23-12
	14 by Northwestern	10-26-13
	14 by Minnesota	11-8-14
	14 by Wisconsin	11-22-14
7.	15 by Nebraska	9-4-99
8.	16 by Northern Illinois	9-1-12
	16 by Wisconsin	11-13-99
FEWEST PASSES COMP., OPPONENT		

1.	2 by Georgia Tech	1-5-10
2.	6 by Northern Illinois	9-1-12
	6 by Iowa State	9-11-99
4.	7 by Northwestern	10-27-12
	7 by Syracuse	9-8-07
	7 by Buffalo	9-6-03
	7 by LSU	1-1-14
	7 by Indiana	10-11-14
8.	8 by Nebraska	11-23-12
	8 by Ball State	9-26-10

10.	9 by Maine	8-30-08
	9 by Penn State	11-13-04
	9 by Minnesota	10-23-04
	9 by Northwestern	11-1-14
	•	

MOST PASSING YARDS

1.	426 vs. Indiana	10-23-99
2.	399 vs. Pittsburgh	9-17-11
2.	380 vs. Indiana	9-30-00
3.	377 vs. Minnesota	11-19-05
4.	364 at Minnesota	11-18-06
5.	357 vs. Purdue	

FEWEST PASSING YARDS ALLOWED

1.	12 vs. Georgia Tech	1-5-10
2.	54 vs. Northern Illinois	9-1-12
3.	56 vs. Ball State	9-26-10
4.	58 vs. Buffalo	9-6-03
5.	63 vs. Nebraska	11-23-12
6.	72 at Purdue	9-27-14
7.	73 vs. Minnesota	11-20-04
8.	74 vs. Maryland	10-31-15
9.	75 vs. Northwestern	11-1-14
10.	79 vs. Syracuse	9-8-07
11.	82 vs. LSU	1-1-14

MOST TOTAL OFFENSE

1.	613 vs. Minnesota	11-19-05
2.	602 vs. Northwestern	11-10-01
3.	593 vs. Akron	8-31-02
4.	587 at Illinois	11-14-14
5.	562 vs. Ball State	9-26-10
6.	552 vs. Indiana	10-23-99
7.	546 at Minnesota	11-18-06

FEWEST TOTAL YARDS ALLOWED

1.	103 vs. Syracuse	9-8-07
2.	110 vs. Kent State	9-4-04
3.	112 vs. Ball State	
4.	134 at Minnesota	11-22-08
5.	144 vs. Montana	9-2-06
	144 vs. Ball State	9-3-05

PUNTING AVERAGE (MIN. OF 4)

1.	51.5 vs. W. Michigan	9-9-00
2.	51.0 vs. Arizona	9-19-09
3.	50.2 vs. Penn State	
4.	50.0 vs. Wisconsin	11-13-99
5.	49.2 vs. LSU	1-1-05
6.	49.0 vs. Miami (Ohio)	9-7-02

MOST TIME OF POSSESION

1.	41:53 vs. Kent State	9-4-04
2.	38:42 vs. Northern Illinois	9-1-12
3.	38:27 vs. Michigan	
4.	38:18 vs. Missouri State	9-7-13
5.	38:07 at Indiana	
6.	38:03 at Iowa State	9-14-13
7.	37:56 vs. Arizona	9-19-09
8.	37:37 at Minnesota	11-22-08
9.	37:36 vs. Nebraska	11-28-14
10.	37:22 at Northwestern	

Bold denotes 2016





IOWA FOOTBALL

2017 Iowa Football Numerical Roster

No).	Name	.Pos.
1		Wes Dvorak	DB
2		Peyton Mansell	
2		Brandon Bishop	
2 3	*	Keith Duncan ^	
3		Trey Creamer	
4		Nathan Stanley ^	
4		Josh Turner	
5	*	Manny Rugamba ^	
6		Ihmir Smith-Marsette	
6		Max Duchow	
7		Colten Rastetter	
7		Tom Herion	
8	*	Tyler Wiegers	
8		Matt Hankins	
9		Matt Quarells	
9		Geno Stone	
10		Camron Harrell	
11	*		
11		Ryan Boyle	
12		Brandon Smith	
13		Henry Marchese	
15	**	Joshua Jackson	
16		Kyshaun Bryan	
17		Cedric Boswell	
17		Ryan Schmidt	
18		Drew Cook	
18		John Milani	
19	***	Miles Taylor ^	
19		Max Cooper	
20		James Butler	
21		Ivory Kelly-Martin	
22		Toks Akinribade ^	RB
23		Dominique Dafney	
25	**	Akrum Wadley	
26	**	Kevin Ward	
26		Marcel Joly	
27	*	Amani Hooker ^	
28		Toren Young	
28		Jack Koerner	
29		Nate Wieland	
30	*	Jake Gervase	

No.	NamePos.
31 **	Aaron MendsLB
32	Djimon ColbertDB
33	Noah Clayberg ^DB
34 *	Kristian Welch ^LB
35	Barrington Wade LB
36 *	Brady RossFB
37 **	Brandon SnyderDB
38	T.J. HockensonTE
39 *	Nate WietingTE
40 **	Parker HesseDE
41 ***	Bo BowerLB
41	Drew ThomasATH
42	Shaun BeyerTE
42	Joe Ludwig LB
43 ***	Josey JewellLB
43	Keegan Glaus LB
44 ***	Ben Niemann ^ OLB
45 *	Drake KulickFB
45	Ben Campos LB
46 *	Austin KellyFB
46	Tommy KujawaTE
47	Lane AkreFB
48 *	
48	Bryce SchulteATH
49	Nick NiemannLB
50	Jacob Sobotka LB
50	Jackson Subbert LS
51	Will Anthony DL
52 ***	Boone MyersOL
52 *	Amani Jones ^LB
53 *	Garret Jansen DL
55	Kyle TaylorLB
57	Chauncey GolstonDE
58	Jake Newborg DL
59 *	Ross Reynolds OL
61	Cole BanwartOL
63	Spencer WilliamsOL
64	Kyler SchottOL
65	Marshall ColuzziLS
66 *	Levi PaulsenOL
66	Dalles JacobusDL

No.	Name Pos.
67	Levi DuwaDE
68	Landan PaulsenOL
69 **	Keegan Render OL
70 *	Lucas LeGrandOL
71	Mark KallenbergerOL
72	Coy Kirkpatrick OL
74	Austin Schulte DL
74	Tristan WirfsOL
75 ***	Ike BoettgerOL
76 **	Dalton FergusonOL
77	Alaric Jackson OL
77	Daniel Gaffey DL
78 **	James Daniels ^OL
79 ***	Sean WelshOL
80 *	Devonte Young ^WR
81	Jon WisnieskiTE
81	Kyle ConnellyWR
82 **	Adrian Falconer ^WR
82	Jack Kallenberger DL
84	Austin SpiewakLS
84	Nick EasleyWR
85 *	Nate VejvodaTE
86 *	Peter Pekar TE
87 *	Noah Fant ^TE
88 *	Jake Hulett DL
88	Jacob Coons TE
89 ***	Matt VandeBergWR
90 **	Sam BrincksDE
90	Ryan Gersonde P
91 *	Miguel RecinosK
91	Brady Reiff DL
92	Kyle GroenewegWR
93	Brandon SimonDE
94	A.J. EpenesaDE
94	Caleb ShudakPK
95 *	Cedrick Lattimore ^ DL
96 **	Matt NelsonDE
97	Romeo McKnightDE
97 ***	Tyler Kluver LS
98 *	Anthony NelsonDE
99 **	Nathan BazataDL

	Ĵ	IOV	7 A	F]	TBALL
30 Bowl Go	ames	11 Big Ten Champ	pionships	25 Conse	nsus All-A	merico	ans 14 CFB Hall of Fame Inductees
Offense							
PosNo.		Name	Ht.	Wt.	Yr.		ometown (Previous School)
SE 89	***	Matt VandeBerg	6-1	195	Sr.		randon, S.D. (Brandon Valley)
12 TE87	*	Brandon Smith ^ Noah Fant ^	6-3 6-5	205 232	Fr. So.		ake Cormorant, Miss. (Lake Cormorant) maha, Neb. (Omaha South)
39	*	Nate Wieting	6-4	250	So.		ockford, Ill. (Lutheran)
LT 52	***	Boone Myers	6-5	310	Sr.		/ebster City, Iowa (Webster City)
77		Alaric Jackson	6-7	320	#Fr.		etroit, Mich. (Renaissance)
LG 69	**	Keegan Render	6-4	310	Jr.		dianola, Iowa (Indianola)
59	*	Ross Reynolds	6-4	300	Jr.		/aukee, Iowa (Waukee)
C 78	**	James Daniels ^	6-4	295	Jr.		/arren, Ohio (Harding)
61	* * *	Cole Banwart	6-4	295	#Fr.		ttosen, Iowa (Algona)
RG79	***	Sean Welsh	6-3	295	Sr.		oringboro, Ohio (Springboro)
66 RT 75	***	Levi Paulsen Ike Boettger	6-5 6-6	305 307	So. Sr.		Ioville, Iowa (Woodbury Central) edar Falls, Iowa (Cedar Falls)
кт73 74		Tristan Wirfs ^	6-5	315	Fr.		lount Vernon, Iowa (Mount Vernon)
TE 38		T.J. Hockenson	6-5	243	#Fr.		hariton, Iowa (Chariton)
86	*	Peter Pekar	6-4	252	Sr.		reendale, Wis. (Greendale)
WR 84		Nick Easley	5-11	203	Jr.		ewton, Iowa (Iowa Western CC)
80	*	Devonte Young ^	6-0	200	So.	W	/aldorf, Md. (North Point)
OR 9		Matt Quarells	6-1	195	Jr.		t. Louis, Mo. (Hazelwood Central)
QB 4		Nathan Stanley ^	6-5	235	So.		lenomonie, Wis. (Menomonie)
8	*	Tyler Wiegers	6-4	225	Jr.		ake Orion, Mich. (Detroit Country Day)
RB 25	**	Akrum Wadley	5-11	195	Sr.		ewark, N.J. (Weequahic)
20 FB36	*	James Butler	5-9 6-1	210	Sr. So.		loomingdale, III. (Saint Francis)
гв 30 45	*	Brady Ross Drake Kulick	6-1	245 240	50. Sr.		umboldt, Iowa (Humboldt) Iuscatine, Iowa (Muscatine)
PK 91	*	Miguel Recinos	6-1	192	Jr.		lason City, Iowa (Mason City)
3	*	Keith Duncan ^	5-11	173	So.		/eddington, N.C. (Weddington)
Defense							
PosNo.		Name	Ht.	Wt.	Yr.	H	ometown (Previous School)
LE 98	*	Anthony Nelson	6-7	260	So.		rbandale, lowa (Waukee)
90	**	Sam Brincks	6-5	275	Jr.		arroll, Iowa (Kuemper)
LT 95	*	Cedrick Lattimore ^	6-5	295	So.		edford, Mich. (East English Village)
91	**	Brady Reiff	6-3	260	So.		arkston, S.D. (Parkston)
RT 99 96	**	Nathan Bazata	6-2	287	Sr.		owells, Neb. (Howells-Dodge)
96 RE 40	**	Matt Nelson Parker Hesse	6-8 6-3	285 257	Jr. Jr.		edar Rapids, Iowa (Xavier) /aukon, Iowa (Waukon)
94		A.J. Epenesa ^	6-5	270	Fr.		dwardsville, Ill. (Edwardsville)
OLB 44	***	Ben Niemann ^	6-3	233	Sr.		(camore, Illinois (Sycamore)
26	**	Kevin Ward	6-1	217	Sr.		omer Glen, Ill. (Providence Catholic)
MLB 43	***	Josey Jewell	6-2	236	Sr.		ecorah, Iowa (Decorah)
34	*	Kristian Welch ^	6-3	232	So.		ıla, Wis. (Iola-Scandinavia)
WLB 41	***	Bo Bower	6-1	235	Sr.		/est Branch, Iowa (West Branch)
31	**	Aaron Mends	6-0	227	Jr.		ansas City, Mo. (Winnetonka)
LC 15	**	Joshua Jackson	6-1	192	Jr.		orinth, Texas (Lake Dallas)
8 SS 19	***	Matt Hankins ^	6-1 5-10	175	Fr. Sr		ewisville, Texas (Marcus)
55 19 27	*	Miles Taylor ^ Amani Hooker ^	5-10 6-0	203 210	Sr. So.		lver Spring, Md. (Gonzaga College HS) Iinneapolis, Minn. (Park Center)
FS 30	*	Jake Gervase	6-1	210	ЗО. Jr.		avenport, Iowa (Assumption)
9		Geno Stone ^	6-0	195	Fr.		ew Castle, Pa. (Senior)
RC 11	*	Michael Ojemudia	6-2	200	So.		armington Hills, Mich. (Harrison)
17		Cedric Boswell	5-11	187	#Fr.		everly Hills, Mich. (Groves)
PT7		Colten Rastetter	6-2	210	So.		uttenberg, Iowa (Clayton Ridge)
2		Ryan Gersonde ^	6-4	185	Fr.	Μ	lilwaukee, Wisc. (Marquette)
Punt Returns:	89	Matt VandeBerg		Kickoff Returns:		25	Akrum Wadley
	15	Josh Jackson				21	Kelly-Martin
Deep Snaps:	97	Tyler Kluver		Holder:		7	Colten Rastetter
	50	Jackson Subbert				2	Ryan Gersonde
	* _	- Letters won ^ R	edshirt year stil	l available	# Indic	cates red	dshirt freshman



Game #1 vs. Wyoming

youtube.com/gohawkstv

@HawkeyeFootball Game Notes