

UNIVERSITY OF MINNESOTA ATHLETIC COMMUNICATIONS | 225 BIERMAN ATHLETIC BUILDING, 516 151* AVE SE, MINNEAPOLIS, MN 55455 | GOPHERSPORTS.COM

2022 SCHEDULE

	RANK	OPPONENT	TIME	TV	RESULT			
SEI	PTEMBE	R						
1	RV/RV	New Mexico State	8 p.m.	BTN	W, 38-0			
10	RV/RV	Western Illinois	11 a.m.	BTN	W, 62-10			
17	RV/RV	Colorado	2:30 p.m.	ESPN2	W, 49-7			
24	RV/RV	at RV/21 Michigan St.*	2:30 p.m.	BTN	W, 34-7			
OC	TOBER							
1	21/23	Purdue*^	11 a.m.	ESPN2	L, 10-20			
15	RV/RV	at #24/RV Illinois*	11 a.m.	BTN	L, 14-26			
22	RV/	at #16/16 Penn State*	6:30 p.m.	ABC	L, 17-45			
29	/	Rutgers*	1:30 p.m.	BTN	W, 31-0			
NO	VEMBE	2						
5	/	at Nebraska*	11 a.m.	ESPN2	W, 20-13			
12	/RV	Northwestern*	2:30 p.m.	BTN	W, 31-3			
19	RV/RV	lowa*	3 p.m.	FOX				
26		at Wisconsin*	TBA	TBA				
* Bi	g Ten ga	me // ^ Homecoming ga	ame // All ti	mes Cer	ntral			
AP/	AP/Coaches Poll rankings as of day of game							

WEEKLY MEDIA SCHEDULE

11/14 10 am	Head Coach P.J. Fleck (in person)
11/15 12 pm	Gopher Football Weekly with P.J. Fleck (KFAN)
1:15 pm	Student-athletes press conference (in person)
11/16 1 pm	DC Joe Rossi, OC Kirk Ciarrocca (via Zoom)
11/17	No Availability
11/18	No Availability
11/19 3 p.m.	vs. Iowa

UPDATED BIOS 5 STATS

Visit GopherSports.com for updated bios and career stats.

TABLE OF CONTENTS

Pages 12-13 Pages 14-15 Page 16 Pages 17-20 Pages 21-22 Pages 23-24 Page 25 Pages 26-27 Pages 28-29 Pages 30-43 Pages 44-48	Notes, Series History, Polls, Honors & Awards Record Book Coach Fleck, Record When Huntington Bank Stadium Roster, Pronunciations Single-Game Career Highs Longest Plays, Scoring Drives Career Starts/Games Played, Starting Lineups The Last Time Best of the Fleck Era
Faye 49	Floyd of Rosedale Hopity

ATHLETIC COMMUNICATIONS

Paul Rovnak e-mail: psrovnak@umn.edu | cell: 651-592-5741 Karl Anderson e-mail: kganders@umn.edu | cell: 612-910-2564 @GopherFootball | GopherSports.com



Minnesota Record: 7-3, 4-3 B1G Head Coach P.J. Fleck 6th Year (10th overall) at Minnesota: 42-26 vs. Iowa: 0-5 Overall Record: 72-48 vs. Iowa: 0-6

lowa Record: 6-4, 4-3 B1G Head Coach Kirk Ferentz 24th Year (27th overall) at Iowa · 184-114

vs. Minnesota: 17-6 Overall Record: 196-135 vs. Minnesota: 17-6

Date/Time: Nov. 19, 2022 / 3 p.m. Minneapolis Stadium: Huntington Bank Stadium Surface: FieldTurf Capacity: 50,805 Series Overall: Minnesota Leads 62-51-2 Streak: Minnesota Lost 7 Series at MN: Minnesota Leads 39-19-1 Streak: Minnesota Lost 3 Last Meeting: Minnesota lost 27-22 in Iowa City (11/13/21)

RV/RV MINNESOTA VS. IOWA

Site:

Television: FOX Tim Brando (PXP) Spencer Tillman (Analyst) Radio: KFAN SiriusXM: 99 or 196 SXM App: 958 Mike Grimm (PXP) Darrell Thompson (Analyst) Justin Gaard (Reporter) Tanner Hoops (Host) Dan Rowbotham (Engineer)

FIVE THINGS TO KNOW

RV/RV Minnesota (7-3, 4-3 B1G) plays its final home game of the season Saturday as it welcomes Iowa (6-4, 4-3) to Huntington Bank Stadium. Kickoff between two of the four teams tied for first in the Big Ten West is set for 3 p.m. on FOX with radio coverage on KFAN.

Mohamed Ibrahim has rushed 238 times in nine games this season for 1.261 vards (5.3 average) and 18 touchdowns. He's

posted those numbers despite missing the Purdue contest and not playing beyond the opening drive of the second half in any of the first three contests this season. In the process, he's extended his streak of 100-yard rushing games to 18 straight dating back to the 2020 Outback Bowl. According to ESPN, Ibrahim's streak is the longest by any FBS player since 2000. During the current stretch, Ibrahim has rushed 489 times for 2,640 yards and 36 touchdowns. He's averaging 5.40 yards per rush and 146.7 yards per game over that span and has added 14 catches for 99 yards. He's had three games of more than 200 yards during his streak, 12 games with at least two rushing touchdowns, six games with three or more scores and a pair of four-TD games that tied Minnesota's single-game record. More info on Ibrahim can be found on Page 5.

Minnesota boasts one of the best and most well-rounded 3

by allowing 274.0 total yards per contest. They also have the No. 4 defense in terms of scoring (13.1 ppg), No. 8 in passing yards allowed (167.3) and the No. 13 rush defense (106.8). Minnesota joins Illinois, Iowa, Iowa State and Michigan as the only teams in the nation that rank 13th or better in each of those categories.

Saturday marks the 116th all-time matchup between Minnesota and lowa, and it's also the 88th battle for Floyd of Rosedale,

a 15.5-inch high, 21-inch long bronze statue of a prized hog (a full history of which can be found on Page 48). First played for in 1935, the all-time series record for Floyd of Rosedale could not be much more even as the Hawkeyes hold a slight lead at 43-42-2.

The 2022 campaign is the sixth for head coach P.J. Fleck at 5 Minnesota, where he holds a record of 42-26. He is already fifth in program history for wins and sixth in Big Ten wins (25) and games coached (68). Fleck's .618 win percentage is third best

among the 11 Minnesota coaches with at least 45 games under their helm behind only Henry L. Williams (.786, 1900-21) and Bernie Bierman (.716, 1932-41, '45-50). In his 10th season overall as a college head coach, Fleck is 72-48 (.600).



Mohamed Ibrahim leads the nation in rushing touchdowns (18) and points per game (12.0) and is fourth in rushing yards per game (140.1) and eighth in all-purpose yards per game (144.9).

defenses in the nation under defensive coordinator Joe Rossi. The Golden Gophers rank eighth in the country

DEFENSIVE SPOTLIGHT Saturday's game features two of the top defenses in							
			are just a few st				
			and lowa with l				
			nplete team ran		5		
MINN I					NCAA		
274.0	8	5	Total	260.7	3	3	
13.1	4	3	Scoring	13.9	5	4	
106.8	13	4	Rush	88.6	8	3	
167.2	8	4	Pass Yards	172.1	10	5	
5.8	6	4	Yards/Pass Att.	5.1	1	1	
107.3	7	4	QB Rating	104.0	4	3	
4.83	16	6	Yards/Play	3.81	1	1	
.254	2	1	3rd Down %	.311	17	6	
14.1	6	4	First Downs	15.9	13	5	

Minnesota vs. Iowa // Nov. 19, 2022

QUICK FACTS

UNIVERSITY FACTS Location: Minneapolis, Minn. Population: 429,954 Founded: 1851 Joined Big Ten: 1896 (charter member) First Year of Big Ten Football: 1896 Enrollment: 52,376 Nickname: Golden Gophers Colors: Maroon and Gold Band: University of Minnesota Marching Band President: Joan T.A. Gabel Director of Athletics: Mark Coyle Faculty Reps: Dr. Frances Homans, Dr. Donald Dengel Ticket Office Phone: 612-624-8080 Website: GopherSports.com

TEAM INFORMATION

Offensive Formation: Multiple Defensive Formation: 4-3 Letterwinners returning from 2021: 41 (17 offense, 20 defense, 4 specialists) Letterwinners lost from 2021: 24 (10 offense, 13 defense, 1 specialists) Starters Returning from 2021: 14 (5 offense, 5 defense, 4 specialsts) Starters Lost from 2021: 12 (6 offense, 6 defense, 0 specialists)

COACHES

P.J. Fleck (SL)	Head Coach
Kirk Ciarrocca (PB)	Offensive Coordinator / QBs
Joe Rossi (PB)	Defensive Coordinator / LBs
Kenni Burns (SL)	Asst. Head Coach / RBs
Brian Callahan (SL)	Run Game Coordinator / O-line
Danny Collins (SL)	Safeties
Paul Haynes (SL)	Cornerbacks / Co-Defensive Coordinator
Greg Harbaugh (PB)	Tight Ends
Matt Simon (SL)	WRs / Co-Offensive Coordinator
Rob Wenger (SL)	Spec. Teams Coord. / Rush Ends
Brick Haley (SL)	Defensive Line
Gameday Locations: S	SL - Sideline; PB - Press Box

TEAM HISTORY

First Year of Football: 1882 All-Time Record: 725-535-44 (.573) All-Time Big Ten Record: 369-407-28 (.476) Huntington Bank Stadium Record: 57-36 (.613) Big Ten Championships (Last): 18 (1967) All-Time Bowl Record: 10-12 National Championships: 7 Consensus All-America Selections: 36 First Team All-Big Ten Selections: 185

A WIN WOULD...

• Improve Minnesota to 8-3 overall this season, 5-3 in Big Ten action and 6-1 in home contests

 Have Minnesota at eight wins for the third time in six years under Fleck (he would be the fifth Minnesota coach to have at least that many 8-win seasons)

• Give the Gophers eight wins for the third time in a fouryear span, something that's happened only once (2013-16) since 1905.

Mark six home wins in a season for the 14th time in school history and fourth instance since 1977

• Make the Gophers 63-51-2 all-time against Iowa, including 40-19-1 in Minneapolis and 1-5 under Fleck

• Snap a seven-game losing streak in the series (second longest active losing streak vs. one team) and a three-game skid in Minneapolis

Be Minnesota's first at home in the series since 2014

Enhance Fleck's record to 43-26 at Minnesota and 73-48 overall

FACING IOWA

▶ Minnesota and Iowa meet for the 116th time on Saturday with the Golden Gophers leading the all-time series, 62-51-2. The Gophers have more wins against the Hawkeyes than any other team in program history, while the 115 matchups are second after 131 games with Wisconsin.

Minnesota is looking to snap a seven-game losing streak in the series, last winning in 2014. The games have mostly been close, however, as five of the seven losses have been by seven points or less.

► The current stretch is the Gophers' longest losing streak all-time in the series and their second-longest active losing streak behind a 12-game mark against Ohio State.

▶ In Minneapolis, Minnesota leads the series 39-19-1. The 39 home wins are the most against one program, while the 59 games rank second behind 67 versus Wisconsin. The Hawkeyes have won three in a row at Huntington Bank Stadium with the Gophers' last win in the series coming at home in 2014, 51-14.

▶ P.J Fleck is looking for his first win against lowa as a college head coach. He's 0-5 at Minnesota and 0-6 overall.

I	PLAYER CONNECTIONS								
I	PREV. SCHOOL	MINNESOTA (YR.)	IOWA (YR.)						
I	Iowa Western CC	Frank Bierman (Jr.)	Kaden Wetjen (So.)						
I	Eden Prairie HS (MN)	Trey Bixby (Fr.)	Justice Sullivan (R-Fr.)						
I		Cole Kramer (R-Jr.)							
I	Lincoln-Way East (IL)	Jack Hawkinson (R-Fr.)	Turner Pallissard (Sr.)						
I	Hamilton (WI)	Lucas Finnessy (R-So.)	Alex Eichmann (Fr.)						
L									

Minnesota has one lowa native on its roster in junior TE Frank Bierman, who hails from Tipton and attended lowa Western CC for two seasons.

Iowa has two Minnesotans on its roster in redshirt freshman LB Justice Sullivan (Eden Prairie) and sophomore DL Yahya Black (Marshall).

Hawkeyes wide receiver Arland Bruce IV is the son of former Gophers wideout Arland Bruce III, who played at Minnesota during the 1998-99 seasons.

Minnesota cornerbacks coach Paul Haynes was the running backs coach at Northern Iowa in 1997 and the secondary coach in 1998, while Iowa's assistant defensive line coach Jay Niemann was UNI's secondary coach in 1997 and linebackers coach in 1998.

► lowa enters the game with a 6-4 record overall and is one of four teams tied for first in the Big Ten West at 4-3 in league play along with Minnesota, Illinois and Purdue. The Hawkeyes won three of their first four games this year before a three-game losing streak in October. They have since responded with a season-best three-game win streak.

Minnesota and Iowa have played four common opponents this year in Rutgers, Illinois, Northwestern and Purdue. The Hawkeyes have gone 3-1 in those games with the lone loss coming to the Illini, while the Gophers are 2-2 with wins over the Scarlet Knights and Wildcats.

Spencer Petras has completed 141-of-251 passes for 1,495 yards, five touchdowns and five interceptions for a QB rating of 108.8 in 10 games.

► Kaleb Johnson has 610 rushing yards with five touchdowns on 118 carries to lead the Hawkeyes rushing attack. The receiving corps is led by tight end Sam LaPorta, who has team highs in receptions (49) and receiving yards (506) and one score. Luke Lachey's two touchdown receptions lead the team.

▶ Defensively, Jack Campbell leads the team with 100 tackles and has added 3.5 tackles for loss, one interception, a forced fumble and a recovery. He leads the Big Ten and is 14th nationally with his 10.0 tackles per game.

Luke Van Ness has team highs in both tackles for loss (9.5) and sacks (6.0) and has blocked two kicks (third-best in the nation). ► In the secondary, Cooper DeJean leads lowa with four interceptions, while Kaevon Merriweather has three and Riley Moss has a team-best eight pass breakups.

LAST TIME VS. THE HAWKEYES

▶ With assistance from the AP: Alex Padilla threw for two touchdowns and ran for another, and No. 19 Iowa withstood three fourth-quarter comeback attempts to beat Minnesota 27-22 last season in Iowa City and keep the Floyd of Rosedale trophy for the seventh year in a row.

▶ Padilla completed 11 of 24 passes for 206 yards. He had a 1-yard touchdown dive in the second quarter, then had touchdown passes of 72 yards to Charlie Jones in the third quarter and 27 yards to Keagan Johnson in the fourth.

The Hawkeyes led 24-16 before Minnesota's Tanner Morgan threw a 68-yard touchdown pass to Chris Autman-Bell with 5:28 to play. The Gophers went for the two-point conversion, but Morgan's pass was tipped by Iowa safety Dane Belton and fell incomplete.

► The Gophers got the ball back at their own 10-yard line with 3:08 left. Morgan was sacked for a 7-yard loss on second down, and his fourth-down pass was broken up by lowa's Matt Hankins. Caleb Shudak's 29-yard field goal provided the final margin, and then the Hawkeyes' defense bowed up one more time when Minnesota drove to the Iowa 39. The game ended with Joe Evans sacking Morgan.

▶ Minnesota had a chance to take the lead down 17-16 to start the fourth quarter, but **Dragan Kesich's** 53-yard field-goal attempt was blocked by Logan Lee. Five plays later, Johnson took a short pass from Padilla and turned it into a 27-yard touchdown.

► The Gophers, who had the ball for 40 minutes, had 189 rushing yards against a Hawkeyes defense that came into the game ranked eighth nationally in rushing defense at 98.6 yards per game. **Ky Thomas** rushed for 126 yards to lead the Gophers.

► Matthew Trickett had three field goals for the Gophers. Minnesota's other touchdown came in the second quarter on backup quarterback Cole Kramer's 37-yard pass to tight end Ko Kieft.

PREVIOUSLY IN MINNEAPOLIS

▶ With assistance from the AP: Tyler Goodson rushed for 142 yards and two touchdowns on 20 carries, and lowa beat Minnesota 35-7 in Minneapolis in 2020 to keep the Floyd of Rosedale trophy for a sixth straight year.

► Jack Koerner and Riley Moss each picked off Tanner Morgan for the Gophers quarterback's first two-interception game in two years, and Zach VanValkenburg had three of the team's four sacks.

▶ Minnesota's Mohamed Ibrahim rushed for 144 yards on 33 attempts. Morgan finished 16 of 33 for 167 yards passing — hitting Rashod Bateman eight times for 111 yards and the lone touchdown with 14 seconds left.

Nico Ragaini and Mekhi Sargent each rushed for scores, and Spencer Petras went 9 of 18 for 111 yards passing and one touchdown to Ihmir Smith-Marsette, plus one interception for Iowa.

• Coney Durr had a team-high five tackles for Minnesota, while DJ Gordin IV had an interception.

MEMORABLE GAMES VS. IOWA

▶ Nov. 8, 2014: Maxx Williams caught three of Mitch Leidner's four touchdown passes, and Minnesota ran for 291 yards in a romp past Iowa 51-14 in their last victory in the series. The Minnesota defense forced three turnovers, including an interception and a fumble, and had four sacks.

Minnesota vs. Iowa // Nov. 19, 2022

TEAM COMPARISON

		-
	MINN	IOWA
Points Per Game	30.6	17.9
Points Allowed Per Game	13.1	13.9
Rush Yards Per Game	220.9	98.4
Rush Yards Allowed Per Game	106.8	88.6
Pass Yards Per Game	182.5	152.7
Pass Yards Allowed Per Game	167.2	172.1
Interceptions Thrown/Made	8/12	6/12
Total Offense Per Game	403.4	251.1
Total Defense Per Game	274.0	260.7
Yards Per Play	5.92	4.19
Yards Per Play Allowed	4.83	3.81
1st Downs Per Game	22.9	13.9
1st Downs Allowed Per Game	14.1	15.9
Turnover Margin	+5	+5
Sacks By/Allowed Per Game	1.60/1.00	2.80/3.30
3rd Down Offense/Defense	55.6/25.4	29.0/31.1
4th Down Offense/Defense	62.5/57.1	33.3/64.0
Red Zone Offense/Defense	90.7/89.5	77.3/84.6
Kick Return Average	23.29	22.41
Punt Return Average	6.82	9.83
Field Goal Percentage	91.7	77.8
Punting Average	39.76	45.45
Time of Possession	35:44	28:54
Penalties/Yards Per Game	4.10/36.10	4.40/35.00

NCAA RANKING COMPARISON

	MINN	IOWA
Points Per Game	49	124
Points Allowed Per Game	4	5
Rush Yards Per Game	14	119
Rush Yards Allowed Per Game	13	8
Pass Yards Per Game	118	123
Pass Yards Allowed Per Game	8	10
Interceptions Thrown/Made	68/14	34/14
Total Offense Per Game	57	130
Total Defense Per Game	8	3
Yards Per Play	51	128
Yards Per Play Allowed	16	1
1st Downs Per Game	35	131
1st Downs Allowed Per Game	6	13
Turnover Margin	31	31
Sacks By/Allowed Per Game	104/13	24/116
3rd Down Offense/Defense	1/2	126/17
4th Down Offense/Defense	25/89	120/111
Red Zone Offense/Defense	16/112	108/74
Kick Return Average	13	21
Punt Return Average	74	36
Field Goal Percentage	12	60
Punting Average	106	12
Time of Possession	2	88
Penalties/Yards Per Game	3/7	12/5

BIG TEN STANDINGS

			017		NUJ	
	West	B1G	Pct.	Overall	Pct.	Strk.
1.	Illinois	4-3	.571	7-3	.700	L2
	Minnesota	4-3	.571	7-3	.700	W3
	Iowa	4-3	.571	6-4	.600	W3
	Purdue	4-3	.571	6-4	.600	W1
5.	Wisconsin	3-4	.429	5-5	.500	L1
6.	Nebraska	2-5	.286	3-7	.300	L4
7.	Northwestern	1-6	.143	1-9	.100	L9
	East	B1G	Pct.	Overall	Pct.	Strk.
1.	Michigan	7-0	1.000	10-0	1.000	W10
	Ohio State	7-0	1.000	10-0	1.000	W11
3.	Penn State	5-2	.714	8-2	.800	W2
4.	Maryland	3-4	.429	6-4	.600	L2
	Michigan State	3-4	.429	5-5	.500	W2
6.	Rutgers	1-6	.143	4-6	.400	L6
	Indiana	1-6	.143	3-7	.300	L7
				SCHEDU	LE	
No	ov. 19 Illinois at M					
_	Indiana at N					
	Wisconsin a					
	Northweste	rn at Pi	urdue, 1	1 a.m. (F:	S1)	

Ohio State at Maryland, 2:30 p.m. (ABC

Penn State at Rutgers, 2:30 p.m. (BTN) Iowa at Minnesota, 3 p.m. (FOX) ▶ Nov. 20, 1999: Trailing 21-10 at haftime, Minnesota outscored Iowa 15-0 in the second half for a 25-21 victory, its last in Iowa City. **Billy Cockerham** ran for 122 yards and threw for 175 more with one touchdown. **Arland Bruce's** 73-yard touchdown run with just over 9:00 remaining proved to be the winning score. **Tyrone Carter** had 16 tackles in the win and the defense forced an interception, a lost fumble and had four sacks.

► Oct. 21, 1972: John King ran for 173 yards and tied a school record with four rushing touchdowns in a 43-14 win in Minneapolis. Doug Beaudoin added 135 yards on the ground as the Gophers had their biggest win over the Hawkeyes since a 55-7 victory in 1949.

RECAPPING NORTHWESTERN

With assistance from the AP: Mohamed Ibrahim rushed for 178 yards and three touchdowns and Minnesota's defense continued its dominance on Saturday as the Golden Gophers defeated Northwestern 31-3.

▶ Ibrahim, who carried the ball 36 times, extended his streak of consecutive 100-yard rushing games to 18, the longest in FBS since 2000. He also became the seventh player in Big Ten history with 50 career rushing touchdowns.

► The Gophers didn't ask freshman quarterback Athan Kaliakmanis, making his first home start in place of the injured Tanner Morgan, to do much. He was 7-for-13 passing for 64 yards and rushed four times for 28 yards. Kaliakmanis relieved Morgan at halftime of Minnesota's game at Nebraska on Nov. 5, rallying the Gophers from a 10-0 deficit to a 20-13 win.

► The Gophers entered the game with the No. 4-scoring defense in the country, allowing just 14.2 points per game. That average dipped further after they kept the Wildcats out of the end zone for the first time all season.

On the second play of the second half, Gophers defensive back Tyler Nubin intercepted a pass from backup quarterback Ryan Hilinski. Minnesota turned that into a 41-yard field goal by Matthew Trickett and a 17-3 lead.

Ibrahim's 1-yard plunge on the first play of the fourth quarter made it 24-3. It was Ibrahim's 18th rushing touchdown of the season, tying the school record set by Gary Russell in 2005.

► The Wildcats crossed the 50-yard line just twice in the first half. Midway through the first, they advanced to the Gophers 16 before Jordan Howden and Terell Smith teamed to stuff Evan Hull on fourth and 1.

► Later, the Gophers appeared poised to head into the locker room with a 14-0 halftime lead thanks to two scoring runs by Ibrahim. A punt pinned Northwestern at its own 7-yard line with 2:08 to play, but two passes later, the Wildcats were in field goal position.

► The Gophers defense, however, forced three straight incompletions, leading to Adam Stage's 35-yard field goal to get Northwestern on the board.

Northwestern turned it over on downs again midway through the third quarter, as Hilinski threw a swing pass just out of Hull's reach on fourth and 1 at Minnesota's 41.

IN THE POLLS

► Having won three in a row, Minnesota is among teams receiving votes in both the AP Poll and USA Today Coaches Poll. The Golden Gophers are eighth among those receiving votes by the AP, and sixth for those in the Coaches Poll.

Saturday will be the seventh time in 11 games this year that Minnesota enters the contest appearing in both polls. The Gophers were in both polls for each of its first six games this season, going 4-2.

► Two of Minnesota's 2022 opponents are also present in both polls. Penn State checks in at No. 11 in the AP Poll and No. 12 in the Coaches, while Illinois is receiving votes in both polls. Those two opponents, along with Purdue, are responsible for Minnesota's losses this season.

▶ Minnesota was receiving votes in the AP Preseason Poll. 2022 is the 11th season that Minnesota can make that claim, including three of the past four years, according to CollegePollArchive.com. The Gophers are looking to start and finish the year in the AP Poll for the second time in program history, also doing so in 2019.

THANK YOU SENIORS

▶ With Saturday being Senior Day, Minnesota is planning to honor the 15 Gophers that are playing in their final home game in a pregame ceremony.

► The players planning on taking part in Senior Day are Josh Aune, Chuck Filiaga, Clay Geary, Jordan Howden, Mohamed Ibrahim, Preston Jelen, Tanner Morgan, Samuel Pickerign, Axel Ruschmeyer, Thomas Rush, John Michael Schmitz, Terell Smith, Mariano Sori-Marin, Austin Sullivan and Matthew Trickett.

SUCCESS ON 3RD DOWNS

▶ Minnesota has been one of the top teams in the country this year, on both sides of the ball, on 3rd downs. The offense leads the country in conversion percentage, while the defense is second best in opponent conversion rate.

▶ Minnesota's offense has converted 70 of 126 3rd downs for a nation's best 55.6 percent. For context, there are only nine teams other than Minnesota above 50 percent in the FBS this year.

► The Gophers have converted on better than 63 percent of third downs in five of their 10 games this year, including a season-best 86.7 percent (13-15) versus Colorado.

► On the other side of the ball, Minnesota has allowed opponents to convert just 31-of-122 third downs, 25.4 percent. Marshall (21.6 percent) is the only team with a better rate than the Gophers, and only 10 other teams are under 30 percent on the season.

► The 31 conversions allowed are the fewest in the nation, and the 122 3rd downs faced are tied for eighth.

▶ Penn State has had the most "success" against Minnesota this year by converting 5-of-11 3rd downs (45.5%). Otherwise, Illinois was 6-of-17 (35.3%), Purdue was 4-of-14 (28.6%), Nebraska was 3-of-11 (27.3%), Michigan State was 2-of-8 (25.0%), Northwestern was 3-of-12 (25.0%), New Mexico State was 2-of-9 (22.2%), Rutgers was 2-of-10 (20.0%), Colorado was 1-of-12 (8.3%) and Western Illinois was 1-of-13 (7.7%).

EXTRA EFFICIENT

According to BCFToys.com, Minnesota has been one of the most efficient teams this year in regards to points per drive, net available yards and net yards per play.

Ratings and supporting data on BCFToys is calculated from the results of non-garbage possessions in FBS vs. FBS games.

▶ The Minnesota offense is averaging 2.63 points per drive, 40th in the FBS, while the defense is sixth at 1.32. The net rating of 1.31 points per drive is ninth in the nation.

► Available yards percentage is calculated by dividing drive yards earned by available yards measured from starting field position to end zone.

► The Gophers rank 41st offensively in available yards percentage at .512, while the defense is No. 11 at .346. That gives them a net percentage of .166 that sits 12th among FBS schools and 10th among Power 5 programs.

▶ Minnesota also ranks 80th in offensive yards per play at 5.48, while the defense is 10th in the FBS at 4.68. The net difference of 0.80 puts the team 27th in the FBS and 15th in the Power 5.

Minnesota vs. Iowa // Nov. 19, 2022

ALL-TIME VS. IOWA

Overall				GW	42 51 2
Home: Away:				<i>c</i>	62-51-2 39-19-1 23-32-1
Year 1891	Date 11/2	AP Ranks	W/L W	Score 42-4	Venue Away
1901 1902	11/2 10/26 10/25		W	16-0 34-0	Home Away
1903 1904	10/17		W	75-0 11-0	Home Away
1905	10/21 10/2		W	39-0 41-0	Home
1909 1911 1912 1914	10/28		Ŵ	24-6	Home Home Home
1914 1915	11/24 10/21 10/2 10/28 10/26 10/24 10/23 10/28		Ŵ	7-0 51-13	Away Home
1916			Ŵ	67-0 0-6	Home Away
1919 1920 1921 1922 1923 1924 1925	10/25 11/13 11/5 11/11 11/17 10/25 11/14		Ĺ	6.0	Home
1921	11/5		Ĺ	7-28 7-41 14-28	Away Home Away
1923	11/17		Ŵ	20-7 0-13	Away Home Away
1925 1926	11/14 11/6		Ŵ	33-0 41-0	Home Away
1927	10/22 10/27		Ŵ	38-0 6-7	Home
1929			Ľ	/_0	Away Home
1932	10/24		Ŵ	34-0 21-6 19-7	Away Home
1933	10/24 10/22 10/28 10/27 11/9		Ŵ	48-12	Awav
1927 1928 1929 1931 1932 1933 1934 1935 1936 1937 1938 1939	11/7	2/- 14/-	Ŵ	13-6 52-0	Away Home
1937	11/6 11/5	12/	W	35-10 28-0	Away Home
1940	10/26	20/-	Ŵ	28-0 9-13 34-6	Away Home
1941 1942	11/5 11/18 10/26 11/15 11/14	6/- 1/- 16/-	W	34-13 27-7	Home
1943 1944	11/13 11/18 11/17 11/16 11/15 11/13 11/5 11/4	- / -	W	33-14 46-0 19-20	Home Away
1945 1946	11/17	- - - -	Ŵ	19-20 16-6 7-13	Away Home
1947 1948	11/15	207- 147-	L W	7-13 28-21	Away Away Home
1949 1950 1951	11/5 11/4	- / - 20 / - 14 / - 9 / - - / - - / -	W L T	28-21 55-7 0-13	nome
1952	11/3 11/1		W		Away Home
1953	11/14 11/13	15/-	Ŵ	17-7 0-27 22-20 0-26	Away Home
1955 1956	11/13 11/5 11/10 11/9	-/- 6/-	L		Away Home
1957	11/9 11/8 11/7	-/- 6/- -/- -/-	L	20-44 6-28 0-33	Away Home
1959	11/5	-/- 3/1	L W	27-10	Home
1961 1962 1963	11/11 11/10	3 / 1 5 / - 10 / -	W	16-9 10-0	Away Home
1964	11/10 11/9 11/7 10/16 10/15	- / - - / -	L W	10-0 13-27 14-13	Away Home
1965 1966	10/16 10/15	- / - - / -	W	14-3 17-0	Away Home
1967 1968	11/4	- / - - / -	Ŵ	10-0 28-35	Away Home
1969 1970	11/1 10/31	- / - - / -	W	35-8	Away Home
1971 1972	10/16 10/21	- / - - / -	W	19-14 43-14	Away Home
1970 1971 1972 1973 1974 1975	10/31 10/16 10/21 10/20 10/19 10/25 10/23	- / - - / - - / - - / -	W	19-14 43-14 31-23 23-17 31-7 12-22	Away Home
19/0	10/25 10/23	- / - - / -	W	31-7 12-22	Home
1977 1978		- / - - / -	Ŵ		Away Home
1979 1980	10/20 10/25	- / - - / - - / -	W	22-20 24-7 24-6	Away Home
1981 1982	10/24 10/23	- / - - / - - / 6 - / - - / 11	W	12-10 16-21	Away Home
1980 1981 1982 1983 1984 1985	11/19 11/17	- / 11 - / -	W L W L	10-61 23-17	Away Home
1900	11/23 11/22	-/3 -/-	L	9-31 27-30	Away Home
1987 1988 1989	11/21	-/11 -/- -/3 -/- -/- -/- -/13	L	12-10 16-21 10-61 23-17 9-31 27-30 20-34 22-31 43-7 31-24 8-23 28-13 3-21	Away Home
1000	11/25	-/- -/13	Ŵ	43-7 31-24	Away Home
1991 1992 1993	11/23	- / 8	W L W L	8-23 28-13	Home
1994	11/20 11/19	- / 18 - / - - / - - / - - / - - / - - / - 17 / -	L	42-49	Home
1995 1996 1997	11/25	- / - - / -	L	3-45 24-43	Away Home
1998	11/22	- / -	L W	0-31 49-7	Away Home
1999 2000	11/20 11/18		Ŵ	3-43 24-43 0-31 49-7 25-21 27-24 24-42 24-42	Away Home
2001	11/17 11/16	-/- -/6	L		Away Home Away
2003 2004	11/15 11/13	-/- -/- -/6 19/20 -/- -/- -/- -/- -/15 -/24 -/- -/- -/. 5 -/.8	L	21:40 27:29 28:52 34:24 16:21 0:55 0:12 27:24 22:21 13:31 7:23 51:14	Home
2005	11/19 11/18	- / - - / -	W	28-52 34-24	Away Home
2007 2008	11/10 11/22	- / - - / -	L W L L	16-21 0-55	Away Home
2009 2010	11/21 11/27	- / 15 - / 24	L W	0-12 27-24	Home
2011	10/29 9/29	- / - - / -	W	22-21 13-31	Home Away
2013 2014	9/28 11/8	- / - - / -	L W	7-23 51-14	Home
2011 2012 2013 2014 2015 2016 2017	11/14 10/8	- / 8 - / -	L	35-40 7-14	Away Home
2017	10/14 10/20 10/20 10/24 10/25 10/24 10/23 11/19 11/25 11/21 11/21 11/21 11/21 11/25 11/24 11/25 11/24 11/25 11/24 11/25 11/24 11/25 11/24 11/25 11/25 11/25 11/24 11/25	- / -	W W L W L L	35-40 7-14 10-17 31-48	
2019 2020	11/16	7 / 23 - / - - / 19	Ĺ	7-35	Home Away Home
2021	11/13 11/13	- / 19	Ĺ	22-27	Away

EXPLOSIVE RUNS PUSH OFFENSE

▶ Minnesota has 146 plays from scrimmage this year that have gained at least 10 yards. Of those plays, 71 have been rushes of 10+ yards, tied for 12th most in the country.

▶ Mohamed Ibrahim is responsible for 38 of those 71 runs to rank third in the country for runs of 10+ yards. His eight runs of 20+ yards ties for 32nd in the FBS and his three runs of 30+ is tied for 53rd nationally.

► A list of the Gophers' longest plays this year can be found on Page 23.

MILESTONE WATCH

 Mohamed Ibrahim is 15 rushing attempts away from 800 for his career, the fourth Gopher to reach that number.
 If Ibrahim gets to 100 yards rushing Saturday, it would be his 24th 100-yard game, breaking a tie with Darrell Thompson for most in school history.

Ibrahim is 27 all-purpose yards away from matching
 Marion Barber III (4,495) for fourth in program history.
 In terms of single-season records, Ibrahim has tied
 Gary Russell's record of 18 rushing touchdowns set in
 2005 and needs one more to own the mark outright.

► Ibrahim is also one score back of Russell's overall touchdown mark of 19 in one season and six points behind Russell's single-season record of 114.

▶ Ibrahim also sits 11th in rushing yards (1,261), 12th in attempts (238), and 26th in all-purpose yards (1,304) and could jump several spots in all of those stats Saturday.

▶ With eight career interceptions, **Tyler Nubin** needs one more to crack Minnesota's top-10 and two more to become the eighth player to reach 10 for a Gopher career.

► Matthew Trickett is one made field goal away from tying Ryan Santoso (29) for ninth in career team history.

Trickett also needs to make three extra points to match Dan Nystrom (42 in 2002) for seventh in team single-season annals.

More milestone info can be found on pages 12-13.

MORE ON MO

► Mohamed Ibrahim is back in 2022 after missing nearly all of last season following a season-ending lower leg injury in Minnesota's 2021 season opener. As noted on Page 1, he's been one of the top running backs in the country this year.

Ibrahim leads the country with his 18 rushing touchdowns. There are 67 FBS teams that have not yet reached that number.

His 12.0 points per game and 18 total touchdowns are both tied for the nation's lead with Pitt's Israel Abanikanda.

Ibrahim has six games this year with at least two rushing touchdowns, tied with Ole Miss' Quinshon Judkins for the most in the country. Ibrahim is also one of seven FBS players this year to have three games with three or more rushing touchdowns.

► He's been asked to carry the load as of late, rushing at least 30 times in each of the last four games. His four games of 30+ rushing attempts is third in the country.

▶ Ibrahim is also second nationally in total points scored (108; 2nd in Big Ten) and rushing attempts per game (26.44; 2nd), fourth in rushing yards per game (140.1; 2nd) and rushing attempts (238; 2nd), fifth in rushing yards (1,261; 3rd) and 8th in all-purpose yards per game (144.89; 2nd).

Within the Big Ten, Ibrahim is fifth in points responsible for per game (12.0), sixth in yards per carry (5.30), seventh in points responsible for (108), and 14th in total offense per game (140.1).

GOPHERS VS. HAWKEYES FACTS

LAST WINS • Minnesota Home Win: • Minnesota Road Win: • Iowa Home Win: • Iowa Road Win:	11/8/2014 (51-14) 11/20/1999 (25-21) 11/13/2021 (27-22) 11/13/2020 (35-7)
GOPHERS' STREAKS • Current Streak: • Home Streak: • Away Streak: • All-Time Win Streak: • Home Win Streak: • Away Win Streak: • All-Time Losing Streak: • Home Losing Streak: • Away Losing Streak:	Lost 7 Lost 3 Lost 10 12 (11/2/1891-10/28/1916) 12 (11/17/1923-11/5/1949) 6 (10/16/1965-10/25/1975) 7 (11/14/2015-present) 3 (10/8/2016-present) 10 (11/17/2001-present)
THIS AND THAT Most Gophers Points - Win: Fewest Gophers Points - Loss: Most Gophers Points - Loss: Most Gophers Points - at Home: Fewest Gophers Points - at Home: Most Gophers Points - at Home: Most Iowa Points - Win: Fewest Iowa Points - Unit: Most Iowa Points - Loss: Most Iowa Points - Loss: Most Iowa Points - Loss: Fewest Iowa Points - Loss: Most Iowa Points - at Home: Fewest Iowa Points - at Home: Most Iowa Points - at Home: Most Iowa Points - at Home: Most Iowa Points - in MPLS: Eewest Iowa Points - in MPLS: Largest Gopher Road Win Margin: Largest Iowa Road Win Margin: Times Gophers Shut Out: Times Iowa Shut Out: Time Games:	48 (48-12, 10/27/1934) : 0 (7x, MR: 0-12, 11/21/2009) 55 (55-0, 11/22/2008) 6 (6-0, 11/2/1918) 24 (4x, MR: 24-27, 11/27/2010) 0 (18x, MR: 0-10, 11/4/1967) 61 (61-10, 11/1/191983) 0 (6x, MR: 0-10, 11/4/1967) 55 (55-0, 11/22/2008) 0 (12x, MR: 0-17, 10/15/1966) in: 75 (75-0, 10/17/1903)

CAREER STATS VS. IOWA

PLAYER Morgan Kramer	GP/GS 3/3 2/0	C-A 65-99 1-3	INT 2 1	TD 3 1	YDS 718 37	RTG 132.54 180.27
PLAYER Ibrahim Williams, B. Kramer Morgan	GP/GS 3/2 1/0 2/0 3/3	RUSH 49 5 1 17	YDS 215 28 4 -43	TD 0 0 0 0	AVG 4.4 5.6 4.0 -2.5	LG 13 13 4 11
PLAYER Autman-Bell Brown-Steph Ibrahim Jackson Spann-Ford	GP/GS 4/4 ens 2/1 3/2 1/1 2/0	6 REC 14 5 5 1 2	YDS 215 62 24 8 6	TD 1 0 0 0	AVG 15.4 12.4 4.8 8.0 3.0	LG 68 22 15 8 5
PLAYER Sori-Marin Howden Nubin, T. Oliver Carter Willis Smith Dixon Walley Aune Rush LeCaptain	GP/GS 4/3 3/2 2/1 2/2 2/0 3/1 2/0 1/1 2/1 4/0 2/0	11 9 9	TFL (SK 0 0.5-1 0 0-16 (1.0- 2.0-8 0 0 0 0 0 0 0 0 0 0 0 0 0 0 0	0 0 0	PBU 1 0 0 0 2 0 2 0 1 0	FF/FR 0/0 0/0 0/0 0/0 0/0 0/0 0/0 0/0 0/0 1/1 0/0 0/0
PLAYER Crawford Trickett Kesich	GP/GS F 2/0 1/0 2/0	G-FGA 3-3 0-1	LG X 31	P-XPA - 1-1 -	PUNT 10-365 - -	AVG 36.5
PLAYER Kesich Players listed	GP/GS 2/0 d recorded	KR - statistics	-	-	-	CO (TB) 7 (1)

Minnesota vs. Iowa // Nov. 19, 2022

THE POLLS

AP Poll Top 25 (Nov. 13)

Rnk	 Team	Record	, PtsPvs.		
1.	Georgia (62)				
2.	Ohio State (1)	10-0	1501		
3.	Michigan	10-0	1453		
4.	TCU	10-0	1374		
5.	Tennessee	9-1	13415		
6.	LSU	8-2	1218		
7.	USC	9-1	1152 8		
8.	Alabama	8-2	1140 10		
9.	Clemson	9-1	1055 12		
10.	Utah	8-2	965		
11.	Penn State*	8-2			
12.	Oregon	8-2			
13.	North Carolina	9-1	84315		
14.	Ole Miss	8-2	797 11		
15.	Washington	8-2	69324		
16.	UCLA	8-2			
17.	UCF	8-2	53722		
18.	Notre Dame	7-3	495 20		
19.	Kansas State	7-3			
20.	Florida State	7-3			
21.	Tulane	8-2			
22.	Cincinnati	8-2	237 RV		
23.	Coastal Carolina	9-1	143 RV		
24.	Oklahoma State	7-3	85 RV		
25.	Oregon State	7-3	81 RV		
Othe	ers receiving votes: No	orth Carolina	State 77, Texas		
65, L	JTSA 51, Troy 22, Duke	16, Liberty	15, Illinois 13*,		
Minn	Minnesota 7, Florida 6, Boise State 5, South Alabama 1.				

* - 2022 Opponent

AFCA Coaches Poll Top 25 (Nov. 13)

	AFCA CUACILES FU	• •			
Rnk	Team				
1.	Georgia (61)				
2.	Ohio State (1)				
3.	Michigan (1)	10-0	1445		
4.	TCU	10-0	1377		
5.	Tennessee	9-1	13325		
6.	USC	9-1	12147		
7.	LSU	8-2	1199 8		
8.	Alabama	8-2	1122 11		
9.	Clemson	9-1	105912		
10.	Utah	8-2	96113		
11.	North Carolina	9-1	90414		
12.	Penn State*	8-2	85915		
13.	Oregon	8-2	6		
14.	Ole Miss	8-2	9		
15.	Washington	8-2	67023		
16.	UCLA	8-2	57210		
17.	Kansas State	7-3	54722		
18.	UCF	8-2	52221		
19.	Notre Dame	7-3			
20.	Florida State	7-3	364 RV		
21.	Cincinnati	8-2	236 RV		
22.	Tulane	8-2	20317		
23.	Coastal Carolina	9-1	179 RV		
24.	Oklahoma State	7-3	115 RV		
25.	North Carolina State	7-3			
Othe	rs receiving votes: Tex	as 76, Oreg	gon State 62,		
Illinoi	s 48*, UTSA 40, Troy 32	2, Minnesot	a 30, Duke		
24, L	iberty 9, Pittsburgh 8, Ke	entucky 8, F	lorida 8, Boise		
State	5, Air Force 5, Wake Fo	orest 3, Sou	ith Alabama 2,		
Toledo 1.					

* - 2022 Opponent

▶ Ibrahim also leads all Power 5 players this year with 17 redzone rushing touchdowns, according to Pro Football Focus. The one rushing score that didn't come in the redzone was a 28-yarder against Rutgers, the longest TD run of his career.

► Also according to PFF, Ibrahim has 861 rush yards after contact, which ranks first among all Power 5 players.

 With 1,261 rushing yards on the season, he has reached 1,000 yards for the third time in his career (also doing so in 2018 and 2020). Ibrahim joins Laurence Maroney (2003-05) and Darrell Thompson (1986-87, '89) as the only Gophers to accomplish the feat.

▶ Ibrahim's 140.1 rushing yards per game currently ranks second best in Minnesota single-season history behind his school record of 153.7 per game set in 2020.

He's got 16 games in his career with multiple touchdowns (six this year), including seven games with at least three scores (three this season) and two games with a school-record four touchdowns.

▶ The 2020 Big Ten Ameche-Dayne Running Back of the Year, Ibrahim holds the program record with 51 career rushing touchdowns, 51 total touchdowns, 23 games of 100 yards rushing and four career games of 200 yards rushing. His 306 points are second overall and the most by a non-kicker at Minnesota. He's also currently the program leader in rushing yards per game (112.2).

Ibrahim is also second at Minnesota in rushing yards (4,264), fourth in rushing attempts (785), fifth in all-purpose yards (4,468) and eighth in yards per carry (5.43).

▶ Within the Big Ten, Ibrahim is tied for sixth in career rushing touchdowns with 51, while his 51 overall touchdowns is 10th in conference annals.

WINNINGEST OB AT MINNESOTA

Sixth-year senior quarterback **Tanner Morgan** is in his fourth full season as the Minnesota starter, and he's the winningest QB to wear the Maroon and Gold.

▶ Morgan was injured at Illinois and did not play at Penn State on Oct. 22, snapping a streak of 45 straight starts. With **Athan Kaliakmanis** under center against the Nittany Lions, it marked the first time a quarterback other than Morgan started for Minnesota since **Zack Annexstad** at Nebraska on Oct. 20, 2018.

Morgan missed only one game and returned the next week against Rutgers, completing 14-of-21 passes for 122 yards and running three times for 17 yards. Morgan missed the second half at Nebraska due to injury and did not play this past Saturday against Northwestern.

► This season, he has completed 103-of-153 passes for 1,324 yards and seven touchdowns with five interceptions. He's also added 63 rushing yards and a career-high four touchdowns on 32 carries.

► His completion percentage this season of .673 is on pace to break his own school record of .632 set in 2019, while his pass efficiency rating of 148.57 is currently ranked third in Minnesota single-season history.

▶ Morgan is 22nd in the FBS and third in the Big Ten in yards per pass attempt (8.65). Also within the conference, he's fourth in yards per completion (12.85), fifth in completion percentage (.673) and sixth in pass efficiency (148.6).

His career completion percentage of .622 is first in school history (50 points ahead of second place), as is his 150.58 efficiency rating, .702 win percentage and 33 wins.
 Morgan ranks second in school history in completion and attampts (457 of 1054) pageing words (0.206) page

and attempts (657-of-1056), passing yards (9,396), passing touchdowns (63), total offense (9,409), quarterback starts (47) and games with 250+ yards passing (12). He's also third in TD:INT ratio (1.97) and fourth in passing yards per game (188.2) and 300-yard passing games (4). ► He has led the Gophers in passing each year since 2018, joining him with Adam Weber (2007-10) and Rickey Foggie (1984-87) as the only QBs in Gopher history to lead the team in passing yards four times. He is on track to become the first to do it in five years.

Morgan has at least 12 season and game team records and was All-B1G Honorable Mention in 2020. In 2019, he was named All-B1G Second Team, a Davey O'Brien Award semifinalist and a Manning Award finalist.

MORGAN B1G PLAYER OF THE WEEK

After helping Minnesota to a 34-7 win at Michigan State on Sept. 24, Tanner Morgan was named the Big Ten Co-Offensive Player of the Week along with Michigan's Blake Corum.

▶ Morgan completed 23-of-26 passes for 268 yards and three touchdowns with no interceptions. It was his fourth career game completing at least 83 percent of his passes, and he now owns the top three marks in program history after completing 88.5 percent against the Spartans.

It was his eighth career game with at least three touchdowns passes and the third of his career with at least that many scoring strikes and no interceptions.

▶ Morgan was the first Gopher to be named Big Ten Offensive Player of the Week since Nov. 9, 2020, when Mohamed Ibrahim received the honor.

► It was the third time in his career that Morgan was tabbed as the conference's Offensive Player of the Week, as he was also bestowed the honor on Nov. 11, 2019 and Sept. 30, 2019. Morgan and Adam Weber are the only Minnesota quarterbacks to be named Big Ten Offensive Player of the Week three times in their careers.

kaliakmanis steps up at QB

Redshirt freshman Athan Kaliakmanis has played in eight games with two starts and gone 27-of-58 for 460 yards with one touchdown and three interceptions.

When Morgan was injured at Illinois, it was Kaliakmanis who came on in relief. He completed two of his six passes for 17 yards and threw the first two interceptions of his career.

► Kaliakmanis then made his first career start at Penn State's White Out in place of the injured Morgan, completing 9-of-22 passes for 175 yards with one touchdown and one interception, and rushing seven times for 45 yards Over the last 45 seasons, 31 different QBs have started for the Gophers. Kaliakmanis' 19.4 yards per completion ranked third best among those signal-callers in their debut.

► The last Gopher quarterback to make his first career start on the road before Kaliakmanis was **Conor Rhoda** at Maryland on Oct. 15, 2016, while the last Gopher OB to make his first career start against a ranked team was **MarQueis Gray** at then-No. 25 USC on Sept. 3, 2011. With Penn State ranked 16th, Kaliakmanis' start was against the highest ranked opponent for a first career start since **Andy Persby** started against then-No. 13 Penn State on Oct. 10, 1998.

► Kaliakmanis also replaced an injured Morgan in the second half at Nebraska, completing 6-of-12 passes for 137 yards and rushing three times for 27 yards. Minnesota was down 10-0 when Kaliakmanis entered the game and he helped led the Gophers to a 20-13 victory.

► He started Saturday against Northwestern and earned his first win as a starting quarterback. He passed for 64 yards on 7-of-13 passing.

▶ In his two starts, Kaliakmanis is 16-of-35 for 239 yards with one touchdown and one interception.

Kaliakmanis was a four-star recruit according to 247Sports and ESPN and ranked as the No. 16 quarterback in the nation according to Rivals. He was listed as the No. 2 prospect in Illinois according to 247Sports and 267th overall by ESPN.

Minnesota vs. Iowa // Nov. 19, 2022

SEASON HONORS AND AWARDS

Chuck Filiaga, OL

• Midseason All-Portal Team (The Athletic)

Mohamed Ibrahim, RB

- Doak Walker National Running Back of the Week (11/15)
- Second Team Midseason All-America Team (PFF)
- Senior Bowl Offensive Player of the Week (9/19)
- Rose Bowl Game Big Ten Player of the Week (9/19)
- PFF Team of the Week (Week 3, 9/20)

Tanner Morgan, QB

- Wuerffel Trophy Semifinalist
- Jason Witten Collegiate Man of the Year Award Semifinalist
- Big Ten Co-Offensive Player of the Week (9/26)
- Davey O'Brien Great 8 (Week 4, 9/27)

Tyler Nubin, DB

- Senior Bowl Defensive Player of the Week (10/31) Axel Ruschmeyer, OL
- Burlsworth Trophy Nominee

John Michael Schmitz, OL

- Rotary Lombardi Award Semifinalist
- First Team Midseason All-America Team (AP, CBS, ESPN, PFF)

Matthew Trickett, K

• Big Ten Special Teams Player of the Week (11/7)

RELIABLE TIGHT END TARGET

► Gopher tight end **Brevyn Spann-Ford** is making the most of his redshirt senior campaign as he leads the team in targets (47), receptions (31), receiving yards (374), touchdown receptions (2), yards after catch (187) and

YAC per game (18.7).
 With his totals, Spann-Ford is on pace to the be the first Gophers tight end to lead the team in receiving yards since Maxx Williams did it in 2013 and 2014. Before that, Patt Evans last did it in 1991.

Spann-Ford has been targeted at least two times in every game, the only Gopher to make that claim this year. He's also the only Minnesota player to have a catch in every game this season.

At Penn State, he set career highs in both receptions and receiving yards as he caught five balls for 68 yards and a score.

► Spann-Ford saw his production grow over the final weeks of last season. Of his 30 targets last year, 17 came in the final four weeks of the regular season, including a season-high six targets versus Illinois and four against lowa and Wisconsin. He caught 23 passes for 296 yards and a touchdown last year, tying for third on the team in receptions and ranking fourth in receiving yards.

► Spann-Ford's 76.7 percent catch rate was the best on the team for anyone with at least 10 targets last year.

JACKSON STEPPING UP

With Chris Autman-Bell out for the season, fellow wide receiver Daniel Jackson has helped pick up some of the production.

► Jackson missed the first two games of the season due to injury, but he's made up for lost time. He leads the team with 5.4 targets per game and is tied for team lead in touchdown receptions (2). He's also second in targets (43), receptions (26), receiving yards (355) receiving yards per game (44.4) and yards after catch (127), and third in YAC per game (15.9).

► He recorded three catches for 42 yards and two touchdowns at Michigan State for the first multi-TD game of his career. The next week against Purdue, he posted a career-high 110 receiving yards on six receptions, including a career-long 66 yard gain.

▶ His nine targets against the Boilermakers remain the

most by a Gopher this year, while his 41 targets over the last six games (since Autman-Bell's injury) are most on the team.

► Jackson has been the team's leading receiver four times this season, most on the squad.

▶ Despite missing two games last year, Jackson was second on the team in receptions (25), targets (53) and targets per game (4.8). He had a career-high 58 receiving yards versus Ohio State in the 2021 season opener.

BROWN-STEPHENS: PLAYMAKER

 Redshirt junior wide receiver Michael Brown-Stephens is third on the team in targets (38), receiving yards (338), receptions (22) and yards after catch (109).
 At Michigan State, he had a career-high six recep-

tions on six targets and led the team with 73 yards.

Last year he had 23 catches in 2021 and turned them into 392 receiving yards, the second-highest yardage total on the team. His 17.0 yards per catch average was third on the team and ranked fifth in the Big Ten among players with at least 20 catches.

► At Purdue last year, Brown-Stephens caught two passes for 105 yards, tallying catches of 54 and 51 yards, the second and third longest receptions by a Gopher last year, respectively. Since 2000, the only Minnesota player with more receiving yards on two or fewer receptions was **Duane Bennett**, with 121 yards on two catches vs. Michigan State on Oct. 31, 2009.

▶ The last time a Gopher had multiple catches of 50+ yards in one game was **Rashod Bateman**, who had TD catches of 86 and 61 yards at Illinois on Nov. 3, 2018.

Geary Making Most of 7th year

▶ Wide receiver Clay Geary is in his seventh season of eligibility for the Golden Gophers and making the most of his last go-around in Maroon and Gold.

► After redshirting as a freshman walk-on in 2016, he played in nine games over the next two seasons with one catch. He was put on scholarship prior to 2019 and was surprised with the news after throwing out the first pitch at a Minnesota Twins game. He then went on to play in 10 games that year, mostly on special teams, before appearing five times in 2020 with five receptions for 50 yards. Geary then missed all of 2021 after a torn ACL in camp.

► He's gotten back into the fold this year with six catches for 85 yards and a touchdown. The touchdown, an acrobatic eight-yard reception against Colorado, was the first of his career.

► Geary has caught six of the seven passes thrown his way, tied for the highest catch rate (85.7%) among Gophers with at least three targets this season.

POTTS, WILLIAMS BOUNCE BACK FROM INJURIES

► Running backs Trey Potts and Bryce Williams are both coming off season-ending injuries suffered in 2021.

Potts has 85 carries for 429 yards (5.0 average) and three touchdowns to go with three receptions for 23 yards in nine games (did not play at Illinois). Williams has played in all 10 games and has carried 47 times for 229 yards (4.9 average) and three scores and caught 10 passes for 83 yards.

Potts left the field in the fourth quarter of the team's 2021 game at Purdue. He was immediately observed and treated by the team's medical staff and was then transported to a hospital for further observation. Potts was discharged from an Indiana hospital on Oct. 8 and returned to Minneapolis. ► The Gophers turned to Potts as their lead back after the season-ending injury to All-American **Mohamed Ibrahim**. In four games as a starter, Potts rushed for 518 yards and scored six touchdowns on 102 carries.

▶ In his first career start against Miami (OH) on Sept. 11, 2021, Potts ran for 178 yards and two touchdowns on 34 carries, smashing personal highs in all three categories. In fact, Potts' 34 carries tied for 14th in the FBS.

► He followed that by rushing for 121 yards and a career-high three touchdowns on 26 carries at Colorado, then had 141 yards on 27 rushes against Bowling Green before adding 78 yards and a TD on 15 carries at Purdue.

► Overall on the season, Potts rushed 111 times for 552 yards and six touchdowns, averaging 110.4 yards per game and 5.0 yards per rush. He also caught three passes for 16 yards, returned six punts for 65 yards and brought back one kick for 17 yards.

From Sept. 11 to Oct. 2 (his four games as a starter), Potts had the third-most rushing yards of any FBS player in the country and the second most carries.

► Through games on Oct. 2 of last year, Potts ranked ninth in the country in rushing yards, 11th in rushing yards per game, 19th in punt return average (10.8), 21st in rushing TDs and 25th in all-purpose yards per game (130.0).

► Three games after Potts' injury, Williams suffered a season-ending injury at Northwestern.

In eight games in 2021, Williams ran for 186 yards and three touchdowns on 37 carries. Most of his production came in a three-game span, running for 184 yards and two touchdowns on 32 carries from Oct. 16 to Oct. 30. Williams was also second on the team in kick returns (5) and kick return yards (60).

▶ In the first game without Ibrahim or Potts, it was Williams who got the start against Nebraska on Oct. 16. It was the third start of his career and his first since Oct. 26, 2018. Williams finished with 127 rushing yards on 17 carries, highlighted by a career-long touchdown run of 56 yards that gave Minnesota a 30-16 lead with just over two minutes to play. The 56-yard run tied Ibrahim for the longest rush by a Gopher last year.

AUTMAN-BELL OUT FOR YEAR

► Sixth-year wide receiver Chris Autman-Bell suffered a season-ending lower leg injury against Colorado and had surgery on Sept. 21. Head coach P.J. Fleck said after the injury that the team would apply for a seventh-year of eligibility but would leave the decision up to Autman-Bell to use it or not if it was granted.

► Through three games this year, Autman-Bell was leading the team in targets (15), targets per game (5.0), receptions (11), receiving yards (214), receiving yards per game (71.3) and yards per catch (19.5), and he was tied for the lead in touchdown receptions (1).

► Against Western Illinois on Sept. 10, Autman-Bell caught five passes for 118 yards. It was his fifth career game with 100+ receiving yards and the second highest total of his career behind 129 against Purdue in 2020.

Autman-Bell has played in 47 career games with 125 catches (12th in program history) for 1,970 yards (9th) and 13 TDs (T-13th).

► He had caught at least one pass in 45 games and has made at least one catch in his past 41 games, which remains tied for the longest active FBS streak and the second longest streak in school history behind **Ron Johnson's** Big Ten record streak of 46 games.

▶ Despite missing the first two games of the 2021 season, and the majority of two others due to varying injuries, Autman-Bell still led the team last year in receptions (36), receiving yards (506), receiving yards per game (46.0), receiving touchdowns (6), targets (59) and targets per game (5.4).

GOPHER UPPERCLASSMEN

The 2022 season is unique in the number of players still competing in their fifth season of competition and beyond. Below is a list of those players for Minnesota.

FIFTH YEAR OR MORE (23)

Fifth Year (15)	
Aune, Josh	LB
Bishop, Beanie*	DB
Boe, Nathan	OL
Howden, Jordan	DB
Jefferies, Darnell*	DL
Jelen, Preston	RB
Oliver, Braelen	LB
Rush, Thomas	DL
Shaw, Karter*	OL
Smith, Terrell	DB
Sori-Marin, Mariano	LB
Spann-Ford, Brevyn	TE
Surgers, Lorenza*	DL
Trickett, Matthew*	К
Williams, Bryce	RB
Sixth Year (7)	
Autman-Bell, Chris	WR
Filiaga, Chuck*	OL
Ibrahim, Mohamed	RB
Morgan, Tanner	QB
Pickerign, Samuel	TE
Ruschmeyer, Axel	OL
Schmitz, John Michael	OL
Seventh Year (1)	

WR

* Grad Transfer

Geary, Clay

DEFENSIVE RANKINGS SINCE 2019

Joe Rossi was promoted to Minnesota defensive coordinator / linebackers coach on Nov. 24, 2018. Since 2019. Rossi's first full season as DC, the Gophers rank among the best defenses in the nation.

Stat	Total	FBS	P5	B1G
Pass Yards	7,884	3rd	2nd	1st
Rush Attempts	1,315	3rd	2nd	1st
Total Yards	13,261	3rd	2nd	2nd
First Downs	715	3rd	2nd	2nd
Passing TDs	48	4th	4th	2nd
Total Plays	2,519	6th	1st	1st
Passing 1st Downs	358	6th	2nd	1st
Pass Completions	692	10th	1st	1st
Rushing 1st Downs	303	10th	8th	4th
Points	860	10th	8th	5th
Rush Yards	5,377	11th	9th	5th
Touchdowns	107	T-11th	8th	5th
Completion Pct.	57.5	16th	8th	3rd
Pass Attempts	1,204	17th	3rd	1st
Rushing TDs	51	T-18th	T-13th	T-6th
Yards Per Play	5.3	T-25th	T-14th	6th

O-LINE RELOADS

Minnesota has one of 22 units named to the ► Midseason Honor Roll for the Joe Moore Award, which is given to the nation's most outstanding offensive line.

The Golden Gophers have used the same starting five on the offensive line in every game this season with Aireontae Ersery at left tackle, Axel Ruschmeyer at left guard, John Michael Schmitz at center, Chuck Filiaga at right guard and Quinn Carroll at right tackle.

The unit has given up just 10 sacks in 10 games, tied for 13th in the country in fewest sacks allowed. The rate of 1.0 sacks allowed per game is also tied for 13th. Minnesota has had five games this year with zero sacks allowed and has only had one game where they've allowed more than two sacks (3.0 at Nebraska).

▶ The Gophers are also tied for 16th with 42 tackles for loss given up this year. Those 42 TFLs have resulted in a loss of 133 yards, the 10th fewest yielded this year.

 Minnesota is coming off a 2021 season where it boasted one of the deepest and most experienced offensive lines in the entire country.

The Golden Gophers' line had more combined starts at the FBS level than any team in the nation with 235. In addition, 12 members of the unit had appeared in at least one game and nine had started at least one contest.

Four of the five starters have moved on, but Schmitz, a preseason All-American and nominee for the Lombardi Award, Outland Trophy and Rimington Award, returned to anchor this year's unit. The sixth-year senior has started a unit-high 33 games in his career and was Pro Football Focus' highest-graded returning center in the country.

PLAYER	LT	LG	С	RG	RT	OL	TOTAL
Schmitz	0	0	33	0	0	0	33
Filiaga^	0	8	0	13	0	0	21^
Ruschmeyer, A.	0	16	0	0	0	3	19
Shaw	0	0	0	19	0	0	19*
Ersery	10	0	0	0	1	0	11
Carroll	0	0	0	0	10	0	10
Boe	0	0	1	1	0	0	2
TOTAL	10	24	34	33	11	3	115
* all starts recorded while at Utah State							

In the season opener against New Mexico State, Ersery made his first career start at left tackle, while Ruschmeyer lined up next to him at left guard. Schmitz manned the center position, while Filiaga made his Gopher debut by starting at right guard, and Carroll, a Notre Dame transfer, made his first career start when he lined up at right tackle. The unit did not allow a sack, while racking up 297 yards on the ground.

While the unit may lack the number of starts as a year ago, it is certainly not a young group, but rather a group that has considerable experience in the program. Of the 19 offensive linemen on the Minnesota roster, nearly half are entering at least their fourth year of college, with 15 having at least two years of eligibility remaining.

Gophers 'd' Among the best

As noted on Page 1, Minnesota boasts one of the best defenses in the nation under defensive coordinator Joe Rossi

One reason Minnesota has been successful this year is that the defense gets off the field. The unit has limited opponents to just 56.7 plays per game this year, the second fewest in the country.

Minnesota has outscored opponents 231-84 over the first three quarters of games this year, including a 96-26 edge in the second quarter. Backups played significant fourth-quarter minutes in each of the team's first four games and yielded 21 points.

Minnesota vs. Iowa // Nov. 19, 2022

SHUT-DOWN DEFENSE

Minnesota has held 16 of its last 18 opponents, and 18 of its							
last 21, below their total offense average entering the game, including 11 by more than 100 yards and three by more than 200.							
Opponent	Year	Average	Yards	Diff.			
Northwestern	2022	354.0	278	-76.0			
at Nebraska	2022	402.1	267	-135.1			
Rutgers	2022	329.9	134	-195.9			
at Penn State	2022	414.3	479	+64.7			
at Illinois	2022	406.8	472	+65.2			
Purdue	2022	446.5	359	-87.5			
at Michigan State	2022	430.3	240	-190.3			
Colorado	2022	255.0	226	-29.0			
Western Illinois	2022	405.0	194	-211.0			
New Mexico State	2022	303.0	91	-212.0			
vs. West Virginia	2021	385.1	206	-179.1			
Wisconsin	2021	390.6	233	-157.6			
at Indiana	2021	305.7	218	-87.7			
at Iowa	2021	299.2	277	-22.2			
Illinois	2021	324.6	265	-59.6			
at Northwestern	2021	354.4	241	-113.4			
Maryland	2021	447.2	268	-179.2			
Nebraska	2021	493.6	377	-116.6			
at Purdue	2021	406.5	448	+41.5			
Bowling Green	2021	291.7	192	-99.7			
at Colorado	2021	321.5	63	-258.5			

Since the start of 2021 Minnesota has held 16 teams below 300 yards of offense in a game, including seven opponents this year, tied with Wisconsin for the most in the FBS in that span. Prior to their loss to Purdue, the Golden Gophers had held each of their prior 11 opponents under 300 vards of total offense.

In addition, Minnesota has held a team below 100 yards passing seven times since the start of 2021, tied for the most in the country in that span. The Gophers have done it three this year against New Mexico State (53), Colorado (90) and Rutgers (86).

Minnesota has held 16 of its last 22 opponents below their rushing average entering the game, including 10 by more than 50 yards.

Since the start of 2021, the Gophers have held 16 opponents to 16 points or fewer, second most in the nation behind only Georgia (18)

Including Saturday's 31-3 win over Northwestern, Minnesota has held five teams to seven points or fewer this season. That's the most such games in the FBS.

Minnesota has given up just 16 points in its last three games. That's tied for the fewest in any three-game span since 1999 (16 points allowed in 2021 Guaranteed Rate Bowl and first two games of 2022), and it's the fewest allowed in Big Ten play since allowing 15 points in a threegame span in 1967.

After shutting out New Mexico State in the 2022 season opener, Minnesota kept its next opponent. Western Illinois, off the scoreboard until a field goal with 1:10 remaining in the first quarter. It ended a scoreless streak by the Gophers defense of 112 minutes and 38 seconds dating back to the second guarter of the Guaranteed Rate Bowl versus West Virginia.

▶ The Leathernecks' late touchdown with less than five minutes to play was the first allowed by the Minnesota defense since the second guarter of the Guaranteed Rate Bowl versus West Virginia, a streak of nine straight quarters without allowing a TD.

STOPPING THE EXPLOSIVE PLAY

One key for success this year for the Minnesota defense has been the ability to prevent explosive plays. The longest pass play from scrimmage for a Gopher foe is 49 yards, while only five runs have gone for longer than 20 yards (tied for sixth fewest in the nation).

Minnesota vs. Iowa // Nov. 19, 2022

GOPHERS IN THE NFL

There were 16 former Gophers on an NFL roster, practice squad or injured reserve as of Nov. 7, 2022.

Player	At Minn.	Pos.	NFL Team
Rashod Bateman (IR)	2018-20	WR	Baltimore
De'Vondre Campbell	2013-15	OLB	Green Bay
Blake Cashman	2015-18	LB	Houston
Carter Coughlin	2016-19	LB	N.Y. Giants
Daniel Faalele	2018-21	OT	Baltimore
Jack Gibbens (PS)	2021	LB	Tennessee
Seth Green (PS)	2017-20	ΤE	Dallas
Tyler Johnson (PS)	2016-19	WR	Tampa Bay
Ko Kieft	2017-21	ΤE	Tampa Bay
Boye Mafe	2018-21	LB	Seattle
Eric Murray	2012-15	S	Houston
Esezi Otomewo	2018-21	DE	Minnesota
Benjamin St-Juste	2019-20	СВ	Washington
Maxx Williams (PS)	2013-14	ΤE	Arizona
Damien Wilson	2013-14	OLB	Carolina
Antoine Winfield, Jr.	2016-19	S	Tampa Bay

STRONG AWAY FROM HOME

Dating back to a 37-15 win at Wisconsin on Nov. 24, 2018, Minnesota has gone 16-6 (.727) away from home, including two bowl wins. It's the best 22-game stretch away from home in team history. Since the date of Minnesota's win at Wisconsin, the only Big Ten team with more wins or a higher win percentage away from home is Ohio State at 20-3 (.870). Below is a list of the 21 Gopher games during the current span.

Data	Oppoppt	W/L	Cooro	Vanua	
Date	Opponent		Score	Venue	
11/24/18	Wisconsin	W	37-15	Away	
12/26/18	Georgia Tech	W	34-10	Neutral ¹	
9/7/19	Fresno State	W	38-25 (2ot)	Away	
9/28/19	Purdue	W	38-31	Away	
10/19/19	Rutgers	W	42-7	Away	
11/16/19	Iowa	L	19-23	Away	
11/23/19	Northwestern	W	38-22	Away	
1/1/20	Auburn	W	31-24	Neutral ²	
10/30/20	Maryland	L	44-45 (ot)	Away	
11/7/20	Illinois	W	41-14	Away	
12/12/20	Nebraska	W	24-17	Away	
12/19/20	Wisconsin	L	17-20 (ot)	Away	
9/18/21	Colorado	W	30-0	Away	
10/2/21	Purdue	W	20-13	Away	
10/30/21	Northwestern	W	41-14	Away	
11/13/21	Iowa	L	22-27	Away	
11/20/21	Indiana	W	35-14	Away	
12/18/21	West Virginia	W	18-6	Neutral ³	
9/24/22	Michigan State	W	34-7	Away	
10/15/22	Illinois	L	14-26	Away	
10/22/22	Penn State	L	17-45	Away	
11/5/22	Nebraska	W	20-13	Away	
' Quick La	ane Bowl - Detroit	, Mich.			
² Outback Bowl - Tampa, Fla.					
³ Guaranteed Rate Bowl - Phoenix, Ariz.					

► The Maroon and Gold has yielded just 92 plays of 10 yards or more from scrimmage, tied for fifth best in the FBS, while only 26 plays from scrimmage have gone for more than 20 yards, also tied for fifth best in the country.

► The 16 plays allowed of 30+ yards is tied for 39th, but Minnesota is tied for second in the nation by giving up only three plays from scrimmage of at least 40 yards.

► The Golden Gophers' 58 pass plays allowed of 10 yards is tied for fifth in the nation, while the 21 passes of more than 20 yards are tied for seventh. The Gophers are tied for third by allowing only two pass plays of 40+ yards, and they are one of seven programs that has not given up a pass play longer than 50 yards.

MORE ON THE SHUTOUTS

Minnesota has two shutouts on the season, a 38-0 win over New Mexico State in the season opener and a 31-0 victory against Rutgers on Oct. 29. Minnesota has recorded two shutouts in a season for the first time since 2006 and second since 1977.

► Georgia and Kansas State are the only other programs with two shutouts this season, but each had one against FCS foe, making Minnesota the only team to shut out two FBS teams this year.

► The shutout of Rutgers was the Gophers' first Big Ten shutout victory since a 45-0 win versus Illinois on Oct. 23, 2004.

► The Gophers dominated on defense, limiting Rutgers to just 134 total yards (86 passing, 48 rushing), seven first downs, and 2-of-10 conversions on third down. RU averaged just 3.0 yards per play and 2.3 yards per rush.

Minnesota's shutout of New Mexico State on Sept. 1 saw a smothering performance by the defense, holding the Aggies to just 91 yards of total offense with 53 yards passing and 38 rushing yards. It was the first time since at least 2000 the Gophers held an opponent to 55 or fewer yards in both passing and rushing in one game.

► The Aggies were held to only 33 plays on the night, the fewest ever by a Minnesota opponent and tied for the lowest total in the FBS since 2017. The previous school mark was 40, set by Nebraska in 1960 and matched by Middle Tennessee State in 2010.

▶ NMSU gained 91 yards (53 passing, 38 rushing), the second fewest by an FBS team so far this season (New Mexico had 88 vs. LSU on Sept. 24). The Golden Gophers also held the Aggies to just six first downs, equaling the fewest allowed in the **P.J. Fleck** era (two off the modern school record) and the second lowest total this year by an FBS program (2 for New Mexico against LSU).

► The 91 yards of total offense allowed was the sixth best performance in program history since 1960 and the second fewest since 1967 after last year's performance at Colorado where the Buffaloes were limited to 63 yards.

► The 38 rushing yards allowed marked the 11th time since 2000 the Gophers held their opponent to at least that number. Four of those 11 games have come under Fleck.

Rutgers and New Mexico State both had 21 rushing attempts, tied for the fewest by a Minnesota opponent since Miami (OH) also had 21 in 2011. Colorado also had 21 last year.

Coupled with a 30-0 shutout at Colorado last year, Minnesota joins Georgia (5), Penn State (3) and UAB (3) as the only programs with at least three shutouts in the past two seasons.

SORI-MARIN LEADS DEFENSE

► Fifth-year linebacker Mariano Sori-Marin was the top returning tackler from last season and he's carried that into 2022, leading the team with 69 tackles and 4.5 tackles for loss. He also has a sack and two pass breakups.

• On the preseason watch list for the 2022 Butkus Award, he has at least three tackles in every game this year, including a season-high 15 at Penn State on Oct. 17, and at least five tackles in nine contests. No other Gopher has at least two tackles in every game.

► The game at Penn State was Sori-Marin's fifth career game of at least 10 tackles and his second of at least 15. He had a career-high 18 stops at Nebraska in 2020.

► Sori-Marin, who started all 13 games last year but was limited to less than one quarter of play at Purdue because of injury, finished with 85 tackles, including 23 in a two-game span. After 11 at Northwestern, he had 12 against Illinois, which was the most by a Gopher last year.

Sori-Marin also had 4.5 tackles for loss in 2021 to go with three pass breakups, two forced fumbles and an interception.

LINDENBERG LEADING OF LATE

Redshirt sophomore linebacker Cody Lindenberg is third on the team this season with 45 tackles and 4.0 tackles for loss. He's also got 1.0 sacks, two pass breakups and a QB hurry.

► Lindenber has played in all 10 games but has started each of the past three contests. In that time, he's posted a team-high 19 tackles.

► He's led the team in tackles four times this season, including a career-high eight stops at Nebraska.

SENIOR SECONDARY

► With sophomore Justin Walley manning one of the cornerback spots, the rest of the secondary is filled out by fifth year corner Terrell Smith, fifth year safety Jordan Howden and fourth-year senior safety Tyler Nubin.

► Those four account for 10 of the team's 12 interceptions this year as Nubin leads the team with four interceptions, while Howden is tied with Walley and Smith for second with two picks. The other picks belong to defensive lineman **Danny Striggow** at Michigan State and fellow defensive back **Ryan Stapp** against Northwestern.

▶ Nubin's first pick this year came against Purdue, and then he had two against Rutgers. He had the first multi-interception game by a Gopher since Antoine Winfield Jr. had two versus Penn State on Nov. 9, 2019. His most recent game versus Northwestern Saturday.

► Also against Purdue, Nubin recorded his first forced fumble of the season (second career). He became the first Minnesota player to have both a forced fumble and an interception in the same game since **Eric Murray** versus TCU on Sept. 3, 2015.

▶ Nubin is second on the team with 47 tackles, and he has 2.0 tackles for loss, two pass breakups and a forced fumble. He had a career-high 13 tackles, including 2.0 for loss, at Illinois.

► Howden is not far behind Nubin with 41 stops, 2.5 tackles for loss and four pass breakups. Howden had 10 tackles against the Illini, his second career game with double-digit stops. His interceptions came against Western Illinois and Purdue.

Smith has 34 tackles, 3.5 tackles for loss, 1.0 sacks, a forced fumble, two interceptions and a team-high five pass breakups. He's one of five players in the country to record that stat line this season.

Smith made his pick to preserve a shutout in the opener against New Mexico State and had one on the road at Nebraska.

WALLEY'S WORLD

Sophomore defensive back Justin Walley earned a spot on the 247Sports True Freshman All-American team last season and was PFF's highest graded true freshman cornerback.

Minnesota vs. Iowa // Nov. 19, 2022

WHAT'S BACK IN 2022

Pass Yards	
Receiving Yards	
Rush Yards	
Scoring	
Total Offense Yards	67.3%
All-Purpose Yards	60.1%
Tackles	51.3%
Tackles for Loss	
Sacks	
Interceptions	
Pass Breakups	62.5%
Forced Fumbles	
Fumble Recoveries	
Punt Return Yards	
Kick Return Yards	
Field Goals Made	
Punting Yards	

BEST NON-CON RECORDS

Since P.J. Fleck arrived in Minnesota in 2017, the Golden Gophers have gone 17-1 against non-conference opponents, including bowl games, which gives them the fourth best winning percentage in the FBS.

Team	W-L	Win Pct.
Alabama	25-1	.962
Georgia	23-1	.958
Oklahoma State	20-1	.952
Minnesota	17-1	.944
Kentucky	22-2	.917

► This year, he's started all 10 games at cornerback and has 23 tackles. He's tied for second on the team with two interceptions and one fumble recovery, and tied for fourth with two pass breakups.

► At Michigan State, Walley had three tackles, plus an interception and a fumble recovery. Since at least 2000, he's just the third Gopher to have an interception and fumble recovery in the same game (Jalen Myrick at Purdue in 2015, Mario Reese vs. Iowa in 2006).

► He picked up his second interception of the season at Penn State and returned it 37 yards to set up a Minnesota field goal. It was the longest interception return for a Gophers player since **Coney Durr's** 72-yard pick six versus Maryland on Oct. 26, 2019.

Walley played in all 13 games last season and started the final six of the season. He made 29 tackles, broke up seven passes, recovered two fumbles, forced one fumble and made one interception.

During the season, he was named Big Ten Freshman of the Week after a standout performance in Minnesota's 23-13 win against Wisconsin.

► He recorded his first career interception and finished the game with a career high five tackles, helping Minnesota win Paul Bunyan's Axe for the second time in four years.

► Walley was the first Gopher freshman defensive player to be named Big Ten Freshman of the Week.

TRANSFERS REINFORCE DEFENSE

► The Gophers' defense in 2022 has relied on five transfers to provide depth and production at key spots along the defensive line and in the secondary.

► Defensive lineman **Kyler Baugh** is one of three defensive linemen to transfer in to Minnesota. Baugh played the prior three years at Houston Baptist where he played in 26 games with 18 starts. He made 104 career tackles, which included 11.0 tackles for loss and 5.0 sacks, broke up four passes, forced a fumble and recovered another. He was a three-time Southland Conference Commissioner's Academic Honor Roll honoree.

► Darnell Jefferies is a defensive lineman coming off a four-year career at Clemson where he was a part of the 2018 national championship team and the 2019 squad that reached the national title game. He played in 29 games for the Tigers and made 22 tackles, one tackle for loss and half a sack.

► The third defensive lineman is Lorenza Surgers who is playing at Minnesota after four seasons at Vanderbilt. He played in 18 games and made 19 career tackles, which included 1.5 tackles for loss and one sack. He also broke up two passes.

Defensive back Beanie Bishop spent the past four seasons at Western Kentucky where he played in 36 games and made 76 tackles, totaled 8.5 tackles for loss, defended 12 passes, made three interceptions and forced one fumble.

► Last season, Bishop was named All-Conference USA First Team as a defensive back as he made 43 tackles and 6.5 tackle for loss, broke up four passes, made three interceptions (returned one for a touchdown) and forced one fumble. He also returned 28 kickoffs for 676 yards to earn all-conference honorable mention as a kickoff returner.

► Fellow defensive back **Ryan Stapp** came to Minnesota following three years at Abilene Christian where he made 91 tackles in 27 games. He added 6.5 tackles for loss, 13 pass breakups and four interceptions. While with the Wildcats, where he was teammates with former Gopher linebacker **Jack Gibbens**, Stapp was on the Southland Conference Commissioner's Honor Roll.

► Three of the five transfers have played in all 10 games for the Gophers this year. Baugh has started all 10 contests and has 29 tackles, 1.0 tackles for loss, 0.5 sacks and a pass breakup. Bishop has 25 stops with a sack and a pass breakup, while Jefferies has made five tackles.

Stapp has played in nine games with 11 tackles, 1.0 sacks and an interception, while Surgers has four tackles, with a sack, in six games.

REDDING READY ON RETURNS

Redshirt freshman wide receiver **Quentin Redding** has emerged as a potent weapon in the return game this year for Minnesota.

► He's returned 13 kickoffs for 309 yards, which is more yards than any Gopher has had in a season since **Demetrius Douglas** had 594 in 2018. Redding's average of 23.8 yards per return is third in the Big Ten and ranks 25th nationally.

At Illinois, Redding set career highs in returns (5) and return yards (151), highlighted by a career-long 92-yard return to start the second half.

► Redding's return was Minnesota's longest since Smith returned the opening kick 100 yards for a TD versus Nebraska on Nov. 11, 2017. Redding's 151 kick return yards were the most for a Gopher since **KiAnte Hardin** had 165 versus Illinois on Nov. 21, 2015. Redding is also averaging 6.8 yards on punt returns, gaining 75 yards on 11 returns.

TRICKETT CAN KICK IT

► On the season, Matthew Trickett is 11-of-12 on field goal tries with a long of 49 yards, and he's made all 39 extra point tries. His 39 extra points made without a miss is third best in program history.

▶ He's currently first in the Big Ten and 13th nationally with his 91.7 percent success rate on field goals, is fifth in the conference with his 1.10 field goals made per game and ranks seventh with 7.2 points per game and 72 points on the season.

A transfer last season from Kent State, Trickett is already 10th in program history with 28 career field goals made, while his field goal percentage of .757 ranks fourth.

► Last year Tricket made the most of his first season with Minnesota. He made 36 of 38 extra points and 17 of 25 field goals for 87 points, 41 more than any other Gopher. He ranked ninth in the Big Ten in scoring and 11th nationally with 6.7 points per game. His 87 points were 11th overall in Minnesota single-season history and seventh all-time among Gopher kickers.

► Trickett's 17 made field goals tied for fifth most in program history and the most since **Emmit Carpenter** made 17 in 2018. He made 1.31 field goals per game, good for sixth in the Big Ten.

Trickett did miss eight field goal tries last year, though five of those attempts were from 45 yards or longer and three were 50-plus yards.

B1G SPECIALIST OF THE WEEK

▶ Matthew Trickett was named Big Ten Special Teams Player of the Week after his performance in Minnesota's 20-13 road win at Nebraska.

► The fifth-year senior made his two longest field goals of the season, first from 47 yards on the opening drive of the third quarter to cut Nebraska's lead to 10-3 and later from 49 yards in the fourth quarter to give Minnesota its first lead in the game at 13-10. He also went 2-of-2 on point-after attempts, scoring eight of Minnesota's 20 points in the game.

► The 49-yard field goal was tied for the second longest of his career and one yard shy of tying his career mark of 50 yards.

► Trickett was the first Gopher to earn Special Teams honors from the Big Ten since **Mark Crawford** did it last year and the first kicker to do so since **Emmit Carpenter** in 2018.

KESICH: KICKOFF SPECIALIST

► Junior kickoff specialist **Dragan Kesich** has posted touchbacks on 50 of 58 kickoffs this year, including a career-high eight against Western Illinois.

► Kesich leads the country with his kickoff yard average of 64.763. In addition, his touchback percentage of 86.21 percent is second in the nation, and he's second with his 50 touchbacks this year.

► As a result of Kesich's prowess, Minnesota opponents have only had six kickoff returns this year, which ties for third fewest in the country, and the 123 kickoff return yards allowed is fourth.

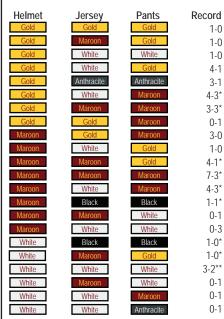
CRAWFORD THE PUNTER FROM DOWN UNDER

▶ Mark Crawford is in his third season as the Gophers' punter. He's punted 33 times this year with 30 of those punts coming in the team's last six games. With 34 punts this year (including a block at Penn State), the Gophers rank tied for 27th in fewest punts.

Minnesota vs. Iowa // Nov. 19, 2022

GOPHER UNIFORM TRACKER

Since P.J. Fleck's first season in 2017, Minnesota has worn the following uniform combinations.



*worn in 2022

ON THIS DATE

Minnesota	is 8-10	all-time w	hen playing on Nov. 19.
• 1890	L	11-14	vs. Ex-Collegiates
• 1904	W	17-0	at Northwestern
• 1910	L	0-6	at Michigan
• 1921	L	0-38	at Michigan
• 1927	W	13-7	at Michigan
• 1932	L	0-3	vs. Michigan
• 1938	W	21-0	at #12 Wisconsin
• 1949	W	14-6	vs. Wisconsin
• 1955	W	21-6	vs. Wisconsin
• 1960	W	26-7	vs. Wisconsin
• 1966	L	6-7	at Wisconsin
• 1977	W	13-7	vs. Wisconsin
• 1983	L	10-61	at #11 Iowa
• 1988	L	22-31	vs. Iowa
• 1994	L	42-49	vs. Iowa
• 2005	L	28-52	at Iowa
• 2011	L	13-28	at Northwestern
• 2016	W	29-12	vs. Northwestern

BOWL STREAKS

Minnesota has won five straight bowl games dating back to the 2015 Quick Lane Bowl. Excluding national championship game appearances, only Alabama has a longer active streak with seven straight wins.

Team	Streak	Last Bowl Loss
Alabama	7	2015 Sugar Bowl
Minnesota	5	2015 Citrus Bowl
Kentucky	4	2017 Music City Bowl
Northwestern	4	2015 Outback Bowl
Syracuse	4	2004 Champs Sports Bowl
Texas	4	2014 Texas Bowl
Troy	4	2009 GMAC Bowl

Crawford, who is also the team's holder on kicks, is averaging 40.1 yards on his boots this year. Sixteen of his 33 punts have been fair caught, 12 have landed inside the 20-yard line and only three have gone for a touchback.

► He has four punts this year of 50+ yards, including a long of 53 yards, three of which came at Penn State.

▶ Opponents have only returned six punts this year, tied for 13th fewest in the country. They also rank fifth with only three punt return yards allowed and the 0.5 yards per return also ranks fifth.

► Last year, Crawford punted 47 times for 1961 yards, an average of 41.7 yards per punt that ranked eighth in the Big Ten. He had six kicks cover at least 50 yards and 24 punts land inside the 20-yard line.

► A native of Perth, Australia, Crawford played Australian Rule's Football in the winter until he was 17 and then played cricket in the summer until he was 22.

▶ He trained in Melbourne with Prokick Australia, which has seen its graduates win six Ray Guy Awards (all since 2013) and 85 All-America honors.

CONTEXT FOR THE NEBRASKA COMEBACK

► Trailing 10-0 at halftime at Nebraska on Nov. 5, Minnesota came back for a 20-13 victory. In fact, the Gophers were down 10-0 until a field goal with 10:30 left in the third quarter got them on the board.

► The Golden Gophers outscored the Huskers 10-0 in the third quarter and 10-3 in the fourth to outscore them 20-3 in the second half.

▶ It was Minnesota's biggest comeback win since overcoming a 14-point deficit at Nebraska on Nov. 22, 2014. In that game, the Gophers trailed 21-7 with 5:18 remaining in the first half, but rallied for a 28-24 victory.

► The comeback win was Minnesota's 11th since 1973 when trailing by at least 10 points at halftime. The most recent of which was the aforementioned 2014 win at Nebraska where it trailed 21-7 at intermission.

▶ Down 10-0 after the opening quarter, Minnesota overcame a 10-point deficit at the end of the first quarter for the fifth time since 1973. Prior to Saturday, the most recent such comeback took place versus Purdue on Oct. 10, 2009 when the Gophers trailed 10-0 after the first quarter and won 35-20.

CONTROLLING THE CLOCK

Minnesota has dominated time of possession this year, averaging 35:44 minutes with the ball. That figure ranks second nationally behind only Air Force (35:51).

► The Golden Gophers opened the year with their highest time of possession in six years under P.J. Fleck when they had the ball for a staggering 44:30 against New Mexico State. Minnesota held it for at least 8:58 in every guarter, including 13:29 in the third guarter alone.

▶ Eight times in the Fleck era Minnesota has held the ball for more than 40 minutes in a game. In addition to New Mexico State, Minnesota also had it for 42:29 this year at Michigan State, 41:02 against Rutgers and 40:22 versus Northwestern. It happened three times last year, holding the ball for 40:02 at Iowa, 40:09 at Northwestern and 40:13 at Colorado. In 2019, Minnesota recorded 42:53 against Maryland.

▶ In 68 games under Fleck, Minnesota has led in time of possession 53 times and gone 37-16 in those contests.

AMONG LEAST PENALIZED

Minnesota is among the least penalized teams in the country this season, committing 41 penalties for 361 yards. ► The Gophers rank third nationally and lead the Big Ten with their 4.10 penalties per game, and they are seventh in the FBS and third in the conference with 36.10 penalty yards per contest.

Minnesota has committed four or fewer penalties in a game seven times this year, including a low of two at Illinois and at Nebraska.

ACTIVE CAREER FBS LEADERS

▶ Mohamed Ibrahim leads all active FBS players in rushing touchdowns (51) and total touchdowns scored (51), and ranks second in rushing yards (4,264) and rushing attempts per game (20.66), third in rushing yards per game (112.2), rushing attempts (785), all-purpose plays (809) and all-purpose plays per game (21.29), fifth in points per game (8.1), seventh in all-purpose yards (4,468), eightth in all-purpose yards per game (117.58), 19th in points (306) and 20th in yards per rush (5.4).

► Tanner Morgan is second among all active FBS players in passing yards per attempt (8.90) and ranks 13th in total offense per play (7.39), 16th in passing yards (9,396), 20th in pass efficiency (150.58), 23rd in total offense (9,409), 25th in pass completions (657), 26th in pass attempts (1,056), passing touchdowns (63) and total plays (1,274), 29th in TDs responsible for (71) and 37th in completion percentage (.622).

▶ Including his career at Kent State, Matthew Trickett ranks fourth among active FBS players in field goals made (75), fifth in field goals attempted (94), eighth in field goals made per game (1.47) and points (394), ninth in field goal attempts per game (1.84), 13th in points per game (7.7), 16th in extra points made and attempted (169-172), 22nd in extra point percentage (.983) and 34th in field goal percentage (.798).

Defensive back Beanie Bishop averaged 25.2 yards per kick return at Western Kentucky, a figure that still ranks 19th in the FBS. He has no returns this year at Minnesota.

FIVE YEARS OF FLECK

► As noted on Page 1, the Gophers are in their sixth season under P.J. Fleck. The first five years of the Fleck Era, in which they went 35-23 overall, stack up among the best of any five-year span in program history.

► The .603 win percentage is tied for the best mark since 1960-64 (.649) and is tied for the second best percentage since 1944-48.

► The team's 21 Big Ten wins are the most since the program won 23 from 1965-69.

► The three bowl wins in a five-year span are tied for second most in program history behind only four from 2015-19 (of which two belong to Fleck).

CIARROCCA BACK AS OC

► Kirk Ciarrocca has returned as Minnesota's offensive coordinator and quarterbacks coach, a role he previously held from 2017-19.

► Ciarrocca returned after being away for two years. He spent 2020 as the offensive coordinator and quarterbacks coach at Penn State and served in a non-coaching role as an offensive analyst at West Virginia in 2021.

► For further evidence of Ciarrocca's success at Minnesota, quarterback **Tanner Morgan** has had eight of his 10 best games in regards to pass efficiency with Ciarrocca as his OC.

▶ In addition to previously working with Fleck at Minnesota, Ciarrocca was also his offensive coordinator at Western Michigan for four seasons. Ciarroccaa has spent seven total seasons as an offensive coordinator under Fleck and helped both programs produce record-setting numbers on offense.

Ciarrocca was named one of 15 semifinalists for the Broyles Award in 2019 after the Gophers averaged 432 yards per game (fourth most in school history in the modern era) and 34.1 points per game (third most in school history in the modern era). That same year, Minnesota rushed for 25 touchdowns and threw for 31 touchdowns, which was the first time in school history that the Gophers reached both of those numbers in the same season.

With Ciarrocca as the OC and Joe Rossi as the DC, Minnesota has gone 21-6. That span covers the final four games of 2018 (3-1), the 2019 regular season (10-2) and this season (7-3).

THREE ADDED TO STAFF IN 2022

▶ In addition to the hiring of Ciarrocca, Minnesota added three assistant coaches to its staff in the offseason.

Danny Collins is coaching the Gopher safeties. He has been on the Minnesota staff since 2017 and has served in multiple roles with the Gophers, most recently as a Senior Defensive Analyst.

Collins was in quality control in his first season in Minnesota in 2017, then transitioned to a graduate assistant position for the 2018 season and was named interim defensive backs coach for Minnesota's win against Georgia Tech in the Quick Lane Bowl.

Collins moved back to quality control in 2019 and again worked on the defensive side of the ball. He was thrust into on-field coaching duties again at the Outback Bowl and was the interim defensive line coach. Collins came to Minnesota from Western Michigan where he was a defensive GA from 2015-17 under P.J. Fleck.

Greg Harbaugh (pronounced HAR-bo) is coaching the Gopher tight ends. He returns to Minnesota for a third stint with the Gophers, as he previously served in a quality control role twice on the Minnesota staff (2017, '19). Harbaugh most recently was the receivers coach at Western Michigan for the 2020 and 2021 seasons. Prior to his first stint at Minnesota in 2017, Harbaugh was also at Western Michigan in 2015 and 2016 as a graduate assistant under Fleck.

Veteran coach and proven recruiter Brick Haley is leading Minnesota's defensive line. Haley brings more than 30 years of experience – both in college and in the NFL – to the Gophers. He has primarily coached the defensive line in his career, but has also been a defensive coordinator and coached linebackers.

▶ Haley most recently was at Missouri where he coached the defensive line for four seasons and also held the title of Senior Associate Head Coach. Prior to Missouri, Haley spent two seasons at Texas, and before that he was at LSU for from 2009-14, where he perennially directed one of the nation's most disruptive defensive fronts.

▶ In addition to those three, one other offseason change saw cornerbacks coach Paul Haynes get promoted to co-defensive coordinator. Haynes joined the University of Minnesota coaching staff in February 2020 and has been instrumental in the Gophers cornerbacks' contributions to a stout defense.

GOPHER GRADUATES

Minnesota's 2022 roster features 17 student-athletes who have already graduated: Chris Autman-Bell, Nathan Boe, Chuck Filiaga, Clay Geary, Mohamed Ibrahim, Jordan Howden, Darnell Jefferies, Preston Jelen, Tanner Morgan, Braelen Oliver, Samuel Pickerign, Axel Ruschmeyer, Thomas Rush, John Michael Schmitz, Terell Smith, Mariano Sori-Marin and Lorenza Surgers.

FOUR GOPHERS DRAFTED

Minnesota had four players selected in the 2021 NFL Draft. That ups its total since 2020 to 11, which is fifth in the Big Ten and tied for 13th nationally.

Seattle took Boye Mafe in the second round with the 40th overall pick, making him the first Minnesota d-lineman drafted since Ra'Shede Hageman went 37th overall in 2014.

Daniel Faalele was next off the board as Baltimore took him in the fourth round with the No. 110 pick. Faalele was the first Gopher offensive lineman to be drafted since 2006 when both Greg Eslinger and Mark Setterstrom were selected.

The Minnesota Vikings selected defensive lineman Esezi Otomewo in the fifth round with the No. 165 pick. He was the first Gopher to be selected by the Vikings since 2010, when the purple and gold took linebacker Nate Triplett in the fifth round.

Ko Kieft was the final Gopher off the board as the tight end was taken by the Tampa Bay Buccaneers in the sixth round with the No. 218 overall pick. He became the first Gopher tight end picked since Maxx Williams in 2015.

With the picks of Mafe and Otomewo, it was the first time two Gopher d-linemen were taken in the same draft since 1958.

Minnesola has now had 12 players taken in a four-year span (2019-22). That is the most selections in that time frame in school history since the draft was reduced to seven rounds in 1994. Minnesola's previous best in a four-year span was from 1988-91 when it had 14 players taken in drafts that were 12 rounds.

SCORIGAMI

Scorigami is a concept thought up by Jon Bois at SB Nation and tracks final scores that have never happened before in NFL history. Inspired by Bois, what follows are the Scorigami results this season for Minnesota football.

Minnesota 38, New Mexico State 0. No scorigami. It's the fourth such score in program history. The Gophers have won by this score three times in their program history, with the most recent occurrence taking place in 1975 against Western Michigan.

Minnesota 62, Western Illinois 10. Scorigami achieved. In 1,296 games in program history, this was the first to end by this score.

Minnesota 49, Colorado 7. No Scorigami. This was the third game in program history to end in this score, all Minnesota victories. The last was in 1998 against Iowa.

Minnesota 34, Michigan State 7. No Scorigami. This was the seventh game in program history to end in this score, with Minnesota winning five of them. The most recent was a victory over Nebraska in 2019.

Purdue 20, Minnesota 10. Scorigami achieved. In 1,299 games in program history, this was the first to end by this score.

Illinois 26, Minnesota 14. Partial Scorigami. This was the third game in program history to end by this score, most recently a win at Nebraska in 1960. It's the first time Minnesota has lost by the score.

Penn State 45, Minnesota 17. No Scorigami. This was the second game to end by this score with the other being a loss at Purdue in 2011.

Minnesota 31, Rutgers 0. Partial Scorigami. This was the third game in program history to end by this score, but the first in which Minnesota won.

Minnesota 20, Nebraska 13. No Scorigami. This was the seventh game in program history to end by this score, most recently a win at Purdue in 2021. The Gophers have won by the score four times in their history.

Minnesota 31, Northwestern. Partial Scorigami. This was the second game in history to end by this score, but the first in which Minnesota won.

Minnesota vs. Iowa // Nov. 19, 2022

3,305 3,119 2,989 2,640

2,040 2,434 2,395 2,232

2,054 **1,970**

		IN THE RECORD BOOK	ა		
INDIVIDUAL BIG TEN CAREER RECORDS	;	Points Scored		250	-Yard Passing Games
Rushing Touchdowns		1. Dan Nystrom, 1999-02	367		Adam Weber, 2007-10
1. Montee Ball, Wisconsin, 2009-12	77	2. Mohamed Ibrahim, 2018-pres.	306	2.	
2. Ron Dayne, Wisconsin, 1996-99	71				5 1
3. Anthony Thompson, Indiana, 1986-89	68	All Durnage Varde		200	Vard Dassing Campo
 Pete Johnson, Ohio State, 1973-76 	56	All-Purpose Yards	E 441		-Yard Passing Games
		1. Rodney Smith, 2015-19	5,441		Cory Sauter, 1994-97
5. Anthony Thomas, Michigan, 1997-00	55	2. Darrell Thompson, 1986-89	5,109		Adam Weber, 2007-10
6. Mohamed Ibrahim, Minnesota, 2018-pres.	51	3. Laurence Maroney, 2003-05	4,787	3.	
		Marion Barber III, 2001-04	4,495	4.	Tanner Morgan, 2018-pres.
Overall Touchdowns		Mohamed Ibrahim, 2018-pres.	4,468		Bryan Cupito, 2003-06
1. Montee Ball, Wisconsin, 2009-12	83				Asad Abdul-Khaliq, 2000-03
 Ron Dayne, Wisconsin, 1996-99 	71	Tatal Officer (Death Manda Data Manda)			Mike Hohensee, 1981-82
	68	Total Offense (Rush Yards-Pass Yards)			
3. Anthony Thompson, Indiana, 1986-89		1. Adam Weber, 2007-10 (873-10,917)	11,790	-	
4. Pete Johnson, Ohio State, 1973-76	58	2. Tanner Morgan, 2018-pres. (13-9,396)	9,409		ceptions
5. Anthony Thomas, Michigan, 1997-00	56			1.	Eric Decker, 2006-09
6. Jonathan Taylor, Wisconsin, 2017-19	55	Passing Yards		2.	Tyler Johnson, 2016-19
Kory Sheets, Purdue, 2005-08	54		10,917	3.	Ron Johnson, 1998-01
Tyrone Wheatley, Michigan, 1991-94	54			4.	Tutu Atwell, 1994-97
9. Saquon Barkley, Penn State, 2015-17	53	2. Tanner Morgan, 2018-pres.	9,396	5.	Ernie Wheelwright, 2004-07
10. Mohamed Ibrahim, Minnesota, 2018-pres.	51			6.	Rashod Bateman, 2018-20
,,		Passing Yards Per Game (Min. 15 games)		7.	
	DDC	1. Adam Weber, 2007-10	218.3		Luke Leverson, 1996-99
INDIVIDUAL MINNESOTA CAREER RECO	RD2	2. Mike Hohensee, 1981-82	210.3	0.	
Rushing Yards				4.0	Chuck Rios, 1990-94
1. Darrell Thompson, 1986-89	4,654	3. Bryan Cupito, 2003-06	196.0	10.	Drew Wolitarsky, 2013-16
2. Mohamed Ibrahim, 2018-pres.	4,264	4. Tanner Morgan, 2018-pres.	188.2		Omar Douglas, 1990-93
				12.	Chris Autman-Bell, 2018-pres.
		Passing Attempts			
Rushing Yards Per Game		1. Adam Weber, 2007-10	1 50/	Dee	airing Vanda
1. Mohamed Ibrahim, 2018-pres.	112.2		1,594		eiving Yards
2. Laurence Maroney, 2003-05	109.3	2. Tanner Morgan, 2018-pres.	1,056	1.	J · · · · · · · · · · · · · · · · · · ·
				2.	Eric Decker, 2006-09
Durching Manda Day Organ (Min. 200 attenueta)		Passing Completions		3.	Ron Johnson, 1998-01
Rushing Yards Per Carry (Min. 200 attempts)	(05	1. Adam Weber, 2007-10	909	4.	Tutu Atwell, 1994-97
1. Wayne "Red" Williams, 1942-45	6.25	2. Tanner Morgan, 2018-pres.	657	5.	Ernie Wheelwright, 2004-07
2. Gary Russell, 2004-05	6.07	2. Talifiel Worgall, 2010-pies.	007	6.	Rashod Bateman, 2018-20
3. Rick Upchurch, 1973-74	6.06			7.	
4. Laurence Maroney, 2003-05	5.96	Completion Percentage		8.	Jared Ellerson, 2002-05
5. Marion Barber III, 2001-04	5.70	1. Tanner Morgan, 2018-pres. (581-940)	.622		Chris Autman-Bell, 2018-pres.
6. Bob McNamara, 1953-55	5.54	2. Mark Carlson, 1976-79 (255-447)	.572	7.	china Authan-Den, 2010-pres.
7. Francis "Pug" Lund, 1932-34	5.44	2. Mark Garison, 1776 77 (200 117)	.072		
8. Mohamed Ibrahim, 2018-pres.	5.43			Rec	eiving Touchdowns
	0.10	Passing Touchdowns			Tyler Johnson, 2016-19
		1. Adam Weber, 2007-10	72		Ron Johnson, 1998-2001
Rushing Attempts		2. Tanner Morgan, 2018-pres.	63	3.	Ernie Wheelwright, 2004-07
1. Darrell Thompson, 1986-89	936				
2. Thomas Hamner, 1996-99	882			4.	Eric Decker, 2006-09
3. Rodney Smith, 2015-19	879	Pass Efficiency Rating		5.	Rashod Bateman, 2018-20
4. Mohamed Ibrahim, 2018-pres.	785	1. Tanner Morgan, 2018-pres.	150.58	6.	
monanica ioranini, 2010-p165.	105	2. Bryan Cupito, 2003-06	138.34	7.	Da'Jon McKnight, 2008-11
					Jared Ellerson, 2002-2005
Rushing Touchdowns					Ben Utecht, 2000-03
1. Mohamed Ibrahim, 2018-pres.	51	Touchdown:Interception Ratio			Dwayne McMullen, 1981-84
2. Darrell Thompson, 1986-89	40	1. Bryan Cupito, 2003-06 (55:25)	2.20	11.	Ryan Thelwell, 1994-96
	10	2. Asad Abdul-Khaliq, 2000-03 (55:26)	2.12		Omar Douglas, 1990-93
		3. Tanner Morgan, 2018-pres. (63:32)	1.97	12	Chris Autman-Bell, 2018-pres.
100-Yard Rushing Games				13.	
1. Mohamed Ibrahim, 2018-pres.	23	Starting OP Win Decontage (Min 15 starte)			Maxx Williams, 2013-14
Darrell Thompson, 1986-89	23	Starting QB Win Percentage (Min. 15 starts)	700		
		1. Tanner Morgan, 2018-pres. (33-14)	.702	Cor	nsecutive Games with a Reception
200-Yard Rushing Games		2. Sandy Stephens, 1959-61 (16-9)	.640		Ron Johnson, 1998-01
	A				Chris Autman-Bell, 2018-pres.
1. Mohamed Ibrahim, 2018-pres.	4	QB Wins		۷.	Sinis Auman-Den, 2010-pies.
2. Laurence Maroney, 2003-05	3				
Chris Darkins, 1992-95	3	1. Tanner Morgan, 2018-pres.	33		
Darrell Thompson, 1986-89	3	2. Mitch Leidner, 2013-16	24		
Garry White, 1977-80	3				
		QB Starts			
			F.0		
Total Touchdowns		1. Adam Weber, 2007-10	50		
1. Mohamed Ibrahim, 2018-pres.	51	2. Tanner Morgan, 2018-pres.	47		
2. Darrell Thompson, 1986-89	43				

Minnesota vs. Iowa // Nov. 19, 2022

		IN THE RECORD BO	OKS		
Interceptions		Rushing Yards		Extra Points Made	
1. Sean Lumpkin, 1988-91	12	1. David Cobb, 2014	1,626	1. Rhys Lloyd, 2003	59
Jeff Wright, 1968-70	12	2. Laurence Maroney, 2005	1,464	2. Michael Lantz, 2019	47
3. Keith Edwards, 1977-79	11	3. Chris Darkins, 1994	1,443	3. Ryan Santoso, 2014	45
Walter Bowser, 1969-70	11	4. Thomas Hamner, 1999	1,426	4. Emmit Carpenter, 2018	43
Tom Sakal, 1965-67	11	5. Darrell Thompson, 1986	1,376	Emmit Carpenter, 2016	43
6. Briean Boddy-Calhoun, 2012-15	10	6. Tellis Redmon, 2000	1,368	Rhys Lloyd, 2004	43
Kyle Theret, 2007-10	10	7. Laurence Maroney, 2004	1,348	7. Dan Nystrom, 2002	43
8. Antoine Winfield Jr., 2016-19	9	8. Terry Jackson II, 2002	1,317	Matthew Trickett, 2022	39
Rodney Heath, 1993-96	9	9. Amir Pinnix, 2006	1,272	Watthew Mickett, 2022	57
	9		1,269		
Frank Jackson, 1987-90	9	10. Marion Barber III, 2004			
Rick Withus, 1979-82	9	11. Mohamed Ibrahim, 2022	1,261		
Sandy Stephens, 1959-61					
13. Tyler Nubin, 2019-pres.	8	All-Purpose Yards			
Justin Isom, 2001-03	8	1. Tutu Atwell, 1997	2,073		
Justin Conzemius, 1992-95	8	2. Tellis Redmon, 2000	2,024		
Mike White, 1970-72	8	Marion Barber III, 2003	1,892		
Noel Jenke, 1966-68	8	 David Cobb, 2014 	1,788		
		5. Chris Darkins, 1994	1,742		
Field Goals Made		6. Thomas Hamner, 1999	1,731		
1. Dan Nystrom, 1999-2002	71	7. Laurence Maroney, 2005	1,730		
2. Chip Lohmiller, 1984-87	57	8. Rick Upchurch, 1974	1,716		
3. Emmit Carpenter, 2015-18	53	9. Darrell Thompson, 1986	1,692		
4. Paul Rogind, 1976-79	44	10. Tellis Redmon, 2001	1,648		
5. Mike Chalberg, 1991-95	41	11. Marion Barber III, 2004	1,612		
6. Jim Gallery, 1980-83	40	12. Rodney Smith, 2016	1,609		
7. Adam Bailey, 1996-98	38	Laurence Maroney, 2003	1,545		
8. Brent Berglund, 1988-90	35	14. Rick Upchurch, 1973	1,535		
9. Ryan Santoso, 2014-17	29	15. Laurence Maroney, 2004	1,522		
	29	16. Rodney Smith, 2017	1,447		
10. Matthew Trickett, 2021-pres.	20	17. Amir Pinnix, 2006	1,410		
		18. Marion Barber, 1978	1,381		
Field Goal Percentage (Min. 25 attempt	s)	19. David Cobb, 2013	1,376		
1. Emmit Carpenter, 2015-18	.791 (53-67)	Troy Stoudermire, 2009	1,376		
2. Chip Lohmiller, 1984-87	.760 (57-75)	21. Rodney Smith, 2019	1,368		
3. Joel Monroe, 2005-08	.759 (22-29)	22. Gary Russell, 2005	1,357		
4. Matthew Trickett, 2021-pres.	.757 (28-37)	23. Chris Gaiters, 1988	1,348		
	· · · ·	24. Terry Jackson II, 2002	1,347		
		25. Tyler Johnson, 2019	1,317		
INDIVIDUAL MINNESOTA SEASON	RECORDS	26. Mohamed Ibrahim, 2022	1,304		
Rushing Yards Per Game					
1. Mohamed Ibrahim, 2020	153.7	Completion Percentage			
2. Mohamed Ibrahim, 2022	140.1	1. Tanner Morgan, 2022 (103-153)	.673		
		2. Tanner Morgan, 2019 (210-318)	.632		
Duching Touchdowers		2. Turner worgan, 2017 (210-310)	.032		
Rushing Touchdowns	40				
1. Mohamed Ibrahim, 2022	18	Pass Efficiency Rating			
Gary Russell, 2005	18	1. Tanner Morgan, 2019	178.69		
		2. Asad Abdul-Khaliq, 2003	162.31		
100-Yard Rushing Games		3. Tanner Morgan, 2022	148.57		
1. Mohamed Ibrahim, 2022	9				
2. Laurence Maroney, 2005	8	Scoring			
Laurence Maroney, 2004	8	1. Gary Russell, 2005	114		
		2. Emmit Carpenter, 2016	109		
Duching Attempts		Dan Nystrom, 2000	109		
Rushing Attempts		4. Mohamed Ibrahim, 2022	109		
1. David Cobb, 2014	314		100		
2. Thomas Hamner, 1999	308				
3. Tellis Redmon, 2000	293	Total Touchdowns			
4. Laurence Maroney, 2005	281	1. Gary Russell, 2005	19		
5. Chris Darkins, 1994	277	2. Mohamed Ibrahim, 2022	18		
6. Darrell Thompson, 1989	260				
7. Amir Pinnix, 2006	252	Extra Point Percentage			
8. Marion Barber, 1978	247	1. Dan Nystrom, 2002	100.0 (47-47)		
9. Darrell Thompson, 1986	242	Emmit Carpenter, 2018	100.0 (43-43)		
10. Rodney Smith, 2016	240	Matthew Trickett, 2022	100.0 (39-39)		
11. Terry Jackson II, 2002	239				
12. Mohamed Ibrahim, 2022	238				



HEAD COACH // SIXTH SEASON

P.J. Fleck was named head football coach at Minnesota on January 6, 2017. Fleck, 41, is the 30th head coach in the program's history. He has a career record of 72-48 and is 42-26 at Minnesota

In five years, Fleck has established himself as one of the most successful coaches ever to lead the Minnesota program. Fleck is already sixth in program history in overall wins (35) and Big Ten wins (21), and eighth in games coached (58). Fleck's .603 win percentage is third best among the 11 Minnesota coaches with at least 45 games under their helm behind only Henry L. Williams (.786, 1900-21) and Bernie Bierman (.716, 1932-41, '45-50).

Fleck and Williams are the only two Gopher coaches to record nine or more wins in a season twice, as Minnesota posted 11 wins in 2019 and nine in 2021 under Fleck (Williams posted at least nine wins in six straight seasons from 1900-1905).

The 11 wins in 2019 were the most for a Minnesota team since 1904 when that year's team went 13-0 under Williams. Fleck is 3-0 in bowl games and those three wins are tied with Glen Mason (3-4 bowl record during his time coaching the Gophers from 1997-2006) for the most in school history

Fleck guided the Gophers to a 6-3 Big Ten record in 2021 and a 7-2 mark in 2019, making him the first Minnesota coach since Murray Warmath (1960, 1961 and 1967; six wins each) to win at least six conference games more than once.

At Minnesota, Fleck has coached three All-Americans (Antoine Winfield Jr., Rashod Bateman and Mohamed Ibrahim), eight Academic All-Americans (Blaise Andries three times, Sam Renner twice, Jack Gibbens, Payton Jordahl and Gary Moore) and 268 Academic All-Big Ten performers. He was named Big Ten Coach of the Year in 2019, paced Minnesota to two top-10 wins (Penn State and Auburn) in the same season since 1956 and led Minnesota to its first New Year's Day bowl win (2020 Outback Bowl against Auburn) since 1962. He has also led Minnesota to a 3-0 record in bowl games and has had 12 players selected in the NFL Draft while at Minnesota.

In 2021, Fleck also became a Wall Street Journal best-selling author when his Row The Boat book, which was co-authored with Jon Gordon, peaked at No. 2 on the list in June.

On the field in 2021, Fleck led Minnesota to a 9-4 record and a second place finish in the Big Ten West division with a 6-3 mark. The Gophers beat Wisconsin for the first time at home since 2003 to reclaim Paul Bunyan's Axe and picked up a postseason win against West Virginia in the Guaranteed Rate Bowl.

Minnesota's dominant defense and offensive depth were the stories of the season, as the Gophers won their final three games of the year for the first time since 1973.

The Gophers ended the season with the nation's No. 3 total defense (278.8 yards per game) and the nation's No. 6 scoring defense (17.3 points per game). Minnesota also ended the year ranked fourth in first downs defense (202), eighth in rushing defense (97.5) and eighth in passing yards allowed (181.2). Minnesota held eight opponents to 14 points or less and recorded its first shutout (30-0 road win at Colorado) since 2006 (62-0 against Temple) and its first road shutout of a Power 5 opponent since 1977 (21-0 at Illinois)

On offense, the Gophers boasted the most experienced offensive line in the nation and were a force rushing the ball, despite losing All-American Mohamed Ibrahim in the first game of the season and playing much of the season without five scholarship running backs. Still, the Gophers were the only team in the nation to have five different running backs all record at least one 100-yard rushing game. In total, Minnesota rushed for 2,575 yards and 27 touchdowns and passed for 2,106 yards and 12 scores.

In 2020, Fleck guided the Gophers to a 3-4 record as Minnesota played an all-Big Ten schedule in the midst of the global Covid-19 pandemic. The Gophers posted wins road wins at Nebraska and Illinois and beat Purdue at home. They suffered overtime setbacks at Maryland and at Wisconsin. The season was highlighted by Big Ten Running Back of the Year Mohamed Ibrahim, who set school records in season rushing yards per game (153.7), consecutive 100-yard rushing games (8) and touchdowns in consecutive games (8). He tied

FLECK AT A GLANCE

Coaching Histo	ry:
2017-	Minnesota, Head Coach
2013-17	Western Michigan, Head Coach
2012	Tampa Bay Buccaneers, Wide Receivers
2010-11	Rutgers, Wide Receivers Coach
2009	Northern Illinois, Recruiting Coord, WRs
2007-08	Northern Illinois, Wide Receivers
2006	Ohio State, Graduate Assistant

Coaching Honors: 2019

Big Ten Coach of the Year, AFCA Region 3 Coach of the Year, George Munger Award Finalist, Dodd Trophy Finalist, Eddie Robinson Award Finalist, Bear Bryant Award Finalist, AFCA

school records in most rushing touchdowns in a game (4), most rushing touchdowns in a first half (4), most rushing touchdowns in one half (4) and consecutive 200-yard rushing games (2).

Ibrahim, who was named AP Third-Team All-America, rushed 201 times (25th most in school single-season history) for 1,076 yards (23rd most in school single season-history) and 15 touchdowns (most ever for a junior at Minnesota and ranks fourth in school-single season history) in the abbreviated and unusual season. He led Big Ten in the following categories: rushing attempts (201), rushing yards (1,076), rushing yards per game (153.7), rushing touchdowns (15), scoring (90), points per game (12.9) and all-purpose yards per game (168.4)

In 2019, Fleck led Minnesota to historic heights as the Gophers won 11 games for the first time since 1904. Minnesota also won seven Big Ten games for the first time in school history, beat two top-10 teams, won a Jan. 1 bowl game and ended the season ranked No. 10.

Fleck was voted Big Ten Coach of the Year by his fellow conference head coaches and was named AFCA Region 3 Coach of the Year. He was also named a finalist for the George Munger Award, Dodd Trophy, Eddie Robinson Award, Bear Bryant Award and AFCA National Coach of the Year. Minnesota won four Big Ten games by at least 20 points for the first time since 1934 and beat No. 5

Penn State at home and No. 9 Auburn in the Outback Bowl. That was the first time that Minnesota beat two top 10 teams in the same season since 1956. It was also the first time that Minnesota won a Jan. 1 bowl game since 1962.

The Penn State win was Minnesota's first win against a top-five team since it beat No. 2 Penn State on the road in 1999. It was Minnesota's first home win against a top-five team since it beat No. 1 Michigan 16-0 in 1977. The Outback Bowl victory against Auburn was Minnesota's best ranked nonconference win in school history

The Gophers ascended to No. 7 in the AP Poll, which was the team's highest ranking since it was No. 5 on Nov. 19, 1962. Minnesota was also ranked No. 8 in the College Football Playoffs, which is its highest CFP ranking in school history. The Gophers ended the year ranked No. 10, which was their best ranking to end a season since 1962.

Minnesota averaged 34.1 points per game, which was the third most in school history. The Gopher defense allowed only 306.6 yards per game, which was the fewest since 1977.

On offense, Minnesota was led by quarterback Tanner Morgan (All-Big Ten Second Team), running back Rodney Smith (All-Big Ten Second Team) and receivers Tyler Johnson (All-Big Ten First Team) and Rashod Bateman (All-Big Ten First Team). Johnson and Bateman became the first teammates ever to both be named All-Big Ten First Team wide receivers.

Morgan set a slew of single-season school records, including passing yards, passing touchdowns and consecutive games with a touchdown. Smith rushed for more than 1,000 yards and became Minnesota's career leader in all-purpose yards. Johnson set single-season school records in receptions, receiving yards and receiving touchdowns and left Dinkytown as the school's career record holder in receiving yards and touchdowns. Bateman was named Big Ten Receiver of the Year and was one of 12 semifinalists for the Biletnikoff Award as he set program records for a sophomore in receiving yards and touchdowns.

Minnesota's defense was anchored by Antoine Winfield Jr. (All-Big Ten First Team) and Carter Coughlin (All-Big Ten Second Team). Winfield was named the program's seventh Unanimous All-American and was one of five finalists for the Bronko Nagurski Award, which is presented to the best defensive player in the nation. He led Minnesota in tackles and tied a school modern-era record with seven interceptions. Coughlin ended his career as one of the best to ever wear the Maroon and Gold, and he ranks third all-time in sacks and fourth in tackles for loss.

In 2018, Fleck led Minnesota to a 7-6 record and regular-season wins against Wisconsin, Purdue, Indiana, Fresno State, Miami (Ohio) and New Mexico State. The Gophers beat Georgia Tech 34-10 in the

2016	National Coach of the Year Finalist Mid-American Conference Coach of the Year,
	AFCA Region 3 Coach of the Year, Eddie Robinson
	Award finalist, George Munger Award finalist
2014	Mid-American Conference Coach of the Year

Bowl Games: 2022 Guaranteed Rate, 2020 Outback, 2018 Quick Lane, 2017 Cotton, 2015 Bahamas, 2014 Famous Idaho Potato

NFL Draft Picks Who Played For Fleck

Minnesota (head coach)

- 2022 Boye Mafe, DL, Round 2, Pick 40, Seattle
- 2022 Daniel Faalele, OL, Round 4, Pick 110, Baltimore 2022 Esezi Otomewo, DL, Round 5, Pick 165, Minnesota
- 2022 Ko Kieft, TE, Round 6, Pick 218, Tampa Bay
- 2021 Rashod Bateman, WR, Round 1, Pick 27, Baltimore 2021 - Benjamin St-Juste, DB, Round 3, Pick 74, Washington
- 2020 Antoine Winfield Jr., DB, Round 2, Pick 45, Tampa Bay
- 2020 Tyler Johnson, WR, Round 5, Pick 161, Tampa Bay

2020 - Kamal Martin, LB, Round 5, Pick 175, Green Bay 2020 - Carter Coughlin, LB, Round 7, Pick 218, New York Giants 2020 - Chris Williamson, DB, Round 7, Pick 247, New York Giants 2019 - Blake Cashman, LB, Round 5, Pick 157, New York Jets

Western Michigan (head coach)

2018 - Chukwuma Okorafor, OT, Round 3, Pick 92, Pittsburgh 2018 - Darius Phillips, DB, Round 5, Pick 170, Cincinnati 2017 - Corey Davis, WR, Round 1, Pick 5, Tennessee 2017 - Taylor Moton, OT, Round 2, Pick 64, Carolina 2017 - Keion Adams, LB, Round 7, Pick 248, Pittsburgh 2016 - Willie Beavers, OT, Round 4, Pick 121, Minnesota 2016 - Daniel Braverman, WR, Round 7, Pick 230, Chicago

Rutgers (wide receivers coach)

2012 - Mohamed Sanu, WR, Round 3, Pick 83, Cincinnati

Playing Experience: Northern Illinois (wide receiver), 1999-2003; San Francisco 49ers (wide receiver), 2004-05

Minnesota vs. Iowa // Nov. 19, 2022

Quick Lane Bowl and the 24-point margin of victory was the largest bowl win in school history.

Minnesota also made history when it won the final game of the regular season (Wisconsin) and its bowl game (Georgia Tech), as that was the first time ever that the Gophers won the final game of the season and a bowl game.

Under Fleck, a young Minnesota team beat rival Wisconsin for the first time since 2003 and for the first time on the road since 1994 to claim Paul Bunyan's Axe. The Gophers also downed Purdue's potent offense, as they held the Boilers to a season low in points (10) and yards (233). Minnesota also beat Fresno State, which finished the season ranked No. 18, to give the Bulldogs one of their two defeats om the season. The win against Fresno State also marked the first time that Minnesota beat a team ranked in the final AP poll since 1999.

The Gophers had 112 players on the roster and 58 (51.7%) were freshmen, which was the most in the nation in 2018. The Gophers had 78 underclassmen (69.6%), which ranked tenth in college football.

Fleck played two freshmen quarterbacks (Začk Annexstad, Tanner Morgan) and both threw for more than 1,200 yards and seven touchdowns. Minnesota's two leading rushers (Mohamed Ibrahim, Bryce Williams) were both freshmen and three of Minnesota top-four receivers (Rashod Bateman, Chris Autman-Bell, Demetrius Douglas) were freshmen. On defense, freshman Terell Smith led Minnesota with eight pass breakups.

Minnesota set a program record as eight Gophers were named Big Ten Player of the Week (record was tied in 2019), and Tyler Johnson became the first Minnesota receiver ever to record 78 catches, 1,169 yards (single season school record) and 12 (single season school record) touchdowns in a season.

In 2017, Fleck led a young and inexperienced Gopher squad, as 49 of Minnesota's 110 players (44.5%) were freshmen or redshirt freshmen and 76 (69%) were underclassmen. Fleck guided Minnesota to a 5-7 record and those five wins were the most by a first-year Gopher head coach new to the program since the legendary Murray Warmath won seven games in 1954.

Fleck won his Gopher debut against Buffalo, which made him the school's first head coach to win his debut since John Gutekunst in 1986 (before Fleck, Minnesota's six most recent head coaches all lost their first game). Minnesota then posted a dominating 48-14 win at Oregon State, which made Fleck the first Gopher coach to win a true road opener since 1954 when Warmath and the Gophers won 46-7 at Pittsburgh.

Minnesota's 34-point win at Oregon State was the Gophers' 11th largest margin of victory in a road game since 1920 and largest since 2006. The 48 points were the most the Gophers scored on the road since they beat Northwestern 49-21 in 1980.

Minnesota posted three 30-point wins in 2017, as it beat Oregon State by 34, Nebraska by 33 and Middle Tennessee by 31. The last time Minnesota won three games by 30 points in the same season was 2005 when it started the year with three straight with three straight 30-point wins

The Gophers beat Nebraska 54-21 in Fleck's first season. The 54 points were the most that the Gophers scored in a Big Ten game since they beat Indiana 63-26 in 2006. The 54 points were the 14th most scored by Minnesota since 1946 and the fifth most against a Big Ten opponent in the same timeframe.

Off the field, Fleck and his team can often be found supporting the University of Minnesota Masonic Children's Hospital and annually host a diaper drive during training camp and a turkey drive during Thanksgiving to give back to the community. Minnesota has also hosted a canned food drive and school supplies drive under Fleck. In the classroom, Minnesota has posted program record GPAs under Fleck.

Fleck came to Minnesota after spending four years as the head coach at Western Michigan, where he was 30-22 overall and 21-11 in the Mid-American Conference. While leading the Broncos, Fleck authored one of the most memorable turnarounds in college football history. The Broncos were 1-11 in his first year in 2013, but ended the 2016 season with a No. 12 ranking, a 13-1 record, a conference championship and a berth in the Cotton Bowl.

The Broncos were 12-0 in the 2016 regular season and posted wins against Big Ten opponents Northwestern and Illinois. Fleck then led his team to a 29-23 win against Ohio in the Mid-American Conference championship game before ending the season with a narrow bowl game defeat to Wisconsin. Fleck was named MAC Coach of the Year in 2014 and 2016 and

Fleck was named MAC Coach of the Year in 2014 and 2016 and in 2016 he the Broncos to their first MAC Championship since 1988.

Earning FBS Region 3 Coach of the Year from the American Football Coaches Association, Fleck was also named a finalist for the Eddie Robinson Award and the George Munger Award after Western Michigan became the first team in MAC history to win each of its eight league games by 14 or more points.

Fleck turned Western Michigan into a pipeline for the NFL as well, as seven of his players were taken in NFL Drafts.

Fleck coached receiver Corey Davis and offensive lineman Taylor Moton while at Western Michigan. Davis, who was the first Consensus All-American in Western Michigan history, caught 91 passes for 1,427 yards and 18 touchdowns in 2016. He ended his career with 5,212 yards in four seasons, which made him the Football Bowl Subdivision all-time career receiving record holder. Davis, who was selected fifth overall in the 2017 NFL Draft, joined Randy Moss as the only Mid-American Conference receiver to be drafted in the first round. Moton signed one of the NFL's most lucrative contracts (fouryear, \$72 million) for an offensive lineman in July 2021.

Off the field, Western Michigan had a program-record seven student-athletes named to the 2016 MAC Distinguished Scholar Athlete team and the Bronco team posted a 3.14 program GPA in Fleck's last semester at the school.

Prior to his time at Western Michigan, Fleck served as the wide receivers coach for the NFL's Tampa Bay Buccaneers in 2012 and coached the receivers at Rutgers from 2010-11. He coached receivers and was the recruiting coordinator at Northern Illinois in 2009 and tutored the receivers for the Huskies from 2007-08. Fleck's coaching career began at Ohio State as a graduate assistant in 2006.

Fleck played receiver at Northern Illinois from 1999-2003 and helped lead the Huskies to a No. 10 ranking, a 10-2 record and wins against Maryland, Alabama and Iowa State in his final season. He ranks in the top five in Northern Illinois history in career receptions (179) and receiving yards (2,162). Fleck holds the school record for punt returns (87) and ranks second in punt return yards (716). He earned First Team All-Mid-American Conference in 2003 and was named Academic All-MAC and Second Team CoSIDA Academic All-American. He graduated in 2004 with a bachelor's degree in elementary education.

Fleck played the 2004-05 seasons with the NFL's San Francisco 49ers. He signed with the 49ers as a free agent in 2004 and spent most of his time on the practice squad before seeing action against New England late in the season. He spent the 2005 season on the injured reserve roster and in 2006 he stopped playing professionally and started his coaching career. Fleck and his wife, Heather, have four children, Gavin, Carter,

Fleck and his wife, Heather, have four children, Gavin, Carter, Paisley (P.J.) and Harper.

ROW THE BOAT

The OAR = The ENERGY! The symbol of strength and purpose. The amount one brings to their life Academically, Athletically, Socially and Spiritually! The only tool that can move the boat forward!

The BOAT = The SACRIFICE! What are you willing to give up for something that you've never had? The more you serve and give, the bigger your boat gets. The bigger your boat gets, the more people you can actually influence. Influence is about the messengers, not just the message.

The COMPASS = The DIRECTION! This is set by the leader of the boal! Whomever you surround yourself with is who and what you will become. Where is the bow of your boat pointed? Your boat will go where you have directed your energy towards!

The "NEVER GIVE UP" mantra known as ROW THE BOAT came to life from tragedy, sorrow and heartbreak. This mantra can apply to all walks of life and can be used in every aspect of your life. Everyone, not just athletes and athletic teams can share, use and live the ROW THE BOAT lifestyle in their personal and professional lives. By applying ROW THE BOAT, one can have the proper perspective to overcome adversity and humble success by living a lifestyle dedicated to serving and qiving.

FUTURE: When rowing a boat, as in life, you aren't able to see what is coming your way. Your back is actually facing the future, unable to see what's coming next. Facing the opposite direction can be a very scary and uncomfortable position to be in. However, as in life, worrying about the future only prohibits you from being your absolute best in the present. You aren't able to control the future, but you can control how you react and prepare for il with every stroke you take.

PRESENT: You are rowing in the present, which is the ONLY thing you can actually control while rowing a boat. You determine whether you take your oar out of the water or keep rowing. You control whether you ROW fast or slow, confident or hesitant, efficient or rushed and whether you ROW for yourself or others! If you stop rowing, you will not go anywhere. As a team, you control whether all of you want to ROW together with purpose, or ROW because you have to. If you ROW on just one side of the boat, you will go in circles. ROW in unison with everyone else in the boat, no matter the circumstance (chaotic storms or calm seas), you will come out on the other end better and more experienced for never quitting. Getting everyone in the boat to ROW, no matter what circumstances life throws you, can be very difficult; however... keep ROWING!

PAST: When rowing the boat, the only thing you can actually learn from, but can't change, is the horizon you are looking at. With every passing stroke you learn, but can never go back! You aren't able to change the past, only learn from it and take with you the lessons to make you better today. You must embrace and learn from your past to create your future! Changing your best daily will take you places you thought were impossible!

GOPHERS RECORD...

OUPHENS NE	GUNL	
	2022	Under Fleck
Overall	7-3	42-26
Big Ten	4-3	25-25
Non-conference	3-0	17-1
Home	5-1	25-12
Away	2-2	14-14
Neutral	0-0	3-0
As AP Top-25 Team	0-1	5-3
Against AP Top 25	0-2	3-11
Against FBS Non-Ranked Teams	7-1	37-15
Against FCS	1-0	2-0
Day Game	6-2	31-18
Night Game	1-1	11-8
Scoring First	6-1	35-6
Opponent Scores First	1-2	7-20
Leading After 1st Quarter	5-1 1-2	30-5 3-19
Trailing After 1st Quarter Tied After 1st Quarter	1-2	9-2
Leading at Halftime	6-0	38-4
Trailing at Halftime	1-3	3-21
Tied at Halftime	0-0	1-1
Leading After 3rd Quarter	6-0	38-2
Trailing After 3rd Quarter	0-2	2-22
Tied After 3rd Quarter	1-1	2-2
Overtime	0-0	1-2
Scoring 0-14 Points	0-2	0-12
Scoring 15-28 Points	1-1	10-10
Scoring 29+ Points	6-0	32-4
Allowing 0-14 Points	7-0	25-2
Allowing 15-28 Points	0-2	12-7
Allowing 29+ Points	0-1	5-17
Games Decided by 1-8 Points	1-0	15-9
Games Decided by 9-19 Points	0-2	5-7
Games Decided by 20 Points of More	6-1	22-10
More Rushing Yards than Opponent	6-0	37-7
Fewer Rushing Yards than Opponent	1-3	5-19
With 100-Yard Rusher	7-2	31-11
Allow 100-Yard Rusher	1-2	5-15
More Passing Yards than Opponent	6-1	24-13
Fewer Passing Yards than Opponent	1-2	18-13
With 300-Yard Passer Allow 300-Yard Passer	0-0	3-1
	0-0 7-0	3-3 35-5
More Total Offense than Opponent Less Total Offense than Opponent	0-3	30-5 7-21
Total Offense 300+ Yards	0-3 7-2	38-16
Allow 300+ Yards Total Offense	0-3	10-22
Total Offense 400+ Yards	4-0	23-5
Allow 400+ Yards Total Offense	0-2	4-15
No Turnovers	3-0	17-3
Less Than Three Turnovers	7-1	34-18
Three or More Turnovers	0-2	3-7
No Takeaways	0-1	5-8
Three or More Takeaways	2-1	8-4
Commit Fewer Turnovers	5-0	24-7
Commit More Turnovers	0-1	8-15
Equal Turnovers	2-2	10-4
Control Time of Possession	7-1	37-16
Opponent Controls Time of Possession	0-2	5-10
ABC	0-1	3-4
BTN	5-1	18-10
CBS Sports Network	0-0	1-0
FOX	0-0	1-3
FS1	0-0	7-4
ESPN	0-0	3-1
ESPN2	2-1	7-3
ESPNU	0-0	1-1
PAC-12 Network	0-0	1-0
August	0-0	3-0
September	4-0	13-4
October	1-3	11-11
November	2-0	11-10
December	0-0	3-1
January Artificial Turf	<u>0-0</u> 6-2	1-0
Grass	0-2 1-1	34-24 8-2
Outdoors	6-3	39-26
Indoors	0-3	2-0
Win Coin Toss	4-2	21-12
Lose Coin Toss	4-2 3-1	21-12
	0 1	21.17

Minnesota vs. Iowa // Nov. 19, 2022

HUNTINGTON BANK STADIUM

Minnesota is 57-36 all-time at Huntington Bank Stadium, including a 25-12 record under Head Coach P.J. Fleck.

Year	Att.	Gm.	Avg.	Home Record
2009	355,635	7	50,805	4-3
2010	346,593	7	49,513	1-6
2011	333,996	7	47,714	3-4
2012	326,456	7	46,637	4-3
2013	334,581	7	47,797	5-2
2014	335,056	7	47,865	6-1
2015	366,484	7	52,355	3-4
2016	306,697	7	43,814	6-1
2017	310,506	7	44,358	4-3
2018	265,407	7	37,915	5-2
2019	323,330	7	46,190	6-1
2020*	1,953	3	651	1-2
2021	322,978	7	46,140	4-3
2022	269,314	6	44,886	5-1
Totals	4,198,986	93	45,150	57-36

* Only family members were able to attend games due to Covid-19

CROWDS HUNTINGTON BANK STANIIM

Rank	Date	Opponent	Crowd	W/L
1.	9/13/15	TCU	54,147	L
2.	10/17/15	Nebraska	54,062	L
3.	9/26/15	Ohio	53,917	W
4.	11/30/19	Wisconsin	53,756	L
5.	11/23/13	Wisconsin	53,090	L
6.	11/28/15	Wisconsin	52,850	L
7.	9/19/15	Kent State	52,823	W
8.	11/9/19	Penn State	51,883	W
9.	9/28/13	lowa	51,382	L
10.	10/18/14	Purdue	51,241	W

KICKOFF TEMPERATUES AT HUNTINGTON BANK STADIUM

Warmest

Game	Degrees	W/L		
UNLV (8/29/13 at 6 p.m.)*	92	W		
Miami (OH) (9/15/18 at 2:30 p.m.)	91	W		
New Mexico State (9/10/11 at 2:30 p.m.)	88	L		
New Mexcio State (9/1/22 at 8 p.m.)*	83	W		
TCU (9/3/15 at 8 p.m.)*	82	L		
Air Force (9/12/09 at 6 p.m.)*	80	W		
New Mexico State (8/30/18 at 6:00 p.m.)'	577	W		
Colorado (9/17/22 at 2:30 p.m.)	76	W		
Ohio (9/26/15 at 2:30 p.m.)	76	W		
San Jose State (9/20/14 at 3 p.m.)	75	W		
* Season Opener				
Coldest (all games at or below freezing listed)				
Game	Degrees	W/L		
Ohio State (11/15/14 at 11 a.m.)	15	L		
Wisconsin (11/23/13 at 2:30 p.m.)	18	L		
Purdue (11/10/18 at 2:30 p.m.)	21	W		
Illinois (11/21/15 at 11 a.m.)	22	W		
Northwestern (11/17/18 at 11 a.m.)	23	L		
lowa (11/27/10 at 2:30 p.m.)	23	W		
Michigan State (11/24/12 at 2:30 p.m.)	25	L		
Michigan (10/24/20 at 6:30 p.m.)	30	L		
Northwestern (11/19/16 at 2:30 p.m.)	30	W		
Northwestern (11/12/22 at 2:30 p.m.)	30	W		
Purdue (10/10/09 at 11 a.m.)	31	W		
Wisconsin (11/28/15 at 2:30 p.m.)	32	L		



NTINGTON BANK STADIUM STADIUM SEATING

TADIOIVI JEATIINO	
50,805	Capacity of stadium
25,000	Approximate number of seats with permanent chairbacks
37	Private Suites
57	Loge Boxes
1,250	Outdoor Club seats
250	Indoor Club seats
20,000	Square-foot Club Room for game day and non-game day usage
TADIUM BY THE N	IUMBERS

C1

	NUMBERS
1,300,000	Total number of on-site work hours to complete stadium
24,000	Cubic yards of cast-in-place concrete, enough to make a five-foot-wide sidewalk from Minneapolis to Rochester, MN (74 miles)
8,800	Tons of structural steel, 97% of which is from recycled steel
4,019,760	LED lights make up the video boards at the stadium. The main video scoreboard is the third-largest
	in college sports.
740,000	Units of brick
2,020,000	Feet of cable for telecom, broadcast, sound, fire alarm and security systems (382 miles)
2,210,000	Feet of electrical wire/cable for power (418 miles)
900,000	Square feet of finished space
7,500	Light fixtures
350	LCD televisions
38	Miles of Aquatherm Blue Pipe filled with Glycol-based heat to keep the field from freezing
12	Elevators and two escalators

STADIUM FACTS

Playing Surface	FieldTurf
Architect	Populous (formerly HOK Sport)
General Contractor	Mortenson (in partnership with Thor)
Construction Cost	\$288.5 million

OTHER STADIUM NOTES

- When completed, Huntington Bank Stadium became the first new football stadium in the Big Ten since 1960 and the first in NCAA FBS since 2006 (additional NCAA FBS stadiums have since been built).
- The Gophers locker room is a state-of-the-art 60 x 25-yard area, shaped like a football with 120 custom-built lockers and 10 LCD televisions.
- The Gophers have a private recruiting room that can accommodate 150 people.
- The main high-definition video display in the stadium is one of the largest in college sports at approximately 48 feet high
- by 108 feet wide. It boasts Daktronics HD-16 technology and was the first of its kind in the Big Ten Conference.
- The University achieved LEED certification (Leadership in Energy and Environmental Design) for Huntington Bank Stadium, making it the first LEED certified college football stadium in America. The certification is achieved by accumulating credits for various environmentally and sustainable efforts in design and construction.

In addition to Minnesota college football games, Huntington Bank Stadium has hosted Gopher hockey games, Monday Night Football (Minnesota vs. Chicago), NHL Stadium Series (Minnesota vs. Chicago), international soccer match (Manchester City vs. Olympiacos), MLB All-Star concert, U2, Rolling Stones, Beyonce, One Direction, Luke Bryan and Florida Georgia Line. The Minnesota Vikings (2014-15) and Minnesota United (2017-18) also played seasons at Huntington Bank Stadium while their new stadiums were being built.

Minnesota vs. Iowa // Nov. 19, 2022

	ALPHA ROST	ER
##	NAME	POSITION
52	Spencer Alvarez	OL
29	Josh Aune	LB
7	Chris Autman-Bell	WR
32	Maverick Baranowski	LB
93	Kyler Baugh	DL
89	Nate Becker	DL
78 20	Ashton Beers Cole Berghorn	OL RB
85	Frank Bierman	TE
7	Beanie Bishop	DB
, 98	Trey Bixby	DL
66	Nathan Boe	OL
3	Austin Booker	DL
0	Le'Meke Brockington	WR
22	Michael Brown-Stephens	WR
16	Coleman Bryson	DB
77	Quinn Carroll Trill Carter	OL
1 17	Trill Carter Cade Conzemius	DL
75	Tyler Cooper	WR
75 96	Mark Crawford	P
84	Jack DiSano	TE
11	Michael Dixon	DB
91	Deven Eastern	DL
69	Aireontae Ersery	OL
26	Zach Evans	RB
76	Chuck Filiaga	OL
46	Lucas Finnessy	LB
6	Miles Fleming	DB
18	Clay Geary	WR
86 19	Jameson Geers Joey Gerlach	TE LB
$\frac{19}{0}$	Jalen Glaze	DB
25	Aidan Gousby	DB
33	Max Grand	RB
12	Darius Green	DB
31	Jordan Greenhow	DB
28	Colton Gregersen	DL
50	JJ Guedet	OL
42	Jack Hawkinson	DL
13 23	Kristen Hoskins Jordan Howden	WR DB
$\frac{23}{58}$	Jackson Hunter	
24	Mohamed Ibrahim	RB
9	Daniel Jackson	WR
57	Cameron James	OL
90	Darnell Jefferies	DL
25	Preston Jelen	RB
89	Nathan Jones	TE
28	Zach Jorgensen	WR
17	Jah Joyner	DL
8	Athan Kaliakmanis	QB
80 87	Dino Kaliakmanis Nick Kallerup	WR TE
07 18	Rhyland Kelly	DB
99	Dragan Kesich	K
2	Gage Keys	DL
6	Jacob Knuth	QB
12	Cole Kramer	QB
41	Cade Larson	LB
73	Tyrell Lawrence	OL
35	Derik LeCaptain	LB
48	Jacob Lewis	K
71	Martes Lewis	OL
45	Cody Lindenberg	LB
97 43	Jalen Logan-Redding Eli Mau	DL LB
$\frac{43}{70}$	Cade McConnell	OL
52	Luther McCoy	DL
	· · · · · · · · · · · · · · · · · · ·	

	NUMERICAL	ROS	STE	R				
#	Name	Pos	Ht	Wt	Year	Yrs in College/at MN	Yrs Left	Hometown / HS / Previous College
0	Le'Meke Brockington	WR	6-0	195	R-Fr.	2/2	4	Moultrie, Ga. / Colquitt County
	Jalen Glaze	DB	6-0	185	R-So.	3/3	3	Tallahassee, Fla. / Lincoln
	Trill Carter	DL	6-2	300	R-Jr.	4/4	3	Leesburg, Ga. / Crisp County
	Ike White	WR	5-11	185	Fr.	1/1	4	Philadelphia, Pa. / St. Frances Academy
	Gage Keys Tanner Morgan	DL QB	6-5 6-2	280 215	R-So. 6th	3/3 6/6	4	Hilliard, Ohio / Hilliard Davidson
	Austin Booker	DL	6-6	240	R-Fr.	2/2	4	Union, Ky. / Ryle Greenwood, Ind. / Center Grove
	Trey Potts	RB	5-11	240	R-Jr.	4/4	3	Williamsport, Pa. / Williamsport
	Terell Smith	DB	6-1	215	5th	5/5	1	Snellville, Ga. / South Gwinnett
	Justin Walley	DB	5-11	185	So.	2/2	3	D'Iberville, Miss. / D'Iberville
5	Dylan Wright	WR	6-3	215	R-Jr.	4/2	3	Dallas, Texas / West Mesquite / Texas A&M
6	Miles Fleming	DB	5-11	185	R-So.	3/3	4	Columbus, Ohio / Bishop Hartley
6	Jacob Knuth	QB	6-4	205	Fr.	1/1	4	Harrisburg, S.D. / Harrisburg
7	Chris Autman-Bell	WR	6-1	215	6th	6/6	1	Kankakee, III. / Bishop McNamara
	Beanie Bishop	DB	5-10	185	R-Jr.	5/1	2	Louisville, Ky. / Pleasure Ridge Park / W. Kentucky
	Athan Kaliakmanis	QB	6-4	205	R-Fr.	2/2	4	Antioch, III. / Antioch
	Thomas Rush	DL	6-3	250	5th	5/5	1	Marysville, Ohio / Marysville
	Daniel Jackson Michael Dixon	WR DB	6-0 6-2	200 210	Jr. Jr.	3/3 3/3	3	Kansas City, Kan. / Bishop Miege
	Darius Green	DB	6-1	190	R-Fr.	2/2	4	Statesboro, Ga. / Statesboro Covington, Ga. / Newton
	Cole Kramer	QB	6-1	205	R-Jr.	4/4	3	Eden Prairie, Minn. / Eden Prairie
	Kristen Hoskins	WR	5-9	170	Fr.	1/1	4	Alexandria, Minn. / Alexandria
	Devon Williams	LB	6-1	220	R-Fr.	2/2	4	Dublin, Ohio / Dublin Coffman
14	Braelen Oliver	LB	6-0	230	R-Sr.	5/5	2	Douglasville, Ga. / Douglas County
14	Evan Redding	WR	5-11	180	Fr.	1/1	4	Menomonee Falls, Wis. / Menomonee Falls
15	Donald Willis	LB	6-2	215	R-Jr.	4/4	3	Garfield Heights, Ohio / Garfield Heights
16	Coleman Bryson	DB	6-2	200	Fr.	1/1	4	Waynesville, N.C. / Rabun Gap-Nacoochee School
17	Cade Conzemius	WR	5-10	165	Fr.	1/1	4	Minnetonka, Minn. / Minnetonka
	Jah Joyner	DL	6-5	250	R-So.	3/3	4	Danbury, Conn. / Danbury
	Clay Geary	WR	5-10	200	6th	7/7	1	Lakeville, Minn. / Lakeville South
	Rhyland Kelly	DB	6-2	180	Fr.	1/1	4	Winnipeg, Manitoba, Canada / Clearwater Academy International
	Joey Gerlach Samuel Pickerign	LB TE	6-3 6-4	205 240	Fr. 6th	6/6	4	Woodbury, Minn. / Woodbury Alpharetta, Ga. / Minnehaha Academy
	Cole Berghorn	RB	5-11	240	Fr.	1/1	4	Walworth, Wis. / Badger
	Steven Ortiz Jr.	DB	6-0	180	R-Fr.	2/2	4	Goodyear, Ariz. / Desert Edge
	Bryce Williams	RB	6-0	215	R-Sr.	5/5	2	Sarasota, Fla. / Cardinal Mooney
22	Michael Brown-Stephens	WR	5-11	195	R-Jr.	4/4	3	Springfield, Ohio / Springfield
22	Ryan Stapp	DB	6-0	175	Jr.	4/1	2	College Station, Texas / College Station / Abilene Christian
23	Jordan Howden	DB	6-0	210	5th	5/5	1	San Diego, Calif. / Desert Pines (Nevada)
24	Mohamed Ibrahim	RB	5-10	210	6th	6/6	1	Baltimore, Md. / Our Lady of Good Counsel
	Tariq Watson	DB	5-10	170	Fr.	1/1	4	Gretna, La. / Helen Cox
	Aidan Gousby	DB	6-0	180	Fr.	1/1	4	Lehigh Acres, Fla. / Lehigh Senior
	Preston Jelen	RB	5-10	210	R-Sr.	5/5	2	Prior Lake, Minn. / Prior Lake
	Zach Evans	RB	5-10	205	Fr.	1/1	4	Heath, Texas / Rockwall-Heath
	Victor Pless Tyler Nubin	DB DB	5-10 6-2	175 210	R-So. Sr.	3/3 4/4	2	Kennesaw, Ga. / Harrison Saint Charles, III. / St. Charles North
	Colton Gregersen	DL	6-2	230	Fr.	1/1	4	Burnsville, Minn. / Burnsville
	Zach Jorgensen	WR	6-2	185	Fr.	1/1	4	Fairmont, Minn. / Fairmont
	Josh Aune	LB	6-2	235	R-Sr.	5/5	2	St. Paul, Minn. / Highland Park
30	Jordan Nubin	RB	5-11	210	R-Fr.	2/2	4	St. Charles, Ill. / St. Charles North
31	Jordan Greenhow	DB	5-11	185	R-Fr.	2/1	4	Glen Allen, Va. / Glen Allen
32	Maverick Baranowski	LB	6-3	210	Fr.	1/1	4	Ponce Inlet, Fla. / Spruce Creek
33	Max Grand	RB	5-9	195	Fr.	1/1	4	Ellsworth, Wis. / Ellsworth
	Jack Tinnen	LB	6-4	205	Fr.	1/1	4	Brookfield, Wis. / Brookfield Central
	Derik LeCaptain	LB	6-2	235	R-Jr.	4/4	3	Gardner, Wis. / Southern Door
	Ryan Shamburger	Р	6-2	187	Jr.	3/1	3	McKinney, Texas / Mckinney North / Navarro College
	Brady Weeks	LS	6-0	215	Sr.	4/4	2	O'Fallon, Mo. / Fort Zumwalt West
	Cade Larson	LB	6-1	205	Fr.	1/1	4	Harrisburg, S.D. / Harrisburg
	Jack Hawkinson	DL	6-4	215	R-Fr.	2/2	4	Frankfort, III. / Lincoln-Way East
	Eli Mau Tyler Stolsky	LB LB	6-2 6-2	225 225	R-Fr. Fr.	2/2	4	Victoria, Minn. / Chanhassen Portage, Mich. / Portage Central
	Cody Lindenberg	LB	6-3	235	R-So.	3/3	4	Anoka, Minn. / Anoka
	Lucas Finnessy	LB	6-3	235	R-So.	3/3	3	Sussex, Wis. / Hamilton
	Hayden Schwartz	DL	6-4	240	Fr.	1/1	4	Jacksonville, Fla. / The Bolles School
	Jacob Lewis	K	6-2	207	Jr.	3/1	3	Delaware, Ohio / Olentangy Berlin / Ball State
	Austin Sullivan	LS	6-3	235	R-Jr.	4/3	3	Slate Hill, N.Y. / Minisink Valley / Penn State
	JJ Guedet	OL	6-7	310	R-Jr.	4/4	3	Washington, III. / Washington Community
	Spencer Alvarez	OL	6-6	260	Fr.	1/1	4	Columbia Heights, Minn. / Columbia Heights
				305	R-Fr.	2/2	4	Saint Johns, Fla. / Creekside



Minnesota vs. Iowa // Nov. 19, 2022

##	NAME	POSITION
2	Tanner Morgan	QB
59	Tony Nelson	OL
30	Jordan Nubin	RB
27	Tyler Nubin	DB
14	Braelen Oliver	LB
21	Steven Ortiz Jr.	DB
19	Samuel Pickerign	TE
26	Victor Pless	DB
3	Trey Potts	RB
79	Logan Purcell	OL
14	Evan Redding	WR
81	Quentin Redding	WR
96	Logan Richter	DL
65	Axel Ruschmeyer	OL
68	Jackson Ruschmeyer	OL
8	Thomas Rush	DL
60	John Michael Schmitz	OL
82	Wyatt Schroeder	TE
62	Jacob Schuster	DL
47	Hayden Schwartz	DL
36	Ryan Shamburger	Р
55	Karter Shaw	OL
80	Anthony Smith	DL
4	Terell Smith	DB
55	Mariano Sori-Marin	LB
88	Brevyn Spann-Ford	TE
22	Ryan Stapp	DB
44	Tyler Stolsky	LB
92	Danny Striggow	DL
49	Austin Sullivan	LS
99	Lorenza Surgers	DL
34	Jack Tinnen	LB
95	Matthew Trickett	K
5	Justin Walley	DB
24	Tariq Watson	DB
37	Brady Weeks	LS
1	Ike White	WR
21	Bryce Williams	RB
13	Devon Williams	LB
15	Donald Willis	LB
5	Dylan Wright	WR
Play	ers By Country (3)	_

Players By State (26)Minnesota2cIllinois11Wisconsin11)7
NisonaliPGeorgia9Ohio8Florida6Texas6Missouri3Pensylvania3Indiana2Kentucky2North Carolina2Oklahoma2South Dakota2Arizona1California1Louisiana1Maryland1Michigan1Mississippi1New York1Utah1Washington1	2

# Name	Pos	Ht	Wt	Year	Yrs in College/at MN	Yrs Left	Hometown / HS / Previous College
55 Karter Shaw	OL	6-4	310	R-Sr.	5/2	2	South Jordan, Utah / Herriman / Utah State
55 Mariano Sori-Marin	LB	6-3	245	5th	5/5	1	Mokena, III. / Providence Catholic
57 Cameron James	OL	6-8	305	R-Fr.	2/2	4	Chicago, III. / Simeon Career Academy
58 Jackson Hunter	OL	6-6	275	R-Fr.	2/2	4	Oconomowoc, Wis. / Oconomowoc
59 Tony Nelson	OL	6-6	280	Fr.	1/1	4	Tracy, Minn. / Tracy-Milroy-Balaton
60 John Michael Schmitz	OL	6-4	320	6th	6/6	1	Flossmoor, III. / Homewood-Flossmoor
62 Jacob Schuster	DL	6-2	300	R-Fr.	2/2	4	Lacey, Wash. / Tumwater
65 Axel Ruschmeyer	OL	6-4	305	R-Sr.	6/6	1	Hutchinson, Minn. / Holy Family Catholic
66 Nathan Boe	OL	6-5	300	R-Sr.	5/5	2	Lakeville, Minn. / Lakeville North
68 Jackson Ruschmeyer	OL	6-4	295	R-So.	4/4	3	Hutchinson, Minn. / Holy Family Catholic
69 Aireontae Ersery	OL	6-6	325	R-So.	3/3	4	Kansas City, Mo. / Ruskin
70 Cade McConnell	OL	6-5	300	Fr.	1/1	4	Choctaw, Okla. / Choctaw
71 Martes Lewis	OL	6-7	325	R-So.	3/3	4	Merrillville, Ind. / Merrillville
73 Tyrell Lawrence	OL	6-7	355	R-So.	3/3	4	Milton, Ontario, Canada / Clearwater Academy International
75 Tyler Cooper	OL	6-5	310	R-Jr.	4/4	3	Saint Croix Falls, Wis. / Saint Croix Falls
76 Chuck Filiaga	OL	6-6	330	Gr.	6/1	1	Aledo, Texas / Aledo / Michigan
77 Quinn Carroll	OL	6-6	310	Gr.	4/1	3	Edina, Minn. / Edina / Notre Dame
78 Ashton Beers	OL	6-5	300	Fr.	1/1	4	Slinger, Wis. / Slinger
79 Logan Purcell	OL	6-7	260	R-Fr.	2/2	4	Annandale, Minn. / Annandale
80 Dino Kaliakmanis	WR	6-2	200	R-Fr.	2/2	4	Antioch, III. / Antioch
80 Anthony Smith	DL	6-6	280	Fr.	1/1	4	Shippensburg, Pa. / Shippensburg
81 Quentin Redding	WR	5-7	150	R-Fr.	2/2	4	Menomonee Falls, Wis. / Menomonee Falls
82 Wyatt Schroeder	TE	6-5	260	R-So.	3/3	4	Saint Francis, Minn. / St. Francis
84 Jack DiSano	TE	6-4	245	Fr.	1/1	4	Glenview, III. / Glenbrook South
85 Frank Bierman	TE	6-3	245	Jr.	3/1	3	Tipton, Iowa / Tipton / Iowa Western CC
86 Jameson Geers	TE	6-6	250	R-Fr.	2/2	4	Channahon, III. / Providence Catholic
87 Nick Kallerup	TE	6-5	270	R-Jr.	4/4	3	Wayzata, Minn. / Wayzata
88 Brevyn Spann-Ford	TE	6-7	270	R-Sr.	5/5	2	St. Cloud, Minn. / St. Cloud Technical Senior
89 Nate Becker	DL	6-5	260	R-Fr.	2/2	4	Maple Grove, Minn. / Maple Grove
89 Nathan Jones	TE	6-5	235	Fr.	1/1	4	Brock, Texas / Brock
90 Darnell Jefferies	DL	6-2	295	Gr.	5/1	2	Covington, Ga. / Newton / Clemson
91 Deven Eastern	DL	6-6	290	R-Fr.	2/2	4	Shakopee, Minn. / Shakopee
92 Danny Striggow	DL	6-5	250	R-So.	3/3	3	Long Lake, Minn. / Orono
93 Kyler Baugh	DL	6-2	300	Sr.	4/1	2	Talihina, Okla. / Talihina / Houston Baptist
95 Matthew Trickett	K	6-0	195	5th	5/2	1	Cleveland, Ohio / St. Ignatius / Kent State
96 Mark Crawford	Р	6-5	220	Jr.	3/3	3	Perth, Western Australia
96 Logan Richter	DL	6-4	325	R-Jr.	4/4	3	Perham, Minn, / Perham
97 Jalen Logan-Redding	DL	6-4	275	R-So.	3/3	4	Columbia, Mo. / Rock Bridge
98 Trey Bixby	DL	6-4	250	Fr.	1/1	4	Eden Prairie, Minn. / Eden Prairie
99 Dragan Kesich	K	6-4	230	Jr.	3/3	3	Oak Creek, Wis. / Oak Creek
99 Lorenza Surgers	DI	6-5	275	Gr.	5/1	2	Cary, N.C. / Panther Creek / Vanderbilt
	DL	00	210	01.	0/1	۲.	

PRONUNCIATION GUIDE

Players

Josh Aune Chris Autman-Bell Maverick Baranowski Kyler Baugh Lemeke Brockington Cade Conzemius Jack DiSano Aireontae Ersery Chuck Filiaga Lucas Finnessy Clay Geary Aidan Gousby Darius Green JJ Guedet Kristen Hoskins Jordan Howden Mohamed Ibrahim Preston Jelen Jah Joyner Athan Kaliakmanis Dino Kaliakmanis Nick Kallerup Dragan Kesich Jacob Knuth Tyrell Lawrence

AHN-ee OTT-man bell BARE-eh-now-skee BAW leh-MEK-ee kun-ZEE-mee-us duh-SAWN-oh AIR-ee-on-tay ER-ser-ee fil-ee-ONG-uh FIN-uh-see GEER-ee GOOZ-bee DARE-ee-us guh-DAY christian HOW-din I-bruh-hem JELL-in jah AY-than KAL-ee-ack-man-is DEE-no KAL-ee-ack-man-is KAL-er-up drag-GONE KEH-sitch kuh-NOOTH TY-rell

Derik LeCaptain Martes Lewis Eli Mau Jordan Nubin Tyler Nubin **Braelen Oliver** Samuel Pickerign Axel Ruschmeyer Jackson Ruschmeyer Wyatt Schroeder Jacob Schuster Terell Smith Mariano Sori-Marin Tyler Stolsky Danny Striggow Lorenza Surgers Justin Walley Tariq Watson **Devon Williams** Dylan Wright

COACHES

Kirk Ciarrocca Greg Harbaugh, Jr. Joe Rossi Rob Wenger Mike Sypniak (trainer)

leh-KAP-tin MAR-tez mau (rhymes with how) NEW-bin NEW-bin BRAY-lin PICK-er-in AX-el RUSH-my-er RUSH-my-er SHROH-der SHOO-ster tuh-RELL MAR-ee-on-oh SORE-ee MARE-in STOLE-skee STRIG-oh lor-REN-zuh SUR-jers WALL-ee tuh-REEK DEV-in DAY-lin

shuh-ROCK-uh HAR-bo ROSS-ee wen-ger SIPP-nee-ack

ROSTER BREAKDOWN BY POSITION

# Name	Pos	Ht	Wt	Year	Years in College/at MN	Years Left	Hometown / HS / Previous College
2 Tanner Morgan	QB	6-2	215	6th	6/6	1	Union, Ky. / Ryle
6 Jacob Knuth	QB	6-4	205	Fr.	1/1	4	Harrisburg, S.D. / Harrisburg
8 Athan Kaliakmanis	QB	6-4	205	R-Fr.	2/2	4	Antioch, III. / Antioch
12 Cole Kramer	QB	6-1	205	R-Jr.	4/4	3	Eden Prairie, Minn. / Eden Prairie
3 Trey Potts	RB	5-11	210	R-Jr.	4/4	3	Williamsport, Pa. / Williamsport
20 Cole Berghorn	RB	5-11	200	Fr.	1/1	4	Walworth, Wis. / Badger
21 Bryce Williams	RB	6-0	215	R-Sr.	5/5	2	Sarasota, Fla. / Cardinal Mooney
24 Mohamed Ibrahim	RB	5-10	210	6th	6/6	1	Baltimore, Md. / Our Lady of Good Counsel
25 Preston Jelen	RB	5-10	210	R-Sr.	5/5	2	Prior Lake, Minn. / Prior Lake
26 Zach Evans	RB	5-10	205	Fr.	1/1	4	Heath, Texas / Rockwall-Heath
30 Jordan Nubin	RB	5-11	210	R-Fr.	2/2	4	St. Charles, III. / St. Charles North
33 Max Grand	RB	5-9	195	Fr.	1/1	4	Ellsworth, Wis. / Ellsworth
0 Le'Meke Brockington	WR	6-0	195	R-Fr.	2/2	4	Moultrie, Ga. / Colquitt County
1 Ike White	WR	5-11	185	Fr.	1/1	4	Philadelphia, Pa. / St. Frances Academy
5 Dylan Wright	WR	6-3	215	R-Jr.	4/2	3	Dallas, Texas / West Mesquite / Texas A&M
7 Chris Autman-Bell	WR	6-1	215	6th	6/6	1	Kankakee, III. / Bishop McNamara
9 Daniel Jackson	WR	6-0	215	Jr.	3/3	3	Kansas City, Kan. / Bishop Miege
13 Kristen Hoskins	WR	5-9	170	Fr.	1/1	4	Alexandria, Minn. / Alexandria
14 Evan Redding	WR	5-9	170	Fr.	1/1	4	Menomonee Falls, Wis. / Menomonee Falls
14 Evan Reduing 17 Cade Conzemius	WR	5-11	165	FI.	1/1	4	Minnetonka, Minn. / Minnetonka
	WR	5-10	200	6th	7/7	1	· · · · · · · · · · · · · · · · · · ·
18 Clay Geary					· · · · · · · · · · · · · · · · · · ·		Lakeville, Minn. / Lakeville South
22 Michael Brown-Stephens	WR	5-11	195	R-Jr.	4/4	3	Springfield, Ohio / Springfield
28 Zach Jorgensen	WR	6-2	185	Fr.	1/1	4	Fairmont, Minn. / Fairmont
80 Dino Kaliakmanis	WR	6-2	200	R-Fr.	2/2	4	Antioch, III. / Antioch
81 Quentin Redding	WR	5-7	150	R-Fr.	2/2	4	Menomonee Falls, Wis. / Menomonee Falls
19 Samuel Pickerign	TE	6-4	240	6th	6/6	1	Alpharetta, Ga. / Minnehaha Academy
82 Wyatt Schroeder	TE	6-5	260	R-So.	3/3	4	Saint Francis, Minn. / St. Francis
84 Jack DiSano	TE	6-4	245	Fr.	1/1	4	Glenview, III. / Glenbrook South
85 Frank Bierman	TE	6-3	245	Jr.	3/1	3	Tipton, Iowa / Tipton / Iowa Western CC
86 Jameson Geers	TE	6-6	250	R-Fr.	2/2	4	Channahon, III. / Providence Catholic
87 Nick Kallerup	TE	6-5	270	R-Jr.	4/4	3	Wayzata, Minn. / Wayzata
88 Brevyn Spann-Ford	TE	6-7	270	R-Sr.	5/5	2	St. Cloud, Minn. / St. Cloud Technical Senior
89 Nathan Jones	TE	6-5	235	Fr.	1/1	4	Brock, Texas / Brock
50 JJ Guedet	OL	6-7	310	R-Jr.	4/4	3	Washington, III. / Washington Community
52 Spencer Alvarez	OL	6-6	260	Fr.	1/1	4	Columbia Heights, Minn. / Columbia Heights
55 Karter Shaw	OL	6-4	310	R-Sr.	5/2	2	South Jordan, Utah / Herriman / Utah State
57 Cameron James	OL	6-8	305	R-Fr.	2/2	4	Chicago, III. / Simeon Career Academy
58 Jackson Hunter	OL	6-6	275	R-Fr.	2/2	4	Oconomowoc, Wis. / Oconomowoc
59 Tony Nelson	OL	6-6	280	Fr.	1/1	4	Tracy, Minn. / Tracy-Milroy-Balaton
60 John Michael Schmitz	OL	6-4	320	6th	6/6	1	Flossmoor, III. / Homewood-Flossmoor
65 Axel Ruschmeyer	OL	6-4	305	R-Sr.	6/6	1	Hutchinson, Minn. / Holy Family Catholic
66 Nathan Boe	OL	6-5	300	R-Sr.	5/5	2	Lakeville, Minn. / Lakeville North
68 Jackson Ruschmeyer	OL	6-4	295	R-So.	4/4	3	Hutchinson, Minn. / Holy Family Catholic
69 Aireontae Ersery	OL	6-6	325	R-So.	3/3	4	Kansas City, Mo. / Ruskin
70 Cade McConnell	OL	6-5	300	Fr.	1/1	4	Choctaw, Okla. / Choctaw
70 Cade Nicconneir 71 Martes Lewis	OL	6-7	325	R-So.	3/3	4	Merrillville, Ind. / Merrillville
I I INIGITES ECIVIS	OL	6-7	325	R-S0.	3/3	4	Milton, Ontario, Canada / Clearwater Academy International
73 Tural Lawrence	OL					3	· · · · · · · · · · · · · · · · · · ·
		6-5	310	R-Jr.	4/4	3	Saint Croix Falls, Wis. / Saint Croix Falls
75 Tyler Cooper		6.4	220	Cr	6/1	1	Alada, Tayas / Alada / Michigan
73 Tyrell Lawrence 75 Tyler Cooper 76 Chuck Filiaga 77 Quine Corroll	OL	6-6	330	Gr.	6/1	2	Aledo, Texas / Aledo / Michigan
75 Tyler Cooper		6-6 6-6 6-5	330 310 300	Gr. Gr. Fr.	6/1 4/1 1/1	1 3 4	Aledo, Texas / Aledo / Michigan Edina, Minn. / Edina / Notre Dame Slinger, Wis. / Slinger

ROSTER BREAKDOWN BY POSITION

" N			14/1				
# Name	Pos	Ht	Wt	Year	Years in College/at MN	Years Left	Hometown / HS / Previous College
1 Trill Carter	DL	6-2	300	R-Jr.	4/4	3	Leesburg, Ga. / Crisp County
2 Gage Keys	DL	6-5	280	R-So.	3/3	4	Hilliard, Ohio / Hilliard Davidson
3 Austin Booker	DL	6-6	240	R-Fr.	2/2	4	Greenwood, Ind. / Center Grove
8 Thomas Rush	DL	6-3	250	5th	5/5	1	Marysville, Ohio / Marysville
17 Jah Joyner	DL	6-5	250	R-So.	3/3	4	Danbury, Conn. / Danbury
28 Colton Gregersen	DL	6-2	230	Fr.	1/1	4	Burnsville, Minn. / Burnsville
42 Jack Hawkinson	DL	6-4	215	R-Fr.	2/2	4	Frankfort, III. / Lincoln-Way East
47 Hayden Schwartz	DL	6-4	245	Fr.	1/1	4	Jacksonville, Fla. / The Bolles School
52 Luther McCoy	DL	6-5	305	R-Fr.	2/2	4	Saint Johns, Fla. / Creekside
62 Jacob Schuster	DL	6-2	300	R-Fr.	2/2	4	Lacey, Wash. / Tumwater
80 Anthony Smith	DL	6-6	280	Fr.	1/1	4	Shippensburg, Pa. / Shippensburg
89 Nate Becker	DL	6-5	260	R-Fr.	2/2	4	Maple Grove, Minn. / Maple Grove
90 Darnell Jefferies	DL	6-2	295	Gr.	5/1	2	Covington, Ga. / Newton / Clemson
91 Deven Eastern	DL	6-6	290	R-Fr.	2/2	4	Shakopee, Minn. / Shakopee
92 Danny Striggow	DL	6-5	250	R-So.	3/3	3	Long Lake, Minn. / Orono
93 Kyler Baugh	DL	6-2	300	Sr.	4/1	2	Talihina, Okla. / Talihina / Houston Baptist
96 Logan Richter	DL	6-4	325	R-Jr.	4/4	3	Perham, Minn. / Perham
97 Jalen Logan-Redding	DL	6-4	275	R-So.	3/3	4	Columbia, Mo. / Rock Bridge
98 Trey Bixby	DL	6-4	250	Fr.	1/1	4	Eden Prairie, Minn. / Eden Prairie
99 Lorenza Surgers	DL	6-5	275	Gr.	5/1	2	Cary, N.C. / Panther Creek / Vanderbilt
13 Devon Williams	LB	6-1	220	R-Fr.	2/2	4	Dublin, Ohio / Dublin Coffman
14 Braelen Oliver	LB	6-0	230	R-Sr.	5/5	2	Douglasville, Ga. / Douglas County
15 Donald Willis	LB	6-2	215	R-Jr.	4/4	3	Garfield Heights, Ohio / Garfield Heights
19 Joey Gerlach	LB	6-3	205	Fr.	1/1	4	Woodbury, Minn. / Woodbury
29 Josh Aune	LB	6-2	235	R-Sr.	5/5	2	St. Paul, Minn. / Highland Park
32 Maverick Baranowski	LB	6-3	210	Fr.	1/1	4	Ponce Inlet, Fla. / Spruce Creek
34 Jack Tinnen	LB	6-4	205	Fr.	1/1	4	Brookfield, Wis. / Brookfield Central
35 Derik LeCaptain	LB	6-2	235	R-Jr.	4/4	3	Gardner, Wis. / Southern Door
41 Cade Larson	LB	6-1	205	Fr.	1/1	4	Harrisburg, S.D. / Harrisburg
43 Eli Mau	LB	6-2	225	R-Fr.	2/2	4	Victoria, Minn. / Chanhassen
44 Tyler Stolsky	LB	6-2	225	Fr.	1/1	4	Portage, Mich. / Portage Central
45 Cody Lindenberg	LB	6-3	235	R-So.	3/3	4	Anoka, Minn. / Anoka
46 Lucas Finnessy	LB	6-3	240	R-So.	3/3	3	Sussex, Wis. / Hamilton
55 Mariano Sori-Marin	LB	6-3	245	5th	5/5	1	Mokena, III. / Providence Catholic
0 Jalen Glaze	DB	6-0	185	R-So.	3/3	3	Tallahassee, Fla. / Lincoln
4 Terell Smith	DB	6-1	215	5th	5/5	1	Snellville, Ga. / South Gwinnett
5 Justin Walley	DB	5-11	185	So.	2/2	3	D'Iberville, Miss. / D'Iberville
6 Miles Fleming	DB	5-11	185	R-So.	3/3	4	Columbus, Ohio / Bishop Hartley
7 Beanie Bishop	DB	5-10	185	R-Jr.	5/1	2	Louisville, Ky. / Pleasure Ridge Park / Western Kentucky
11 Michael Dixon	DB	6-2	210	Jr.	3/3	3	Statesboro, Ga. / Statesboro
12 Darius Green	DB	6-1	190	R-Fr.	2/2	4	Covington, Ga. / Newton
16 Coleman Bryson	DB	6-2	200	Fr.	1/1	4	Waynesville, N.C. / Rabun Gap-Nacoochee School
18 Rhyland Kelly	DB	6-2	180	Fr.	1/1	4	Winnipeg, Manitoba, Canada / Clearwater Academy International
21 Steven Ortiz Jr.	DB	6-0	180	R-Fr.	2/2	4	Goodyear, Ariz. / Desert Edge
22 Ryan Stapp	DB	6-0	175	Jr.	4/1	2	College Station, Texas / College Station / Abilene Christian
23 Jordan Howden	DB	6-0	210	5th	5/5	1	San Diego, Calif. / Desert Pines (Nevada)
24 Tariq Watson	DB	5-10	170	Fr.	1/1	4	Gretna, La. / Helen Cox
25 Aidan Gousby	DB	6-0	180	FI. Fr.	1/1	4	Lehigh Acres, Fla. / Lehigh Senior
26 Victor Pless	DB			R-So.	3/3		Lenign Acres, Fia. / Lenign Senior Kennesaw, Ga. / Harrison
		5-10	175			4	
27 Tyler Nubin	DB	6-2 E 11	210	Sr.	4/4	2	Saint Charles, III. / St. Charles North
31 Jordan Greenhow	DB	5-11	185	R-Fr.	2/1	4	Glen Allen, Va. / Glen Allen
40. Jaarda Jawii	IZ.	1.0	207		0/4		
48 Jacob Lewis	K	6-2	207	Jr.	3/1	3	Delaware, Ohio / Olentangy Berlin / Ball State
95 Matthew Trickett	K	6-0	195	5th	5/2	1	Cleveland, Ohio / St. Ignatius / Kent State
99 Dragan Kesich	K	6-4	230	Jr.	3/3	3	Oak Creek, Wis. / Oak Creek
	-		4.0-		0/7		
36 Ryan Shamburger	P	6-2	187	Jr.	3/1	3	McKinney, Texas / Mckinney North / Navarro College
a	Р	6-5	220	Jr.	3/3	3	Perth, Western Australia
96 Mark Crawford							
				_		-	
96 Mark Crawford 37 Brady Weeks 49 Austin Sullivan	LS LS	6-0 6-3	215 235	Sr. R-Jr.	4/4 4/3	2	O'Fallon, Mo. / Fort Zumwalt West Slate Hill, N.Y. / Minisink Valley / Penn State

Minnesota vs. Iowa // Nov. 19, 2022

SINGLE-GAME CAREER HIGHS

OUARTERBACKS

#2 Tanner Morgan Pass completions: 25, at Iowa, 11/16/19 Pass attempts: 37, vs. Wisconsin, 11/30/19 Pass yards: 396, at Purdue, 9/28/19 Pass TDs: 4, 2x, MR: at Northwestern, 11/23/19 Had intercepted: 3, vs. Purdue, 10/1/22 Long pass: 86, at Illinois, 11/3/18 Rush attempts: 11, vs. Northwestern, 11/17/18 Rush yards: 35, at Nebraska, 10/20/18 (4 carries) Rush TDs: 2, vs. New Mexico State, 9/1/22 Long rush: 18, 2x, MR: at Northwestern, 10/30/21 Total offense attempts: 43 (36 p, 7 r), 2x, MR: at Iowa, 11/16/19 Total offense yards: 368 (-28 r/396 p), at Purdue, 9/28/19 All-purpose yards: 35 (rush), at Nebraska, 10/20/18 Punt attempts: 1, 2x, MR: at Wisconsin, 12/19/20 Destwords: 5, at Wisconsin, 12/19/20 Punt yards: 35, at Wisconsin, 12/19/20 (1 punt) Long punt: 35, at Wisconsin, 12/19/20

#8 Athan Kaliakmanis

Pass completions: 9, at Penn State, 10/22/22 Pass attempts: 22, at Penn State, 10/22/22 Pass yards: 175, at Penn State, 10/22/22 Pass TDs: 1, at Penn State, 10/22/22 Had intercepted: 2, at Illinois, 10/15/22 Long pass: 49, at Penn State, 10/22/22 Rush attempts: 7, at Penn State, 10/22/22 Rush attempts: /, at Penn State, 10/22/22 Rush yards: 45, at Penn State, 10/22/22 Rush TDs: 1, vs. Western Illinois, 9/10/22 Long rush: 16, 2x, MR: at Nebraska, 11/5/22 Total offense attempts: 29 (22 p, 7 r), at Penn State, 10/22/22 Total offense yards: 220 (175 p, 45 r), at Penn State, 10/22/22 All-purpose yards: 45 (rush), at Penn State, 10/22/22

#12 Cole Kramer

Pass completions: 3, vs. New Mexico State, 9/1/22 Pass attempts: 4, vs. Western Illinois, 9/10/22 Pass yards: 37, at Iowa, 11/13/21 Pass TDs: 1, 2x, MR: at Iowa, 11/13/21 Had intercepted: 1, at Iowa, 11/16/19 Long pass: 37, at Iowa, 11/13/21 Long pass: 37, at Iowa, 11/13/21 Rush attempts: 8, at Purdue, 10/2/21 Rush yards: 32, at Purdue, 10/2/21 (8 carries) Rush TDs: 1, 2x, MR: vs. Maryland, 10/23/21 Long rush: 19, vs. Bowling Green, 9/25/21 Total offense attempts: 8 (8 rush), at Purdue, 10/2/21 Total offense yards: 41 (4 r, 37 p), at Iowa, 11/13/21 All-purpose yards: 32 (rush), at Purdue, 10/2/21

RUNNING BACKS

#3 Trey Potts Total TDs: 3, at Colorado, 9/18/21 Rush attempts: 34, vs. Miami (OH), 9/11/21 Rush yards: 178, vs. Miami (OH), 9/11/21 (34 carries) Rush TDs: 3, at Colorado, 9/18/21 Long rush: 54, vs. Bowling Green, 9/25/21 Long rush: 54, vs. Bowling Green, 9/25/21 Receptions: 2, at Nebraska, 12/12/20 Receiving yards: 14, 2x, MR: vs. New Mexico State, 9/1/22 (1 reception) Long reception: 14, vs. New Mexico State, 9/1/22 Total offense attempts: 34 (rush), vs. Miami (OH), 9/11/21 Total offense yards: 178 (rush), vs. Miami (OH), 9/11/21 Kick returns: 1, 2x, MR: vs. Ohio State, 9/2/21 Kick returns: 25, vs. Michigan, 10/24/20 (1 return) Long kick return: 3, at Colorado, 9/18/21 Punt returns: 3, at Colorado, 9/18/21 Punt return yards: 29, at Colorado, 9/18/21 (3 returns) Long punt return: 27, vs. Bowling Green, 9/25/21 All-purpose yards: 178 (rush), vs. Miami (OH), 9/11/21

#21 Bryce Williams

#21 Bryce Williams Total TDs: 2, at Wisconsin, 11/24/18 Rush attempts: 33, vs. Miami (OH), 9/15/18 Rush yards: 141, vs. Miami (OH), 9/15/18 (33 carries) Rush TDs: 2, at Wisconsin, 11/24/18 Long rush: 56, vs. Nebraska, 10/16/21 Receiving yards: 35, vs. Miami (OH), 9/15/18 (1 reception) Long reception: 35, vs. Miami (OH), 9/15/18 Total offense attempts: 33 (rush), vs. Miami (OH), 9/15/18 Total offense yards: 141 (rush), vs. Miami (OH), 9/15/18 Kick returns: 2, at Purdue, 10/2/21 Kick return yards: 39, at Purdue, 10/2/21 (2 returns) Kick return yards: 39, at Purdue, 10/2/21 (2 returns) Long kick return: 22, at Purdue, 10/2/21 All-purpose yards: 176 (141 ru/35 rec), vs. Miami (OH), 9/15/18

#24 Mohamed Ibrahim

Total TDs: 4, 2x, MR: at Illinois, 11/7/20 Rush attempts: 41, at Maryland, 10/30/20 Rush yards: 224, 2x, MR: at Illinois, 11/7/20 Rush TDs: 4, 2x, MR: at Illinois, 11/7/20 Long rush: 74, vs. New Mexico State, 8/30/18 Receptions: 4, vs. Michigan, 10/24/20 Receiving yards: 31, at Illinois, 11/7/20 (2 receptions) Long reception: 22, at Illinois, 11/7/20 Total offense attempts: 41 (rush), at Maryland, 10/30/20 Total offense yards: 224 (rush), 2x, MR: at Illinois, 11/7/20 Kick returns: 1, 3x, MR: at Illinois, 11/7/20 Kick return yards: 27, at Illinois, 11/7/20 (1 return) Long kick return: 27, at Illinois, 11/7/20 All-purpose yards: 282 (224 ru/31 rec/27 kr), at Illinois, 11/7/20

#25 Preston Jelen

Total TDs: 1, vs. Western Illinois, 9/10/22 Rush attempts: 3, 2x, MR: vs. Colorado, 9/17/22 Rush yards: 32, vs. Western Illinois, 9/10/22 (2 carries) Rush TDs: 1, vs. Western Illinois, 9/10/22 Long rush, 30, vs. Western Illinois, 9/10/22 Total offense attempts: 3, 2x, MR: (3 rush), vs. Colorado, 9/17/22 Total offense yards: 32 (rush), vs. Western Illinois, 9/10/22 Punt returns: 1, vs. Michigan, 10/24/20 Punt return yards: 17, vs. Michigan, 10/24/20 (1 return) Long punt return: 17, vs. Michigan, 10/24/20 All-purpose yards: 22 (rush), vs. Maryland, 10/26/19 Tackles: 3, at Maryland, 10/30/20 Blocked kicks: 1, vs. Michigan, 10/24/20

#26 Zach Evans

Total TDs: 1, vs. Northwestern, 11/12/22 Rush attempts: 6, vs. Northwestern, 11/12/22 Rush yards: 29, vs. Northwestern, 11/12/22 Rush TDs: 1, vs. Northwestern, 11/12/22 Long rush: 12, vs. Northwestern, 11/12/22 Total offense attempts: 6 (rush), vs. Northwestern, 11/12/22 Total offense yards: 29 (rush), vs. Northwestern, 11/12/22 All-purpose yards: 29 (rush), vs. Northwestern, 11/12/22

#30 Jordan Nubin

Rush attempts: 5, vs. New Mexico State, 9/1/22 Rush yards: 16, vs. New Mexico State, 9/1/22 Long rush: 7, vs. New Mexico State, 9/1/22 Long rush: 7, vs. New Mexico State, 9/1/22 Total offense attempts: 5 (rush), vs. New Mexico State, 9/1/22 Total offense yards: 16 (rush), vs. New Mexico State, 9/1/22 All-purpose yards: 16 (rush), vs. New Mexico State, 9/1/22

#33 Max Grand

Rush attempts: 3, 2x, MR: vs. Western Illinois, 9/10/22 Rush yards: 10, vs. New Mexico State, 9/1/22 Long rush: 4, vs. New Mexico State, 9/1/22 Total offense attempts: 3, 2x, MR: (3 rush), vs. Western Illinois, 9/10/22 Total offense yards: 10 (rush), vs. New Mexico State, 9/1/22 All-purpose yards: 10 (rush), vs. New Mexico State, 9/1/22

WIDE RECEIVERS

#0 Lemeke Brockington Receptions: 1, 5x, MR: at Penn State, 10/22/22 Receiving yards: 36, vs. Western Illinois, 9/10/22 (1 reception) Long reception: 36, vs. Western Illinois, 9/10/22 All-purpose yards: 36 (rec), vs. Western Illinois, 9/10/22

#5 Dylan Wright

Total TDs: 1, 3x, MR: vs. Colorado, 9/17/22 Receptions: 5, vs. Ohio State, 9/2/21 Receiving yards: 73, vs. Miami (OH), 9/11/21 (3 receptions) Receiving TDs: 1, 3x, MR: vs. Colorado, 9/17/22 Long reception: 39, at Colorado, 9/18/21 All-purpose yards: 73 (rec), vs. Miami (OH), 9/11/21

#7 Chris Autman-Bell

Total TDs: 2, at Indiana, 11/20/21 Receiving TDs: 2, at Indiana, 11/20/21 Receiving yards: 129, vs. Purdue, 11/20/20 (5 receptions) Receiving TDs: 2, at Indiana, 11/20/21 Long reception: 70, at Purdue, Sep 28, 2019 Kick returns: 1, at Wisconsin, 12/19/20 Kick return yards: 12, at Wisconsin, 12/19/20 (1 return) Long kick return: 12, at Wisconsin, 12/19/20 All-purpose yards: 129 (rec), vs. Purdue, 11/20/20

#9 Daniel Jackson

Total TDs: 2, at Michigan State, 9/24/22 Receptions: 6, 2x, MR: vs. Rutgers, 10/29/22 Receiving yards: 110, vs. Purdue, 10/1/22 (6 receptions) Receiving TDs: 2, at Michigan State, 9/24/22 Long reception: 66, vs. Purdue, 10/1/22 All-purpose yards: 110 (rec) vs. Purdue, 10/1/22

#13 Kristen Hoskins

Receptions: 1, at Nebraska, 11/5/22 Receiving yards: -3, at Nebraska, 11/5/22 (1 reception1) Long reception: -3, at Nebraska, 11/5/22 All-purpose yards: -3 (rec) at Nebraska, 11/5/22

#18 Clay Geary Total TDs: 1, vs. Colorado, 9/17/22 Receptions: 4, at Nebraska, 12/12/20 Receiving yards: 65, vs. Western Illinois, 9/10/22 (3 receptions) Receiving TDs: 1, vs. Colorado, 9/17/22 Long reception: 26, vs. Western Illinois, 9/10/22 All-purpose yards: 65 (rec), vs. Western Illinois, 9/10/22 Tackles: 1, vs. Maryland, 10/26/19

#22 Michael Brown-Stephens

Total TDs: 1, 2x, MR: vs. Nebraska, 10/16/21 Receptions: 6, at Michigan State, 9/24/22 Receiving yards: 105, at Purdue, 10/2/21 (2 receptions) Receiving TDs: 1, 2x, MR: vs. Nebraska, 10/16/21 Receiving TDS: 1, 22, WR. VS. Nebraska, Torto/2 Long reception: 54, at Purdue, 10/2/21 Rush attempts: 1, vs. Rutgers, 10/29/22 Rush yards: 3, vs. Rutgers, 10/29/22 Long rush: 3, vs. Rutgers, 10/29/22 All-purpose yards: 105 (rec), at Purdue, 10/2/21

#81 Quentin Redding Kick returns: 5, at Illinois, 10/15/22 Kick return yards: 151, at Illinois, 10/15/22 (5 returns) Long kick return: 92, at Illinois, 10/15/22 Punt returns: 3, 2x, MR: at Nebraska, 11/5/22 Punt return yards: 28, at Nebraska, 11/5/22 (3 returns) Long punt return: 20, vs. Purdue, 10/1/22 All-purpose yards: 151 (kr), at Illinois, 10/15/22

TIGHT ENDS

#86 Jameson Geers Receptions: 2, vs. New Mexico State, 9/1/22 Receiving yards: 12, vs. New Mexico State, 9/1/22 (2 receptions) Long reception: 8, vs. New Mexico State, 9/1/22 All-purpose yards: 12 (rec), vs. New Mexico State, 9/1/22

#87 Nick Kallerup

Total TDs: 1, at Michigan State, 9/24/22 Receptions: 1, 2x, MR: at Michigan State, 9/24/22 Receiving yards: 16, vs. New Mexico State, 9/1/22 (1 reception) Receiving TDs: 1, at Michigan State, 9/24/22 Long reception: 16, vs. New Mexico State, 9/1/22 All-purpose yards: 16 (rec), vs. New Mexico State, 9/1/22

#88 Brevyn Spann-Ford Total TDs: 1, 5x, MR: at Penn State, 10/22/22 Receptions: 5, at Penn State, 10/22/22 Receiving yards: 68, at Penn State, 10/22/22 (5 receptions) Receiving TDs: 1, 5x, MR: at Penn State, 10/22/22 Long reception: 48, at Indiana, 11/20/21 All-purpose yards: 68 (rec), at Penn State, 10/22/22

DEFENSIVE LINE

#1 Trill Carter Tackles: 5, at Nebraska, 12/12/20 Tackles for loss: 2.0, 2x, MR: at lowa, 11/13/21 Sacks: 1.0, 3x, MR: vs. Purdue, 10/1/22 Interceptions: 1, at Maryland, 10/30/20 Long interception return: 24, at Maryland, 10/30/20 Pass breakups: 1, 2x, MR: at Purdue, 10/2/21

#2 Gage Keys Tackles: 3, vs. Purdue, 10/1/22

#3 Austin Booker

Tackles: 1, 2x, MR: vs. Northwestern, 11/12/22 Tackles for loss: 1.0, vs. Colorado, 9/17/22

Minnesota vs. Iowa // Nov. 19, 2022

SINGLE-GAME CAREER HIGHS

#8 Thomas Rush

Tackles: 4, 2x, MR: at Michigan State, 9/24/22 Tackles for loss: 2.0, at Colorado, 9/18/21 Sacks: 2.0, at Colorado, 9/18/21 Fumbles forced: 1, at Michigan State, 9/24/22 Fumbles recovered: 1, at Nebraska, 12/12/20 Pass breakups: 1, 5x, MR: vs. Northwestern, 11/12/22

#17 Jah Joyner Tackles: 3, at Illinois, 10/15/22 Tackles for loss: 1.0, 2x, MR: at Illinois, 10/15/22 Sacks: 1.0, vs. West Virginia, 12/28/21 Fumbles recovered: 1, vs. Rutgers, 10/29/22 Pass breakups: 1, vs. Colorado, 9/17/22

#62 Jacob Schuster Tackles: 1, vs. New Mexico State, 9/1/22

#80 Anthony Smith Tackles: 1, vs. New Mexico State, 9/1/22

#90 Darnell Jefferies*

Tackles: 4, vs. The Citadel, 9/19/20 Tackles for loss: 0.5, 2x, MR: vs. Wake Forest, 11/16/19 Sacks: 0.5, vs. Wake Forest, 11/16/19 *All career highs recorded while playing at Clemson

#91 Deven Eastern

Tackles: 2, vs. Western Illinois, 9/10/22 Tackles for loss: 1.0, vs. Western Illinois, 9/10/22 Pass breakups: 1, vs. Northwestern, 11/12/22

#92 Danny Striggow

Tackles: 5, at Illinois, 10/15/22 Tackles for loss: 1.0, 5x, MR: at Illinois, 10/15/22 Sacks: 1.0, 3x, MR: vs. Purdue, 10/1/22 Interceptions: 1, at Michigan State, 9/24/22 Long interception return: 7, at Michigan State, 9/24/22 Pass breakups: 1, at Penn State, 10/22/22

#93 Kyler Baugh* Tackles: 9, vs. Northern Colorado, 9/11/21 Tackles for loss: 2.0, at Sam Houston State, 11/23/19 Sacks: 1.0, 4x, MR: at Incarnate Word, 10/30/21 Fumbles forced: 1, at Prairie View A&M, 9/18/21 Fumbles recovered: 1, vs. Northwestern State, 10/9/21 Pass breakups: 2, at Abilene Christian, 10/12/19 *All career highs recorded while playing at Houston Baptist

#96 Logan Richter

Tackles: 1, 4x, MR: at Penn State, 10/22/22

#97 Jalen Logan-Redding Tackles: 4, at Penn State, 10/22/22 Tackles for loss: 1.0, 3x, MR: vs. Rutgers, 10/29/22 Sacks: 1.0, vs. Western Illinois, 9/10/22 Fumbles recovered: 1, 2x, MR: vs. Purdue, 10/1/22 Pass breakups: 1, vs. Bowling Green, 9/25/21

#99 Lorenza Surgers

Tackles: 4, at Florida, 10/9/21* Tackles for Loss: 1.5, vs. UConn, 10/2/21* Sacks: 1.0, 2x, MR: vs. Colorado, 9/17/22 Pass breakups: 1, 2x, MR: at Florida, 10/9/21* *Recorded while playing at Vanderbilt

LINEBACKERS

#13 Devon Williams Tackles: 1, 2x, MR: vs. Colorado, 9/17/22

#14 Braelen Oliver

Tackles: 10, at Illinois, 10/15/22 Tackles for loss: 1.0, 4x, MR: at Illinois, 10/15/22 Sacks: 1.0, 3x, MR: at Iowa, 11/16/19 Fumbles forced: 1, vs. Bowling Green, 9/25/21 Fumbles recovered: 1, vs. Georgia Southern, 9/14/19 Pass breakups: 1, 3x, MR: vs. Colorado, 9/17/22

#15 Donald Willis

Tackles: 4, vs. Purdue, 11/20/20 Tackles for loss: 1.0, vs. Wisconsin, 11/27/21 Pass breakups: 1, 2x, MR: vs. West Virginia, 12/28/21

#29 Josh Aune Tackles: 4, vs. Purdue, 11/20/20

Tackles for loss: 1.0, vs. New Mexico State, 9/1/22 Interceptions: 1, vs. Purdue, 11/20/20 Long interception return: 5, vs. Purdue, 11/20/20

#35 Derik LeCaptain

Total TDs: 1, at Northwestern, 10/30/21 Tackles: 3, 2x, MR: vs. Colorado, 9/17/22 Pass breakups: 1, vs. Colorado, 9/17/22 Pass breakups: 1, vs. Colorado, 9/17/22 Rush yards: 31, at Northwestern, 10/30/21 Rush yards: 31, at Northwestern, 10/30/21 (3 carries) Rush TDs: 1, at Northwestern, 10/30/21 Long rush: 24, at Northwestern, 10/30/21 Receiving yards: 11, vs. West Virginia, 12/28/21 Receiving yards: 11, vs. West Virginia, 12/28/21 Total offense attempts: 3 (rush), at Northwestern, 10/30/21 Total offense yards: 31 (rush), at Northwestern, 10/30/21 Total offense yards: 31 (rush), at Northwestern, 10/30/21 Kick returns: 1, 2x, MR: at Illinois, 10/15/22 Kick return yards: 17, at Illinois, 10/15/22 Long kick return: 17, at Illinois, 10/15/22 All-purpose yards: 31 (rush), at Northwestern, 10/30/21

#45 Cody Lindenberg

Tackles: 8, at Nebraska, 11/5/22 Tackles for loss: 1.0, 4x, MR: at Nebraska, 11/5/22 Sacks: 1.0, at Nebraska, 11/5/22 Pass breakups: 1, 2x, MR: vs. Purdue, 10/1/22

#46 Lucas Finnessy Tackles: 2, vs. Northwestern, 11/12/22 Tackles for loss: 1.0, at Nebraska, 11/5/22 Sacks: 1.0, at Nebraska, 11/5/22

#55 Mariano Sori-Marin

Tackles: 18, at Nebraska, 12/12/20 Tackles for loss: 2.0, at Colorado, 9/18/21 Sacks: 1.0, at Nebraska, 11/5/22 Fumbles forced: 1, 3x, MR: vs. Illinois, 11/6/21 Interceptions: 1, vs. Bowling Green, 9/25/21 Long interception return: 10, vs. Bowling Green, 9/25/21 Pass breakups: 2, vs. Michigan, 10/24/20

DEFENSIVE BACKS #0 Jalen Glaze

Tackles: 2, vs. Northwestern, 11/12/22

#4 Terell Smith

Tackles: 8, 2x, MR: vs. Fresno State, 9/8/18 Tackles for loss: 1.5, vs. Northwestern, 11/12/22 Sacks: 1.0, vs. Colorado, 9/17/22 Fumbles forced: 1, vs. Colorado, 9/17/22 Fumbles recovered: 1, vs. Bowling Green, 9/25/21 Interceptions: 1, 4x, MR: at Nebraska, 11/5/22 Long interception return: 23, vs. Ohio State, 9/2/21 Pass breakups: 3, vs. New Mexico State, 8/30/18

#5 Justin Walley Total TDs: 1, at Northwestern, 10/30/21 Tackles: 6, vs. Purdue, 10/1/22 Fumbles forced: 1, at Iowa, 11/13/21 Fumbles recovered: 1, 3x, MR: at Michigan State, 9/24/22 Long Fumble Return: 25, at Northwestern, 10/30/21 Fumble return TD: 1, at Northwestern, 10/30/21 Interceptions: 1, 3x, MR: at Penn State, 10/22/22 Long INT return: 37, at Penn State, 10/22/22 Pass breakups: 2, 2x, MR: at Iowa, 11/13/21

#7 Beanie Bishop*

Total TDs: 1, vs. Middle Tennessee State, 11/6/21* Tackles: 7, 2x, MR: vs. Florida Atlantic, 11/20/21* Tackles. 7, 24, Wirk. VS. Florida Atlantic, 11/20/21 Tackles for loss: 3.0, vs. Florida Atlantic, 11/20/21* Sacks: 1.0, vs. Northwestern, 11/12/22 Fumbles forced: 1, at Rice, 11/13/21* Interceptions: 2, vs. Middle Tennessee State, 11/6/21* Pass breakups: 2, vs. Appalachian State, 12/18/21* Receptions: 1, at Louisiana Tech, 11/24/18* Receiving yards: -2, at Louisiana Tech, 11/24/18 (1 reception)* Long reception: -2, at Louisiana Tech, 11/24/18* Kick returns: 6, vs. UTSA, 10/9/21* Kick return yards: 144, vs. UTSA, 10/9/21 (6 returns)* Long kick return: 48, vs. UTSA, 12/3/21* All-purpose yards: 144 (kr), vs. UTSA, 10/9/21* *Recorded while playing at Western Kentucky

#11 Michael Dixon Tackles: 7, vs. Miami (OH), 9/11/21 Tackles for loss: 1.0, at Illinois, 10/15/22 Interceptions: 1, vs. West Virginia, 12/28/21 Pass breakups: 2, vs. Colorado, 9/17/22

#12 Darius Green Tackles: 2, vs. Colorado, 9/17/22

#16 Coleman Bryson Tackles: 1, 2x, MR: vs. Colorado, 9/17/22

#22 Ryan Stapp Total TDs: 1, 2x, MR: at Lamar, 9/25/21* Tackles: 11, vs. Stephen F. Austin, 10/19/19* Tackles for loss: 2.0, at Louisiana Christian, 9/11/21* Fackes for loss: 2.0, at Eustralia Chinstan, 9/17/21 Sacks: 1.0, at Michigan State, 9/24/22 Fumbles forced: 1, 2x, MR: at Eastern Kentucky, 10/9/21* Fumbles recovered: 1, at Jacksonville State, 11/6/21* Interceptions: 1, 5x, MR: vs. Northwestern, 11/12/22 Long interception return: 53, at Lamar, 10/5/19* Pass breakups: 3, 2x, MR: at Jacksonville State, 11/6/21* Kick returns: 5, at Nicholls State, 10/26/19* Kick return yards: 130, at Nicholls State, 10/26/19 (5 returns)* Long kick return: 52, at Nicholls State, 10/26/19 Punt returns: 1, at Eastern Kentucky, 10/9/21* Punt return yards: -6, at Eastern Kentucky, 10/9/21 (1 return)* Long punt return: -6, at Eastern Kentucky, 10/9/21 All-purpose yards: 139 (kr), at Nicholls State, 10/26/19* *Recorded while playing at Abilene Christian

#23 Jordan Howden

Tackles: 12, vs. South Dakota State, 8/29/19 Tackles for loss: 1.0, 3x, MR: at Penn State, 10/22/22 Interceptions: 1, 4x, MR: vs. Purdue, 10/1/22 Pass breakups: 3, vs. Indiana, 10/26/18

#24 Tarig Watson

Tackles: 2, vs. Western Illinois, 9/10/22

#27 Tyler Nubin

Tackles: 13, at Illinois, 10/15/22 Tackles for loss: 2.0, at Illinois, 10/15/22 Sacks: 1.0, vs. West Virginia, 12/28/21 Fumbles forced: 1, 2x, MR: vs. Purdue, 10/1/22 Interceptions: 2, vs. Rutgers, 10/29/22 Long interception return: 32, vs. Rutgers, 10/29/22 Pass breakups: 1, 6x, MR: at Nebraska, 11/5/22

SPECIAL TEAMS

#37 Brady Weeks Tackles: 1, 3x, MR: at Illinois, 10/15/22

#48 Jacob Lewis*

Points scored: 7 (1 FG/4 PAT), vs. Buffalo, 12/18/20 Kick PATs: 4, 2x, MR: vs. San Jose State, 12/31/20 Field goals made: 2, 4x, MR: vs. Georgia State, 12/25/21 Field goal attempts: 3, vs. Georgia State, 12/25/21 Long field goal made: 51, vs. Eastern Michigan, 11/11/20 Kickoffs: 8, at Central Michigan, 12/5/20 Kickoff Touchbacks: 5, at Miami (OH), 11/4/20 (6 kickoffs) Tackles: 1, vs. Miami (OH), 10/23/21 *All career highs recorded while playing at Ball State

#95 Matthew Trickett Points scored: 19 (5 FG/4 PAT), vs. Utah State, 12/20/19* Kick PATs: 9, vs. Akron, 11/17/20* Field goals made: 5, vs. Utah State, 12/20/19* Field goal attempts: 5, vs. Utah State, 12/20/19* Long field goal made: 50, vs. Miami (OH), 9/11/21 Kilstfer 12 2: MD et Deuting Come 12/10/02* Kickoffs: 11, 2x, MR: at Bowling Green, 11/10/20* Kickoff Touchbacks: 7, vs. Bowling Green, 9/21/19 (11 kickoffs)* Punt attempts: 11, at Penn State, 9/15/18* Punt yards: 405, at Penn State, 9/15/18 (11 punts)* Longest punt: 52, vs. Eastern Michigan, 11/23/18* *recorded while playing at Kent State

#96 Mark Crawford

Punt attempts: 6, 4x, MR: at Nebraska, 11/5/22 Punt yards: 308, at Purdue, 10/2/21 (6 punts) Longest punt: 60, 2x, MR: at Purdue, 10/2/21

#99 Dragan Kesich

Field goal attempts: 1, at Iowa, 11/13/21 Kickoffs: 10, vs. Western Illinois, 9/10/22 Kickoff Touchbacks: 8, vs. Western Illinois, 9/10/22 (10 kickoffs)

MINNESOTA LONGEST PLAYS

Pass:	66	Daniel Jackson from Tanner Morgan vs. Purdue (10/1/22)
Rush:	44	Mohamed Ibrahim at Illinois (10/15/22)
Field Goal:	49	Matthew Trickett at Nebraska (11/5/22)
Punt:	53	Mark Crawford at Penn State (10/22/22)
Kick Return:	92	Quentin Redding at Illinois (10/15/22)
Punt Return:	20	Quentin Redding vs. Purdue (10/1/22)
INT Return:	37	Justin Walley at Penn State (10/22/22)
Fumble Return:	5	Justin Walley at Michigan State (9/24/22)

LONGEST PASSES

Western Illinois Nebraska Nebraska

Michigan State New Mexico State Purdue

Michigan State

Michigan State

Western Illinois

Western Illinois

New Mexico State

Colorado

Colorado

Yards	Qtr.	Players
66	2u. 1	Daniel Jackson from Tanner Morgan
54	2	Chris Autman-Bell from Tanner Morgan
49	4	Michael Brown-Stephens from Athan Kaliakmanis
45	3	Daniel Jackson from Athan Kaliakmanis
45*	3	Brevyn Spann-Ford from Tanner Morgan
45 39*	2	Chris Autman-Bell from Tanner Morgan
38	3	Dylan Wright from Athan Kaliakmanis
36	2	Lemeke Brockington from Tanner Morgan
35	1	Michael Brown-Stephens from Tanner Morgan
33	2	Lemeke Brockington from Athan Kaliakmanis
28	4	Brevyn Spann-Ford from Athan Kaliakmanis
28	4	Michael Brown-Stephens from Tanner Morgan
28	2	Brevyn Spann-Ford from Tanner Morgan
26	2	Dylan Wright from Tanner Morgan
26	3	Clay Geary from Athan Kaliakmanis
26	1	Michael Brown-Stephens from Tanner Morgan
23*	1	Daniel Jackson from Tanner Morgan
21	2	Brevyn Spann-Ford from Tanner Morgan
21	2	Daniel Jackson from Tanner Morgan
21	3	Clay Geary from Athan Kaliakmanis
20	3	Brevyn Spann-Ford from Tanner Morgan
20	3	Dylan Wright from Athan Kaliakmanis
20	2	Brevyn Spann-Ford from Tanner Morgan
19	3	Daniel Jackson from Athan Kaliakmanis
19	3	Bryce Williams from Athan Kaliakmanis
19	3	Brevyn Spann-Ford from Athan Kaliakmanis
19	2	Michael Brown-Stephens from Tanner Morgan
19	2	Lemeke Brockington from Tanner Morgan
19	3	Chris Autman-Bell from Tanner Morgan
18	2	Daniel Jackson from Tanner Morgan
18	1	Brevyn Spann-Ford from Tanner Morgan
18	3	Daniel Jackson from Tanner Morgan
18	4	Clay Geary from Cole Kramer
18	1	Michael Brown-Stephens from Tanner Morgan
18	3	Michael Brown-Stephens from Tanner Morgan
17	2	Mohamed Ibrahim from Tanner Morgan
17	2	Chris Autman-Bell from Tanner Morgan
17	1	Chris Autman-Bell from Tanner Morgan
16	3	Dylan Wright from Athan Kaliakmanis
16	3	Daniel Jackson from Athan Kaliakmanis
16	1	Brevyn Spann-Ford from Tanner Morgan
16	2	Nick Kallerup from Tanner Morgan
15	4	Michael Brown-Stephens from Tanner Morgan
15	3	Daniel Jackson from Tanner Morgan
15	1	Dylan Wright from Tanner Morgan
15	1	Dylan Wright from Tanner Morgan
15	1	Chris Autman-Bell from Tanner Morgan
15	2	Chris Autman-Bell from Tanner Morgan
15	1	Chris Autman-Bell from Tanner Morgan
15	1	Chris Autman-Bell from Tanner Morgan

OPENING DRIVES - OFFENSE

		1st Half			2nd Half	
Game	Plays-Yds	TOP	Result	Plays-Yds	TOP	Result
NMSU	7-74	4:32	TD	13-77	8:29	TD
WIU	2-20	0:41	Fumble	6-69	3:15	TD
CU	9-75	5:28	TD	10-60	6:29	TD
MSU	10-75	5:10	TD	12-90	6:53	TD
PUR	3-0	1:35	Punt	8-52	4:34	TD
ILL	7-43	3:39	INT	1-4	0:13	TD
PSU	3-(-4)	2:17	Punt	5-20	1:51	Punt
RU	19-99	10:27	TD	9-24	5:09	Punt
NEB	3-(-9)	1:51	Punt	10-46	4:30	FG
NU IOWA WIS	3-0	1:26	Punt	4-2	2:31	FG

Opponent Illinois Rutgers Colorado Colorado Western Illinois Rutgers Western Illinois Colorado

Western Illinois Northwestern

Michigan State

Illinois

Illinois Colorado

Colorado

Minnesota

Nebraska

Penn State

Western Illinois

Michigan State

Michigan State

Western Illinois

Western Illinois New Mexico State

New Mexico State

New Mexico State

Colorado

Rutgers

Colorado

Opponent Illinois

Penn State

Rutgers

Nebraska

Western Illinois

New Mexico State

Purdue

Purdue

Illinois

Illinois

Illinois

Illinois

Penn State

Nebraska

RETURNS

Northwestern

LONGEST RUSHES

0/1/22)	Yards	Qtr.	Player
	44	2	Mohamed Ibrahim
	40	4	Trey Potts
	34	1	Mohamed Ibrahim
	32	2	Mohamed Ibrahim
	30*	4	Preston Jelen
	28*	4	Mohamed Ibrahim
	23	3	Mohamed Ibrahim
	22*	4	Bryce Williams
	22	4	Bryce Williams
	21	3	Mohamed Ibrahim
Opponent	21	3	Mohamed Ibrahim
Purdue	21	1	Mohamed Ibrahim
Western Illinois	19	1	Mohamed Ibrahim
Penn State	19	1	Mohamed Ibrahim
Nebraska	19	2	Mohamed Ibrahim
Western Illinois		2	Mohamed Ibrahim
	17	2	
Colorado	16		Trey Potts
Nebraska	16	3	Athan Kaliakmanis
Western Illinois	16	2	Athan Kaliakmanis
Western Illinois	16	3	Bryce Williams
Penn State	16	3	Mohamed Ibrahim
Penn State	16	2	Trey Potts
Purdue	16	1	Mohamed Ibrahim
Purdue	15	1	Tanner Morgan
Michigan State	15	4	Trey Potts
Western Illinois	15	1	Tanner Morgan
New Mexico State	15	3	Mohamed Ibrahim
Michigan State	15	2	Trey Potts
Rutgers	15*	1	Trey Potts
Purdue	15	1	Mohamed Ibrahim
Western Illinois			
Purdue			LONGES1
Western Illinois			
New Mexico State	Yards	Otr.	Player (Play Type)
Northwestern	92	3	Quentin Redding (KR)
Penn State	37	1	Justin Walley (INT)
Penn State	32	4	Tyler Nubin (INT)
Michigan State	25	1	Quentin Redding (KR)
Michigan State	25	4	Quentin Redding (KR)
New Mexico State	23	1	Quentin Redding (KR)
Rutgers	23	3	Quentin Redding (KR)
Michigan State	22	3	Quentin Redding (RR)
Colorado	20 18	3 1	0.1
00101440	10		Quentin Redding (KR)
Western Illinois	17	4	Derik LeCaptian (KR)
Western Illinois	17	2	Quentin Redding (KR)
New Mexico State	17	2	Quentin Redding (KR)
Michigan State	16	3	Quentin Redding (KR)
Western Illinois	16	1	Quentin Redding (KR)
Western Illinois			
Nebraska	* play r	esulted	d in a touchdown

OPPONENT LONGEST PLAYS

Deere	40	Malily Washington from Dung Ullinghi, Northwaston (11/12/22)
Pass:	49	Malik Washington from Ryan Hilinski, Northwestern (11/12/22)
Rush:	68	Devin Mockobee, Purdue (10/1/22)
Field Goal:	47	Mason Laramie, Western Illinois (9/10/22)
Punt:	77	Adam Korsak, Rutgers (10/29/22)
Kick Return:	35	Jay Parker, Western Illinois (9/10/22)
Punt Return:	11	Charlie Jones, Purdue (10/1/22)
INT Return:	42	Cam Allen, Purdue (10/1/22)
Fumble Return:	0	3x, MR: A.J. Hampton, Jr., Northwestern (11/12/22)

OPENING DRIVES - DEFENSE

		1st Half			2nd Half	
Game	Plays-Yds	TOP	Result	Plays-Yds	TOP	Result
NMSU	3-5	0:47	Punt	3-(-6)	1:24	Punt
WIU	4-5	1:08	TO on Downs	3-4	1:00	Punt
CU	1-(-14)	0:00	Fumble	11-35	4:39	TO on Downs
MSU	3-7	1:52	Punt	12-70	4:41	Fumble
PUR	10-68	4:26	TD	3-(-4)	2:16	Punt
ILL	9-75	4:04	TD	7-75	2:49	TD
PSU	3-4	2:11	Punt	4-64	1:06	TD
RU	9-39	5:13	Punt	6-23	2:19	Punt
NEB	9-75	4:14	TD	3-4	1:13	Punt
NU	3-5	1:39	Punt	2-0	0:13	INT
IOWA						
WIS						

MINNESOTA SCORING DRIVES

		Time of		Time
Opponent	Plays-Yds	Possession	Qtr.	Remaining
New Mexico State	7-74	4:23	1	9:50
New Mexico State	13-64	6:53	2	14:57
New Mexico State	11-66	5:22	2	8:26
New Mexico State	12-70	5:25	2	0:19
New Mexico State	13-77	8:23	3	6:31
New Mexico State	9-59	5:00	3	0:07
Western Illinois	12-60	6:32	1	6:39
Western Illinois	4-65	1:27	1	3:48
Western Illinois	12-75	5:57	2	10:05
Western Illinois	7-96	3:30	2	5:01
Western Illinois	6-53	2:02	2	1:02
Western Illinois	6-69	3:15	3	10:45
Western Illinois	3-63	1:30	3	9:07
Western Illinois	6-67	3:18	3	1:28
Western Illinois	11-43	4:21	4	10:24
Western Illinois	5-78	3:01	4	6:23
Colorado	9-75	5:28	1	9:32
Colorado	2-11	0:42	1	8:44
Colorado	8-57	5:00	2	9:08
Colorado	8-91	3:08	2	1:37
Colorado	8-53	0:57	2	0:08
Colorado	10-60	6:29	3	3:46
Colorado	5-67	2:30	4	14:14
Michigan State	10-75	5:10	1	9:50
Michigan State	9-77	5:01	1	2:57
Michigan State	12-66	6:15	2	10:14
Michigan State	12-00	6:53	3	3:26
Michigan State	6-28	3:44	4	14:08
Michigan State	15-76	@10:37	4	1:48
5	6-24	2:35	4	
Purdue				10:22
Purdue	8-52	4:34	3	8:06
Illinois	8-80	4:32	2	8:30
Illinois	1-4	0:13	3	14:34
Penn State	4-(-3)	2:35	1	1:57
Penn State	9-90	1:25	2	0:32
Penn State	14-68	7:18	4	8:03
Rutgers	*^19-99	10:27	2	14:20
Rutgers	13-86	7:03	2	5:14
Rutgers	2-33	0:49	4	10:19
Rutgers	10-51	4:49	4	2:06
Rutgers	1-3	0:02	4	1:20
Nebraska	10-46	4:30	3	10:30
Nebraska	6-86	3:01	3	3:20
Nebraska	9-47	3:22	4	14:02
Nebraska	7-33	3:48	4	9:22
Northwestern	9-82	4:35	1	3:04
Northwestern	11-60	5:26	2	7:57
Northwestern	4-2	2:31	2	2:31
	. –		3 4	
Northwestern	12-59	7:11		14:57
Northwestern	12-61	7:59	4	4:24

OPPONENT SCORING DRIVES

		Time of		Time	
Opponent	Plays-Yds	Possession	Qtr.	Remaining	
Western Illinois	8-46	2:32	1	1:10	
Western Illinois	5-75	1:57	4	4:26	
Colorado	10-75	5:19	4	8:55	
Michigan State	8-75	1:31	4	0:17	
Purdue	10-68	4:26	1	8:59	
Purdue	4-4	1:29	1	2:07	
Purdue	12-70	5:07	4	4:57	
Purdue	2-70	0:45	4	3:13	
Illinois	9-75	4:04	1	10:56	
Illinois	15-74	5:36	2	13:06	
Illinois	^19-72	@8:05	2	0:20	
Illinois	7-75	2:49	3	11:45	
Illinois	15-75	6:54	4	13:02	
Penn State	9-51	3:02	2	13:55	
Penn State	7-76	2:55	2	9:05	
Penn State	*8-86	3:05	2	4:01	
Penn State	4-64	1:06	3	11:59	
Penn State	7-55	2:37	3	6:33	
Penn State	11-67	4:39	3	0:27	
Penn State	3-40	1:27	4	6:35	
Nebraska	9-75	4:14	1	10:46	
Nebraska	11-50	4:31	1	4:18	
Nebraska	12-67	4:33	4	4:48	
Northwestern	6-76	0:41	2	1:27	
^ Longest drive by plays * Longest drive by yards @ Longest Drive by Time					

Scoring Play

iiy	
	Mohamed Ibrahim 4-yard rush (Matthew Trickett kick good)
	Mohamed Ibrahim 1-yard rush (Matthew Trickett kick good)
	Matthew Trickett 26-yard field goal
	Tanner Morgan 1-yard rush (Matthew Trickett kick good)
	Tanner Morgan 1-yard rush (Matthew Trickett kick good)
	Trey Potts 1-yard rush (Matthew Trickett kick good)
	Mohamed Ibrahim 1-yard rush (Matthew Trickett kick good)
	Trey Potts 15-yard rush (Matthew Trickett kick good)
	Tanner Morgan 1-yard rush (Matthew Trickett kick good)
	Trey Potts 2-yard rush (Matthew Trickett kick good)
	Matthew Trickett 34-yard field goal
	Matthew Trickett 94-yard ried goal Mohamed Ibrahim 1-yard rush (Matthew Trickett kick good)
	Brevyn Spann-Ford 45-yard pass from Tanner Morgan (Matthew Trickett kick good)
	Athan Kaliakmanis 1-yard rush (Matthew Trickett kick good)
	Matthew Trickett 46-yard field goal
	Preston Jelen 30-yard rush (Matthew Trickett kick good)
	Mohamed Ibrahim 5-yard rush (Matthew Trickett kick good)
	Mohamed Ibrahim 2-yard rush (Matthew Trickett kick good)
	Mohamed Ibrahim 18-yard rush (Matthew Trickett kick good)
	Chris Autman-Bell 39-yard pass from Tanner Morgan (Matthew Trickett kick good)
	Dylan Wright 16-yard pass from Tanner Morgan (Matthew Trickett kick good)
	Clay Geary 8-yard pass from Tanner Morgan (Matthew Trickett kick good)
	Bryce Williams 22-yard rush (Matthew Trickett kick good)
	Mohamed Ibrahim 2-yard rush (Matthew Trickett kick good)
	Daniel Jackson 23-yard pass from Tanner Morgan (Matthew Trickett kick good)
	Matthew Trickett 26-yard field goal
	Nick Kallerup 6-yard pass from Tanner Morgan (Matthew Trickett kick good)
	Daniel Jackson 4-yard pass from Tanner Morgan (Matthew Trickett kick good)
	Matthew Trickett 22-yard field goal
	Matthew Trickett 45-yard field goal
	Bryce Williams 1-yard rush (Matthew Trickett kick good)
	Tanner Morgan 9-yard rush (Matthew Trickett kick good)
	Mohamed Ibrahim 4-yard rush (Matthew Trickett kick good)
	Matthew Trickett 35-yard field goal
	Mohamed Ibrahim 3-yard rush (Matthew Trickett kick good)
	Brevyn Spann-Ford 2-yard pass from Athan Kaliakmanis (Matthew Trickett kick good)
	Mohamed Ibrahim 2-yard rush (Matthew Trickett kick good)
	Mohamed Ibrahim 1-yard rush (Matthew Trickett kick good)
	Mohamed Ibrahim 28-yard rush (Matthew Trickett kick good)
	Matthew Trickett 31-yard field goal
	Bryce Williams 3-yard rush (Matthew Trickett kick good)
	Matthew Trickett 47-yard field goal
	Mohamed Ibrahim 3-yard rush (Matthew Trickett kick good)
	Matthew Trickett 49-yard field goal
	Mohamed Ibrahim 3-yard rush (Matthew Trickett kick good)
	Mohamed Ibrahim 6-yard rush (Matthew Trickett kick good)
	Mohamed Ibrahim 1-yard rush (Matthew Trickett kick good)
	Matthew Trickett 41-yard field goal
	Mohamed Ibrahim 1-yard rush (Matthew Trickett kick good)
	Zach Evans 6-yard rush (Matthew Trickett kick good)
	· · · · · · · · · · · · · · · · · · ·

Scoring Play

Mason Laramie 47-yard field goal Naseim Brantley 33-yard pass from Nick Davenport (Mason Laramie kick good) Austin Smith 4-yard pass from J.T. Shrout (Cole Becker kick good) Germie Bernard 27-yard pass from Noah Kim (Jack Stone kick good) Dylan Downing 2-yard run (Mitchell Fineran kick good) Mitchell Fineran 43-yard field goal Mitchell Fineran 25-yard field goal Devin Mockobee 2-yard rush (Mitchell Fineran kick good) Chase Brown 40-yard pass from Tommy DeVito (Fabrizio Pinton kick good) Fabrizio Pinton 31-yard field goal Fabrizio Pinton 23-yard field goal Tommy DeVito 5-yard rush (Fabrizio Pinton kick good) Fabrizio Pinton 23-yard field goal Jake Pinegar 41-yard field goal Tyler Warren 38-yard pass from Sean Clifford (Jake Pinegar kick good) Theo Johnson 18-yard pass from Sean Clifford (Jake Pinegar kick good) Parker Washington 35-yard pass from Sean Clifford (Jake Pinegar kick good) Nicholas Singleton 16-yard rush (Jake Pinegar kick good) Mitchell Tinsley 20-yard pass from Sean Clifford (Jake Pinegar kick good) Nicholas Singleton 30-yard rush (Jake Pinegar kick good) Chubba Purdy 2-yard rush (Timmy Bleekrode kick good) Timmy Bleekrode 24-yard field goal Timmy Bleekrode 26-yard field goal Adam Stage 35-yard field goal

CAREER STARTS / GAMES PLAYED / CAPTAINS

DEFENSE

#55

#27

#93

#1

#23 Jordan Howden

Tyler Nubin

Kyler Baugh

Trill Carter

Mariano Sori-Marin

DB

LΒ

DB

DL

DL

46 / 55

37 / 55

30/42

28 / 361

NFFFNSF

LENDE					
Tanner Morgan	QB	47 / 50			
Chris Autman-Bell	WR	40 / 47			
John Michael Schmitz	OL	33 / 55			
Mohamed Ibrahim	RB	26/38			
Chuck Filiaga	OL	21/49			
Karter Shaw	OL	19/422			
Axel Ruschmeyer	OL	19/34			
Michael Brown-Stephens	WR	19/28			
Daniel Jackson	WR	19/26			
Brevyn Spann-Ford	TE	15 / 45			
Aireontae Ersery	OL	11/12			
Quinn Carroll	OL	10/243			
Dylan Wright	WR	6/304			
Bryce Williams	RB	5/36			
Trey Potts	RB	5/21			
Lemeke Brockington	WR	3/10			
Clay Geary	WR	2/34			
Nick Kallerup	TE	2/28			
Nathan Boe	OL	2/27			
Athan Kaliakmanis	QB	2/8			
Cole Kramer	QB	0/18			
Preston Jelen	RB	0/17			
JJ Guedet	OL	0/10			
Martes Lewis	OL	0/10			
Quentin Redding	WR	0/10			
Jordan Nubin	RB	0/8			
Tyler Cooper	OL	0/7			
Jameson Geers	TE	0/7			
Dino Kaliakmanis	WR	0/4			
	TE	0/4			
Jackson Ruschmeyer	OL	0/3			
Max Grand	RB	0/2			
Kristen Hoskins	WR	0/2			
Ike White	WR	0/2			
Zach Evans	RB	0/1			
Jackson Hunter	OL	0/1			
Logan Purcell	OL	0/1			
¹ Includes 39 games with 11 starts at Michigan					
	Tanner Morgan Chris Autman-Bell John Michael Schmitz Mohamed Ibrahim Chuck Filiaga Karter Shaw Axel Ruschmeyer Michael Brown-Stephens Daniel Jackson Brevyn Spann-Ford Aireontae Ersery Quinn Carroll Dylan Wright Bryce Williams Trey Potts Lemeke Brockington Clay Geary Nick Kallerup Nathan Boe Athan Kaliakmanis Cole Kramer Preston Jelen JJ Guedet Martes Lewis Quentin Redding Jordan Nubin Tyler Cooper Jameson Geers Dino Kaliakmanis Wyatt Schroeder Jackson Ruschmeyer Max Grand Kristen Hoskins Ike White Zach Evans Jackson Hunter Logan Purcell	Tanner MorganQBChris Autman-BellWRJohn Michael SchmitzOLMohamed IbrahimRBChuck FiliagaOLKarter ShawOLAxel RuschmeyerOLMichael Brown-StephensWRDaniel JacksonWRBrevyn Spann-FordTEAireontae ErseryOLQuinn CarrollOLDylan WrightWRBryce WilliamsRBTrey PottsRBLemeke BrockingtonWRClay GearyWRNick KallerupTENathan BoeOLAthan KaliakmanisQBCole KramerOBPreston JelenRBJJ GuedetOLMartes LewisOLJardan NubinRBTyler CooperOLJameson GeersTEDino KaliakmanisWRWyatt SchroederTEJackson RuschmeyerOLMax GrandRBKristen HoskinsWRIke WhiteWRZach EvansRBJackson HunterOLLaogan PurcellOL			

- ² Includes 23 games with 19 starts at Utah State
- ³ Includes 14 games with 0 starts at Notre Dame
- ⁴ Includes 9 games with 0 starts at Texas A&M

NEEENGIVE STARTERS

UIILI	JIAIIILII	
nonont	DD	۱۸

Opponent	QB	RB	WR	TE	LT	LG	С	RG	RT	WR	WR/TE
New Mexico Sta	ite Morgan	Ibrahim	Autman-Bell	Spann-Ford	Ersery	A. Ruschmeyer	Schmitz	Filiaga	Carroll	Brown-Stephens	Kallerup (TE)
Western Illinois	Morgan	Ibrahim	Autman-Bell	Spann-Ford	Ersery	A. Ruschmeyer	Schmitz	Filiaga	Carroll	Brown-Stephens	Wright (WR)
Colorado	Morgan	Ibrahim	Autman-Bell	Spann-Ford	Ersery	A. Ruschmeyer	Schmitz	Filiaga	Carroll	Brown-Stephens	Geary (WR)
at Michigan Stat	e Morgan	Ibrahim	Jackson	Spann-Ford	Ersery	A. Ruschmeyer	Schmitz	Filiaga	Carroll	Brown-Stephens	Wright (WR)
Purdue	Morgan	Potts	Jackson	Spann-Ford	Ersery	A. Ruschmeyer	Schmitz	Filiaga	Carroll	Brown-Stephens	Wright (WR)
at Illinois	Morgan	Ibrahim	Jackson	Spann-Ford	Ersery	A. Ruschmeyer	Schmitz	Filiaga	Carroll	Brown-Stephens	Wright (WR)
at Penn State	A. Kaliakmanis	Ibrahim	Jackson	Spann-Ford	Ersery	A. Ruschmeyer	Schmitz	Filiaga	Carroll	Brown-Stephens	Kallerup (TE)
Rutgers	Morgan	Ibrahim	Jackson	Spann-Ford	Ersery	A. Ruschmeyer	Schmitz	Filiaga	Carroll	Brown-Stephens	Brockington (WR)
at Nebraska	Morgan	Ibrahim	Jackson	Spann-Ford	Ersery	A. Ruschmeyer	Schmitz	Filiaga	Carroll	Brown-Stephens	Brockington (WR)
Northwestern	A. Kaliakmanis	Ibrahim	Jackson	Spann-Ford	Ersery	A. Ruschmeyer	Schmitz	Filiaga	Carroll	Brown-Stephens	Brockington (WR)
Iowa											

at Wisconsin

DEFENSIVE STARTERS

Opponent	DE	DT	DT	DE	LB	LB	DB/LB	СВ	СВ	S	S
New Mexico State	Rush	Carter	Baugh	Logan-Redding	Sori-Marin	Oliver	Dixon (DB)	Walley	Smith	Howden	Nubin
Western Illinois	Rush	Carter	Baugh	Logan-Redding	Sori-Marin	Oliver	Dixon (DB)	Walley	Smith	Howden	Nubin
Colorado	Rush	Carter	Baugh	Logan-Redding	Sori-Marin	Oliver	Willis (LB)	Walley	Smith	Howden	Nubin
at Michigan State	Rush	Carter	Baugh	Logan-Redding	Sori-Marin	Oliver	Willis (LB)	Walley	Smith	Howden	Nubin
Purdue	Rush	Carter	Baugh	Joyner	Sori-Marin	Oliver	Willis (LB)	Walley	Smith	Howden	Nubin
at Illinois	Rush	Carter	Baugh	Logan-Redding	Sori-Marin	Oliver	Willis (LB)	Walley	Smith	Howden	Nubin
at Penn State	Rush	Carter	Baugh	Logan-Redding	Sori-Marin	Oliver	Willis (LB)	Walley	Smith	Howden	Nubin
Rutgers	Rush	Carter	Baugh	Logan-Redding	Sori-Marin	Lindenberg	Dixon (DB)	Walley	Smith	Howden	Nubin
at Nebraska	Rush	Carter	Baugh	Logan-Redding	Sori-Marin	Lindenberg	Oliver (LB)	Walley	Smith	Howden	Nubin
Northwestern	Rush	Carter	Baugh	Logan-Redding	Sori-Marin	Lindenberg	Oliver (LB)	Walley	Smith	Howden	Nubin
Iowa			-			_		-			
at Wisconsin											

² Includes 27 games with 16 starts at Abilene Christian ³ Includes 36 games with 11 starts at Western Kentucky ⁴ Includes 18 games with 8 starts at Vanderbilt ⁵ Includes 29 games with 0 starts at Clemson

SPECIAL TEAMS

#1	Trill Carter	DL	28 / 30	
#4	Terell Smith	DB	26/45	#95 Matthew Trickett K - / 51 ¹
#8	Thomas Rush	LB	18/56	#37 Brady Weeks LS - / 43
#14	Braelen Oliver	LB	17/38	#96 Mark Crawford P - / 28
#22	Ryan Stapp	DB	16 / 36 ²	#99 Dragan Kesich K - / 27
#5	Justin Walley	DB	16/23	#48 Jacob Lewis K - / 19 ²
#7	Beanie Bishop	DB	11 / 46 ³	¹ Includes 28 games played at Kent State
#97	Jalen Logan-Redding	DL	9/16	² Includes 19 games played at Ball State
#99	Lorenza Surgers	DL	8/244	GAME CAPTAINS
#45	Cody Lindenberg	LB	6/19	Minnesota does not have season captains in 2022, but
#15	Donald Willis	LB	5/34	instead has captains for each game. The individuals
#29	Josh Aune	DB	4/30	listed below participated in the coin toss. Minnesota's
#11	Michael Dixon	DB	4/28	captains wear a block "C" near their left shoulder.
#17	Jah Joyner	DL	1/15	capitality wear a block of field their felt shoulder.
#90	Darnell Jefferies	DL	0/395	Game Captains (present at coin toss):
#35	Derik LeCaptain	LB	0/34	New Mexico State: Samuel Pickerign
#0	Jalen Glaze	DB	0/26	Western Illinois: Samuel Pickerign
#46	Lucas Finnessy	LB	0/25	Colorado: Samuel Pickerign
#92	Danny Striggow	DL	0/24	at Michigan State: Samuel Pickerign
#96	Logan Richter	DL	0/15	Purdue: Samuel Pickerign
#12	Darius Green	DB	0/10	at Illinois: Samuel Pickerign
#91	Deven Eastern	DL	0/7	at Penn State: Samuel Pickerign
#2	Gage Keys	DL	0/6	Rutgers: Samuel Pickerign
#13	Devon Williams	LB	0/6	at Nebraska: Samuel Pickerign
#6	Miles Fleming	DB	0/5	Northwestern: Samuel Pickerign
#62	Jacob Schuster	DL	0/5	lowa:
#3	Austin Booker	DL	0/4	at Wisconsin:
#16	Coleman Bryson	DB	0/4	
#89	Nate Becker	DL	0/3	
#32	Maverick Baranowski	LB	0/2	
#80	Anthony Smith	DL	0/2	
#18	Rhyland Kelly	DB	0/1	
#43	Eli Mau	LB	0/1	
#52	Luther McCoy	DL	0/1	
#47	Hayden Schwartz	DL	0/1	
#21	Steven Ortiz, Jr.	DB	0/1	
#24	Tarig Watson	DB	0/1	
	ludes 26 games with 18 st	tarts at Housto	n Baptist	

Minnesota vs. Iowa // Nov. 19, 2022

MINNESOTA INDIVIDUAL - LAST TIME

	BIVIBOAL LAGI IIML
100+ yards rushing:	178, Mohamed Ibrahim vs. Northwestern, 11/12/2
150+ yards rushing:	178, Mohamed Ibrahim vs. Northwestern, 11/12/2
200+ yards rushing:	202, Mohamed Ibrahim vs. Colorado, 9/17/22
250+ yards rushing:	258, Laurence Maroney vs. Wisconsin, 10/15/05
100+ yards rushing in one half:	116 (1st), Mohamed Ibrahim vs. Northwestern, 11/12/
150+ yards rushing in one half:	179 (1st), Mohamed Ibrahim vs. Colorado, 9/17/22
QB with 100+ yards rushing:	183, Demry Croft vs. Nebraska, 11/11/17
QB with 100 rushing/200 passing:	110 rush/211 pass, MarQueis Gray vs.
	New Mexico State, 9/10/11
2 players with 100+ yards rushing:	Ky Thomas (144), Mar'Keise Irving (129)
	vs. West Virginia, 12/28/21
3 players with 100+ yards rushing:	Garry White (129), Duane Gregory (128) and
	Marion Barber (118) vs. Northwestern, 10/4/80
Consecutive 100-yd rush games:	(18) Mohamed Ibrahim, 2020 Outback Bowl to prese
25+ rushing attempts:	36, Mohamed Ibrahim vs. Northwestern, 11/12/22
·	
30+ rushing attempts:	36, Mohamed Ibrahim vs. Northwestern, 11/12/22
40+ rushing attempts:	41, Mohamed Ibrahim, at Maryland, 10/30/20
50+ rushing attempts:	57, Kent Kitzmann, at Illinois, 11/12/77*
Three+ TDs rushing:	3, Mohamed Ibrahim vs. Northwestern, 11/12/22
Four+ TDs rushing:	4, Mohamed Ibrahim, at Ilinois, 11/7/20*
Four+ TDs rushing in one half:	4, Mohamed Ibrahim, at Maryland, 10/30/20 (first hal
Two players with 3+ rushing TDs	3, Demry Croft, Kobe McCrary vs. Nebraska, 11/11/
50+ yard rush play:	50, Ky Thomas vs. West Virginia, 12/28/21
60+ yard rush play:	61, Cam Wiley, at Nebraska, 12/12/20
70+ yard rush play:	74, Mohamed Ibrahim vs. New Mexico State, 8/30/18
80+ yard rush play:	93, Laurence Maroney vs. Wisconsin, 10/15/05
90+ yard rush play:	93, Laurence Maroney vs. Wisconsin, 10/15/05
100+ yards receiving:	110, Daniel Jackson vs. Purdue, 10/1/22
150+ yards receiving:	154, Rashod Bateman, at Illinois, 11/7/20
200+ yards receiving:	204, Tyler Johnson vs. Auburn, 1/1/20
100+ yards receiving in one half:	105 (1st), Daniel Jackson vs. Purdue, 10/1/22
Consecutive games 100+ yards rcvg:	2, Rashod Bateman (139 at Illinois, 11/7/20 and 111
Three straight 100+ yards rcvg games:	vs. Iowa, 11/13/20) 3, Tyler Johnson (104 vs. Penn State, 11/9/19, 170 a
rinoo ollaigin roor jalao rorg gamoor	lowa, 11/16/19, 125 at Northwestern, 11/23/19)
Four straight 100+ yards rcvg games:	4, Tyler Johnson (107 vs. lowa, 10/6/18, 119 at Ohio
	State, 10/13/18, 184 at Nebraska, 10/20/18 and 102
	vs. Indiana, 10/26/18)
2 players with 100+ yards rcvg:	WR Rashod Bateman (203) and WR Tyler Johnson
z players with root yards rovg.	(104) vs. Penn State, 11/9/19
2 receivers with 100 words rever	
2 receivers with 100+ yards rcvg:	Rashod Bateman (203) and Tyler Johnson (104)
	vs. Penn State, 11/9/19
10+ receptions:	11, Chris Autman-Bell vs Nebraska 10/16/21
Two+ TDs receiving:	2, Daniel Jackson at Michigan State, 9/24/22
Three+ TDs receiving:	3, Rashod Bateman at Northwestern, 11/23/19
Four+ TDs receiving:	4, Logan Payne vs. Temple, 9/16/06
Five+ TDs receiving:	5, Omar Douglas vs. Purdue, 10/9/93*
100-yard rusher and 100-yard receiver:	Mohamed Ibrahim (130 rush) and Chris Autman-
ioo yaru rushci anu ruo-yaru receiver.	
000 1 1 1000 1 1	Bell (118 rec) vs. Western Illinois, 9/10/22
200-yard rusher and 100-yard receiver:	Mohamed Ibrahim (224 rush) and Rashod Bateman
	(154) at Illinois, 11/7/20
2 100-yard rushers & 100-yard receiver:	Rodney Smith (153 rush), Mohamed Ibrahim (101
	rush), and Tyler Johnson (100 rec), vs. New Mexico
	State, 8/30/18
100-yard rusher & 2 100-yard receivors:	Shannon Brooks (154 rush), Rashod Bateman (108
Too yala tashci a 2 Too-yala tecelvels.	
	rec) and Tyler Johnson (102 rec), vs. Indiana, 10/26
Rec. TDs in consecutive games:	3, Chris Autman-Bell (11/13/21 - 11/27/21)
300+ yards passing:	368, Tanner Morgan at Iowa, 11/16/19
350+ yards passing:	368, Tanner Morgan at Iowa, 11/16/19
400+ yards passing:	416, Adam Weber vs. Michigan State, 10/31/09
	478, Tim Schade vs. Penn State, 9/4/93*
450+ vards passing	
450+ yards passing:	(2) Lanner Morgan 220 ve Donn State 11/0/10
450+ yards passing: Consecutive 300-yard passing gms:	(2), Tanner Morgan, 339 vs. Penn State, 11/9/19; 368 at Iowa, 11/16/19*
Consecutive 300-yard passing gms:	368 at Iowa, 11/16/19*
Consecutive 300-yard passing gms: Consecutive games with passing TD:	368 at Iowa, 11/16/19* 3, Tanner Morgan (9/10/22-10/1/22)
Consecutive 300-yard passing gms: Consecutive games with passing TD: 50+ yard pass play:	368 at Iowa, 11/16/19* 3, Tanner Morgan (9/10/22-10/1/22) 66, Tanner Morgan to Daniel Jackson, vs. Purdue, 10/1/2
Consecutive 300-yard passing gms: Consecutive games with passing TD: 50+ yard pass play: 60+ yard pass play:	 368 at Iowa, 11/16/19* 3, Tanner Morgan (9/10/22-10/1/22) 66, Tanner Morgan to Daniel Jackson, vs. Purdue, 10/1/2 66, Tanner Morgan to Daniel Jackson, vs. Purdue, 10/1/2
Consecutive 300-yard passing gms: Consecutive games with passing TD: 50+ yard pass play:	368 at Iowa, 11/16/19*

00. yerd page plays	04 Acad Abdul Khalig to Jarod Ellaroop at
90+ yard pass play:	96, Asad Abdul Khaliq to Jared Ellerson at Northwestern, 10/4/03*
Two 50 , yard catchos in one game:	51 and 54, Michael Brown-Stephens at Purdue, 10/2/21
Two 50+ yard catches in one game: Two 60+ yard catches in one game:	61 and 86, Rashod Bateman at Illinois, 11/3/18
Three+ TDs passing: Four+ TDs passing:	3, Tanner Morgan at Michigan State, 9/24/22 4, Tanner Morgan at Northwestern, 11/23/19
Five+ TDs passing:	5, Adam Weber vs. Michigan State, 10/31/09
Six+ TDs passing:	6, Scott Eckers vs. Purdue, 10/9/93*
30+ passing attempts:	33, Tanner Morgan vs. Purdue, 10/1/22
40+ passing attempts:	40, Mitch Leidner at Penn State, 10/1/16
50+ passing attempts:	51, Adam Weber vs. Northwestern, 11/1/08
60+ passing attempts:	66, Tim Schade at Penn State, 9/4/93
20+ completions:	23, Tanner Morgan at Michigan State, 9/24/22
25+ completions:	25, Tanner Morgan at Iowa, 11/16/19
30+ completions:	31, Adam Weber vs. Northern Illinois, 9/25/10
400+ yds. total offense:	411, Adam Weber vs. Michigan State, 10/31/09
500+ yds. total offense:	536, Tim Schade at Penn State, 9/4/93*
200+ all-purpose yards:	282, Mohamed Ibrahim, at Illinois, 11/7/20
300+ all-purpose yards:	333, Laurence Maroney vs. Purdue, 9/24/05
Three+ made field goals:	3, Matthew Trickett vs Wisconsin, 11/27/21
Four+ made field goals:	4, Emmit Carpenter at Penn State, 10/1/16
Five+ made field goals:	5, Dan Nystrom vs. Arkansas, 12/30/02*
Made a 50-yard field goal:	50, Matthew Trickett vs. Miami (OH), 9/11/21
Three or more 40+ field goals:	3, Emmit Carpenter vs. Indiana State 9/10/16 (42, 44, 45)
Record a punt of 60+ yards:	60, Mark Crawford at Purdue, 10/2/21
Two 60+ punts:	2, Mark Crawford at Purdue, 10/2/21 (60, 60)
Three or more 50+ punts:	3, Mark Crawford at Penn State, 10/22/212 (52, 50, 53)
15+ tackles:	15, Mariano Sori-Marin at Penn State, 10/22/22
20+ tackles:	20, Blake Cashman vs. Northwestern, 11/17/18
25+ tackles:	26, Pete Najarian vs. Purdue, 9/22/84
30+ tackles:	32, Bill Light vs. Iowa, 10/31/70*
Two+ interceptions:	2, Tyler Nubin vs. Rutgers, 10/29/22
Three interceptions:	3, Jeff Wright vs. Michigan State, 11/14/70*
Interception by a defensive lineman:	Danny Striggow at Michigan State, 9/24/22
Interception by a linebacker:	Mariano Sori-Marin vs. Bowling Green, 9/25/21
Two or more forced fumbles:	2, Kamal Martin vs. Illinois, 10/5/19
Blocked punt:	Preston Jelen, vs. Michigan, 10/24/20
Blocked punt return for TD:	Logan Hutton vs. Eastern Illinois, 8/28/14
Blocked field goal:	Micah Dew-Treadway vs. Purdue, 11/20/20
Blocked FG return for TD:	Martez Shabazz vs. UNLV (51 yards), 8/29/13
Blocked PAT:	Andrew Stelter at Northwestern, 11/18/17
PAT Return for Defensive PAT:	Mario Reese, INT return, at Wisconsin, 10/14/06
Interception return for TD:	Coney Durr (72 yards) vs. Maryland, 10/26/19
Fumble return for TD:	Justin Walley (25 yards) at Northwestern 10/30/21
Punt return for TD:	
Kickoff return for TD:	Demetrius Douglas (69 yards) at Wisconsin, 11/24/18 Podpov Smith (100 yards) vs. Nobraska, 11/11/10
PR TD/KR TD same season:	Rodney Smith (100 yards) vs. Nebraska, 11/11/19
	Marcus Jones, 2013 (KR vs. UNLV, PR at NMSU)
Safety:	Esezi Otomewo sack, intentional grounding
Mada 2 at annuarian	penalty vs. Nebraska 10/16/21
Made 2-pt. conversion:	Brock Annexstad fake PAT rush,
	vs. West Virginia, 12/28/21
Missed 2-pt. conversion:	Tanner Morgan pass attempt failed at Iowa 11/13/21
Missed PAT:	Matthew Trickett vs Illinois 11/6/21
MINNESOT	A TEAM - LAST TIME

Scored 100+ points:	146 vs. Grinnell (W, 146-0), 10/22/1904*
Scored 80+ points:	81 vs. Butler (W, 81-0), 11/13/26
Scored 70+ points:	81 vs. Butler (W, 81-0), 11/13/26
Scored 60+ points:	62 vs. Western Illinois (W, 62-10), 9/10/22
Scored 50+ points:	62 vs. Western Illinois (W, 62-10), 9/10/22
Scored 40+ points:	49 vs. Colorado (W, 49-7), 9/17/22
Scored 30+ points:	31 vs. Northwestern (W, 31-3), 11/12/22
Scored 0 points:	vs. Wisconsin (L, 0-31), 11/25/17
Scored 0 points on the road:	at Northwestern (L, 0-39), 11/18/17
Scored 0 points at home:	vs. Wisconsin (L, 0-31), 11/25/17
Scored 0 points in first half:	at Nebraska (W, 20-13), 11/5/22
Scored 0 points in second half:	at Ohio State, (L, 14-30), 10/13/18
No offensive TDs in first half:	at Nebraska (W, 20-13), 11/5/22
No offensive TDs in second half:	vs. West Virginia (W, 18-6), 12/28/21
No offensive TDs in game:	vs. Wisconsin (0-31), 11/25/17

Minnesota vs. Iowa // Nov. 19, 2022

Shut out an opponent:	vs. Rutgers (W, 31-0), 10/29/22
Shut out opponent on the road:	at Colorado (W, 30-0), 9/18/21
Shut out opponent at home:	vs. Rutgers (W, 31-0), 10/29/22
Touchdowns on O, D and ST:	at New Mexico State (W, 44-21), 9/7/13
30+ first downs:	32 at Michigan State (W, 34-7), 9/24/22
<10 first downs:	8, vs. Wisconsin (L, 0-31), 11/25/17
<100 net rushing yards:	47 vs. Purdue (L, 10-20), 10/1/22
200+ rushing yards:	302 vs. Northwestern (W, 31-3), 11/12/22
300+ rushing yards:	302 vs. Northwestern (W, 31-3), 11/12/22
400+ rushing yards:	409 vs. Nebraska (W, 54-21), 11/11/17
500+ rushing yards:	530 at Iowa (W, 10-61), 11/19/83
4+ rushing touchdowns:	4 vs. Northwestern (W, 31-3), 11/12/22
4+ rushing touchdowns on road:	4 at Colorado (W, 30-0), 9/18/21
5+ rushing touchdowns:	7 vs. Western Illinois (W, 62-10), 9/10/22
6+ rushing touchdowns:	7 vs. Western Illinois (W, 62-10), 9/10/22
7+ rushing touchdowns:	7 vs. Western Illinois (W, 62-10), 9/10/22
<100 net passing yards:	64 vs. Northwestern (W, 31-3), 11/12/22
400+ total net yards:	508 at Michigan State (W, 34-7), 9/24/22
500+ total net yards:	508 at Michigan State (W, 34-7), 9/24/22
600+ total net yards:	679 vs. Western Illinois (W, 62-10), 9/10/22
700+ total net yards:	704 vs. Toledo (W, 63-21), 9/4/04
<100 total net yards:	96 vs. Michigan State (L, 10-26), 11/24/12
<200 total net yards:	180 at Illinois (L, 14-26), 10/15/22
No sacks allowed:	vs. Northwestern (W, 31-3), 11/12/22
No punts	at Michigan State (W, 34-7), 9/24/22
100+ yards in penalties:	157 vs. Michigan State (W, 42-34), 10/31/09
Forced 4+ turnovers:	4 at Wisconsin (W, 37-15), 11/24/18
Forced 3+ fumbles:	4 (recovered 1), at Wisconsin (W, 37-15), 11/24/18
3+ fumble recoveries:	3 at Oregon State (W, 48-14), 9/9/17
Recorded 3+ interceptions:	3 vs. Penn State (W, 31-26), 11/9/19
Committed 5+ turnovers:	5 at Northwestern (L, 0-39), 11/18/17
Attempted an onside kick:	at Penn State (L 17-45), 10/22/22
Recovered own onside kick:	vs. Iowa, 10/29/10 (Jordan Wettstein kick, Kim Royston recovery)
Recovered opp. onside kick:	at Indiana, 11/20/21 (Daniel Jackson recovery)
Attempted a fake field goal:	vs. Michigan, 11/3/12 (did not convert)
Attempted a fake punt:	vs. Michigan, 10/24/20 (Ko Kieft rush failed, did not convert)
Scoring drive of 90+ yards:	99 (19 plays) vs. Rutgers (W, 31-0), 10/29/22
Scoring drive of 99 yards:	19 plays vs. Rutgers (W, 31-0), 10/29/22
Played an overtime game:	at Maryland (L, 44-45 in OT), 10/30/20
	at Fresno State (W, 38-35 in 2OT), 9/7/19
Won an overtime game:	at Fresno State (W, 38-35 in 2OT), 9/7/19
Lost an overtime game:	at Maryland (L, 44-45 in OT), 10/30/20
Beat AP No. 1 Team	vs. No. 1 Michigan (W, 16-0), 10/22/77
Beat AP Top 5 Team	vs. No. 5 Penn State (W, 31-26), 11/9/19
Beat AP Top 10 Team	vs. No. 9 Auburn (W, 31-24), 1/1/20
Beat AP Top 25 Team	vs. No. 18 Wisconsin, 11/27/21
Beat AP Top 25 Team (Road):	at No. 21 Nebraska (W, 28-24), 11/22/14
	vs. No. 9 Auburn (W, 31-24), 1/1/20
	d occured during 2022 season
	a occurca during 2022 ocasori

OPPONENT INDIVIDUAL - LAST TIME

100+ yards rushing:	115, Anthony Grant, Nebraska, 11/5/22
150+ yards rushing:	180, Chase Brown, Illinois, 10/15/22
200+ yards rushing:	221, Jake Funk, Maryland, 10/30/20
250+ yards rushing:	266, Le'Veon Bell, Michigan State, 11/24/12
300+ yards rushing:	301, Anthony Davis, Wisconsin, 11/23/02
2 players with 100+ yards rushing:	Reggie Corbin (213) and AJ Bush (127), Illinois, 11/3/18
3 players with 100+ yards rushing:	Devine Ozigbo (152), Adrian Martinez (125), and
	Maurice Washington (109), Nebraska, 10/20/18
Three or more TDs rushing:	3, LeShun Daniels, Iowa, 11/14/15
50+ yard rush play:	68, Devin Mockobee, Purdue, 10/1/22
25+ rushing attempts:	41, Chase Brown, Illinois, 10/15/22
30+ rushing attempts:	41, Chase Brown, Illinois, 10/15/22
40+ rushing attempts:	41, Chase Brown, Illinois, 10/15/22
300+ yards passing:	371, Aidan O'Connell, Purdue, 10/2/21
400+ yards passing:	439, David Fales, San Jose State, 9/21/13
50+ yard pass play:	72, Alex Padilla to Charlie Jones, Iowa 11/13/21
60+ yard pass play:	72, Alex Padilla to Charlie Jones, Iowa 11/13/21
70+ yard pass play:	72, Alex Padilla to Charlie Jones, Iowa 11/13/21
30+ pass attempts:	31, Sean Clifford, Penn State, 10/22/22

40+ pass attempts:	40, Aidan O'Connell, Purdue, 10/1/22
50+ pass attempts:	52, Aidan O'Connell, Purdue, 10/2/21
20+ completions:	23, Sean Clifford, Penn State, 10/22/22
25+ completions:	25, Tommy DeVito, Illinois, 10/15/22
30+ completions:	34, Aidan O'Connell, Purdue, 10/2/21
4+ TD passes:	4, Sean Clifford, Penn State, 10/22/22
100+ yards receiving:	106, Charlie Jones, Iowa 11/13/21
150+ yards receiving:	187, KJ Hill, Ohio State, 10/13/18
10+ receptions:	15, Rondale Moore, Purdue, 11/20/20
3+ TD receptions:	3, Robert Tonyan, Indiana State, 9/10/16
4+ field goals:	4, Fabrizio Pinton, Illinois, 10/15/22
Blocked a punt:	Dominic DeLuca, Penn State, 10/22/22
Blocked a field goal:	Logan Lee, Iowa, 11/13/21
Blocked field goal returned for TD:	Monquavion Brinson (77 yards), Georgia Southern, 9/14/19
Missed PAT:	Keith Duncan, Iowa, 11/13/20 (wide)
Missed FG facing Dramatic Gopher:	Connor Culp (27 yards), Nebraska, 10/16/21
Blocked PAT:	Simon Connette, San Jose State, 9/21/13
Made 2-pt. conversion:	Tyler Goodson rush, Iowa, 11/13/20
Missed 2-pt. conversion:	Jarret Doege pass fail, West Virginia, 12/28/21
Punt return for TD:	Nick Dugas (68 yds.), Louisiana, 9/7/02
Blocked punt return for TD:	Zach Domicone (rec. in end zone), Ohio State, 10/30/10
Kickoff return for TD:	Noah Igbinoghene, 96 yards, Auburn, 1/1/20
Interception return for TD:	Scott Nelson (25 yards), Wisconsin, 11/27/21
Two Int. returns for TD:	Marcus Williams (52, 40 yards), North Dakota State, 9/24/11
Fumble return for TD:	Haskell Garrett (32 yards), Ohio State, 9/2/21
Fumble recovered for TD:	Richard Willock (rec. in end zone), Iowa, 11/23/96
Safety:	Devon Still, Penn State, 10/23/10

OPPONENT TEAM - LAST TIME

200+ yards rushing:	220, Illinois, 10/15/22
300+ yards rushing:	430, Illinois, 11/3/18
400+ yards rushing:	430, Illinois, 11/3/18
< 50 yards rushing:	48, Rutgers, 10/29/22
< 100 yards rushing:	72, Northwestern, 11/12/22
300+ yards passing:	304, Penn State, 10/22/22
400+ yards passing:	412, Ohio State, 10/13/18
<100 yards passing:	86, Rutgers, 10/29/22
400+ total net yards:	479, Penn State, 10/22/22
500+ total net yards:	675, Maryland, 10/30/20
600+ total net yards:	675, Maryland, 10/30/20
< 100 total net yards:	91, New Mexico State, 9/1/22
< 200 total net yards:	134, Rutgers, 10/29/22
30+ first downs:	30, Wisconsin, 10/9/10
<10 first downs:	7, Rutgers, 10/29/22
30+ points:	45, Penn State, 10/22/22
40+ points:	45, Penn State, 10/22/22
50+ points:	55, Illinois, 11/3/18
60+ points:	63, Oklahoma, 9/20/86
Touchdowns on O, D and ST:	vs. Georgia Southern, 9/14/19
0 points:	Rutgers, 10/29/22
0 points in first half:	Rutgers, 10/29/22
0 points in second half:	Northwestern, 11/12/22
No offensive TDs in first half:	Northwestern, 11/12/22
No offensive TDs in second half:	Northwestern, 11/12/22
No offensive TDs entire game:	Northwestern, 11/12/22
No offensive TDs in entire B1G game:	Northwestern, 11/12/22
Safety:	Minnesota snap into end zone, Oregon State, 9/1/16
100+ yards in penalties:	120 (12 penalties), Illinois, 11/7/20
No penalties	at Purdue, 10/10/15
No third downs converted:	0-for-12, Purdue, 11/10/18
Attempted a fake punt	vs. Nebraska, 10/12/19 (did not convert)
Attempted an onside kick:	at Indiana, 11/20/21 (Minnesota recovered)

	B	EST OF THE FLECK E	RA		eivin	g Touchdowns
				1.	3	Rashod Batema
					3 3	Tyler Johnson \ Tyler Johnson \
	Rushing	Mohamed Ibrahim at Illinois	11/7/20		3	Tyler Johnson \
	224	Mohamed Ibrahim vs. Georgia Tech	12/26/18	5.	2	Done 8x, MR:
	3. 211	Rodney Smith vs. Illinois	10/5/19			Daniel Jackson
	4. 207	Mohamed Ibrahim at Maryland	10/30/20			
	5. 202	Mohamed Ibrahim vs. Colorado	9/17/22	Tota	al Off	ense
				1.	368	Tanner Morgan
		Attempts			345	Tanner Morgan
	1. 41	Mohamed Ibrahim at Maryland	10/30/20		339	Tanner Morgan
	2. 36 36	Mohamed Ibrahim vs. Northwestern Mohamed Ibrahim vs. Rutgers	11/12/22 10/29/22		300 295	Tanner Morgan
	4. 34	Trey Potts vs. Miami (OH)	9/11/21	э.	290	Tanner Morgai
	5. 33	Mohamed Ibrahim vs. Iowa	11/13/20			
	33	Bryce Williams vs. Miami (OH)	9/15/18		Purpo 282	ose Yards Mohamed Ibrah
					279	Rodney Smith
	Rushing	Touchdowns			237	Rodney Smith v
	1. 4	Mohamed Ibrahim at Illinois	11/7/20	4.	227	Mohamed Ibrah
	4	Mohamed Ibrahim at Maryland	10/30/20	5.	224	Mohamed Ibrah
	3. 3	Done 10x, MR:				
		Mohamed Ibrahim vs. Northwestern	11/12/22	INI	ועור	IDUAL DEF
					kles	
	Passing	Yards		1.	20	Blake Cashmar
	1. 396	Tanner Morgan at Purdue	9/28/19	2.	18	Mariano Sori-M
	2. 368	Tanner Morgan at Iowa	11/16/19	3.	16	Thomas Barber
	3. 339 4. 302	Tanner Morgan vs. Penn State Tanner Morgan vs. Indiana	11/9/19 10/26/18	4.	15	Mariano Sori-N
	4. 302 5. 296	Tanner Morgan vs. Wisconsin	11/30/19		15	Kamal Martin v
	0. 270	rannel mergan tel mecenent	11100/17		15 15	Thomas Barber Jonathan Celes
	Dass Cor	npletions			15	Jonathan Celes
	1. 25	Tanner Morgan at Iowa	11/16/19	-		
	2. 23	Tanner Morgan at Michigan State	9/24/22	1 ac	4.0	or Loss Blake Cashmar
	3. 21	Tanner Morgan at Purdue	9/28/19	2.	4.0 3.0	Carter Coughlin
	4. 20	Tanner Morgan vs. Nebraska	10/16/21	2.	3.0	Carter Coughlin
	20	Tanner Morgan vs. Wisconsin	11/30/19	4.	2.5	Blake Cashmar
					2.5	Carter Coughlin
	Pass Atte	•				
	1. 37	Tanner Morgan vs. Wisconsin	11/30/19	Sac	ks	
	2. 36 3. 33	Tanner Morgan at Iowa Tanner Morgan vs. Purdue	11/16/19 10/1/22	1.	2.0	Esezi Otomewo
	3 . 33	Tanner Morgan vs. Iowa	11/13/20		2.0	Boye Mafe vs. I
	33	Zack Annexstad vs. Iowa	10/6/18		2.0	Thomas Rush a
	33	Zack Annexstad vs. New Mexico St.	8/30/18		2.0 2.0	Boye Mafe at C Boye Mafe at II
					2.0	Carter Coughlin
	Passing	Touchdowns			2.0	Carter Coughlin
	1. 4	Tanner Morgan at Northwestern	11/23/19		2.0	Carter Coughlin
	4	Tanner Morgan at Purdue	9/28/19			
	3. 3	Done 9x, MR:		Inte	rcept	ions
		Tanner Morgan at Michigan State	9/24/22	1.	2	Tyler Nubin vs
					2	Antoine Winfield
	Receptio				2	Antoine Winfield
	1. 12	Tyler Johnson vs. Auburn	1/1/20	-	2	Kamal Martin a
	2. 11	Chris Autman-Bell vs. Nebraska	10/16/21	5.	1	Done 45x, MR: Ryan Stapp vs
	11 4. 10	Tyler Johnson at Nebraska Rashod Bateman at Illinois	10/20/18 11/7/20			Kyan Stapp vS
	4. 10	Tyler Johnson vs. Georgia Southern	9/14/19	Dee		
ļ		, coorgia coution		Pas 1.	s Bre 3	akups Jack Gibbens a
ļ	Receivin	g Yards		1.	3 3	Jordan Howder
ļ	1. 204	Tyler Johnson vs. Auburn	1/1/20		3	Coney Durr at (
	2. 203	Rashod Bateman vs. Penn State	11/9/19		3	Terell Smith vs.
ļ	3. 184	Tyler Johnson at Nebraska	10/20/18	5.	2	Done 32x, MR:
ļ	4. 177 5. 175	Rashod Bateman at Purdue	9/28/19			Jordan Howde
ļ	5. 175	Rashod Bateman at Illinois	11/3/18			

9/15/18 3 Tyler Johnson vs. Miami (OH) 3 Tyler Johnson vs. Michigan State 10/14/17 2 Done 8x, MR: Daniel Jackson at Michigan State 9/24/22 otal Offense 9/28/19 368 Tanner Morgan at Purdue 345 Tanner Morgan at Iowa 11/16/19 339 Tanner Morgan vs. Penn State 11/9/19 10/26/18 300 Tanner Morgan vs. Indiana 295 Tanner Morgan at Michigan State 9/24/22 -Purpose Yards 282 Mohamed Ibrahim at Illinois 11/7/20 279 Rodney Smith vs. Nebraska 11/11/17 Rodney Smith vs. Illinois 10/5/19 237 227 Mohamed Ibrahim at Maryland 10/30/20 224 Mohamed Ibrahim vs. Georgia Tech 12/26/18 **NDIVIDUAL DEFENSE** ackles 20 Blake Cashman vs. Northwestern 11/17/18 18 Mariano Sori-Marin at Nebraska 12/12/20 16 Thomas Barber vs. Michigan State 10/14/17 15 Mariano Sori-Marin at Penn State 10/22/22 15 Kamal Martin vs. Nebraska 10/12/19 11/18/17 15 Thomas Barber at Northwestern Jonathan Celestin vs. Maryland 9/30/17 15 ckles for Loss 4.0 Blake Cashman vs. New Mexico St. 8/30/18 3.0 Carter Coughlin vs. Penn State 11/9/19 3.0 Carter Coughlin at Ohio State 10/13/18 2.5 Blake Cashman vs. Northwestern 11/17/18 2.5 Carter Coughlin at Purdue 10/7/17 acks 12/28/21 2.0 Esezi Otomewo vs. West Virginia 2.0 Boye Mafe vs. Bowling Green 9/25/21 2.0 Thomas Rush at Colorado 9/18/21 2.0 Boye Mafe at Colorado 9/18/21 2.0 Boye Mafe at Illinois 11/7/20 2.0 Carter Coughlin at Ohio State 10/13/18 2.0 Carter Coughlin vs. Miami (OH) 9/15/18 2.0 Carter Coughlin vs. Illinois 10/21/17

3 Rashod Bateman at Northwestern

Tyler Johnson vs. Georgia Southern

11/23/19 9/14/19

Intere	cepti	ions	
1.	2	Tyler Nubin vs. Rutgers	10/29/22
	2	Antoine Winfield, Jr., vs. Penn State	11/9/19
	2	Antoine Winfield, Jr., at Rutgers	10/19/19
	2	Kamal Martin at Purdue	9/28/19
5.	1	Done 45x, MR: Tyler Nubin and	
		Ryan Stapp vs. Northwestern	11/12/22
Pass	Bre	akups	
1.	3	Jack Gibbens at Purdue	10/2/21
	3	Jordan Howden vs. Indiana	10/26/18
	3	Coney Durr at Ohio State	10/13/18
	3	Terell Smith vs. New Mexico St.	8/30/18
5.	2	Done 32x, MR:	
		Jordan Howden at Nebraska	11/5/22

Minnesota vs. Iowa // Nov. 19, 2022

		DUAL SPECIAL TEAMS	
Field (Goa 3	Is Made Matthew Trickett vs. Wisconsin	11/27/2
1.	з З	Matthew Trickett at Iowa	11/13/2
	3	Emmit Carpenter at Wisconsin	11/24/18
4.	2	Done 16x, MR:	11/2-1/10
		Matthew Trickett at Nebraska	11/5/2
		rn Yards Quentin Redding at Illinois	10/15/2
	35	Rodney Smith vs. Nebraska	10/15/2 11/11/1
	26	Demetrius Douglas at Nebraska	10/20/1
	21	Shannon Brooks vs. Michigan State	10/14/1
)4	Demetrius Douglas vs. Northwestern	
Punt F	2eti	urn Yards	
	79	Antoine Winfield, Jr., vs. New Mexico St.	8/30/1
	59	Demetrius Douglas at Wisconsin	11/24/1
3. 3	31	Antoine Winfield, Jr., vs. Miami (OH)	9/15/1
4. 2	28	Quentin Redding at Nebraska	11/5/2
	27	Trey Potts vs. Bowing Green	9/25/2
	IG	EST PLAYS	
Rush	74	Mohamed Ibrahim vs. New Mexico St	0/20/1
	74 73		. 8/30/1
	73 54	Demry Croft vs. Nebraska [^] Rodney Smith vs. Illinois	10/5/1
	54 54	Demry Croft vs. Nebraska	11/11/1
C C	54	Denny Grun vs. Neuraska	
e	54	Demry Croft at Oregon State [^]	9/9/1
			9/9/1
Pass I	Play	1	9/9/1
Pass I			9/9/1
Pass I	Play	/ Tanner Morgan to Rashod Bateman at Illinois^	
Pass I 1. 8	Play 36	Tanner Morgan to Rashod Bateman at Illinois^ Tanner Morgan to	11/3/1
Pass I 1. 8 2. 7	Play 36	Tanner Morgan to Rashod Bateman at Illinois [^] Tanner Morgan to Tyler Johnson vs. Auburn [^]	11/3/1
Pass I 1. 8 2. 7	Play 36 73	Tanner Morgan to Rashod Bateman at Illinois^ Tanner Morgan to	11/3/1
Pass I 1. 8 2. 7	Play 36 73	Tanner Morgan to Rashod Bateman at Illinois [^] Tanner Morgan to Tyler Johnson vs. Auburn [^] Tanner Morgan to Tyler	11/3/1
Pass I 1. 8 2. 7	Play 36 73 73	Tanner Morgan to Rashod Bateman at Illinois [^] Tanner Morgan to Tyler Johnson vs. Auburn [^] Tanner Morgan to Tyler Johnson vs. Georgia Southern [^]	11/3/1 1/1/2 9/14/1
Pass I 1. 8 2. 7 7 4. 7	Play 36 73 73	Tanner Morgan to Rashod Bateman at Illinois^ Tanner Morgan to Tyler Johnson vs. Auburn^ Tanner Morgan to Tyler Johnson vs. Georgia Southern^ Tanner Morgan to Chris Autman-Bell at Purdue^ Tanner Morgan to	11/3/1 1/1/2 9/14/1
Pass I 1. 8 2. 7 7 4. 7	Play 36 73 73 70	Tanner Morgan to Rashod Bateman at Illinois^ Tanner Morgan to Tyler Johnson vs. Auburn^ Tanner Morgan to Tyler Johnson vs. Georgia Southern^ Tanner Morgan to Chris Autman-Bell at Purdue^	11/3/1 1/1/2 9/14/1 9/28/1
Pass I 1. 8 2. 7 7 4. 7	Play 36 73 73 70	Tanner Morgan to Rashod Bateman at Illinois^ Tanner Morgan to Tyler Johnson vs. Auburn^ Tanner Morgan to Tyler Johnson vs. Georgia Southern^ Tanner Morgan to Chris Autman-Bell at Purdue^ Tanner Morgan to Chris Autman-Bell at Nebraska	11/3/1 1/1/2 9/14/1 9/28/1
Pass I 1. 8 2. 7 4. 7 5. 6 Field (Play 36 73 73 70	Tanner Morgan to Rashod Bateman at Illinois^ Tanner Morgan to Tyler Johnson vs. Auburn^ Tanner Morgan to Tyler Johnson vs. Georgia Southern^ Tanner Morgan to Chris Autman-Bell at Purdue^ Tanner Morgan to Chris Autman-Bell at Nebraska	11/3/1 1/1/2 9/14/1 9/28/1 10/20/1
Pass I 1. 8 2. 7 4. 7 5. 6 Field (1. 5	Play 36 73 73 70 59 Goa	Tanner Morgan to Rashod Bateman at Illinois^ Tanner Morgan to Tyler Johnson vs. Auburn^ Tanner Morgan to Tyler Johnson vs. Georgia Southern^ Tanner Morgan to Chris Autman-Bell at Purdue^ Tanner Morgan to Chris Autman-Bell at Nebraska	11/3/1 1/1/2 9/14/1 9/28/1 10/20/1 9/8/1
Pass I 1. 8 2. 7 4. 7 5. 6 Field (1. 8 2. 5	Play 36 73 73 70 53 Goa 53	Tanner Morgan to Rashod Bateman at Illinois [^] Tanner Morgan to Tyler Johnson vs. Auburn [^] Tanner Morgan to Tyler Johnson vs. Georgia Southern [^] Tanner Morgan to Chris Autman-Bell at Purdue [^] Tanner Morgan to Chris Autman-Bell at Nebraska	11/3/1 1/1/2 9/14/1 9/28/1 10/20/1 9/8/1 9/8/1
Pass I 1. 8 2. 7 4. 7 5. 6 Field (1. 5 2. 5 5. 5 5. 6 5. 7 5. 7 5. 6 5. 7 5. 8 5. 7 5. 8 5. 8 5	Play 36 73 73 70 59 Goa 53 50	Tanner Morgan to Rashod Bateman at Illinois [^] Tanner Morgan to Tyler Johnson vs. Auburn [^] Tanner Morgan to Tyler Johnson vs. Georgia Southern [^] Tanner Morgan to Chris Autman-Bell at Purdue [^] Tanner Morgan to Chris Autman-Bell at Nebraska	11/3/1 1/1/2 9/14/1 9/28/1 10/20/1 9/8/1 9/11/2 9/8/1
Pass I 1. 8 2. 7 7 4. 7 5. 6 Field (1. 8 2. 8 4. 4 4. 4	Play 36 73 73 70 59 Goa 53 50 50	Tanner Morgan to Rashod Bateman at Illinois^ Tanner Morgan to Tyler Johnson vs. Auburn^ Tanner Morgan to Tyler Johnson vs. Georgia Southern^ Tanner Morgan to Chris Autman-Bell at Purdue^ Tanner Morgan to Chris Autman-Bell at Nebraska	11/3/1: 1/1/2 9/14/1 9/28/1 10/20/1 9/8/1 9/8/1 9/8/1 11/5/2
Pass I 1. 8 2. 7 7 4. 7 5. 6 Field (1. 5 2. 5 4. 2 4. 2 4. 2 5. 4 5. 6 5. 7 5. 6 5. 6 5. 6 5. 6 5. 6 5. 6 5. 6 5. 6 5. 7 5. 6 5. 7 5. 7	Play 336 73 73 70 53 50 50 50 19	Tanner Morgan to Rashod Bateman at Illinois^ Tanner Morgan to Tyler Johnson vs. Auburn^ Tanner Morgan to Tyler Johnson vs. Georgia Southern^ Tanner Morgan to Chris Autman-Bell at Purdue^ Tanner Morgan to Chris Autman-Bell at Nebraska	11/3/1 1/1/2 9/14/1 9/28/1 10/20/1 9/8/1 9/11/2 9/8/1 11/5/2 12/28/2
Pass I 1. 8 2. 7 7 4. 7 5. 6 Field (1. 5 2. 5 4. 2 4. 4 2. 5 4. 7 5. 6 5. 6 6 7 7 7 7 7 7 7 7 7 7 7 7 7	Play 36 73 73 70 59 Goa 53 50 50 49 49	Tanner Morgan to Rashod Bateman at Illinois [^] Tanner Morgan to Tyler Johnson vs. Auburn [^] Tanner Morgan to Tyler Johnson vs. Georgia Southern [^] Tanner Morgan to Chris Autman-Bell at Purdue [^] Tanner Morgan to Chris Autman-Bell at Nebraska Emmit Carpenter vs. Fresno State Matthew Trickett vs. Miami (OH) Emmit Carpenter vs. Fresno State Matthew Trickett at Nebraska Matthew Trickett vs. West Virginia	11/3/1 1/1/2 9/14/1 9/28/1 10/20/1 9/8/1 9/11/2 9/8/1 11/5/2 12/28/2 10/6/1
Pass I 1. 8 2. 7 7 4. 7 5. 6 Field (1. 5 2. 5 4. 2 4. 4 2. 5 4. 7 5. 6 5. 6 6 7 7 7 7 7 7 7 7 7 7 7 7 7	Play 336 73 73 70 539 500 500 49 49 49	Tanner Morgan to Rashod Bateman at Illinois [^] Tanner Morgan to Tyler Johnson vs. Auburn [^] Tanner Morgan to Tyler Johnson vs. Georgia Southern [^] Tanner Morgan to Chris Autman-Bell at Purdue [^] Tanner Morgan to Chris Autman-Bell at Nebraska Emmit Carpenter vs. Fresno State Matthew Trickett vs. Miami (OH) Emmit Carpenter vs. Fresno State Matthew Trickett vs. West Virginia Emmit Carpenter vs. Iowa	11/3/1 1/1/2 9/14/1 9/28/1 10/20/1 9/8/1 9/11/2 9/8/1 11/5/2 12/28/2 10/6/1
Pass I 1. 8 2. 7 7 4. 7 5. 6 Field (1. 8 8 4. 2 4. 2 2 4. 2 2 4. 2 2 4. 2 4. 2 5. 6 Field (1. 8 8 9 9 9 9 9 9 9 9 9 9 9 9 9	Play 336 73 73 70 539 500 500 49 49 49	Tanner Morgan to Rashod Bateman at Illinois [^] Tanner Morgan to Tyler Johnson vs. Auburn [^] Tanner Morgan to Tyler Johnson vs. Georgia Southern [^] Tanner Morgan to Chris Autman-Bell at Purdue [^] Tanner Morgan to Chris Autman-Bell at Nebraska Emmit Carpenter vs. Fresno State Matthew Trickett vs. Miami (OH) Emmit Carpenter vs. Fresno State Matthew Trickett at Nebraska Matthew Trickett vs. West Virginia Emmit Carpenter vs. lowa Emmit Carpenter at Oregon State	11/3/1 1/1/2 9/14/1 9/28/1 10/20/1 9/8/1 9/11/2 9/8/1 11/5/2 12/28/2 10/6/1 9/9/1
Pass I 1. 8 2. 7 7 4. 7 5. 6 Field (1. 5 8 2. 5 4. 2 2 4. 2 2 4. 2 2 4. 2 4. 2 4. 2 4. 2 5. 6 Field (1. 5 8 9 9 9 9 9 9 9 9 9 9 9 9 9	Play 36 73 73 70 59 Goa 50 50 49 49 49	Tanner Morgan to Rashod Bateman at Illinois [^] Tanner Morgan to Tyler Johnson vs. Auburn [^] Tanner Morgan to Tyler Johnson vs. Georgia Southern [^] Tanner Morgan to Chris Autman-Bell at Purdue [^] Tanner Morgan to Chris Autman-Bell at Nebraska Emmit Carpenter vs. Fresno State Matthew Trickett vs. Miami (OH) Emmit Carpenter vs. Fresno State Matthew Trickett vs. West Virginia Emmit Carpenter vs. Iowa Emmit Carpenter vs. Iowa Emmit Carpenter at Oregon State	11/3/1: 1/1/2 9/14/1 9/28/1 10/20/1 9/8/1 9/11/2 9/8/1 12/28/2 10/6/1 9/9/1 10/14/1
Pass I 1. 8 2. 7 7 4. 7 5. 6 Field (1. 5 2. 5 4. 2 4. 2 4. 2 4. 2 4. 2 4. 2 4. 2 5. 6 Field (1. 5 5. 6 Field (2. 5 6 Field (7. 6 Field (7. 7 Field (Play 36 73 73 70 59 Goa 50 50 50 49 49 49 49	Tanner Morgan to Rashod Bateman at Illinois [^] Tanner Morgan to Tyler Johnson vs. Auburn [^] Tanner Morgan to Tyler Johnson vs. Georgia Southern [^] Tanner Morgan to Chris Autman-Bell at Purdue [^] Tanner Morgan to Chris Autman-Bell at Nebraska Emmit Carpenter vs. Fresno State Matthew Trickett vs. Miami (OH) Emmit Carpenter vs. Fresno State Matthew Trickett vs. West Virginia Emmit Carpenter vs. Iowa Emmit Carpenter vs. lowa Emmit Carpenter at Oregon State Ryan Santoso vs. Michigan State Ryan Santoso vs. Middle Tennessee	
Pass I 1. 8 2. 7 7 4. 7 5. 6 Field (1. 5 2. 5 4. 2 4. 2 4. 2 2. 2 4. 2 4. 2 4. 2 5. 6 Field (1. 5 5. 6 1. 7 1. 6 1. 6 1. 7 1. 7 1	Play 336 73 73 70 539 Goa 530 500 49 49 49 49 49 49 58 54	Tanner Morgan to Rashod Bateman at Illinois [^] Tanner Morgan to Tyler Johnson vs. Auburn [^] Tanner Morgan to Tyler Johnson vs. Georgia Southern [^] Tanner Morgan to Chris Autman-Bell at Purdue [^] Tanner Morgan to Chris Autman-Bell at Nebraska Emmit Carpenter vs. Fresno State Matthew Trickett vs. Miami (OH) Emmit Carpenter vs. Fresno State Matthew Trickett vs. West Virginia Emmit Carpenter vs. Iowa Emmit Carpenter vs. Iowa Emmit Carpenter at Oregon State	11/3/1 1/1/2 9/14/1 9/28/1 10/20/1 9/8/1 9/11/2 9/8/1 11/5/2 12/28/2 10/6/1 9/9/1

21	Puni	Reit	Im	
18	1.	76	Antoine Winfield, Jr., vs. New Mexico St.^	8/30/18
18	2.	69	Demetrius Douglas at Wisconsin^	11/24/18
18	3.	31	Antoine Winfield, Jr., vs. Miami (OH)	9/15/18
	4.	20	Quentin Redding vs. Purdue	10/1/22
22	5.	19	Demetrius Douglas vs. Georgia Southern	9/14/19
		19	Demetrius Douglas vs. Northwestern	11/17/18

	k Retu 100	Irn Rodney Smith vs. Nebraska^	11/11/17	Pas: 1.	sing Ya 396	ards at Purdue
1. 2.	92	Quentin Redding at Illinois	10/15/22	1. 2.	390 372	vs. Western Illinois
z . 3.	92 87	Demetrius Douglas at Nebraska	10/15/22	Z. 3.	372 368	
3. 4.	42	Rodney Smith vs. Wisconsin	10/20/18	3. 4.	308 349	at lowa at Nebraska
4. 5.	42 40	Rodney Smith vs. Middle Tennessee		4. 5.	349 339	vs. Penn State
5.	40	Rouney Smith vs. whole remessee	7/10/17	э.	339	vs. Perin State
Inte	rcepti	on Return		Pas	s Comp	oletions
1.	72	Coney Durr vs. Maryland [^]	10/26/19	1.	25	at Iowa
2.	67	Jacob Huff vs. Middle Tennessee^	9/16/17	2.	23	at Michigan State
3.	43	Chris Williamson vs. South Dakota State		3.	21	vs. Nebraska
4.	42	Antonio Shenault vs. Miami (OH)	9/15/18		21	at Purdue
5.	37	Justin Walley at Penn State	10/22/22	5.	20	vs. Auburn
					20	vs. Wisconsin
Fun	nble R	leturn			20	at Nebraska
1.	40	Blake Cashman vs. Purdue [^]	11/10/18			
2.	25	Justin Walley at Northwestern [^]	10/30/21	Pas	s Atten	npts
3.	5	Justin Walley at Michigan State	9/24/22	1.	39	at Iowa
^ D4	acultar	d in a Touchdown		2.	37	vs. Wisconsin
TXC.	Junco			3.	36	at Nebraska
					36	vs. Iowa
TF	A M	OFFENSE		5.	34	vs. New Mexico State
Poi						-
1.	62	vs. Western Illinois	9/10/22	Dec	cipa T-	ouchdowns
2.	54		11/11/17	Pas:		at Northwestern
3.	52	vs. Maryland	10/26/19	Ι.	4	at Purdue
4.	49	3	9/17/22	2		
5.	48	at Oregon State	9/9/17	3.	3	Done 10x, MR: at Michigan Stat
	48	vs. New Mexico State	8/30/18			
				Firs	t Down	S
T				1.	35	vs. Western Illinois
	al Offe		0/10/00	2.	32	at Michigan State
1.	679		9/10/22	3.	31	vs. New Mexico State
2.	541	at Illinois (325/216)	11/7/20	4.	30	at Illinois
3.	522	· · · ·	8/30/18		30	vs. Maryland
4.	514	vs. Nebraska (409/105)	11/11/17			
5.	508	at Michigan State (240/268)	9/24/22	TF	АМ Г	DEFENSE
D	1. t	Man da				ints Allowed
1.	409	Yards vs. Nebraska	11/11/17	1.	0	vs. Rutgers
1. 2.			11/11/17		0	vs. New Mexico State
z. 3.	334 332	vs. Colorado vs. Illinois	9/17/22		0	at Colorado
			10/5/19	4.	3	vs. Northwestern
4. 5.	326 325	vs. Maryland at Illinois	10/23/21 11/7/20		3	vs. Miami (OH)
J.	JZJ		11/7/20			
	-	Attempts				al Yards Allowed
1.	58	vs. Northwestern	11/12/22	1.		at Colorado
•	58	at Oregon State	9/9/17	2.		vs. New Mexico State
3.	57		9/1/22	3.		vs. Rutgers
4.	56	vs. Maryland	10/23/21	4.	189	5
5.	55	vs. Illinois	10/21/17	5.	192	vs. Bowling Green
Yar	ds Pe	r Rush		Few	est Ru	sh Yards Allowed
	9.09	vs. Nebraska (409/45)	11/11/17	1.		at Colorado
	6.91	at Illinois (325/47)	11/7/20	2.		vs. Bowling Green
	6.57		10/12/19	3.	35	8
	6.46	vs. Purdue (265/41)	11/10/18	4.		at Michigan State
	6.42		9/17/22			vs. New Mexico State
0.	0.12	vs. obiolado (ob 1102)	<i><i><i><i>n</i> n n L L</i></i></i>			vs. New Mexico State
	-	Touchdowns				
	7	vs. Western Illinois	9/10/22	Few		ss Yards Allowed
1.			11/11/17	1.	48	at Rutgers
1. 2.	6	vs. New Mexico State	9/1/22	2.	53	vs. New Mexico State
1.	5					
1. 2.	5	vs. Purdue	11/20/20	3.	56	at Michigan
1. 2.	5		11/20/20 11/7/20	3. 4.		at Michigan vs. Georgia Southern
1. 2.	5	vs. Purdue				vs. Georgia Southern

Minnesota vs. Iowa // Nov. 19, 2022

Fewest Pass Completions Allowed								
0/20/10	rewes	t Pas	-	0/1/22				
9/28/19	1. 2.	•	vs. Georgia Southern	9/1/22 9/14/19				
9/10/22	Ζ.		8					
11/16/19	4.	5 6	5	12/26/18 11/7/20				
10/20/18		6 7						
11/9/19	5.	/	vs. Illinois	11/6/21				
	Most S	acks	Recorded					
11/16/19	1.		vs. Nebraska	11/11/17				
9/24/22	2.	5	vs. West Virginia	12/28/21				
10/16/21	3.	4	0	11/5/22				
9/28/19								
1/1/20								
11/30/19			eptions Recorded					
10/20/18	1.	3	vs. Penn State	11/9/19				
10/20/10		3	at Rutgers	10/19/19				
		3	at Wisconsin	11/24/18				
	4.	2	Done 12x, MR: vs. Northwestern	11/12/22				
11/16/19								
11/30/19	Most F	umb	les Forced					
10/20/18	1.		at Wisconsin	11/24/18				
10/6/18	2.		vs. Illinois	10/21/17				
8/30/18		3		9/9/17				
	4.	2	5	12/12/20				
	т.	2		12112120				
11/23/19	_							
9/28/19			vers Forced	4.410.11				
9/24/22	1.	4	at Wisconsin	11/24/18				
7124122		4		10/7/17				
	3.	3	Done 10x, MR: vs. Rutgers	10/29/22				
9/10/22	Fewes	t Firs	t Downs Allowed					
9/24/22	1.		vs. New Mexico State	9/1/22				
9/1/22			at Colorado	9/18/21				
11/7/20	3.	7		10/29/22				
10/26/19	4.		vs. Western Illinois	9/10/22				
	5.	10		11/12/22				
	0.	10		10/26/19				
		10	5	9/15/18				
10/29/22		10		2, 10, 10				
9/1/22								
9/18/21								
9/18/21 11/12/22								
9/15/18								
01/U1/17								
0/10/01								
9/18/21								
9/1/22								
10/29/22								
10/19/19								
9/25/21								
9/18/21								
9/25/21								
9/10/22								
9/24/22								
9/1/22								
8/30/18								
10/19/19								
9/1/22								
11/4/17								
9/14/19								
9/14/19								
12/26/18								

12/26/18

Minnesota vs. Iowa // Nov. 19, 2022

2022 RESULTS: OVERALL 7-3 | BIG TEN 4-3 | NON-CON 3-0 | HOME 5-1 | AWAY 2-2

Date	Rank	Opponent	Result	Site	ΤV	Attendance	e Top Passer	Top Rusher	Top Receiver	Top Tackler
9/1	RV/RV	New Mexico State	W, 38-0	Minneapolis	BTN	44,012	Morgan (13-19-174-0, 0 TD)	Ibrahim (21-132-2)	Brown-Stephens (3-52-0)	Sori-Marin (5)
9/10	RV/RV	Western Illinois	W, 62-10	Minneapolis	BTN	43,859	Morgan (14-18-287-0, 1 TD)	Ibrahim (23-130-2)	Autman-Bell (5-118-0)	Lindenberg (6)
9/17	RV/RV	Colorado	W, 49-7	Minneapolis	ESPN2	42,101	Morgan (11-16-157-1, 3 TD)	Ibrahim (23-202-3)	Autman-Bell (3-58-1)	Sori-Marin (6)
9/24	RV/RV	at RV/#21Michigan St.	W, 34-7	East Lansing	BTN	74,587	Morgan (23-26-268-0, 3 TD)	Ibrahim (22-103-1)	Brown-Stephens (6-73-0)	Sori-Marin (9)
10/1	21/23	Purdue	L, 10-20	Minneapolis	ESPN2	48,288	Morgan (18-33-257-3, 0 TD)	B. Williams (11-35-1)) Jackson (9-110-0)	Three tied (7)
10/15	RV/RV	at #24/RV Illinois	L, 14-26	Champaign	BTN	45,683	Morgan (4-12-21-1, 0 TD)	Ibrahim (12-127-1)	Spann-Ford (4-32-0)	T. Nubin (13)
10/22	RV/	at #16/16 Penn State	L, 17-45	University Park	ABC	109,813	A. Kaliakmanis (9-22-175-1, 1 TD)	Ibrahim (30-102-1)	Spann-Ford (5-68-1)	Sori-Marin (15)
10/29	/	Rutgers	W, 31-0	Minneapolis	BTN	49,368	Morgan (14-21-122-0, 0 TD)	Ibrahim (36-159-3)	Jackson (6-51-0)	Smith (6)
11/5	/	at Nebraska	W, 20-13	Lincoln	ESPN2	86,284	A. Kaliakmanis (6-12-137-0, 0 TD)	Ibrahim (32-128-2)	Jackson (5-88-0)	Lindenberg (8)
11/12	/RV	Northwestern	W, 31-3	Minneapolis	BTN	41,686	A. Kaliakmanis (7-13-64-0, 0 TD)	Ibrahim (36-178-3)	Jackson (3-34-0)	Lindenberg (6)
11/19	RV/RV	Iowa		Minneapolis	FOX					
11/26		at Wisconsin		Madison						

110	

2022-23 Minnesota Football Overall Team Statistics All games

	MINN	0
Scoring	306	13
Points per game	30.6	13
Points Off Turnovers	51	
First Downs	229	14
Rushing	137	
Passing	80	
Penalty	12	
Rushing Yardage	2209	10
Yards gained rushing	2354	12
Yards lost rushing	145	1
Rushing attempts	461	2
Average per rush	4.8	
Average per game	220.9	10
TDs Rushing	31	
Passing Yardage	1825	16
Comp-Att-Int	135-221-8	164-286-
Average per pass	8.3	1
Average per catch	13.5	1
Average per game	182.5	16
TDs Passing	8	
Total offense	4034	27
Total plays	682	5
Average per play	5.9	
Average per game	403.4	27
Kick returns: #-Yards	14-326	6-1
Punt returns: #-Yards	11-75	
Int returns: #-Yards	12-103	8-
Kick return average	23.3	20
Punt return average	6.8	(
Int return average	8.6	
	5-3	
Fumbles-Lost		
Penalties-Yards	41-361	52-4 4
Average per game	36.1 34-1352	52-23
Punts-Yards		
Average per punt	39.8	4
Net punt average	37.1	4
Kickoffs-Yards	59-3781	35-21
Average per kick	64.1	6
Net kick average	40.1	3
Time of possession / game	35:44	24:
3rd-down conversion	70/126	31/1
3rd-down pct	56%	2
4rd-down conversion	5/8	12/
4rd-down pct	63%	5
Sacks by-Yards	16-92	10-
Misc Yards	0	
Touchdowns scored	39	
Field goals - attempts	11-12	11-
On-Side kicks	0-0	(
Red-zone scores	(39-43) 91%	(17-19) 8
Red-zone touchdowns	(33-43) 77%	(8-19) 43
PAT-attempts	(39-39) 100%	(14-14) 100
2-point conversion-attempts	(0-0) 0%	(0-0)
Attendance	269314	3163
Games / Avg per game	6/44886	4/790
Neutral site games	0/44000	4//90
neural site admes	-	

Team	1st	2nd	3rd	4th	ОТ	тот
Minnesota	59	96	76	75	0	306
Opponents	30	26	28	47	0	131



2022-23 Minnesota Football Individual Statistics All games

Rushing										Punt Returns
Player	gp	att	gain	loss	net	avg	td	lg	avg/g	Player
Mohamed Ibrahim	9	238	1295	34	1261	5.3	18	44	140.1	Quentin Redding
Trey Potts	9	85	453	24	429	5.0	3	40	47.7	Total
Bryce Williams	10	47	234	5	229	4.9	3	22	22.9	Opponents
Athan Kaliakmanis	8	21	120	15	105	5.0	1	16	13.1	
Tanner Morgan	8	32	113	50	63	2.0	4	15	7.9	Interceptions
Preston Jelen	9	5	40	1	39	7.8	1	30	4.3	Player
Zach Evans	1	6	29	0	29	4.8	1	12	29.0	Tyler Nubin
Cole Kramer	7	5	26	0	26	5.2	0	11	3.7	Terell Smith
Jordan Nubin	8	9	27	1	26	2.9	0	7	3.3	Jordan Howden
Max Grand	2	6	14	2	12	2.0	0	4	6.0	Justin Walley
Michael Brown-Stephens	10	1	3	0	3	3.0	0	3	0.3	Ryan Stapp
Team	10	6	0	13	-13	-2.2	0	0	-1.3	Danny Striggow
Total	10	461	2354	145	2209	4.8	31	44	220.9	Total
Opponents	10	281	1218	150	1068	3.8	6	68	106.8	Opponents

Passing								
Player	gp	effic	comp-att-int	pct	yds	td	lg	avg/g
Tanner Morgan	8	148.6	103-153-5	67.3	1324	7	66	165.5
Athan Kaliakmanis	8	108.5	27-58-3	46.6	460	1	49	57.5
Cole Kramer	7	105.6	5-8-0	62.5	41	0	18	5.9
Team	10	0.0	0-2-0	0.0	0	0	0	0.0
Total	10	135.2	135-221-8	61.1	1825	8	66	182.5
Opponents	10	107.3	164-286-12	57.3	1672	8	49	167.2

Rece	iving	

Player	gp	no.	yds	avg	td	lg	avg/g
Brevyn Spann-Ford	10	31	374	12.1	2	45	37.4
Daniel Jackson	8	26	355	13.7	2	66	44.4
Michael Brown-Stephens	10	22	338	15.4	0	49	33.8
Chris Autman-Bell	3	11	214	19.5	1	54	71.3
Dylan Wright	9	10	180	18.0	1	38	20.0
Bryce Williams	10	10	83	8.3	0	19	8.3
Clay Geary	10	6	85	14.2	1	26	8.5
Mohamed Ibrahim	9	6	43	7.2	0	17	4.8
Lemeke Brockington	10	5	99	19.8	0	36	9.9
Trey Potts	9	3	23	7.7	0	14	2.6
Nick Kallerup	10	2	22	11.0	1	16	2.2
Jameson Geers	6	2	12	6.0	0	8	2.0
Kristen Hoskins	2	1	-3	-3.0	0	0	-1.5
Total	10	135	1825	13.5	8	66	182.5
Opponents	10	164	1672	10.2	8	49	167.2

Quentin Redding	11	75	6.8	0	20
Total	11	75	6.8	0	20
Opponents	6	3	0.5	0	11
Interceptions	;				
Player	no.	yds	avç	y td	lg
Tyler Nubin	4	43	10.8	0	32
Terell Smith	2	8	4.0	0	8
Jordan Howden	2	0	0.0	0	0
Justin Walley	2	37	18.5	0	37
Ryan Stapp	1	8	8.0	0	8
Danny Striggow	1	7	7.0	0	7
Total	12	103	8.6	0	37
Opponents	8	78	9.8	0	42

yds

no.

avg

td

lg

Kick Returns

Player	no.	yds	avg	td	lg					
Quentin Redding	13	309	23.8	0	92					
Derik LeCaptain	1	17	17.0	0	17					
Total	14	326	23.3	0	92					
Opponents	6	123	20.5	0	35					

Fumble Returns

Player	no.	yds	avg	td	lg					
Justin Walley	1	5	5.0	0	5					
Jalen Logan-Redding	2	0	0.0	0	0					
Jah Joyner	1	0	0.0	0	0					
Total	4	5	1.3	0	5					
Opponents	3	0	0.0	0	0					

					PAT	•				
Player	t	d fg	ki	ck	rush	rcv	pass	dxp	saf	pts
Mohamed Ibrahim	1	В	-	-	-	-	-	-	-	108
Matthew Trickett		- 11-1	2 39	-39	-	-	-	-	-	72
Tanner Morgan		4	-	-	-	-	-	-	-	24
Bryce Williams		3	-	-	-	-	-	-	-	18
Trey Potts		3	-	-	-	-	-	-	-	18
Brevyn Spann-For	d :	2	-	-	-	-	-	-	-	12
Daniel Jackson		2	-	-	-	-	-	-	-	12
Dylan Wright		1	-	-	-	-	-	-	-	6
Clay Geary		1	-	-	-	-	-	-	-	6
Chris Autman-Bell		1	-	-	-	-	-	-	-	6
Preston Jelen		1	-	-	-	-	-	-	-	6
Nick Kallerup		1	-	-	-	-	-	-	-	6
Athan Kaliakmanis		1	-	-	-	-	-	-	-	6
Zach Evans		1	-	-	-	-	-	-	-	6
Total	39	9 11-1	2 39-	-39	0	0	0	0	0	306
Opponents	14	4 11-1	1 14-	14	0	0	0	0	0	131
Field Goals										
Player	fg		01-19							g blk
Matthew Trickett	11-12	91.7	0-0	3-	4 3	-3	5-5	0-0) 49	9 0
Opponents	11-11	100.0	0-0	5-	5 3	-3	3-3	0-0) 47	7 0

Team Name	Minnesota	Opponents
New Mexico State	(26)	
Western Illinois	(34), (46)	(47)
Colorado		
at Michigan State	(26), (22)	
Purdue	28, (45)	(43), (25)
at Illinois		(31), (23), (23), (30)
at Penn State	(35)	(41)
Rutgers	(31)	
at Nebraska	(47), (49)	(24), (26)
Northwestern	(41)	(35)
Numbers in parent	heses indicate field	goal was made

umbers in parentheses indicate field goal was made	
--	--

Player	g	rush	rcv	pr	kr	ir	total	avg/g
Mohamed Ibrahim	9	1261	43	0	0	0	1304	144.9
Trey Potts	9	429	23	0	0	0	452	50.2
Quentin Redding	10	0	0	75	309	0	384	38.4
Brevyn Spann-Ford	10	0	374	0	0	0	374	37.4
Daniel Jackson	8	0	355	0	0	0	355	44.4
Michael Brown-Stephens	10	3	338	0	0	0	341	34.1
Bryce Williams	10	229	83	0	0	0	312	31.2
Chris Autman-Bell	3	0	214	0	0	0	214	71.3
Dylan Wright	9	0	180	0	0	0	180	20.0
Athan Kaliakmanis	8	105	0	0	0	0	105	13.1
Lemeke Brockington	10	0	99	0	0	0	99	9.9
Clay Geary	10	0	85	0	0	0	85	8.5
Tanner Morgan	8	63	0	0	0	0	63	7.9
Tyler Nubin	10	0	0	0	0	43	43	4.3
Preston Jelen	9	39	0	0	0	0	39	4.3
Justin Walley	10	0	0	0	0	37	37	3.7
Zach Evans	1	29	0	0	0	0	29	29.0
Cole Kramer	7	26	0	0	0	0	26	3.7
Jordan Nubin	8	26	0	0	0	0	26	3.3
Nick Kallerup	10	0	22	0	0	0	22	2.2
Derik LeCaptain	10	0	0	0	17	0	17	1.7
Jameson Geers	6	0	12	0	0	0	12	2.0
Max Grand	2	12	0	0	0	0	12	6.0
Terell Smith	10	0	0	0	0	8	8	0.8
Ryan Stapp	9	0	0	0	0	8	8	0.9
Danny Striggow	9	0	0	0	0	7	7	0.8
Kristen Hoskins	2	0	-3	0	0	0	-3	-1.5
Team	10	-13	0	0	0	0	-13	-1.3
Total	10	2209	1825	75	326	103	4538	453.8
Opponents	10	1068	1672	3	123	78	2944	294.4

Total Offense						
Player	g	plays	rush	pass	total	avg/g
Tanner Morgan	8	185	63	1324	1387	173.4
Mohamed Ibrahim	9	238	1261	0	1261	140.1
Athan Kaliakmanis	8	79	105	460	565	70.6
Trey Potts	9	85	429	0	429	47.7
Bryce Williams	10	47	229	0	229	22.9
Cole Kramer	7	13	26	41	67	9.6
Preston Jelen	9	5	39	0	39	4.3
Zach Evans	1	6	29	0	29	29.0
Jordan Nubin	8	9	26	0	26	3.3
Max Grand	2	6	12	0	12	6.0
Michael Brown-Stephens	10	1	3	0	3	0.3
Team	10	0	-13	0	-13	-1.3
Total	10	682	2209	1825	4034	403.4
Opponents	10	567	1068	1672	2740	274.0

Punting									
Player	no.	yds	avg	lg	tb	fc	i20	50+	blk
Mark Crawford	33	1324	40.1	53	3	16	12	4	0
Team	1	28	28.0	0	0	0	0	0	1
Total	34	1352	39.8	53	3	16	12	4	1
Opponents	52	2321	44.6	77	4	21	5	13	0

Cickoffs

Player	no.	yds	avg	tb	ob	retn	net	ydln
Dragan Kesich	58	3756	64.8	50	0			
Matthew Trickett	1	25	25.0	0	0			
Total	59	3781	64.1	50	0	6	40.1	24
Opponents	35	2159	61.7	12	1	14	39.1	25

Minnesota vs. Iowa // Nov. 19, 2022

Passing Game-by-Game All games														
#2 Tanner Morgan	Comp	Att	Int	Pct	Yards	TD	Long	Sacked	Effic					
New Mexico St.	13	19	0	68.4	174	0	26	0-0	145.3					
Western III.	14	18	0	77.8	287	1	54	0-0	230.0					
Colorado	11	16	1	68.8	157	3	39	1-7	200.6					
Michigan St.	23	26	0	88.5	268	3	26	0-0	213.1					
Purdue	18	33	3	54.5	257	0	66	2-10	101.8					
Illinois	4	12	1	33.3	21	0	11	1-4	31.4					
Rutgers	14	21	0	66.7	122	0	21	0-0	115.5					
Nebraska	6	8	0	75.0	38	0	12	3-26	114.9					
Totals	103	153	5	67.3	1324	7	66	7-47	148.6					
#8 Athan Kaliakmanis	Con	np At	t Int	Pct	Yards	5 TD	Long	Sacked	Effic					
New Mexico St.		0	1 0	0.0	0	0	0	0-0	0.0					
Western III.		3	3 0	100.0	67	0	26	0-0	287.6					
Colorado		0	1 0	0.0	0	0	0	1-4	0.0					
Illinois		2	62	33.3	17	0	11	1-10	-9.5					
Penn St.		9 2	21	40.9	175	1	49	1-1	113.6					
Nebraska		6 1	2 0	50.0	137	0	45	0-0	145.9					
Northwestern		7 1	30	53.8	64	0	19	0-0	95.2					
Totals	2	27 5	B 3	46.6	460	1	49	3-15	108.5					
#12 Cole Kramer	Comp	Att	Int	Pct	Yards	TD	Long	Sacked	Effic					
New Mexico St.	3	3	0	100.0	14	0	8	0-0	139.2					
New Pickied St.														
Western III.	1	4	0	25.0	18	0	18	0-0	62.8					
	1	4	0 0	25.0 100.0	18 9	0	18 9	0-0 0-0	62.8 175.6					



2022-23 Minnesota Football Rushing/Receiving Game-by-Game All games

Rushing

Player	No-Yds/TD	NMSU	WIU	CU	MSU	Purdue	Illini	PSU	RU	Nebr	NU
Mohamed Ibrahim	238-1261/18	21-132/2	23-130/2	23-202/3	22-103/1	DNP	15-127/1	30-102/1	36-159/3	32-128/2	36-178/3
Trey Potts	85-429/3	17-89/1	10-79/2	13-51/0	13-72/0	9-10/0	DNP	5-7/0	6-57/0	2-1/0	10-63/0
Bryce Williams	47-229/3	4-25/0	8-51/0	4-58/1	6-26/0	11-35/1	-	4-11/0	7-17/1	1-2/0	2-4/0
Tanner Morgan	32-63/4	5-22/2	2-4/1	31/0	3-27/0	51/0	6-23/1	DNP	3-17/0	528/0	DNP
Athan Kaliakmanis	21-105/1	-	1-1/1	4-10/0	-	DNP	26/0	7-45/0	DNP	3-27/0	4-28/0
Jordan Nubin	9-26/0	5-16/0	2-3/0	2-7/0	-	-	-	-	-	DNP	DNP
Zach Evans	6-29/1	DNP	DNP	DNP	DNP	DNP	DNP	DNP	DNP	DNP	6-29/1
Max Grand	6-12/0	3-10/0	3-2/0	DNP	DNP	DNP	DNP	DNP	DNP	DNP	DNP
Preston Jelen	5-39/1	DNP	2-32/1	3-7/0	-	-	-	-	-	-	-
Cole Kramer	5-26/0	1-5/0	1-5/0	-	2-16/0	1-0/0	DNP	-	DNP	DNP	-
Michael Brown-Stephens	1-3/0	-	-	-	-	-	-	-	1-3/0	-	-

Receiving

Player	No-Yds/TD	NMSU	WIU	CU	MSU	Purdue	Illini	PSU	RU	Nebr	NU
Brevyn Spann-Ford	31-374/2	2-29/0	3-64/1	3-34/0	3-40/0	3-53/0	4-32/0	5-68/1	4-29/0	1-9/0	3-16/0
Daniel Jackson	26-355/2	DNP	DNP	2-26/0	3-42/2	6-110/0	1-4/0	-	6-51/0	5-88/0	3-34/0
Michael Brown-Stephens	22-338/0	3-52/0	3-55/0	-	6-73/0	3-53/0	-	2-55/0	2-23/0	3-27/0	-
Chris Autman-Bell	11-214/1	3-38/0	5-118/0	3-58/1	DNP	DNP	DNP	DNP	DNP	DNP	DNP
Dylan Wright	10-180/1	1-7/0	1-20/0	2-31/1	3-54/0	-	-	DNP	-	2-54/0	1-14/0
Bryce Williams	10-83/0	1-10/0	1-9/0	-	1-1/0	5-33/0	-	1-19/0	1-11/0	-	-
Clay Geary	6-85/1	-	3-65/0	1-8/1	2-12/0	-	-	-	-	-	-
Mohamed Ibrahim	6-43/0	1-8/0	1-5/0	-	2-20/0	DNP	1-2/0	-	1-8/0	-	-
Lemeke Brockington	5-99/0	1-2/0	1-36/0	1-9/0	1-19/0	-	-	1-33/0	-	-	-
Trey Potts	3-23/0	1-14/0	-	-	1-1/0	1-8/0	DNP	-	-	-	-
Nick Kallerup	2-22/1	1-16/0	-	-	1-6/1	-	-	-	-	-	-
Jameson Geers	2-12/0	2-12/0	-	-	-	DNP	DNP	DNP	DNP	-	-
Kristen Hoskins	13/0	DNP	DNP	-	DNP	DNP	DNP	DNP	DNP	13/0	DNP



2022-23 Minnesota Football Overall Defense Statistics All games

				Та	ckles		Sacks		defens		Fumbl		blkd
##	Player	gp	ua	а	tot	tfl/yds	no-yds	int-yds	brup	qbh	fr-yds	ff	kick saf
55	Mariano Sori-Marin	10	30	39	69	4.5-9	1-4		2	1			
27	Tyler Nubin	10	31	16	47	2-6		4-43	2			1	
45	Cody Lindenberg	10	24	21	45	4-9	1-2		2	1			
23	Jordan Howden	10	28	13	41	2.5-5		2-0	4				
4	Terell Smith	10	30	4	34	3.5-19	1-14	2-8	5			1	
14	Braelen Oliver	10	11	19	30	1.5-3	0.5-2		1				
93	Kyler Baugh	10	8	21	29	1-1	0.5-1		1	1			
7	Beanie Bishop	10	17	8	25	1-5	1-5		1				
8	Thomas Rush	10	14	11	25	1.5-11	1.5-11		2	1		1	
5	Justin Walley	10	16	7	23			2-37	2		1-5		
11	Michael Dixon	10	8	13	21	1.5-2			3				
92	Danny Striggow	9	11	6	17	4.5-26	3.5-23	1-7	1				
97	Jalen Logan-Redding	10	7	8	15	3-17	1-14			4	2-0		
1	Trill Carter	10	7	7	14	1.5-2	1-1			2			
15	Donald Willis	10	7	5	12								
17	Jah Joyner	10	8	4	12	2-8	1-5		1	4	1-0		
22	Ryan Stapp	9	10	1	11	1-8	1-8	1-8					
35	Derik LeCaptain	10	7	2	9				1				
46	Lucas Finnessy	10	3	2	5	1-1	1-1						
90	Darnell Jefferies	10	3	2	5								
2	Gage Keys	6	2	3	5					1			
0	Jalen Glaze	9	3	2	5								
91	Deven Eastern	7	2	2	4	1-1			1				
99	Lorenza Surgers	6	2	2	4	1-1	1-1						
12	Darius Green	10	3	1	4								
29	Josh Aune	10	3		3	1-2							
16	Coleman Bryson	4	1	1	2								
88	Brevyn Spann-Ford	10	1	1	2								
13	Devon Williams	5		2	2								
96	Logan Richter	8		2	2								
3	Austin Booker	4	1	1	2	1-1							
24	Tariq Watson	1	2		2								
62	Jacob Schuster	5		1	1								
5	Dylan Wright	9	1		1								
8	Athan Kaliakmanis	8		1	1								
24	Mohamed Ibrahim	9	1		1								
37	Brady Weeks	10	1		1								
80	Anthony Smith	2	1		1								
	Totals	10	304	228	532	40-137	16-92	12-103	29	15	4-5	3	0 0
	Opponents	10	389	362	751	42-133	10-62	8-78	30	18	3-0	4	1 0

TURNOVERS BY GAME

	G	IVEAWA	YS	PTS.	Т	AKEAWA	YS	PTS.
Game	FUM	INT	TOTAL	OFF TO	FUM	INT	TOTAL	OFF TO
NMSU	0	0	0	0	0	1	1	0
WIU	1	0	1	0	0	1	1	7
CU	0	1	1	0	1	0	1	7
MSU	1	0	1	0	1	2	3	14
PUR	0	3	3	0	1	2	3	3
ILL	0	3	3	0	0	0	0	0
PSU	0	1	1	7	0	1	1	3
RU	0	0	0	0	1	2	3	14
NEB	0	0	0	0	0	1	1	7
NU	1	0	1	0	0	2	2	3
IOWA WIS								
TOTAL	3	8	11	7	4	12	16	58



2022-23 Minnesota Football Total Tackles Game-by-Game All games

Player	S-A	Total	NMSU	WIU	CU	MSU	Purdue	Illini	PSU	RU	Nebr	NU
Mariano Sori-Marin	30-39	69	1-4	2-3	4-2	2-7	3-4	3-4	7-8	2-3	5-2	1-2
Tyler Nubin	31-16	47	1-0	1-0	1-0	2-5	4-1	9-4	3-1	3-0	2-5	5-0
Cody Lindenberg	24-21	45	-	4-2	1-1	-	2-2	4-3	3-4	2-3	5-3	3-3
Jordan Howden	28-13	41	0-2	4-0	0-2	0-1	3-1	9-1	4-3	2-0	4-0	2-3
Terell Smith	30-4	34	-	1-0	2-0	4-0	6-1	3-0	3-1	5-1	4-0	2-1
Braelen Oliver	11-19	30	1-1	-	1-2	0-2	1-6	8-2	0-2	0-1	0-1	0-2
Kyler Baugh	8-21	29	0-3	-	1-2	0-2	1-3	2-3	2-1	1-1	1-3	0-3
Beanie Bishop	17-8	25	2-0	1-0	3-1	-	1-2	4-2	4-1	0-1	0-1	2-0
Thomas Rush	14-11	25	1-2	1-1	1-1	3-1	2-1	1-1	3-1	1-0	0-3	1-0
Justin Walley	16-7	23	1-1	1-0	2-1	3-0	4-2	1-1	1-0	-	1-0	2-2
Michael Dixon	8-13	21	0-2	0-1	0-2	1-1	1-1	3-1	1-1	1-0	0-1	1-3
Danny Striggow	11-6	17	2-1	-	1-1	-	3-1	4-1	-	1-1	0-1	DNP
Jalen Logan-Redding	7-8	15	0-2	1-1	-	0-1	-	0-1	2-2	2-0	1-0	1-1
Trill Carter	7-7	14	1-1	-	0-1	0-1	2-2	0-1	1-1	-	3-0	-
Jah Joyner	8-4	12	1-0	1-1	-	-	-	3-0	0-1	1-1	2-0	0-1
Donald Willis	7-5	12	-	1-0	0-2	1-2	-	3-0	0-1	-	-	2-0
Ryan Stapp	10-1	11	-	2-1	1-0	2-0	3-0	-	-	-	DNP	2-0
Derik LeCaptain	7-2	9	-	3-0	1-2	-	1-0	-	-	2-0	-	-
Lucas Finnessy	3-2	5	-	-	0-1	-	-	1-0	-	-	1-0	1-1
Jalen Glaze	3-2	5	0-1	1-0	-	1-0	-	DNP	-	-	-	1-1
Darnell Jefferies	3-2	5	-	-	-	1-0	-	0-1	1-1	-	1-0	-
Gage Keys	2-3	5	1-0	-	-	1-0	0-3	-	DNP	DNP	DNP	DNP
Darius Green	3-1	4	-	-	2-0	0-1	1-0	-	-	-	-	-
Deven Eastern	2-2	4	0-1	1-1	1-0	-	DNP	DNP	DNP	-	-	-
Lorenza Surgers	2-2	4	-	0-1	2-1	-	DNP	DNP	DNP	-	DNP	-
Josh Aune	3-0	3	1-0	1-0	1-0	-	-	-	-	-	-	-
Tariq Watson	2-0	2	DNP	2-0	DNP	DNP	DNP	DNP	DNP	DNP	DNP	DNP
Brevyn Spann-Ford	1-1	2	-	-	-	-	1-0	-	0-1	-	-	-
Coleman Bryson	1-1	2	-	0-1	1-0	-	DNP	DNP	DNP	DNP	DNP	DNP
Austin Booker	1-1	2	DNP	DNP	1-0	DNP	DNP	DNP	DNP	-	-	0-1
Devon Williams	0-2	2	-	0-1	0-1	DNP	DNP	DNP	-	DNP	-	DNP
Logan Richter	0-2	2	DNP	-	0-1	-	DNP	-	0-1	-	-	-
Brady Weeks	1-0	1	-	-	-	-	-	1-0	-	-	-	-
Anthony Smith	1-0	1	1-0	-	DNP	DNP	DNP	DNP	DNP	DNP	DNP	DNP
Dylan Wright	1-0	1	-	-	-	-	1-0	-	DNP	-	-	-
Mohamed Ibrahim	1-0	1	-	-	-	-	DNP	-	-	-	-	1-0
Jacob Schuster	0-1	1	0-1	-	-	DNP	DNP	DNP	DNP	-	DNP	-
Athan Kaliakmanis	0-1	1	-	-	-	-	DNP	-	0-1	DNP	-	-



2022-23 Minnesota Football Returns Game-by-Game All games

Punt Returns

Player	No-Yds	NMSU	wiu	CU	MSU	Purdue	Illini	PSU	RU	Nebr	NU
Quentin Redding	11-75	-	-	3-14	1-3	2-24	-	-	1-0	3-28	1-6

Kick Returns

Player	No-Yds	NMSU	WIU	CU	MSU	Purdue	Illini	PSU	RU	Nebr	NU
Quentin Redding	13-309	1-22	1-23	-	-	1-25	5-151	2-39	-	2-43	1-6
Derik LeCaptain	1-17	-	-	-	-	-	1-17	-	-	-	-

Interceptions Returns

Player	No-Yds	NMSU	WIU	CU	MSU	Purdue	Illini	PSU	RU	Nebr	NU
Tyler Nubin	4-43	-	-	-	-	1-0	-	-	2-32	-	1-11
Justin Walley	2-37	-	-	-	1-0	-	-	1-37	-	-	-
Terell Smith	2-8	1-0	-	-	-	-	-	-	-	1-8	-
Jordan Howden	2-0	-	1-0	-	-	1-0	-	-	-	-	-
Ryan Stapp	1-8	-	-	-	-	-	-	-	-	DNP	1-8
Danny Striggow	1-7	-	-	-	1-7	-	-	-	-	-	DNP

Fumble Returns

Player	No-Yds	NMSU	WIU	CU	MSU	Purdue	Illini	PSU	RU	Nebr	NU
Jalen Logan-Redding	2-0	-	-	1-0	-	1-0	-	-	-	-	-
Justin Walley	1-5	-	-	-	1-5	-	-	-	-	-	-
Jah Joyner	1-0	-	-	-	-	-	-	-	1-0	-	-



			r	1						-		
Player	UA-A	Total	NMSU	WIU	CU	MSU	Purdue	Illini	PSU	RU	Nebr	NU
Danny Striggow	4-1	4.5	1.0-10	-	1.0-9	-	1.0-2	1.0-3	-	0.5-2	-	DNP
Mariano Sori-Marin	4-1	4.5	-	1.0-2	1.0-1	-	1.0-1	-	-	-	1.5-5	-
Cody Lindenberg	4-0	4.0	-	1.0-2	-	-	-	1.0-4	-	1.0-1	1.0-2	-
Terell Smith	3-1	3.5	-	1.0-2	1.0-14	-	-	-	-	-	-	1.5-3
Jalen Logan-Redding	3-0	3.0	-	1.0-14	-	-	-	-	1.0-2	1.0-1	-	-
Jordan Howden	2-1	2.5	-	1.0-2	-	-	-	-	1.0-2	-	-	0.5-1
Tyler Nubin	2-0	2.0	-	-	-	-	-	2.0-6	-	-	-	-
Jah Joyner	1-2	2.0	-	-	-	-	-	1.0-3	-	0.5-2	-	0.5-3
Trill Carter	1-1	1.5	-	-	-	-	1.0-1	0.5-1	-	-	-	-
Braelen Oliver	1-1	1.5	-	-	-	-	-	1.0-1	-	-	-	0.5-2
Michael Dixon	1-1	1.5	-	-	-	-	-	1.0-2	-	-	0.5-0	-
Thomas Rush	1-1	1.5	1.0-10	-	-	-	-	-	-	-	0.5-1	-
Ryan Stapp	1-0	1.0	-	-	-	1.0-8	-	-	-	-	DNP	-
Austin Booker	1-0	1.0	DNP	DNP	1.0-1	DNP	DNP	DNP	DNP	-	-	-
Josh Aune	1-0	1.0	1.0-2	-	-	-	-	-	-	-	-	-
Lucas Finnessy	1-0	1.0	-	-	-	-	-	-	-	-	1.0-1	-
Deven Eastern	1-0	1.0	-	1.0-1	-	-	DNP	DNP	DNP	-	-	-
Beanie Bishop	1-0	1.0	-	-	-	-	-	-	-	-	-	1.0-5
Lorenza Surgers	1-0	1.0	-	-	1.0-1	-	DNP	DNP	DNP	-	DNP	-
Kyler Baugh	0-2	1.0	-	-	-	-	-	0.5-0	-	-	0.5-1	-

2022-23 Minnesota Football Tackles For Loss Game-by-Game All games



2022-23 Minnesota Football Sacks Game-by-Game All games

Player	UA-A	Total	NMSU	WIU	CU	MSU	Purdue	Illini	PSU	RU	Nebr	NU
Danny Striggow	3-1	3.5	1-10	-	1-9	-	1-2	-	-	0.5-2	-	DNP
Thomas Rush	1-1	1.5	1-10	-	-	-	-	-	-	-	0.5-1	-
Trill Carter	1-0	1	-	-	-	-	1-1	-	-	-	-	-
Terell Smith	1-0	1	-	-	1-14	-	-	-	-	-	-	-
Beanie Bishop	1-0	1	-	-	-	-	-	-	-	-	-	1-5
Ryan Stapp	1-0	1	-	-	-	1-8	-	-	-	-	DNP	-
Cody Lindenberg	1-0	1	-	-	-	-	-	-	-	-	1-2	-
Lucas Finnessy	1-0	1	-	-	-	-	-	-	-	-	1-1	-
Mariano Sori-Marin	1-0	1	-	-	-	-	-	-	-	-	1-4	-
Jalen Logan-Redding	1-0	1	-	1-14	-	-	-	-	-	-	-	-
Lorenza Surgers	1-0	1	-	-	1-1	-	DNP	DNP	DNP	-	DNP	-
Jah Joyner	0-2	1	-	-	-	-	-	-	-	0.5-2	-	0.5-3
Braelen Oliver	0-1	0.5	-	-	-	-	-	-	-	-	-	0.5-2
Kyler Baugh	0-1	0.5	-	-	-	-	-	-	-	-	0.5-1	-



2022-23 Minnesota Football **Games Played** All games

	Player	GP-GS		WIU	CU		Purdue	Illini	PSU	RU	Nebr	NU		Player	GP-GS	NMSU	WIU	CU	MSU	Purdue		PSU	RU	Nebr	NU
)	Jalen Glaze	9/0	XXX	XXX	XXX	XXX	XXX		XXX	XXX	XXX	XXX	45	Cody Lindenberg	10/3	XXX	XXX	XXX	XXX	XXX	XXX	XXX	START	START	STAP
0	Lemeke Brockington	10/2	XXX	XXX	XXX	XXX	XXX	XXX	XXX	START	START	XXX	46		10/0	XXX	XXX	XXX	XXX	XXX	XXX	XXX	XXX	XXX	XXX
1	Trill Carter	10/10	START	START	START	START	START	START	START	START	START	START	47	Hayden Schwartz	1/0		XXX								
1	Ike White	2/0	XXX	XXX									48		0/0										
2	Tanner Morgan	8/8	START	START	START	START	START	START		START	START		49	Austin Sullivan	0/0										
2	Gage Keys	6/0	XXX	XXX	XXX	XXX	XXX	XXX					50	JJ Guedet	5/0	XXX	XXX	XXX	XXX						XXX
3	Trey Potts	9/1	XXX	XXX	XXX	XXX	START		XXX	XXX	XXX	XXX	52	Luther McCoy	1/0		XXX								
3	Austin Booker	4/0			XXX					XXX	XXX	XXX	52	Spencer Alvarez	0/0										
4	Terell Smith	10/10	START	START	START	START	START	START	START	START	START	START	55	Karter Shaw	10/0	XXX	XXX	XXX	XXX	XXX	XXX	XXX	XXX	XXX	XXX
5	Dylan Wright	9/4	XXX	START	XXX	START	START	START		XXX	XXX	XXX	55	Mariano Sori-Marin	10/10	START	START	START	START	START	START	START	START	START	STAR
5	Justin Walley	10/10	START	START	START	START	START	START	START	START	START	START	57	Cameron James	0/0										
6	Miles Fleming	2/0		XXX	XXX								58	Jackson Hunter	1/0	XXX									
6	lacob Knuth	0/0											59	Tony Nelson	0/0										
7	Beanie Bishop	10/0	XXX	XXX	XXX	XXX	XXX	XXX	XXX	XXX	XXX	XXX	60		10/10	START	START	START	START	START	START	START	START	START	STAR
7	Chris Autman-Bell	3/3	START	START	START								62	Jacob Schuster	5/0	XXX	ххх	XXX					ххх		XXX
8	Thomas Rush	10/10	START	START	START	START	START	START	START	START	START	START	65		10/10	START	START	START	START	START	START	START	START	START	STAR
8	Athan Kaliakmanis	8/2	XXX	XXX	XXX	XXX		XXX	START	Junit	XXX	START	66	Nathan Boe	10/0	XXX	XXX	XXX	XXX	XXX	XXX	XXX	XXX	XXX	XXX
9	Daniel Jackson	8/7		7,7,7	XXX	START	START	START	START	START	START	START	68		3/0	XXX	XXX	XXX			7000		7000		7000
11	1 1	10/3	START	START	XXX	XXX	XXX	XXX	XXX	START	XXX	XXX	69	· · · · · · · · · · · · · · · · · · ·	10/10	START	START	START	START	START	START	START	START	START	STAR
12		7/0	XXX	XXX	XXX	XXX	XXX		XXX		-	XXX	70		0/0						JIAN		JIAN		JIAN
12		10/0	XXX	XXX	XXX	XXX	XXX	 XXX	XXX	 XXX	 XXX	XXX	70		10/0	 XXX	XXX	XXX	 XXX	 XXX	XXX	 XXX	XXX	 XXX	XXX
12				XXX	XXX		1		XXX	~~~	XXX	1		Tyrell Lawrence	0/0			1	1				~~~~		
		5/0	XXX	1									75		5/0	 XXX	 XXX	 XXX	 XXX						 XXX
13		2/0			XXX						XXX			1 / · · · · · · ·				-		CTADT.	CTADT	CTADT	CTADT.		
14	1	10/9	START	START	START	START	START	START	START	XXX	START	START	76		10/10	START	START	START	START	START	START	START	START	START	STAR
14		0/0											77	Quinn Carroll	10/10	START	START	START	START	START	START	START	START	START	STAR
15		10/5	XXX	XXX	START	START	START	START	START	XXX	XXX	XXX	78		0/0										
16		4/0	XXX	XXX	XXX	XXX							79		1/0		ХХХ								
17		10/1	XXX	XXX	XXX	XXX	START	XXX	XXX	XXX	XXX	XXX		Dino Kaliakmanis	4/0	XXX	XXX	XXX	XXX						
17		0/0											80	Anthony Smith	2/0	XXX	XXX								
18	Clay Geary	10/2	XXX	XXX	START	XXX	XXX	XXX	XXX	XXX	XXX	START		Quentin Redding	10/0	XXX	XXX	XXX	XXX	XXX	XXX	XXX	XXX	XXX	XXX
18	Rhyland Kelly	1/0		XXX									82	Wyatt Schroeder	4/0	XXX	XXX	XXX	XXX						
19	Samuel Pickerign	0/0											84	Jack DiSano	0/0										
19	Joey Gerlach	0/0											85	Frank Bierman	0/0										
20	Cole Berghorn	0/0											86	Jameson Geers	6/0	XXX	XXX	XXX	XXX					XXX	XXX
21	Bryce Williams	10/0	XXX	XXX	XXX	XXX	XXX	XXX	XXX	XXX	XXX	XXX	87	Nick Kallerup	10/2	START	ХХХ	XXX	XXX	XXX	XXX	START	XXX	XXX	XXX
21	Steven Ortiz Jr.	1/0		XXX									88	Brevyn Spann-Ford	10/10	START	START	START	START	START	START	START	START	START	STAR
22	Ryan Stapp	9/0	XXX	ххх	XXX	ххх	XXX	ххх	XXX	XXX		XXX	89	Nate Becker	3/0		ххх	XXX							ХХХ
22		10/10	START	START	START	START	START	START	START	START	START	START	89	Nathan Jones	0/0										
23		10/10	START	START	START	START	START	START	START	START	START	START	90	Darnell Jefferies	10/0	XXX	XXX	XXX	XXX	XXX	XXX	XXX	XXX	XXX	XXX
24		9/9	START	START	START	START		START	START	START	START	START	91	1 1	7/0	XXX	XXX	XXX	XXX				XXX	XXX	XXX
24		1/0		XXX									92	Danny Striggow	9/0	XXX	XXX	XXX	XXX	XXX	XXX	XXX	XXX	XXX	
25		9/0		XXX	XXX	XXX	XXX	XXX	XXX	XXX	XXX	XXX		Kyler Baugh	10/10	START	START	START	START	START	START	START	START	START	STAR
25		0/0											95	Matthew Trickett	10/10	XXX	XXX	XXX	XXX	XXX	XXX	XXX	XXX	XXX	XXX
26		0/0		1								1	96		8/0		XXX	XXX	XXX		XXX	XXX	XXX	XXX	XXX
26		1/0										 XXX	96	Mark Crawford	10/0	 XXX	XXX	XXX	XXX	XXX	XXX	XXX	XXX	XXX	XXX
							CTADT		CTADT		CTADT	-		1											
27		10/10	START	START	START	START	START	START	START	START	START	START	97		10/9 0/0	START	START	START	START	XXX	START	START	START	START	STAR
28		0/0											98												
28		0/0											99		6/0	XXX	XXX	XXX	XXX				XXX		XXX
29		10/0	XXX	XXX	XXX	XXX	XXX	XXX	XXX	XXX	XXX	XXX	99	Dragan Kesich	10/0	XXX	XXX	XXX	XXX	XXX	XXX	XXX	XXX	XXX	XXX
30		8/0	XXX	XXX	XXX	XXX	XXX	XXX	XXX	XXX															
32		2/0						XXX			XXX														
33	1	2/0	XXX	XXX																					
34		0/0																							
35	Derik LeCaptain	10/0	XXX	XXX	XXX	XXX	XXX	XXX	XXX	XXX	XXX	XXX													
36	Ryan Shamburger	0/0																							
37	Brady Weeks	10/0	XXX	XXX	XXX	XXX	XXX	XXX	XXX	XXX	XXX	XXX													
41	1 1	0/0																							
42		0/0																							
43		1/0										XXX													
	Tyler Stolsky	0/0																							

44 Tyler Stolsky



2022-23 Minnesota Football Team Game-by-Game All games

			Rushi	ng		R	eceivi	ng		Pas	sing			Kio	k Re	tur	ns	Pur	nt Re	etu	rns	tot
Date	Opponent	no.	yds	td	lg	no.	yds	td	lg	cmp-att-int	yds	td	lg	no.	yds	td	lg	no.	yds	td	lg	off
09/01/2022	New Mexico St.	57	297	5	16	16	188	0	26	16-23-0	188	0	26	1	22	0	22	0	0	0	0	485
09/10/2022	Western III.	52	307	7	30	18	372	1	54	18-25-0	372	1	54	1	23	0	23	0	0	0	0	679
09/17/2022	Colorado	52	334	4	34	12	166	3	39	12-20-1	166	3	39	0	0	0	0	3	14	0	8	500
09/24/2022	at Michigan St.	48	240	1	21	23	268	3	26	23-26-0	268	3	26	0	0	0	0	1	3	0	3	508
10/01/2022	Purdue	26	44	1	9	18	257	0	66	18-33-3	257	0	66	1	25	0	25	2	24	0	20	301
10/15/2022	at Illinois	24	142	2	44	6	38	0	11	6-18-3	38	0	11	6	168	0	92	0	0	0	0	180
10/22/2022	at Penn St.	46	165	1	16	9	175	1	49	9-22-1	175	1	49	2	39	0	23	0	0	0	0	340
10/29/2022	Rutgers	53	253	4	40	14	122	0	21	14-21-0	122	0	21	0	0	0	0	1	0	0	0	375
11/05/2022	at Nebraska	45	125	2	16	12	175	0	45	12-20-0	175	0	45	2	43	0	25	3	28	0	14	300
11/12/2022	Northwestern	58	302	4	21	7	64	0	19	7-13-0	64	0	19	1	6	0	6	1	6	0	6	366
Minnesota		461	2209	31	44	135	1825	8	66	135-221-8	1825	8	66	14	326	0	92	11	75	0	20	4034
Opponents		281	1068	6	68	164	1672	8	49	164-286-12	1672	8	49	6	123	0	35	6	3	0	11	2740

Minnesota Averages

Games	Avg/ rush	Avg/ catch	Pass effic	KR avg	PR avg	All purpose avg/game	Total offense avg/game
10	4.8	13.5	135.2	23.3	6.8	453.8	403.4

			Т	ackle	S	Sacks	Fι	mble	Pass D)efer	ıse	blkd	PAT a	ttemp	ots		off	
Date	Opponent	ua	a	total	tfl-yds	no-yds	ff	fr-yds	int-yds	qbh	brup	kick	kick	rush	rcv	saf	t/o	pts
09/01/2022	New Mexico St.	14	22	36	3.0-22	2-20	0	0-0	1-0	0	2	0	5-5	0	0	0	0	38
09/10/2022	Western III.	28	14	42	6.0-23	1-14	0	0-0	1-0	5	0	0	8-8	0	0	0	7	62
09/17/2022	Colorado	27	24	51	5.0-26	3-24	1	1-0	0-0	0	9	0	7-7	0	0	0	0	49
09/24/2022	at Michigan St.	21	24	45	1.0-8	1-8	1	1-5	2-7	0	1	0	4-4	0	0	0	14	34
10/01/2022	Purdue	40	30	70	3.0-4	2-3	1	1-0	2-0	2	6	0	1-1	0	0	0	3	10
10/15/2022	at Illinois	59	26	85	8.0-20	0-0	0	0-0	0-0	0	1	0	2-2	0	0	0	0	14
10/22/2022	at Penn St.	35	32	67	2.0-4	0-0	0	0-0	1-37	2	2	0	2-2	0	0	0	3	17
10/29/2022	Rutgers	23	12	35	3.0-6	1-4	0	1-0	2-32	0	1	0	4-4	0	0	0	14	31
11/05/2022	at Nebraska	30	20	50	5.0-10	4-9	0	0-0	1-8	3	4	0	2-2	0	0	0	7	20
11/12/2022	Northwestern	27	24	51	4.0-14	2-10	0	0-0	2-19	3	3	0	4-4	0	0	0	3	31
Minnesota		304	228	532	40.0-137	16-92	3	4-5	12-103	15	29	0	39-39	0	0	0	51	306
Opponents	l .	389	362	751	42.0-133	10-62	4	3-0	8-78	18	30	1	14-14	0	0	0	7	131

					Punt	ting					Field	l Goa	ls		Kic	koffs		
Date	Opponent	no.	yds	avg	long	blkd	tb	fc	50+	i20	md-att	long	blkd	no.	yds	avg	tb	ob
09/01/2022	New Mexico St.	1	31	31.0	31	0	0	1	0	1	1-1	26	0	7	455	65.0	7	0
09/10/2022	Western III.	1	46	46.0	46	0	0	1	0	1	2-2	46	0	11	671	61.0	8	0
09/17/2022	Colorado	1	24	24.0	24	0	0	0	0	0	0-0	0	0	8	517	64.6	7	0
09/24/2022	at Michigan St.	0	0	0.0	0	0	0	0	0	0	2-2	26	0	7	455	65.0	7	0
10/01/2022	Purdue	5	215	43.0	46	0	0	2	0	1	1-2	45	0	3	193	64.3	2	0
10/15/2022	at Illinois	4	161	40.3	44	0	1	2	0	1	0-0	0	0	3	190	63.3	2	0
10/22/2022	at Penn St.	7	299	42.7	53	1	0	1	3	2	1-1	35	0	3	195	65.0	3	0
10/29/2022	Rutgers	4	157	39.3	52	0	2	2	1	1	1-1	31	0	6	390	65.0	5	0
11/05/2022	at Nebraska	6	222	37.0	45	0	0	5	0	3	2-2	49	0	5	325	65.0	5	0
11/12/2022	Northwestern	5	197	39.4	44	0	0	2	0	2	1-1	41	0	6	390	65.0	4	0
Minnesota		34	1352	39.8	53	1	3	16	4	12	11-12	49	0	59	3781	64.1	50	0
Opponents		52	2321	44.6	77	0	4	21	13	5	11-11	47	0	35	2159	61.7	12	1



2022-23 Minnesota Football Opponents Game-by-Game All games

			Rushir	ng		R	eceivi	ng		Pas	sing			Kio	k Re	tur	ns	Pur	nt Re	etu	rns	tot
Date	Opponent	no.	yds	td	lg	no.	yds	td	lg	cmp-att-int	yds	td	lg	no.	yds	td	lg	no.	yds	td	lg	off
09/01/2022	New Mexico St.	21	38	0	10	4	53	0	34	4-12-1	53	0	34	0	0	0	0	0	0	0	0	91
09/10/2022	Western III.	19	35	0	14	16	159	1	38	16-32-1	159	1	38	2	50	0	35	0	0	0	0	194
09/17/2022	Colorado	34	136	0	18	10	90	1	28	10-24-0	90	1	28	1	19	0	19	0	0	0	0	226
09/24/2022	at Michigan St.	14	38	0	9	23	202	1	27	23-31-2	202	1	27	0	0	0	0	0	0	0	0	240
10/01/2022	Purdue	27	160	2	68	27	199	0	28	27-40-2	199	0	28	1	20	0	20	1	11	0	11	359
10/15/2022	at Illinois	54	220	1	23	25	252	1	40	25-32-0	252	1	40	1	18	0	18	1	0	0	0	472
10/22/2022	at Penn St.	34	175	2	30	24	304	4	38	24-33-1	304	4	38	0	0	0	0	2	-4	0	0	479
10/29/2022	Rutgers	21	48	0	14	9	86	0	18	9-24-2	86	0	18	1	16	0	16	0	0	0	0	134
11/05/2022	at Nebraska	35	146	1	36	11	121	0	32	11-26-1	121	0	32	0	0	0	0	0	0	0	0	267
11/12/2022	Northwestern	22	72	0	23	15	206	0	49	15-32-2	206	0	49	0	0	0	0	2	-4	0	0	278
Opponents		281	1068	6	68	164	1672	8	49	164-286-12	1672	8	49	6	123	0	35	6	3	0	11	2740
Minnesota		461	2209	31	44	135	1825	8	66	135-221-8	1825	8	66	14	326	0	92	11	75	0	20	4034

Opponents Averages

G	Games	Avg/ rush	Avg/ catch	Pass effic	KR avg	PR avg	All purpose avg/game	Total offense avg/game
	10	3.8	10.2	107.3	20.5	0.5	294.4	274.0

			Т	ackle	S	Sacks	Fu	mble	Pass D	Defer	ıse	blkd	PAT a	ttemp	ots		off	
Date	Opponent	ua	a	total	tfl-yds	no-yds	ff	fr-yds	int-yds	qbh	brup	kick	kick	rush	rcv	saf	t/o	pts
09/01/2022	New Mexico St.	55	26	81	1.0-1	0-0	0	0-0	0-0	2	2	0	0-0	0	0	0	0	0
09/10/2022	Western III.	38	50	88	4.0-5	0-0	1	1-0	0-0	0	3	0	1-1	0	0	0	0	10
09/17/2022	Colorado	49	20	69	6.0-21	2-11	0	0-0	1-0	1	2	0	1-1	0	0	0	0	7
09/24/2022	at Michigan St.	37	56	93	3.0-8	0-0	1	1-0	0-0	0	2	0	1-1	0	0	0	0	7
10/01/2022	Purdue	34	24	58	7.0-23	2-10	1	0-0	3-43	0	6	0	2-2	0	0	0	0	20
10/15/2022	at Illinois	23	20	43	3.0-16	2-14	0	0-0	3-0	5	5	0	2-2	0	0	0	0	26
10/22/2022	at Penn St.	34	36	70	7.0-17	1-1	0	0-0	1-35	6	6	1	6-6	0	0	0	7	45
10/29/2022	Rutgers	36	52	88	2.0-2	0-0	0	0-0	0-0	1	2	0	0-0	0	0	0	0	0
11/05/2022	at Nebraska	35	44	79	8.0-36	3-26	0	0-0	0-0	3	2	0	1-1	0	0	0	0	13
11/12/2022	Northwestern	48	34	82	1.0-4	0-0	1	1-0	0-0	0	0	0	0-0	0	0	0	0	3
Opponents		389	362	751	42.0-133	10-62	4	3-0	8-78	18	30	1	14-14	0	0	0	7	131
Minnesota		304	228	532	40.0-137	16-92	3	4-5	12-103	15	29	0	39-39	0	0	0	51	306

					Punt	ting					Field	d Goa	ls		Kic	koffs		
Date	Opponent	no.	yds	avg	long	blkd	tb	fc	50+	i20	md-att	long	blkd	no.	yds	avg	tb	ob
09/01/2022	New Mexico St.	6	246	41.0	48	0	0	5	0	0	0-0	0	0	1	64	64.0	0	0
09/10/2022	Western III.	8	342	42.8	64	0	0	3	1	1	1-1	47	0	3	191	63.7	1	1
09/17/2022	Colorado	6	227	37.8	47	0	0	1	0	1	0-0	0	0	2	130	65.0	2	0
09/24/2022	at Michigan St.	4	203	50.8	55	0	1	2	2	0	0-0	0	0	2	123	61.5	0	0
10/01/2022	Purdue	5	233	46.6	54	0	2	1	3	1	2-2	43	0	5	325	65.0	4	0
10/15/2022	at Illinois	3	119	39.7	47	0	0	2	0	0	4-4	31	0	7	383	54.7	0	0
10/22/2022	at Penn St.	4	169	42.3	48	0	0	2	0	0	1-1	41	0	8	522	65.3	4	0
10/29/2022	Rutgers	5	256	51.2	77	0	0	2	2	2	0-0	0	0	1	59	59.0	0	0
11/05/2022	at Nebraska	6	333	55.5	61	0	1	1	5	0	2-2	26	0	4	254	63.5	1	0
11/12/2022	Northwestern	5	193	38.6	44	0	0	2	0	0	1-1	35	0	2	108	54.0	0	0
Opponents		52	2321	44.6	77	0	4	21	13	5	11-11	47	0	35	2159	61.7	12	1
Minnesota		34	1352	39.8	53	1	3	16	4	12	11-12	49	0	59	3781	64.1	50	0

NC	Ą

3rd-Down Conversions

2022-23 Minnesota Football By Quarter Statistics All games

Date	Opponent		So	ore	Over	all	1	1st C)tr	2n	d	Qtr	3rd	Qtr	4tl	n Qtr	Over	rtime
	New Mexico St.	W		38-0	11-14	78.6			100.0	4-		80.0		100.0		· ·		
09/10/2022		W	1	2-10	7-11	63.6	_	2-3	66.7	2-		66.7	0-0					
09/17/2022		W	-		13-15	86.7	_		100.0	4-	-	80.0		100.0	-			
	at Michigan St.	W	-		10-12		_		100.0	3-	-	75.0	2-2					
10/01/2022		-	-)-20	4-12	33.3		0-2	0.0	2-		40.0	2-3					
10/15/2022		L	14	-26	2-7	28.6	5	0-1	0.0	1-	1	100.0	1-3	33.3	0-	2 0.0	0-0	0.0
10/22/2022		L	17	-45	2-13	15.4		0-3	0.0	1-	4	25.0	0-2	0.0	1-	4 25.0		-
10/29/2022		W		31-0	12-18	66.7		4-4	100.0	3-	5	60.0	3-5	60.0	2-	4 50.0	0-0	0.0
	at Nebraska	W	20)-13	3-11	27.3		1-2	50.0	1-	4	25.0	0-2	0.0	1-	3 33.3	3 0-0	0.0
	Northwestern	W	3	31-3	6-13	46.2	2	0-2	0.0	0-	2	0.0	3-5	60.0	3-	4 75.0	0-0	0.0
	Minnesota	-		70	-126	55.6	15-	-25	60.0	21-3	8	55.3	17-28	60.7	17-3	5 48.6	5 O-O	0.0
	Opponents				-122			30	30.0	7-3		19.4	8-26	1				1
		_	_												-			
	Conversions		_															
Date	Opponent			Score	0	vera	11	19	st Qtr	2	n	d Qtr	3rd	Qtr	4th	Qtr	Over	time
09/01/2022	New Mexico S	st.	W	38-0	0-	-0	0.0	0-0	0	.0 0-	0	0.0	0-0	0.0	0-0	0.0	0-0	0.0
09/10/2022	Western III.		W	62-10	1.	-1 1	0.00	1-1	100	.0 0-	0	0.0	0-0	0.0	0-0	0.0	0-0	0.0
09/17/2022	Colorado		W	49-7	0-	-1	0.0	0-0	0	.0 0-	0	0.0	0-0	0.0	0-1	0.0	0-0	0.0
09/24/2022	at Michigan S	t.	W	34-7	0-	-0	0.0	0-0	0.	.0 0-	0	0.0	0-0	0.0	0-0	0.0	0-0	0.0
10/01/2022	Purdue		L	10-20	0-	-1	0.0	0-1	0.	.0 0-	0	0.0	0-0	0.0	0-0	0.0	0-0	0.0
10/15/2022			L	14-26	1.	1 1	0.0	0-0	0	.0 0-	0	0.0	0-0	0.0	1-1	100.0	0-0	0.0
	at Penn St.	-	L	17-45	2.		56.7	0-0			-	0.0	0-0	0.0	2-3	66.7	0-0	0.0
10/29/2022		_	W	31-0	-	1 1		0-0			_	100.0	0-0	0.0	0-0	0.0	0-0	0.0
	at Nebraska	-	w	20-13	0.		0.0	0-0				0.0	0-0	0.0	0-0	0.0	0-0	0.0
	Northwestern		W	31-3		-0	0.0	0-0	-		-	0.0	0-0	0.0	0-0	0.0	0-0	0.0
11/12/2022			~~	51-5	5-		0.0 52.5	1-2			-	100.0	0-0	0.0	3-5	60.0	0-0	0.0
	Minnesota				12-2		52.5 57.1	2-4			- 1	33.3			3-5 7-10	70.0	0-0	0.0
	Opponents				12-2)/.I	2-4	50.	0 1	5	33.3	2-4	50.0	7-10	70.0	0-0	0.0
Time of Po	ssession																	
Date	Opponent				Sco	re	Ove	rall	1st	Qtr		2nd Qt	r 3r	d Qtr	4th	Qtr	Over	time
09/01/2022			t	W	38	-0	44	:24		4:23		17:40		13:23		3:58	0	00:00
09/10/2022				W	62-1):13		8:48		11:29		08:03):53		0:00
09/17/2022		•		w	49			5:07		2:11	_	10:12		06:29		7:15		0:00
09/17/2022		n C+	+	W	34			2:29		0:11	_	10:12		06:53		1:38		0:00
		1 31	ι.	L	34 10-2			::29 7:38		5:10		09:03		06:53		+:38 5:18		0:00
10/01/2022				_		-					_							
10/15/2022				L	14-2			9:56		5:22		04:50		05:55		3:43		00:00
10/22/2022			_	L	17-4	_		.:30		8:06		06:10		06:17):51		00:00
10/29/2022	5			W	31			.:02		0:00		20:10		10:12):34		00:00
11/05/2022		a		W	20-1	-	-	:41		2:05		12:42		09:07):47		00:00
11/12/2022	Northwest	ern		W	31	-3	40):22	0	6:57		11:23	3	04:30	1	7:32	0	00:00
	Minnesot	a			Tot	al	357	:22	63	3:13		114:44	1 7	78:56	100	:29	0	0:00
						g.	35	:44	06	5:19		11:28	3 (07:54	10	:03	0	0:00
	Opponent	s			Tot	al	242	:31	54	l:11		67:51	L 4	15:19	75	:10	0	0:00
					Av	g.	24	:15	05	5:25		06:47	7 (04:32	07	:31	0	0:00
			-								-							
NCAA					20)22-:	23 M	inne	esota	Foo	tb	all						

Minnesota Inside Opponent Red-Zone

				Times	Times	Total		Rush	Pass	FGs	F	ailed to	o se	core in	side	RZ
Date	Opponent		Score	In RZ	Scored	Pts	TDs	TDs	TDs	Made	FGA	Down	Int	Fumb	Half	Game
09/01/2022	New Mexico St.	W	38-0	6	6	38	5	5	0	1	1	0	0	0	0	0
09/10/2022	Western III.	W	62-10	7	7	45	6	6	0	1	1	0	0	0	0	0
09/17/2022	Colorado	W	49-7	6	5	35	5	3	2	0	0	0	1	0	0	0
09/24/2022	at Michigan St.	W	34-7	5	5	27	3	1	2	2	2	0	0	0	0	0
10/01/2022	Purdue	L	10-20	3	1	7	1	1	0	0	1	0	1	0	0	0
10/15/2022	at Illinois	L	14-26	2	2	14	2	2	0	0	0	0	0	0	0	0
10/22/2022	at Penn St.	L	17-45	4	3	17	2	1	1	1	1	1	0	0	0	0
10/29/2022	Rutgers	W	31-0	4	4	24	3	3	0	1	1	0	0	0	0	0
11/05/2022	at Nebraska	W	20-13	2	2	14	2	2	0	0	0	0	0	0	0	0
11/12/2022	Northwestern	W	31-3	4	4	28	4	4	0	0	0	0	0	0	0	0
	Totals 39 of 43	3 (9	0.7%)	43	39	249	33	28	5	6	7	1	2	0	0	0

Opponents Inside Minnesota Red-Zone

				Times	Times	Total		Rush	Pass	FGs	F	ailed to	o se	core in	side	RZ
Date	Opponent		Score	In RZ	Scored	Pts	TDs	TDs	TDs	Made	FGA	Down	Int	Fumb	Half	Game
09/01/2022	New Mexico St.	W	38-0	0	0	0	0	0	0	0	0	0	0	0	0	0
09/10/2022	Western III.	W	62-10	1	1	3	0	0	0	1	1	0	0	0	0	0
09/17/2022	Colorado	W	49-7	1	1	7	1	0	1	0	0	0	0	0	0	0
09/24/2022	Michigan St.	W	34-7	1	0	0	0	0	0	0	0	0	0	1	0	0
10/01/2022	Purdue	L	10-20	3	3	17	2	2	0	1	1	0	0	0	0	0
10/15/2022	Illinois	L	14-26	5	5	19	1	1	0	4	4	0	0	0	0	0
10/22/2022	Penn St.	L	17-45	3	3	21	3	1	2	0	0	0	0	0	0	0
10/29/2022	Rutgers	W	31-0	0	0	0	0	0	0	0	0	0	0	0	0	0
11/05/2022	Nebraska	W	20-13	3	3	13	1	1	0	2	2	0	0	0	0	0
11/12/2022	Northwestern	W	31-3	2	1	3	0	0	0	1	1	1	0	0	0	0
	Totals 17 of 19	ə (8	9.5%)	19	17	83	8	5	3	9	9	1	0	1	0	0



2022-23 Minnesota Football Individual Game Highs All games

RUSHES	36	Mohamed Ibrahim vs Northwestern (11/12/2022)
	36	Mohamed Ibrahim vs Rutgers (10/29/2022)
YARDS RUSHING	202	Mohamed Ibrahim vs Colorado (09/17/2022)
TD RUSHES	3	Mohamed Ibrahim vs Northwestern (11/12/2022)
	3	Mohamed Ibrahim vs Rutgers (10/29/2022)
	3	Mohamed Ibrahim vs Colorado (09/17/2022)
LONG RUSH	44	Mohamed Ibrahim at Illinois (10/15/2022)
PASS ATTEMPTS	33	Tanner Morgan vs Purdue (10/01/2022)
PASS COMPLETIONS	23	Tanner Morgan at Michigan St. (09/24/2022)
YARDS PASSING	287	Tanner Morgan vs Western III. (09/10/2022)
TD PASSES	3	Tanner Morgan at Michigan St. (09/24/2022)
	3	Tanner Morgan vs Colorado (09/17/2022)
LONG PASS	66	Tanner Morgan vs Purdue (10/01/2022)
RECEPTIONS	6	Daniel Jackson vs Rutgers (10/29/2022)
	6	Daniel Jackson vs Purdue (10/01/2022)
	6	Michael Brown-Stephens at Michigan St. (09/24/2022)
YARDS RECEIVING	118	Chris Autman-Bell vs Western III. (09/10/2022)
TD RECEPTIONS	2	Daniel Jackson at Michigan St. (09/24/2022)
LONG RECEPTION	66	Daniel Jackson vs Purdue (10/01/2022)
PUNTS	6	Mark Crawford at Nebraska (11/05/2022)
	6	Mark Crawford at Penn St. (10/22/2022)
PUNTING AVG	46.0	Mark Crawford vs Western III. (09/10/2022)
LONG PUNT	53	Mark Crawford at Penn St. (10/22/2022)
PUNTS INSIDE 20	3	Mark Crawford at Nebraska (11/05/2022)
LONG PUNT RETURN	20	Quentin Redding vs Purdue (10/01/2022)
LONG KICKOFF RETURN	92	Quentin Redding at Illinois (10/15/2022)
TACKLES	15	Mariano Sori-Marin at Penn St. (10/22/2022)
SACKS	1	Beanie Bishop vs Northwestern (11/12/2022)
	1	
	1	Mariano Sori-Marin at Nebraska (11/05/2022)
		Cody Lindenberg at Nebraska (11/05/2022)
		Trill Carter vs Purdue (10/01/2022)
		Danny Striggow vs Purdue (10/01/2022)
	1	······································
		Lorenza Surgers vs Colorado (09/17/2022)
		Terell Smith vs Colorado (09/17/2022)
	1	Danny Striggow vs Colorado (09/17/2022)
		Jalen Logan-Redding vs Western III. (09/10/2022)
	1	Danny Striggow vs New Mexico St. (09/01/2022)
	1	Thomas Rush vs New Mexico St. (09/01/2022)
TACKLES FOR LOSS	2	Tyler Nubin at Illinois (10/15/2022)



2022-23 Minnesota Football Team Game Highs All games

Minnesota - Game Highs		
RUSHES	58	Northwestern (11/12/2022)
YARDS RUSHING	334	Colorado (09/17/2022)
YARDS PER RUSH	6.4	Colorado (09/17/2022)
TD RUSHES	7	Western III. (09/10/2022)
PASS ATTEMPTS	33	Purdue (10/01/2022)
PASS COMPLETIONS	23	at Michigan St. (09/24/2022)
YARDS PASSING	372	Western III. (09/10/2022)
YARDS PER PASS	14.9	Western III. (09/10/2022)
TD PASSES	3	at Michigan St. (09/24/2022)
	3	Colorado (09/17/2022)
TOTAL PLAYS	80	New Mexico St. (09/01/2022)
TOTAL OFFENSE	679	Western III. (09/10/2022)
YARDS PER PLAY	8.8	Western III. (09/10/2022)
POINTS	62	Western III. (09/10/2022)
SACKS BY	4	at Nebraska (11/05/2022)
FIRST DOWNS	34	Western III. (09/10/2022)
PENALTIES	8	at Penn St. (10/22/2022)
PENALTY YARDS	65	at Michigan St. (09/24/2022)
TURNOVERS	3	at Illinois (10/15/2022)
	3	Purdue (10/01/2022)
PUNTS	7	at Penn St. (10/22/2022)
PUNTING AVG	46.0	Western III. (09/10/2022)
LONG PUNT	53	at Penn St. (10/22/2022)
PUNTS INSIDE 20	3	at Nebraska (11/05/2022)
LONG PUNT RETURN	20	Purdue (10/01/2022)



2022-23 Minnesota Football Opponent Individual Match Highs All games

Opponent - Individual Game Highs		
RUSHES	41	Chase Brown at Illinois (10/15/2022)
YARDS RUSHING	180	Chase Brown at Illinois (10/15/2022)
TD RUSHES	2	Nicholas Singleton at Penn St. (10/22/2022)
LONG RUSH	68	Devin Mockobee vs Purdue (10/01/2022)
PASS ATTEMPTS	40	Aidan O'Connell vs Purdue (10/01/2022)
PASS COMPLETIONS	27	Aidan O'Connell vs Purdue (10/01/2022)
YARDS PASSING	295	Sean Clifford at Penn St. (10/22/2022)
TD PASSES	4	Sean Clifford at Penn St. (10/22/2022)
LONG PASS	49	Ryan Hilinski vs Northwestern (11/12/2022)
RECEPTIONS	9	Isaiah Williams at Illinois (10/15/2022)
YARDS RECEIVING	97	Malik Washington vs Northwestern (11/12/2022)
TD RECEPTIONS	1	Mitchell Tinsley at Penn St. (10/22/2022)
	1	Parker Washington at Penn St. (10/22/2022)
	1	Tyler Warren at Penn St. (10/22/2022)
	1	Theo Johnson at Penn St. (10/22/2022)
	1	Chase Brown at Illinois (10/15/2022)
	1	Germie Bernard at Michigan St. (09/24/2022)
	1	Austin Smith vs Colorado (09/17/2022)
	1	Naseim Brantley vs Western III. (09/10/2022)
LONG RECEPTION	49	Malik Washington vs Northwestern (11/12/2022)
FIELD GOALS	4	Fabrizio Pinton at Illinois (10/15/2022)
LONG FIELD GOALS	47	Mason Laramie vs Western III. (09/10/2022)
PUNTS	7	Jack Beulke vs Western III. (09/10/2022)
PUNTING AVG	64.0	Nick Davenport vs Western III. (09/10/2022)
LONG PUNT	77	Adam Korsak vs Rutgers (10/29/2022)
PUNTS INSIDE 20	2	Adam Korsak vs Rutgers (10/29/2022)
LONG PUNT RETURN	11	
LONG KICKOFF RETURN	35	Jay Parker vs Western III. (09/10/2022)
TACKLES	18	Kendell Brooks at Michigan St. (09/24/2022)
SACKS	1.5	Caleb Tannor at Nebraska (11/05/2022)
	1.5	Kydran Jenkins vs Purdue (10/01/2022)
TACKLES FOR LOSS	2.5	Caleb Tannor at Nebraska (11/05/2022)
INTERCEPTIONS	2	Cam Allen vs Purdue (10/01/2022)



2022-23 Minnesota Football Opponent Match Highs All games

Opponent - Game Highs		
RUSHES	54	at Illinois (10/15/2022)
YARDS RUSHING	220	at Illinois (10/15/2022)
YARDS PER RUSH	5.9	Purdue (10/01/2022)
TD RUSHES	2	at Penn St. (10/22/2022)
	2	Purdue (10/01/2022)
PASS ATTEMPTS	40	Purdue (10/01/2022)
PASS COMPLETIONS	27	Purdue (10/01/2022)
YARDS PASSING	304	at Penn St. (10/22/2022)
YARDS PER PASS	9.2	at Penn St. (10/22/2022)
TD PASSES	4	at Penn St. (10/22/2022)
TOTAL PLAYS	86	at Illinois (10/15/2022)
TOTAL OFFENSE	479	at Penn St. (10/22/2022)
YARDS PER PLAY	7.1	at Penn St. (10/22/2022)
POINTS	45	at Penn St. (10/22/2022)
SACKS BY	3	at Nebraska (11/05/2022)
FIRST DOWNS	27	at Illinois (10/15/2022)
PENALTIES	9	Western III. (09/10/2022)
	9	Rutgers (10/29/2022)
PENALTY YARDS	65	at Michigan St. (09/24/2022)
TURNOVERS	3	Rutgers (10/29/2022)
	3	Purdue (10/01/2022)
	3	at Michigan St. (09/24/2022)
PUNTS	8	Western III. (09/10/2022)
PUNTING AVG	55.5	at Nebraska (11/05/2022)
LONG PUNT	77	
PUNTS INSIDE 20	2	Rutgers (10/29/2022)
LONG PUNT RETURN	11	Purdue (10/01/2022)

NCAA Statistics

Minnesota - 2022-23 Football Ranking Summary thru games 11/12/2022

Statistic		Conference	Value	National Leader	Value Conference	Value
	Rank			1	Leader	1
3rd Down Conversion Pct (131 ranked)	1			Minnesota	0.556 Minnesota	0.556
3rd Down Conversion Pct Defense (131 ranked)	2			Marshall	0.216 Minnesota	0.254
4th Down Conversion Pct (129 ranked)	25			Michigan	0.917 Michigan	0.917
4th Down Conversion Pct Defense (131 ranked)	89	11	0.571	Southern Miss.	0.167 Ohio St.	0.273
Blocked Kicks (55 ranked)				Notre Dame	7 Rutgers	5
Blocked Kicks Allowed (128 ranked)	43	3	1	42 teams tied	0 Illinois	0
Placked Durate (00 realized)				Natra Dama	Ohio St.	0
Blocked Punts (22 ranked)		7		Notre Dame 76 teams tied	7 Rutgers	5
Blocked Punts Allowed (130 ranked)	77				0 6 teams tied	0
Completion Percentage (131 ranked)	66	8	0.611	Fresno St.	0.729 Illinois	0.700
Defensive TDs (55 ranked)				Western Ky.	6 Iowa	4
Fewest Penalties (131 ranked)	3	1	41	Navy	34 Michigan Minnesota	41
Fewest Penalties Per Game (131 ranked)	3	1	4.10	Navy	3.40 Michigan	41
rewest renames rendame (131 fanked)	3	'	4.10	Jinavy	Minnesota	4.10
Fewest Penalty Yards (131 ranked)	7	3	361	Navy	286 Michigan	340
Fewest Penalty Yards Per Game (131 ranked)	7			Navy	28.60 Michigan	34.00
First Downs Defense (131 ranked)	7			Michigan	127 Michigan	127
First Downs Offense (131 ranked)	37			Oregon	280 Michigan	250
Fumbles Lost (131 ranked)	12			4 teams tied	1 Michigan	230
Fumbles Recovered (131 ranked)	99			Duke	15 Michigan St.	10
Kickoff Return Defense (131 ranked)	80			Missouri	13.00 Northwestern	15.76
Kickoff Returns (131 ranked)	13			Miami (FL)	27.63 Indiana	23.40
Net Punting (131 ranked)	74			Michigan St.	45.98 Michigan St.	45.98
Passes Had Intercepted (131 ranked)	68			Southern California	2 Michigan	45.96
	00	,	C	TCU Air Force	2 2 2	
Passes Intercepted (130 ranked)	14	3	12	2 Illinois Western Ky.	17 Illinois	17
Passing Offense (131 ranked)	118	12	182.5	Washington	374.0 Ohio St.	294.0
Passing Yards Allowed (131 ranked)	8			2 Air Force	151.3 Michigan	160.1
Passing Yards per Completion (131 ranked)	20			Air Force	22.19 Ohio St.	14.55
Punt Return Defense (131 ranked)	4			Army West Point	-3.00 Rutgers	-2.50
Punt Returns (131 ranked)	74			2 Duke	21.92 Nebraska	16.50
Red Zone Defense (131 ranked)	112			San Diego St.	0.656 Penn St.	0.714
Red Zone Offense (131 ranked)	16			Georgia	0.982 Ohio St.	0.959
Rushing Defense (131 ranked)	13			Michigan	72.7 Michigan	72.7
Rushing Offense (131 ranked)	14			Air Force	334.1 Michigan	251.4
Sacks Allowed (131 ranked)	13) Oregon	0.20 Ohio St.	0.70
Scoring Defense (131 ranked)	4			Michigan	11.2 Michigan	11.2
Scoring Offense (131 ranked)	49	-		Tennessee	47.4 Ohio St.	46.8
Tackles for Loss Allowed (131 ranked)	49			Washington	3.00 Ohio St.	3.70
Team Passing Efficiency (131 ranked)	67			Tennessee	191.15 Ohio St.	186.73
Team Passing Efficiency Defense (131 ranked)	7	5		Illinois	90.37 Illinois	90.37
	104					
Team Sacks (131 ranked) Team Tackles for Loss (131 ranked)	104			Pittsburgh Liberty	3.70 Michigan 9.1 Penn St.	3.10 7.3
	2			Air Force		35:44
Time of Possession (131 ranked)	8				35:51 Minnesota	
Total Defense (131 ranked)				Michigan	232.8 Michigan	232.8
Total Offense (131 ranked)	57			Tennessee	543.7 Ohio St.	501.9
Turnover Margin (131 ranked)	31			Southern California	1.70 Ohio St.	0.90
Turnovers Gained (131 ranked)	42			Western Ky.	30 Illinois	23
Turnovers Lost (131 ranked)	23			Southern California	3 Michigan	5
Winning Percentage (127 ranked)	25	4	0.700	4 teams tied	1.000 Michigan Ohio St.	1.000 1.000

Minnesota vs. Iowa // Nov. 19, 2022

Statistic	Player	National Rank	Conference. Rank	Value	National Leader	Value Conference Leader	Valu
All Purpose (200 ranked)	Mohamed Ibrahim	8	2	144.89	Zach Charbonnet, UCLA	176.88 Chase Brown, Illinois	161.
Blocked Kicks (3 ranked)					De'Von Fox, Temple Max Melton, Rutgers	3 Max Melton, Rutgers 3	
Combined Kick Returns (200 ranked)	Quentin Redding	29	3	384	Johnnie Lang, Arkansas St.	872 Isaac Guerendo, Wisconsin	4
Completion Percentage (114 ranked)	Tanner Morgan	19	4	0.673	Bo Nix, Oregon	0.728 Tommy Devito, Illinois	0.7
Completions Per Game (100 ranked)	Tanner Morgan	100	13	12.88	Will Rogers, Mississippi St.	32.90 Aidan O'Connell, Purdue	28.
Field Goal Percentage (110 ranked)	Matthew Trickett	13	1	0.917	8 players tied	1.000 Matthew Trickett, Minnesota	0.9
Field Goals Per Game (134 ranked)	Matthew Trickett	61	5	1.10	Jake Moody, Michigan	2.10 Jake Moody, Michigan	2.
Forced Fumbles (30 ranked)					Jacoby Windmon, Michigan St.	0.75 Jacoby Windmon, Michigan St.	. 0.
Fumbles Recovered (14 ranked)	Jalen Logan-Redding	14	1	2	Jackson Mitchell, UConn	5 6 players tied	
Interceptions Per Game (118 ranked)	Tyler Nubin	12	2	0.4	Kamren Kinchens, Miami (FL)	0.6 John Torchio, Wisconsin	(
	Jordan Howden	118	14	0.2			
	Terell Smith Justin Walley	118 118	14 14	0.2 0.2			
Kiekeff Deturn TDe (1 realized)	Justin Walley	110	14	0.2		1 Jaulia Lucas Indiana	
Kickoff Return TDs (1 ranked)	Oursetie Destations	05			23 players tied	1 Jaylin Lucas, Indiana	0
Kickoff Returns (74 ranked)	Quentin Redding	25	3	23.8	Lideatrick Griffin, Mississippi St.	31.2 Jaylin Lucas, Indiana	26
Passes Defended (19 ranked)					Quinyon Mitchell, Toledo	1.7 Kalen King, Penn St. Jartavius Martin, Illinois	
Passing Efficiency (114 ranked)	Tanner Morgan	35	3	148.6	C.J. Stroud, Ohio St.	188.2 C.J. Stroud, Ohio St.	188
Passing TDs (149 ranked)	Tanner Morgan	110	11	7	Drake Maye, North Carolina C.J. Stroud, Ohio St.	34 C.J. Stroud, Ohio St. 34	
Passing Yards (130 ranked)	Tanner Morgan	103	13	1 204	Michael Penix Jr., Washington	3,640 C.J. Stroud, Ohio St.	2,7
Passing Yards (130 ranked) Passing Yards Per Game (130 ranked)	Tanner Morgan	97	13	,	Michael Penix Jr., Washington	3,640 C.J. Stroud, Onio St. 364.0 Aidan O'Connell, Purdue	2,7
Passing Yards Per Game (130 ranked)	Athan Kaliakmanis	97 124	12	57.5		364.0 Aldari O Connell, Purdue	29
Passing Yards per Completion (114 ranked)	Tanner Morgan	33	4	12.85	Austin Aune, North Texas	15.74 C.J. Stroud, Ohio St.	14.
Points Responsible For (200 ranked)	Mohamed Ibrahim	61	7	108	Drake Maye, North Carolina	236 C.J. Stroud, Ohio St.	2
	Matthew Trickett Tanner Morgan	152 174	17 19	72 66	Bo Nix, Oregon	236	
Painta Despansible Fax Day Came (102 realized		56	5			00.0 C L Chroud Ohio St	0
Points Responsible For Per Game (193 ranked	Tanner Morgan Matthew Trickett	127 167	5 16 18		Drake Maye, North Carolina Bo Nix, Oregon	23.6 C.J. Stroud, Ohio St. 23.6	2
Punt Return TDs (5 ranked)					4 players tied	2 Malcolm Hartzog, Nebraska Timmy Ward, Rutgers A.J. Henning, Michigan	
Punt Returns (48 ranked)					Anthony Gould, Oregon St.	18.3 Isaiah Williams, Illinois	
Punting (81 ranked)					Bryce Baringer, Michigan St.	49.6 Bryce Baringer, Michigan St.	49
Receiving TDs (193 ranked)					Jalin Hyatt, Tennessee	15 Marvin Harrison Jr., Ohio St.	
Receiving Yards (199 ranked)					Rashee Rice, SMU	1,167 Charlie Jones, Purdue	1,0
Receiving Yards Per Game (200 ranked)	Daniel Jackson	194	17	44.4	Rashee Rice, SMU	116.7 Charlie Jones, Purdue	10
Receptions Per Game (199 ranked)					Xavier Hutchinson, Iowa St.	9.7 Charlie Jones, Purdue	
Rush Yards Per Carry (148 ranked)	Mohamed Ibrahim	52	6	5.30	Zach Charbonnet, UCLA	7.53 Miyan Williams, Ohio St.	6
Rushing TDs (174 ranked)	Mohamed Ibrahim	1	1		Mohamed Ibrahim, Minnesota	18 Mohamed Ibrahim, Minnesota	
	Tanner Morgan	174	17	4		,	
Rushing Yards (199 ranked)	Mohamed Ibrahim Trey Potts	5 163	3 16	1,261 429	Chase Brown, Illinois	1,442 Chase Brown, Illinois	1,4
Rushing Yards Per Game (200 ranked)	Mohamed Ibrahim	4	2		DeWayne McBride, UAB	156.3 Chase Brown, Illinois	144
Sacks (148 ranked)	Trey Potts	145	15	47.7		1.22 Nick Herbig, Wisconsin	1.
, ,	Markan and Barrah Sar			10.0	Nick Herbig, Wisconsin	• • •	
Scoring (199 ranked)	Mohamed Ibrahim Matthew Trickett	68	1		Israel Abanikanda, Pittsburgh Mohamed Ibrahim, Minnesota	12.0 Mohamed Ibrahim, Minnesota	1:
Solo Tackles (29 ranked)					Shaun Dolac, Buffalo	7.7 Tommy Eichenberg, Ohio St.	ę
Tackles For Loss (21 ranked)					Ivan Pace Jr., Cincinnati	1.9 Nick Herbig, Wisconsin	
Total Interceptions (74 ranked)	Tyler Nubin	10	2	Л	Kamren Kinchens, Miami (FL)	6 John Torchio, Wisconsin	-
	Jordan Howden	74	13	4			
	Terell Smith	74	13	2			
	Justin Walley	74	13	2			
Total Offense (200 ranked)	Tanner Morgan	100	12		Drake Maye, North Carolina	399.6 Aidan O'Connell, Purdue	29
	Mohamed Ibrahim	113	14	140.1			
Total Points Scored (140 ranked)	Athan Kaliakmanis Mohamed Ibrahim	191 2	24 2	70.6 108	Jake Moody, Michigan	109 Jake Moody, Michigan	1
	Matthew Trickett	60	7	72			'
Total Tackles (496 ranked)	Mariano Sori-Marin	142	14	6.9	Jason Henderson, Old Dominion	16.6 Jack Campbell, Iowa	1
	Tyler Nubin	451	45	4.7			-
Total Touchdowns (143 ranked)	Mohamed Ibrahim		1	18	Israel Abanikanda, Pittsburgh Blake Corum, Michigan Mohamed Ibrahim, Minnesota	18 Blake Corum, Michigan 18 Mohamed Ibrahim, Minnesota 18	
Yards per Pass Attempt (114 ranked)	Tanner Morgan	18	3	8 65	Hendon Hooker, Tennessee	10.06 C.J. Stroud, Ohio St.	9.
	1. annor morgan	1 10	5	0.00			
Yards per Reception (200 ranked)	Michael Brown-Stephens	91	8	15 00	Lavel Davis Jr., Virginia	23.19 Julian Fleming, Ohio St.	17

RV/RV Gophers 38, New Mexico State 0



New Me New N	Summary xico St. vs lexico S	Min	nesota (S			(1-0)							Stadium	: Huntii	Site ngton	: Mínn Bank I	01, 202 neapolis Stadiun a: 4401
SCORE BY QUARTE	HS					1	1st		2nd	3rd			4th			Total	
New Mexico St.							0		0	0			0			0	
Minnesota							7		17	14			0			38	
SCORING SUMMARY																	
	ng Play						1. 7.74	04.00									V-H 0-7
	- #24 M.It																
14.07 11114	- #24 M.It						ск), 13-64	i, Ub:50	3								0-14
00.20 Million	- #95 M.T						10.70	05.05									
	- #2 T.Mo																0-24
	l - #2 T.Mo I - #3 T.Pot																0-31
	101.10		010011 (#1	00 10.11	onou n		0 00, 00.	00		NMSU					MIN		0.00
FULL GAME Score										0					38	N	
FIRST DOWNS										6					31		
RUSHES-YARDS (NE	T)									21-38					57-29	77	
PASSING YDS (NET)	.,									53					188		
Passes Cmp-Att-Int										4-12-1					16-23		
TOTAL OFFENSE PL/	AVS-VARD	s								33-91					80-48		
Fumble Returns-Yard										0-0					0-0		
Punt Returns-Yards	3									0-0					0-0		
Kickoff Returns-Yard										0.0					1-22		
Interception Returns-										0-0					1-22		
Punts (Number-Avg)	Tarus									6-41.0					1-31		
Fumbles-Lost										0-41.0					0.0		
Penalties-Yards										5-35					3-35		
Possession Time										15:30					44:3		
Third-Down Conversi	onr									2 of 9					11 of :		
Fourth-Down Conversion										2 01 9 0 of 0					0 of		
Red-Zone Scores-Cha										0-0					6-6		
Red Zone Scores en			XICO ST	r							м		SOTA				
Rushing		Gain	Loss	Net	TD	Lg	Avg		Rushing	N		Gain	Loss	Net	TD	Lg	Ave
Diego Pavia	3	14	0	14	0	8	4.7	•	Mohamed Ibrahim	2		132	0	132	2	16	
Ahmonte Watkins	3	13	0	13	0	10	4.3		Trev Potts	1		89	0	89	1	16	5.2
Jamoni Jones	6	9	0	9	ō	4	1.5		Bryce Williams	4		25	0	25	0	11	6.2
Star Thomas	3	7	0	7	0	4	2.3		Tanner Morgan	5		22	0	22	2	14	4.4
Passing	C-A-		Yds	TD	Long		Sack		Passing		C-A		Yds	TD		ong	Sack
Gavin Frakes	2-7-3		43	0	34		2	•	Tanner Morgan		13-19		174	0		26	0
Diego Pavia	2-5-0		10	0	9		0		Cole Kramer		3-3-		14	0		8	0
	TAR					TD					TAR				AC	TD	
Receiving Justice Powers	1AR 2	No.	. Yards 34	s 17 3		0	Long 34	-	Receiving Michael Brown-Step	hans	5	No 3	. Yard 52		AC 26	0	Long 26
Justice Powers Chris Bellamy	2	1	34	3		0	34		Michael Brown-Step Chris Autman-Bell	nens	4	3	52		26 18	0	26
Dominic Gicinto	3	1	9	4		0	9		Brevyn Spann-Ford		4	2	38		18	0	20
Star Thomas	1	1	9	6		0	9		Brevyn Spann-Ford Jameson Geers		3	2	29		4	0	20
Punting Josh Carlson	No. 6	Yds 246		Lor 48		0	TB		Punting Mark Crawford	N	lo. 1	Yds 31	Avg 31.0	Lon 31		In20	TB 0
		246					-					31					
Punt Returns	No.	_	Yards		TD	_	Long		Punt Returns		No.	_	Yards		TD		Long
Kick Returns	No.		Yards		TD		Long		Kick Returns		No.		Yards		TD		Long
	UA-	^	Total		Sacks		TFL		Quentin Redding Tackles		1 UA-A		22 Total		0 Sacks		22 TFL
			9		0.0		0.0		Mariano Sori-Marin		1-4	•	1 otai		0.0	•	
													5				0.0
Bryce Jackson	7-2												0				4.0
Tackles Bryce Jackson Dylan Early Chris Ojoh	7-2 6-2 4-2		8		0.0		0.0		Danny Striggow Kyler Baugh		2-1 0-3		3		1.0		1.0 0.0

RV/RV Gophers 62, Western Illinois 10



Scoring Summary report Western III. vs Minnesota (Sep 10, 2022)

Team								4.4	0.1								
Weste								1st 3	2nd 0	3rd			4th			Total 10	
Minnes								3	17	21			10			62	
WITHE	sola							14	17	21			10			02	
SCORI	NG SUM	MARY															
Qtr			ig Play														V-H
1st								t kick), 12-60									0-7
1st								ick), 4-65, 01	1:27								0-1-
1st 2nd					yd FG, 8			kick), 12-75,	05.57								3-1-
2nd 2nd								(ick), 12-75, (k), 7-96, 03:									3-2
2nd					34 yd FG												3-3
3rd								t kick), 6-69,	03:15								3-3
3rd									5 M.Trickett kick), 3	-63. 01:30							3-4
3rd								kett kick), 6-									3-5
4th	10:24	MINN	- #95 M.T	rickett	46 yd FG	, 11-43	, 04:21										3-5
4th	06:23	MINN	#25 P.J	elen 30	yd rush (#95 M.	Trickett	kick), 5-78, (03:01								3-6
4th	04:26	WIU - i	#18 N.Bra	antley 3	33 yd pas	s from #	#15 N.Da	avenport (#9	M.Laramie kick), 5-	75, 01:57							10-6
FULL C	GAME									wi	U				MIN	N	
Score										10					62		
	DOWNS									8					34		
	ES-YARD)							19-3					52-3		
	NG YDS (15					372		
	s Cmp-At									16-3					18-25		
	L OFFENS e Returns		YS-YARL	5						51-1					77-6		
	e keturns leturns-Y:									0-0					0-0		
	f Returns-									2-5					1-23		
	eption Ref		ands							0-0					1-0		
	(Number-		urus							8-42					1-46		
	es-Lost									0-0					1-1		
Penalti	ies-Yards									9-6	3				3-21	в	
Posses	ssion I Ime	2								20:4	17				39:1	3	
	Down Co		ns							20:4 1 of					39:1 7 of 1		
Third-I Fourth	Down Cor n-Down C	nversio onvers	ions							1 of 0 of	13 2				7 of 1 1 of	11 1	
Third-I Fourth	Down Co	nversio onvers	ions nces							1 of	13 2 1				7 of 1	11 1	
Third-I Fourth Red-Zo	Down Coi n-Down C one Score	nversio onvers	ions nces W		RN ILL.					1 of 0 of 1-:	13 2 1 N	IINNES			7 of 1 1 of 7-7	11 1	
Third-I Fourth Red-Zo Rushir	Down Coi n-Down C one Score ng	nversio onvers	ions nces W No.	Gain	Loss	Net	TD	Lg Avg	Rushing	1 of 0 of 1-:	13 2 1 No.	Gain	Loss	Net	7 of 1 1 of 7-7 TD	11 1 /	
Third-E Fourth Red-Zo Rushir Henry	Down Cor n-Down C one Score ng Ogala	onversio onvers s-Char	ions nces W No. 2	Gain 17	Loss 0	17	0	14 8.5	Mohamed Ib	1 of 0 of 1-:	13 2 1 No. 23	Gain 132	Loss 2	130	7 of 1 1 of 7-7 TD 2	11 1 Lg 23	5.7
Third-I Fourth Red-Zo Rushir Henry Ludovi	Down Cor n-Down C one Score ng Ogala ick Choqu	onversio onvers s-Char ette	ions nces W No. 2 4	Gain 17 16	Loss 0 0	17 16	0	14 8.5 7 4.0	Mohamed Ib Trey Potts	1 of 0 of 1-: rahim	13 2 1 No. 23 10	Gain 132 79	Loss 2 0	130 79	7 of 1 1 of 7-7 TD 2 2	11 1 	5.7 7.9
Third-I Fourth Red-Zo Rushir Henry Ludovi Nick D	Down Cor - Down C one Score ng Ogala ick Choqu Davenport	onversio onvers s-Char ette	ions nces W No. 2 4 5	Gain 17 16 19	Loss 0 15	17 16 4	0 0 0	14 8.5 7 4.0 7 0.8	Mohamed Ib Trey Potts Bryce Willia	1 of 0 of 1-: rahim	13 2 1 No. 23 10 8	Gain 132 79 52	2 0 1	130 79 51	7 of 1 1 of 7-7 TD 2 0	11 1 23 15 22	5.7 7.9 6.4
Third-I Fourth Red-Zo Rushir Henry Ludovi Nick D Jay Pa	Down Cor n-Down C one Score ng Ogala ick Choqu Davenport arker	onversio onvers s-Char ette	ions nces W No. 2 4 5 2	Gain 17 16 19 4	Loss 0 15 0	17 16 4 4	0 0 0	14 8.5 7 4.0 7 0.8 4 2.0	Mohamed Ib Trey Potts Bryce Willia Preston Jele	1 of 0 of 1-: rahim	13 2 1 No. 23 10 8 2	Gain 132 79 52 32	2 0 1 0	130 79 51 32	7 of 1 1 of 7-7 TD 2 2 0 1	Lg 23 15 22 30	5.7 7.9 6.4 16.
Third-I Fourth Red-Zo Rushir Henry Ludovi Nick D Jay Pa Passin	Down Cor n-Down C one Score Ogala ick Choqu Davenport irker 18	nversio onvers s-Char nette	ions nces W No. 2 4 5 2 C-A	Gain 17 16 19 4	Loss 0 15 0 Yds	17 16 4 4 TD	0 0 0 0 Long	14 8.5 7 4.0 7 0.8 4 2.0 Sack	Mohamed Ib Trey Potts Bryce Willia Preston Jele Passing	1 of 0 of 1-: rahim ns n	13 2 1 No. 23 10 8 2 C-A	Gain 132 79 52 32 A-I	Loss 2 0 1 0 Yds	130 79 51 32 TD	7 of 1 1 of 7-7 TD 2 2 0 1	Lg 23 15 22 30 000g	5.7 7.9 6.4 16.0 Sack
Third-I Fourth Red-Zo Rushir Henry Ludovi Nick D Jay Pa Passin Nick D	Down Con Down Cone Score Ogala ick Choqu Javenport urker Ng Javenport	nversio onvers s-Char nette	ions nces W No. 2 4 5 2 C-A 8-15	Gain 17 16 19 4 K-I 5-0	Loss 0 15 0 Yds 125	17 16 4 4 TD 1	0 0 0 Long 38	14 8.5 7 4.0 7 0.8 4 2.0 <u>Sack</u> 1	Mohamed Ib Trey Potts Bryce Willia Preston Jele Passing Tanner Mon	1 of 0 of 1-: rahim ns n zan	13 2 1 No. 23 10 8 2 C-A 14-1	Gain 132 79 52 32 A-I 8-0	Loss 2 0 1 0 Yds 287	130 79 51 32 TD 1	7 of 1 1 of 7-7 TD 2 2 0 1 1	11 1 23 15 22 30 ong 54	5.7 7.9 6.4 16. Sack
Third-E Fourth Red-Zo Rushir Henry Ludovi Nick D Jay Pa Passin Nick D Henry	Down Co - Down C one Score Ng Ogala ick Choqu Davenport ng Ng Davenport Ogala	nversio onvers s-Char nette	ions nces W No. 2 4 5 2 C-A 8-15 8-15 8-17	Gain 17 16 19 4 4 5-0 7-1	Loss 0 15 0 Yds 125 34	17 16 4 4 TD 1 0	0 0 0 Long 38 14	14 8.5 7 4.0 7 0.8 4 2.0 Sack 1 0	Mohamed Ib Trey Potts Bryce Willia Preston Jele Passing Tanner Mon Athan Kalial	1 of 0 of 1-: rahim ns n zan	13 2 1 No. 23 10 8 2 C-/ 14-1 3-3	Gain 132 79 52 32 32 4-1 8-0 -0	Loss 2 0 1 0 Yds 287 67	130 79 51 32 TD 1 0	7 of 1 1 of 7-7 TD 2 2 0 1 1 5	11 1 23 15 22 30 ong 54 26	5.7 7.9 6.4 16. Sack 0 0
Third-I Fourth Red-Zo Rushir Henry Ludovi Nick D Jay Pa Passin Nick D Henry Receiv	Down Co - Down C one Score Ogala ick Choqu Davenport irker Ng Davenport Ogala ving	ette	ions nces W No. 2 4 5 2 C-A 8-15 8-17 TAR	Gain 17 16 19 4 4 5-0 7-1 No.	Loss 0 15 0 Yds 125 34 Yards	17 16 4 4 TD 1 0 YA	0 0 0 Long 38 14 KC TI	14 8.5 7 4.0 7 0.8 4 2.0 Sack 1 0 D Long	Mohamed Ib Trey Potts Bryce Willia Preston Jele Passing Tanner Mon Athan Kalial Receiving	1 of 0 of 1-: rahim n s n s an cmanis	13 2 1 No. 23 10 8 2 C-A 14-1 3-3 TAR	Gain 132 79 52 32 4-1 8-0 -0 No.	Loss 2 0 1 0 Yds 287 67 Yar	130 79 51 32 TD 1 0 ks Y	7 of 1 1 of 7-7 2 2 0 1 1 2 	11 1 23 15 22 30 ong 54 26 TD	5.7 7.9 6.4 16.0 Sack 0 0 Long
Third-I Fourth Red-Zo Rushir Henry Ludovi Nick D Jay Pa Passin Nick D Henry Receiv Jafar A	Down Con one Score Ogala ick Choqu Davenport irker 18 Davenport Ogala ving Armstron	ette	ions No. 2 4 5 2 C-A 8-15 8-17 TAR 9	Gain 17 16 19 4 5-0 7-1 No. 5	Loss 0 15 0 Yds 125 34 Yards 72	17 16 4 4 TD 1 0 YA 17	0 0 0 <u>Long</u> 38 14 xC TI 7 0	14 8.5 7 4.0 7 0.8 4 2.0 Sack 1 0 D Long 38	Mohamed It Trey Potts Bryce Willia Preston Jele Passing Tanner Mor, Athan Kalial Receiving Chris Autma	1 of 0 of 1-: rahim n s n s an cmanis	13 2 1 No. 23 10 8 2 C-A 14-1 3-3 TAR 7	Gain 132 79 52 32 32 4-1 8-0 -0 5	Loss 2 0 1 0 Yds 287 67 Yaro 118	130 79 51 32 TD 1 0 ks Y	7 of 1 1 of 7-7 TD 2 2 0 1 L 7AC 32	11 1 23 15 22 30 oong 54 26 TD 0	5.7 7.9 6.4 16. Sack 0 0 Lon 54
Third-I Fourth Red-Zo Rushir Henry Ludovi Nick D Jay Pa Passin Nick D Henry Receiv Jafar A Naseir	Down Con Down Cone Score Ogala ick Choqu Davenport irker Ng Davenport Ogala ving Armstronn m Brantle	ette	ions No. 2 4 5 2 C-A 8-15 8-15 8-17 TAR 9 6	Gain 17 16 19 4 4 5-0 7-1 No. 5 3	Loss 0 15 0 Yds 125 34 Yards 72 50	17 16 4 4 TD 1 0 YA 17 7	0 0 0 <u>Long</u> 38 14 xC TI 7 0 7	14 8.5 7 4.0 7 0.8 4 2.0 Sack 1 0 D Long 38 . 33	Mohamed It Trey Potts Bryce Willia Preston Jele Passing Tanner Mor Athan Kalial Receiving Chris Autma Clay Geary	1 of 0 of 1-1 ms n 3an manis	13 2 1 No. 23 10 8 2 C-J 14-1 3-3 TAR 7 3	Gain 132 79 52 32 32 32 4-1 8-0 -0 5 3 132 32 8-0 -0 5 3	Loss 2 0 1 0 Yds 287 67 Yar	130 79 51 32 TD 1 0 ks Y	7 of 1 1 of 7-7 TD 2 2 0 1 L 7AC 32 26	11 1 23 15 22 30 ong 54 26 TD 0 0	5.7 7.9 6.4 16.0 Sack 0 0 Long 54 26
Third-I Fourth Red-Zo Rushir Henry Ludovi Nick D Jay Pa Passin Nick D Henry Receiv Jafar A Naseir Jaylin	Down Cor one Score ng Ogala ick Choqu Davenport arker Ng Davenport Ogala ving Armstron m Brantle Jackson	ette	ions No. 2 4 5 2 C-A 8-15 8-17 TAR 9	Gain 17 16 19 4 5-0 7-1 No. 5	Loss 0 15 0 Yds 125 34 Yards 72	17 16 4 4 TD 1 0 YA 17	0 0 0 1 0 1 0 1 0 1 4 7 0 7 0 7 0 1 1 5 0	14 8.5 7 4.0 7 0.8 4 2.0 Sack 1 0 D Long 0 38 . 33 6	Mohamed Ib Trey Potts Bryce Willial Preston Jele Passing Tanner Mon Athan Kalial Receiving Chris Autma Clay Geary Brevyn Spar	1 of 0 of 1-: rrahim ns n gan m-Bell n-Ford	13 2 1 No. 23 10 8 2 C-A 14-1 3-3 TAR 7	Gain 132 79 52 32 32 4-1 8-0 -0 5	Loss 2 0 1 Vds 287 67 ¥arc 118 65	130 79 51 32 TD 1 0 ks Y	7 of 1 1 of 7-7 TD 2 2 0 1 L 7AC 32	11 1 23 15 22 30 oong 54 26 TD 0	5.7 7.9 6.4 16. Sack 0 0 Lon 54
Third-I Fourth Red-Zo Henry Ludovi Nick D Jay Pa Passin Nick D Henry Receiv Jafar A Naseir Jaylin Erin Co	Down Cor one Score Ogala ick Choqu Davenport Ogala Davenport Ogala Ving Armstrony m Brantle Jackson ollins	ette	ions nces W No. 2 4 5 2 C-A 8-15 8-17 TAR 9 6 7	Gain 17 16 19 4 5-0 7-1 No. 5 3 2	Loss 0 0 15 0 Yds 125 34 Yards 72 50 9 8	17 16 4 4 TD 1 0 YA 17 7 3 14	0 0 0 <u>Long</u> 38 14 xC TI 7 0 7 0 4 0	14 8.5 7 4.0 7 0.8 4 2.0 Sack 1 0 D Long 0 38 . 33 6	Mohamed Ib Trey Potts Bryce Willia Preston Jele Passing Tanner Mory Athan Kalial Receiving Chris Autma Clay Geary Brevyn Spar Michael Bro	1 of 0 of 1-: rrahim ns n gan m-Bell n-Ford	13 2 1 No. 23 10 8 2 C-/ 14-1 3-3 TAR 7 3 4	Gain 132 79 52 32 A-I 8-0 -0 5 3 3 3 3 3 3	Loss 2 0 1 0 Yds 287 67 Yarc 65 64 55	130 79 51 32 TD 1 0 ks Y	7 of 1 1 of 7-7 TD 2 2 0 1 L 2 2 0 1 L 2 2 0 1 L 2 2 0 1 L 2 2 0 1 L 2 2 0 1 2 2 0 1 2 2 0 1 2 2 0 1 2 2 0 1 2 2 0 1 2 2 0 1 2 2 0 1 2 2 2 0 1 2 2 0 1 2 2 0 1 2 2 0 1 2 2 0 1 2 2 0 1 2 2 2 0 1 2 2 2 0 1 2 2 2 2 2 2 2 2 2 2 2 2 2	11 1 23 15 22 30 ong 54 26 TD 0 0 1	5.7 7.9 6.4 16J Sack 0 0 Lon 54 26 45 35
Third-I Fourth Red-Zo Rushir Henry Ludovi Nick D Jay Pa Passin Nick D Henry Passin Nick D Henry Jafar A Naseiri Jaylin. Erin Co Puntin	Down Co one Score Ogala ick Choqu avenport irker Ogala ving Armstronn m Brantle Jackson ollins Ng	ette	ions nces W No. 2 4 5 2 C-A 8-15 8-17 TAR 9 6 7 2	Gain 17 16 19 4 5-0 7-1 No. 5 3 2 2 2	Loss 0 0 15 0 Yds 125 34 Yards 72 50 9	17 16 4 4 TD 1 0 YA 17 7 3	0 0 0 10 38 14 4 4 7 0 7 0 7 0 1 1 0 4 0 8 1 0	14 8.5 7 4.0 7 0.8 4 2.0 Sack 1 0 Long 0 38 33 6 8 20 7 7	Mohamed Ib Trey Potts Bryce Willial Preston Jele Passing Tanner Mon Athan Kalial Receiving Chris Autma Clay Geary Brevyn Spar	1 of O of 1-: arahim ns n gan cmanis n-Bell n-Ford wn-Stephens	13 2 1 No. 23 10 8 2 C-J 14-1 3-3 TAR 7 3 4 3	Gain 132 79 52 32 32 32 32 32 32 32 32 32 3	Loss 2 0 1 0 Yds 287 67 Yaro 118 65 64	130 79 51 32 TD 1 0 ks Y	7 of 1 1 of 7-7 7 2 2 0 1 L 7 7 7 7 7 7 7 7 7 7 7 7 7	Lg 23 15 22 30 ong 54 26 TD 0 1 0 1 0	5.7 7.9 6.4 16.0 Sack 0 0 Lon 54 26 45 35
Third-I Fourth Red-Zo Mushir Henry Ludovi Nick D Jay Pa Passin Nick D Henry Vaseir Jaylin Jaylin Lerin Co Puntin Jack B	Down Coine Down Coine Down Coine Score Ogala ick Choqui avenport avenport Ogala ving Armstronn m Brantle Jackson ollins Ng	nversio onvers 	ions nces W No. 2 4 5 2 C-A 8-15 8-17 TAR 9 6 7 2 No.	Gain 17 16 19 4 5-0 7-1 No. 5 3 2 2 2 Yds	Loss 0 15 7ds 125 34 Yards 72 50 9 8 Avg	17 16 4 4 TD 1 0 YA 17 7 3 14 Lon	0 0 0 1 38 14 0 7 0 7 1 6 0 4 0 8 1 0 1 9 0 1 9 1 9 1 9 1 9 1 9 1 9 1 9 1	14 8.5 7 4.0 7 0.8 4 2.0 Sack 1 0 Long 0 38 33 6 8 20 7 7	Mohamed II: Trey Potts Bryce Willia Preston Jele Passing Tanner Mor Athan Kalial Receiver Chris Autma Clay Geary Brevyn Spar Michael Bro Punting	1 of O of 1-: arahim ns n gan cmanis n-Bell n-Ford wn-Stephens	13 2 1 No. 2 3 10 8 2 C-J 14-1 3-3 7 3 4 3 No.	Gain 132 79 52 32 A-I 8-0 -0 5 3 3 3 Yds	Loss 2 0 1 0 Yds 287 67 Yarc 118 65 64 55 Avg	130 79 51 32 TD 1 0 ks Y 3	7 of 1 1 of 7-7 7 2 2 0 1 L 7 7 7 7 7 7 7 7 7 7 7 7 7	111 1 23 15 22 30 000g 54 26 7D 0 0 1 0 0 1 0 0 1 0 0 1 0 0 1 0 0	5.7 7.9 6.4 16.1 Sach 0 0 Lon 26 45 35 35
Third-I Fourth Red-Zi Henry Ludovi Nick D Jay Pa Passin Nick D Jay Pa Passin Nick D Henry Jay Pa Jay Pa Contection Jay Pa Passin Nick D Jay Pa Passin Passin Jay Pa Passin Passin Jay Pa Passin	Down Color Down Color Down Color Ogala ick Choqu Davenport urker Ving Davenport Ogala ving Armstrone Jackson ollins Ng Leulke Davenport Returns	nversio onvers 	ions nces W No. 2 4 5 2 C-A 8-15 8-17 TAR 9 6 7 2 No. 7 1 No.	Gain 17 16 19 4 5-0 7-1 No. 5 3 2 2 Yds 278	Loss 0 15 0 Yds 125 34 Yards 72 50 9 8 Avg 39.7 64.0 Yards	17 16 4 TD 1 0 YA 15 7 3 14 Lon 48 64	0 0 0 10 38 14 4 7 0 4 0 4 0 8 10 1 1 1 7 0 1 1 1 1 1 1 1 1 1 1 1 1 1	14 8.5 7 4.0 7 0.8 4 2.0 Sack 1 0 Long 0 8 20 TB 0 0 1 0	Mohamed II Trey Potts Bryce Willia Preston Jele Passing Tanner Mor Athan Kalial Receiving Chris Autma Clay Geary Brevyn Spar Michael Bro Punting Mark Crawf	1 of 0 of 1-: rahim ns n gan m-Bell n-Ford wn-Stephens ord s	13 2 1 No. 2 3 10 8 2 C-J 14-1 3-3 7 3 4 3 No.	Gain 132 79 52 32 A-I 8-0 -0 5 3 3 3 Yds	Loss 2 0 1 0 Yds 287 67 Yarc 118 65 64 55 Avg 46.0 Yards	130 79 51 32 TD 1 0 ks Y 3	7 of 1 1 of 7-7 TD 2 2 0 1 L 2 2 0 1 L 2 2 0 1 L 2 2 0 1 L 2 2 0 1 L 2 2 0 1 L 2 2 0 1 L 2 2 0 1 L 2 2 0 1 L 2 2 0 1 L 2 2 0 1 L 2 2 0 1 L 2 2 0 1 L 2 2 0 1 L 2 2 0 1 L 2 2 0 1 L 2 2 0 1 L 2 2 0 1 L 2 2 2 2 2 2 2 2 2 2 2 2 2	Lg 23 15 22 30 000g 54 7D 0 1 0 1 0 1 1 20 1	5.7.7.5 6.4 16J Sack 0 0 Lon 45 45 355 TE 0 Long
Third-I Fourth Red-Zi Rushir Henry Ludovi Nick D Jay Pa Passin Nick D Jay Pa Passin Nick D Henry Jafar A Naseiri Jaylin Lark B Nick D Jak B Henry Jafar A Henry Jafar A Henry Jafar A Henry Jak C Henry Jak C Jak C Henry Jak	Down Color Down Color Down Color C	nversio onvers 	ions nces W No. 2 4 5 2 C-A 8-15 8-17 TAR 9 6 7 2 No. 7 1 No. No. No.	Gain 17 16 19 4 5-0 7-1 No. 5 3 2 2 Yds 278	Loss 0 15 7 4 125 34 72 50 9 8 8 Avg 39,7 64,0 Yards Yards	17 16 4 4 TD 1 0 YA 17 7 3 14 Lon 48 64	0 0 0 10 38 14 4 7 0 4 0 8 10 1 7 0 1 1 7 0 1 1 7 0 1 1 7 0 1 1 7 0 1 7 0 1 7 0 1 7 0 1 7 0 1 7 0 1 7 1 7	14 8.5 7 4.0 7 0.8 4 2.0 Sack 1 0 Long 33 6 8 20 1 0 1 0 1 0 1 0 1 0 1 0 1 0 1 0 1 0 1 0 Long Long	Mohamed IB Trey Potts Bryce Willia Preston Jele Passing Tanner Mor, Athan Kalal Receiving Chris Autma Clay Geary Brevyn Spar Michael Bro Punting Mark Crawf Punt Return Kick Return	1 of O of 1-: mahim ns n gan m-Bell n-Ford wn-Stephens ord s s	13 2 1 No. 23 10 8 2 C-J 10 8 2 C-J 13-33 TAR 7 7 3 4 3 No. 1 No. No. No. No. No. No. No. No.	Gain 132 79 52 32 A-I 8-0 -0 5 3 3 3 Yds	Loss 2 0 1 0 Yds 287 67 Yard 118 65 64 455 Avg 46.0 Yards Yards	130 79 51 32 TD 1 0 ks Y 3	7 of 1 1 of 7-7 2 2 0 1 2 2 0 1 2 2 0 1 2 2 3 2 2 4 33 3 1 8 5 5 TD TD	Lg 23 15 22 30 000g 54 7D 0 1 0 1 0 1 1 20 1	5.7.7.5 6.4 16.J Sacl 0 0 Lon 26 45 35 TE 0 Long Long
Third-I Fourth Red-Zo Rushir Henry Ludovi Nick D Jay Pa Passin Nick D Jay Pa Passin Nick D Henry Passin Sake Passin Sake Jay Ca Passin Co Puntin Datc B Nick D D Puntin Datc B Nick D Jay Pa Sake Sake Sake Sake Sake Sake Sake Sak	Down Color - Do	nversio onvers 	ions nces W No. 2 4 5 2 4 5 2 C-A 8-15 8-17 TAR 9 6 7 2 No. 7 1 No. No. 2	Gain 17 16 19 4 5-0 7-1 No. 5 3 2 2 Yds 278 64	Loss 0 15 7 4 125 34 72 50 9 8 8 Avg 39.7 64.0 Yards 72 50 50	17 16 4 4 TD 1 0 YA 17 7 3 14 Lon 48 64	0 0 0 38 14 4 7 7 0 4 0 8 10 9 10 10 10 10 10 10 10 10 10 10 10 10 10	14 8.5 7 0.8 4 2.0 Sack 3ak 1 0 0 Long 0 8 20 TB 0 0 1 0 20 TB 0 Long Long 35	Mohamed II Trey Potts Bryce Willia Preston Jele Passing Tanner Mor Athan Kalia Receiving Chris Autma Clay Geary Brevyn Spar Michael Bro Punting Mark Crawf Punt Return Quentin Rec	1 of O of 1-: mahim ns n gan m-Bell n-Ford wn-Stephens ord s s	13 2 1 No. 23 10 8 2 2 C- <i>I</i> 14-1 3-3 7 7 3 1 7 3 0 0. 1 1 No. 1	Gain 132 79 52 32 32 -0 -0 -0 -0 -0 -0 -0 -0 -0 -0	Loss 2 0 1 0 Yds 287 67 Yard 67 118 65 64 455 Avg 46.0 Yards Yards Yards 23	130 79 51 32 TD 1 0 ks Y 3	7 of 1 1 of 7-7 2 2 0 1 2 2 0 1 2 2 0 1 2 2 0 1 <i>L</i> 0 32 2 6 5 TD 7 0 7 7 7 7 7 7 7 7 7 7 7 7 7 7 7 7 7	111 1 23 15 22 30 0000 554 7D 0 1 0 1 0 1 1 1 1 1 1 1 1 1 1 1 1 1	5.7 7.9 6.4 16.1 Sack 0 0 Long Long Long 23
Third-I Fourth Red-Zo Rushir Henry Ludovi Nick D Passin Nick D Henry Receiv Jafar A Nasein Jaylan Jarin Co Puntin Jack B Nick D Puntin Co Puntin Kick R Jay Pa Sa Sa Sa Sa Sa Sa Sa Sa Sa Sa Sa Sa Sa	Down Coi Down C Down C Coala Coal	nversio onvers 	ions No. 2 4 5 2 C-A 8-12 8-12 7 7 1 No. No. No. UA-	Gain 17 16 19 4 	Loss 0 0 15 0 Yds 125 34 Yards 72 50 9 8 Avg 39.7 64.0 Yards 50 Yards 50 Total	17 16 4 4 TD 1 0 YA 17 7 3 14 Lon 48 64	0 0 0 38 14 4 7 7 0 4 0 8 10 14 7 0 5 8 0 5 8 0 5 8 0 5 8 0 5 8 0 5 8 0 5 8 0 7 0 7 0 7 0 7 0 7 8 14 7 7 7 7 7 7 7 7 7 7 7 7 7 7 7 7 7 7	14 8.5 7 4.0 7 0.8 4 2.0 Sack 1 0 0 0 38 33 6 9 88 0 0 1 0 0 0 1 0 0 0 1 0 0 0 1 0 1 0 1 0 1 0 1 0 1 0 1 0 1 0 1 0 1 0 1 0 1 0 1 0 1 0 1 0 1 0 1 0 1 0	Mohamed IB Trey Potts Bryce Willia Preston Jele Passing Tanner Mon Athan Kalai Receiving Chris Autma Clay Geary Brevyn Spar Michael Bro Punting Mark Crawf Punt Return Kick Return Quentin Rec	1 of O of 0 of 1-: arahim ms n gan mranis n-Bell n-Bell n-Ford wn-Stephens ord s	13 2 1 No. 23 10 8 2 C-J 14-1 3-3 TAR 7 3 4 3 No. 1 No. 1 UA-5	Gain 132 79 52 32 32 4-1 8-0 -0 8-0 -0 8-0 -0 8-0 -0 8-0 46 46 A	Loss 2 0 1 0 Yds 287 67 Yards 46.0 Yards Yards 23 Total	130 79 51 32 TD 1 0 ks Y 3	7 of 1 1 of 7-7 2 2 0 1 L 2 2 0 1 L 2 2 0 1 L 2 2 0 1 L 2 2 0 1 L 2 2 0 1 L 2 2 0 1 L 2 2 0 1 L 2 2 0 1 L 2 2 0 1 L 2 2 0 1 L 2 2 0 1 2 2 0 1 2 2 0 1 2 2 2 0 1 2 2 2 2 2 2 2 2 2 2 2 2 2	111 1 23 15 22 30 0000 554 7D 0 1 0 1 0 1 1 1 1 1 1 1 1 1 1 1 1 1	5.7 7.9 6.4 16.1 Sack 0 0 Long 23 TFL
Third-I Fourth Red-Zo Rushirr Henry Ludovi Nick D Jay Pa Passin Nick D Henry Nick D Henry Jafar A Naseir Jaylin Jafar A Naseir Jaylin Jack B Nick D Punt R Kick R Jay Pa Pasta Jay Pa	Down Coi n-Down C one Score ng Ogala ick Choqu orker ick Choqu ving Averport rker g bavenport Ving Armstrong n Brantle Jackson ollins g ieulke Jackson ollins g Jackson ollins text	nversio onvers 	ions No. 2 4 5 2 C-A 8-15 8-17 7 7 7 1 No. 7 1 No. 2 UA 1-7 1-7 1 1 -7 1 -7 1 -7 -7 -7 -7 -7 -7 -7 -7 -7 -7	Gain 17 16 19 4 	Loss 0 0 15 0 Yds 125 34 Yards 72 50 9 8 8 Avg 39.7 64.0 Yards Yards 50 Yards	17 16 4 4 TD 1 0 YA 17 7 3 14 Lon 48 64	0 0 0 14 4 4 7 7 1 7 7 1 7 7 1 7 7 1 7 7 1 7 7 1 7 7 1 7 7 1 7	14 8.5 7 4.0 7 0.8 4 2.0 Sack 1 0 0 Long 0 38 33 0 6 6 8 20 TB 0 0 1 0 1 0 0 Long 1 0 0 5 5 5 TFL 0,0	Mohamed II Trey Potts Bryce Willia Preston Jele Passing Tanner Mon Athan Kalial Receiving Chris Autma Clay Geary Brevyn Spar Michael Bro Punting Mark Crawf Mark Crawf Nark Crawf Quentin Rec Tackles Cody Linder	1 of O of 1-: arahim ns n gan cmanis n-Bell n-Ford n-Ford s s s ding berg	13 2 1 No. 23 10 8 2 C-J 14-1 3-3 TAR 7 3 4 3 No. 1 No. 1 No. 1 UA 4-2 4-2 4-2 4-2 4-2 1 No. 10 No. 10 No. 10 No. 10 No. 10 10 10 10 10 10 10 10 10 10	Gain 132 79 52 32 32 4-1 8-0 -0 5 3 3 3 3 Yds 46 46	Loss 2 0 1 0 Yds 287 67 Yard 67 Yard 65 64 55 64 46.0 Yards Yards 287 7 Yards 7 Yards 7 Yards 7 7 7 7 7 7 7 7 7 7 7 7 7	130 79 51 32 TD 1 0 ks Y 3	7 of 1 1 of 7-7 2 2 0 1 <u>L</u> 2 2 0 1 <u>L</u> 2 2 0 1 <u>L</u> 2 2 2 2 2 2 2 2 2 2 2 2 2	111 1 23 15 22 30 0000 554 7D 0 1 0 1 0 1 1 1 1 1 1 1 1 1 1 1 1 1	0 Long 54 26 45 35 TE 0 Long 23 TFL 1.0
Fourth Red-Zo Henry Ludovi Nick D Jay Pa Passin Nick D Henry Jafar A Naseiri Jayin . Erin Co Puntin Jack B Nick D Punt R Kick R Jay Pa T.J. Lir JJ Ross	Down Coi n-Down C one Score ng Ogala ick Choqu orker ick Choqu ving Averport rker g bavenport Ving Armstrong n Brantle Jackson ollins g ieulke Jackson ollins g Jackson ollins text	nversio onvers 	ions No. 2 4 5 2 C-A 8-12 8-12 7 7 1 No. No. No. UA-	Gain 17 16 19 4 5-0 7-1 No. 5 3 2 2 Yds 64 7 7 3	Loss 0 0 15 0 Yds 125 34 Yards 72 50 9 8 Avg 39.7 64.0 Yards 50 Yards 50 Total	17 16 4 4 TD 1 0 YA 17 7 3 14 Lon 48 64	0 0 0 38 14 4 7 7 0 4 0 8 10 14 7 0 5 8 0 5 8 0 5 8 0 5 8 0 5 8 0 5 8 0 5 8 0 7 0 7 0 7 0 7 0 7 8 14 7 7 7 7 7 7 7 7 7 7 7 7 7 7 7 7 7 7	14 8.5 7 4.0 7 0.8 4 2.0 Sack 1 0 0 0 38 33 6 9 88 0 0 1 0 0 0 1 0 0 0 1 0 0 0 1 0 1 0 1 0 1 0 1 0 1 0 1 0 1 0 1 0 1 0 1 0 1 0 1 0 1 0 1 0 1 0 1 0 1 0	Mohamed IB Trey Potts Bryce Willia Preston Jele Passing Tanner Mon Athan Kalai Receiving Chris Autma Clay Geary Brevyn Spar Michael Bro Punting Mark Crawf Punt Return Kick Return Quentin Rec	1 of O of O of 1-: rahim ns n ms n-Bell n-Ford wn-Stephens ord s s berg Karin	13 2 1 No. 23 10 8 2 C-J 14-1 3-3 TAR 7 3 4 3 No. 1 No. 1 UA-5	Gain 132 79 52 32 32 32 -0 -0 5 3 3 3 3 Yds 46 	Loss 2 0 1 0 Yds 287 67 Yards 46.0 Yards Yards 23 Total	130 79 51 32 TD 1 0 ks Y 3	7 of 1 1 of 7-7 2 2 0 1 L 2 2 0 1 L 2 2 0 1 L 2 2 0 1 L 2 2 0 1 L 2 2 0 1 L 2 2 0 1 L 2 2 0 1 L 2 2 0 1 L 2 2 0 1 L 2 2 0 1 L 2 2 0 1 2 2 0 1 2 2 0 1 2 2 2 0 1 2 2 2 2 2 2 2 2 2 2 2 2 2	111 1 23 15 22 30 0000 554 7D 0 1 0 1 0 1 1 1 1 1 1 1 1 1 1 1 1 1	5.7 7.9 6.4 16.1 Sack 0 0 Long 23 TFL

RV/RV Gophers 49, Colorado 7

RV/RV Gophers 34, RV/#21 Michigan State 7



NCA	Co	olorado		iesota	n (Sep 17, Minnes		3-0)							S Stadium	ite: Minr	Date: Sep neapolis, M igton Bank Attendani	/innesot Stadiur
CORE	BY QU	ARTER	s			_	_		lst	_	2nd	3rd		4th		Tota	
Colorad	10								0		2nd	0		4tn 7		7	31
Minnesi									14		21	7		7		49	
14111110051	ota								14		21	1		,		43	
CORIN	IG SUM	IMARY															
		Scorin															V-H
	09:32				5 yd rush												0-7
					2 yd rush												0-14
	09:08				18 yd rus												0-21
	01:37										rickett kick), 8-91, 03:	08					0-28
	00:08										kick), 8-53, 00:57						0-35
3rd	03:46	MINN	#18 C.C	ieary 8	yd pass	from #	2 T.M	organ (a	#95 M.Tr	ickett	kick), 10-60, 06:29						0-42
4th	14:14	MINN	#21 B.V	Villiams	22 yd ru	sh (#9	5 M.T	rickett k	kick), 5-6	7, 02:	30						0-49
4th	08:55	CU - #	82 A.Sm	th 4 yd	pass fro	m #5 J	I.Shro	ut (#36	C.Becke	r kick), 10-75, 05:19						7-49
ULL G	AME											CU				MINN	
Score												7				49	
	DOWNS											14				29	
	S-YARD)									34-136			1	52-334	
	IG YDS											90				166	
Passes	Cmp-At	tt-Int									1	LO-24-0			1	2-20-1	
TOTAL	OFFEN	SE PLA	YS-YARI	DS								58-226			1	72-500	
umble	Returns	s-Yards										0-0				0-0	
Punt Re	eturns-Y	ards										0-0				3-14	
Kickoff	Returns	-Yards										1-19				0-0	
Intercep	ption Re	turns-Y	ards									1-0				0-0	
Punts (N	Number	-Avg)										6-37.8				1-24.0	
Fumbles	s-Lost											2-1				0-0	
Penaltie	es-Yard	s										4-35				4-25	
Possess	ion Tim	e										23:53				36:07	
Third-D	lown Co	nversio	ns									1 of 12			1	3 of 15	
Fourth-	Down C	Convers	ions									4 of 5				0 of 1	
Red-Zo	ne Scori	es-Char	ices									1-1				5-6	
				OLOP	RADO							1	MINNE	SOTA			
Rushing			No.	Gain	Loss	Net	TD	Lg	Avg		Rushing	No.	Gain	Loss		TD Lg	
Deion S	imith		10	70	0	70	0	18	7.0		Mohamed Ibrahim	23	204	2	202	3 34	8.8
Charlie	Offerda	hl	8	56	1	55	0	14	6.9		Bryce Williams	4	58	0	58	1 22	14.5
Maurice	e Bell		1	16	0	16	0	16	16.0		Trey Potts	13	58	7	51	0 12	3.9
Owen N	AcCown	ı	3	10	1	9	0	8	3.0		Athan Kaliakmanis	4	14	4	10	0 9	2.5
Passing	3		C-/	A-I	Yds	TD	Lo	ong	Sack		Passing	C	-A-I	Yds	TD	Long	Sack
Owen N	AcCowr	ı	4-7	-0	52	0	1	28	1		Tanner Morgan	11-	16-1	157	3	39	1
J.T. Shri	out		4-1	1-0	24	1	1	10	2		Cole Kramer	1-	1-0	9	0	9	0
Receivi	ing		TAR	No.	Yards	Y	AC	TD	Long		Receiving	TAR	No.	Yards	5 YA	C TD	Long
Daniel A			6	3	22		8	0	12	-	Chris Autman-Bell	4	3	58	2		39
Erik Ols	sen		2	2	9		0	0	6		Brevyn Spann-Ford	4	3	34	10	0 (13
	Jackson		1	1	28		2	0	28		Dylan Wright	3	2	31	5	1	16
Caleb F			1	1	15		10	0	15		Daniel Jackson	2	2	26	15	5 0	18
Punting			No.	Yds	Avg	Lo		In20	тв		Punting	No.	Yds	Avg	Lon		
Ashton			6	227	37.8		7	1	0	-	Mark Crawford	1	24	24.0	24	0	0
			No.	/	Yards		TD		Long		Punt Returns	No		Yards		rD	Long
Punt Re										-	Quentin Redding	3		14		0	8
Punt Re			No.		Yards		TD		Long		Kick Returns	No		Yards		TD	Long
	eturns		1		19		0		19	-							
Kick Re							Sack	nc .	TFL		Tackles	UA	- 4	Total		Sacks	TFL
Kick Re Maurice	e Bell		114	- 4													
Kick Re Maurice Tackles	e Bell s		UA 7		Total				0.0	-		4.	2	6		0.0	10
Kick Re Maurice Tackles Isaiah L	e Bell s .ewis		7-	1	8		0.0		0.0		Mariano Sori-Marin	4-		6		0.0	1.0
Punt Re Kick Re Maurice Tackles Isaiah L Guy The Jeremy	e Bell s .ewis omas			1 2				1	0.0 2.0 0.0			4 3- 1-	1	6 4 3		0.0 0.0 0.0	1.0 0.0 0.0



NCA	Mi Mi	oring Su nnesota innesol	vs Micl	higan S	it. (Sep 2			. (2-	2, 0-1)				Si	te: East Stadiun	t Lans n: Spa	artan \$	24, 202 Michigar Stadiun a: 7458
	BY QU	ARTERS															
Team									lst	2nd	3rd		4th			Total	
Minneso									14	3	7		10			34	
Michiga	an St.								0	0	0		7			7	
CORIN	IG SUM	MARY															
		Scoring				(#05.1			11 40 75	05.40							V-H 7-0
									ck), 10-75,								
									n (#95 M. H	ickett kick), 9-77, 05:01							14-0
		MINN - #							(1105 M.T.								24-
										ickett kick), 12-90, 06:5	3						
	14:08							-	(#95 M.In	ckett kick), 6-28, 03:44							31-
		MINN - #								1.1.1.0.75.01.01							34-0
		MSU - #5	5 G.Ber	nard 27	yo pass	from #	F14 IN.1	Kim (#	94 J.Stone	kick), 8-75, 01:31							34-1
ULL G	AME										MINN				MSU	J	
Score											34				7		
	DOWN										32				14		
		DS (NET)									48-240				14-3		
	G YDS										268				202		
	Cmp-A										23-26-0				23-31		
		SE PLAYS	S-YARD	s							74-508				45-24	10	
	Return										1-5				0-0		
	eturns-'										1-3				0-0		
	Returns										0-0				0-0		
		turns-Ya	rds								2-7				0-0		
	Number	-Avg)									0-0.0				4-50.	8	
Fumble											1-1				1-1		
	es-Yard										7-65				6-65		
	sion Tirr										42:29				17:30		
		onversions									10 of 12				2 of 8		
		Conversion									0 of 0				1 of 2	2	
Red-Zo	ne Scor	es-Chance									5-5				0-1		
				INNE:	SOTA								AN ST.				
Rushin	-		No.	Gain	Loss	Net	TD	Lg		Rushing	No.	Gain	Loss	Net	TD	Lg	Av
	ned Ibra	him	22	110	7	103	1	21		Jarek Broussard	6	23	0	23	0	8	3.
Trey Po			13	73	1	72	0	15		Jalen Berger	4	13	0	13	0	9	3.3
	Morga		3	27	0	27	0	15		Noah Kim	1	5	0	5	0	5	5/
	Villiams		6	26	0	26	0	7	4.3	Payton Thome	3	5	8	-3	0	4	-1
Passing	-		C-/		Yds	TD		ong	Sack	Passing		-A-I	Yds	TD		ang	Sac
Lanner	Morgan	1	23-2	(0-0)	268	3		26	0	Payton Thome Noah Kim		24-2 7-0	132	0		18 27	1
Receivi	ing		TAP	No.	Yard	s Y	AC	TD	Long	Receiving	TAR	No.	Yards	YA		TD	Lon
Michae	Brown	-Stephens	s 6	6	73		18	0	19	Keon Coleman	7	4	25	1	1	0	13
Dylan V	Wright		3	3	54		5	0	26	Jayden Reed	6	4	21	8		0	7
Daniel .	Jackson		- 4	3	42		16	2	23	Cade McDonald	4	3	31	17		0	15
Brevyn	Spann-	Ford	5	3	40		16	0	18	Tre Mosley	3	3	28	7		0	12
Punting	5		No.	Yds	Avg	Lon	8	In20	TB	Punting	No.	Yds	Avg	Lon		In20	TI
										Bryce Baringer	4	203	50.8	55		0	1
Punt Re			No.		Yards		TD		Long	Punt Returns	No		Yards		TD		Long
	n Reddir	8	1		3		0		3	Kish Bahama	No		Manda		TO		
Kick Re			No.		Yards		TD		Long	Kick Returns	No		Yards		TD		Long
Tackles			UA-		Total		Sack	5	TFL	Tackles	UA		Total		Sacks		TFL
	o Sori-N	tarin	2-7		9		0.0		0.0	Kendell Brooks	8-		18		0.0		0.5
Tyler N			2-5		7		0.0		0.0	Cal Haladay	5		12		0.0		1.0
Terell S			4-0		4		0.0		0.0	Angelo Grose	7		11		0.0		0.0
Thomas	s Rush		3-1	1	4		0.0		0.0	Ben VanSumeren	3	-8	11		0.0		0.0

Purdue 20, #21/23 Minnesota 10



	Pur	due vs I rdue (nmary re Minnesot (3-2, 1-	a (Oct 0			-1,	1-1)							Stadiur	n: Hun	S	iite: Mi on Ban	01, 202 nneapoli k Stadiu :e: 4828
Team		utility							1st		2nd	3rd			4th			Total	
Purdu	ρ								10		0	0			10			20	
Minne									0		3	7			0			10	
COBU																			
Qtr	NG SUM	Scoring	7 Diav																V-H
1st				awning '	2 vel nuch	(#24 N	(Ein/	yran kir	k), 10-68,	04-26							-		7-0
1st			#24 M.Fi						k), 10-00,	, 04.20									10-0
2nd			- #95 M.					25											10-0
3rd									ick), 8-52	04.34									10-10
4th			#24 M.Fi						acity, 0 52	, 01.01									13-10
4th									ick), 2-70	, 00:45									20-10
												DUD							
FULL G	GAME											20					MIN 10		
	DOWNS	5										18					14		
	ES-YARD)								2	7-160					26-4		
	NG YDS		,								-	199					257		
	s Cmp-Ai										2	7-40-2					18-33		
			YS-YARD	DS .								7-359					59-3		
	e Returns										-	0-0					0-0		
	leturns-Y											1-11					2-2-		
Kickof	f Returns	-Yards										1-20					1-2	5	
	eption Re		ards									3-43					2-0		
	(Number											-46.6					5-43		
umble	es+Lost											1-1					1-0	j	
enalt	ies-Yard	5										4-55					3-30	a	
osses	ssion Tim	e									:	32:22					27:3	8	
Third-I	Down Co	nversio	ns								4	of 14					4 of 3	12	
Fourth	n-Down C	Convers	ions									0 of 0					0 of	1	
Red-Z	one Score	es-Char	nces									3-3					1-3	3	
				PURE	DUE										OTA				
Rushiı	•		No.	Gain	Loss	Net	TD	Lg	Avg		Rushing	No.		ain		Net	TD	Lg	Avg
	Mockobe		11	112	0	112	1	68	10.2		Bryce Williams	11		38	3	35	1	9	3.2
	Downing		10	32	0	32	1	11	3.2		Trey Potts	9		22	9	13	0	5	1.4
	O'Conne	11	4	13	3	10	0	9	2.5		Cole Kramer	1		0	0	0	0	0	0.0
Kobe I			2	7	1	6	0	7	3.0		Tanner Morgan	5		9	10	-1	0	5	-0.2
Passir				A-I	Yds	TD		ong	Sack		Passing		C-A-I		Yds	TD		.ong	Sack
	O'Conne	11		40-2	199	0		28	2		Tanner Morgan		3-33-		257	0		66	2
Receiv			TAR	No.	Yards			TD	Long		Receiving		AR	No.	Yards		AC	TD	Long
	e Jones		10	6	55	7		0	28		Daniel Jackson		9	6	110		56	0	66
	Burks		5	4	35	2		0	14		Bryce Williams		7	5	33		36	0	12
	Downing		4	4	28	2		0	12		Brevyn Spann-Ford		6	3	53		31	0	28
	Durham		5	4	21	4		0	9		Michael Brown-Steph		6	3	53		15	0	28
Puntir Jack A			No. 5	Yds 233	Avg 46.6	Lor 54		In20	2 7		Punting Mark Crawford	No. 5		Yds 215	Avg 43.0	Lor 46		In20	TB 0
				233															
	Returns		No.		Yards		TD		Long		Punt Returns	N	-		Yards		TD		Long
	e Jones		1		11		0		11		Quentin Redding	2	-		24		0		20
	leturns		No.		Yards		TD		Long		Kick Returns	N			Yards		TD		Long
	Burks		1		20		0		20		Quentin Redding	-			25		0		25
Fackle			UA		Total		Sack		TFL		Tackles		A-A		Total		Sack		TFL
Semisi	i Fakasiie		5-:		8		0.0		2.0		Braelen Oliver		1-6		7		0.0		0.0
	Hamptor	n	7-4		7		0.0		1.0		Mariano Sori-Marin		3-4		7		0.0		1.0
					6		0.5		0.5		Terell Smith		5-1		7		0.0		0.0
Branso	on Deen ssi Kane		3-3		5		0.0		0.0		Justin Walley		4-2		6		0.0		0.0

#24/RV Illinois 26, RV/RV Minnesota 14



Scoring Summary report Minnesota vs Illinois (Oct 15, 2022) Minnesota (4-2, 1-2) vs Illinois (6-1, 3-1) Date: Oct 15, 2022 Site: Champaign, Illinois Stadium: Memorial Stadium Attendance: 45683 NCAA SCORE BY QUARTERS Team Minnesota Total 14 26 1st 2nd 3rd Illinois SCORING SUMMARY Oth Time Scoring Play 1st 10:56 ILLINI - #2 C.Brown 40 yd pass from #3 T.Devito (#98 F.Pinton kick), 9-75, 04:04 2nd 13:06 ILLINI - #2 F.Pinton 31 yd FQ, 15-74, 05:38 V-H 0-7 0-10 2nd 08:30 MINN - #2 T.Morgan 9 yd rush (#95 M.Trickett kick), 8-80, 04:32 2nd 00:20 ILLINI - #98 F.Pinton 23 yd FG, 19-72, 08:05 7-10 7-13 14:34 MINN - 824 MIDBAIN 4 yd unb (196 MITCAR) 4 (183.10 34 14:34 MINN - 824 MIDBAIN 4 yd unb (196 MITCAR) 4 (184.10, 1-4, 00.13 34 11:45 ILLINI - 817 Dawlo 5 yd nah (198 F. Pinton kick), 7-75, 02-49 41:32 ILLINI - 887 F. Pinton 2 yd FG, 15-75, 05-54 40 03:22 ILLINI - 888 F. Pinton 30 yd FG, 15-6, 05-54 14-13 14-20 14-23 14-26 FULL GAME ILLIN MINN Score FIRST DOWNS RUSHES-YARDS (NET) PASSING YDS (NET) 14 12 26 27 54-220 24-142 38 6-18-3 42-180 0-0 6-168 0-0 6-168 0-0 4-40.2 0-0 252 25-32-0 86-472 0-0 1-0 1-18 3-0 3-39.7 0-0 PASSING YDS (NET) Passes Crrp-Altri A TOTAL OFFENSE PLAYS-YARDS Fundle Rutums-Yards Nickell Returns-Yards Nickell Returns-Yards Punts (Number-Arg) Fundlen-Lost Possession Time DissiDhura Coversion 2-20 6-56 40:04 6 of 17 19:56 2 of 7 1 of 1 2-2 Third-Down Conversions Fourth-Down Conversions Red-Zone Scores-Chances 4 of 4 5-5 MINNESOTA ILLINOIS No. Gain Loss Net TD 15 129 2 127 1 6 27 4 23 1 No. Gain Loss Net TD Lg Avg 41 190 180 0 17 4.4 6 32 4 28 0 23 4.7 3 17 0 17 1 10 5.7 Rushing Mohamed Ibrahim Tanner Morgan TEAM Rushing Chase Brown Chase Hayden Tommy Devito Isaiah Williams Lg Avg 44 8.5 9 3.8 -2 0 -2.0 10 3 1 0 3 Athan Kaliakmanis 0.0 10 -6 0 -3.0 2 3 0 Athan Kalakmanis Passing Tanner Morgan Athan Kaliakmanis Receiving Brewyn Spann-Ford Daniel Jackson Mahasman Ibenhim Passing Tommy Devito 4-12-1 Yds 21 **TD** 0 Long Sack C-A-I 25-32-0 Yds TD Long 252 1 40 Sack 0 26-2 17 0 11 TAR No. Yards YAC TD Long 23 7 0 11 TAR No. Yards YAC TD Long 9 9 62 18 0 15 7 58 8 0 12 2-6-2 Receiving Isaiah William Pat Bryant 4 4 2 4 0 Mohamed Ibrahim Michael Brown-Ste Brian Hightower Chase Brown 55 35 3 53 33 40 3 Punting Hugh Robertson Punt Returns Punting Mark Crawford No. In20 тв In20 TB Yds 161 Avg 40.2 Long 44 Long 47 Avg 39.7 Punt Returns TD Long TD Long No. No. Yards Yards Hank Beatty Kick Returns Quentin Redding Derik LeCaptain Tackles Tyler Nubin Braelen Oliver Jordan Howden Cody Lindenberg Kick Returns Peyton Vining Yards TD Long 92 No Yards 18 TD Long 18 151 17 17 17 TFL 2.0 1.0 1.0 0.0 **UA-A** 9-4 8-2 Tackles Gabe Jacas Seth Coleman UA-A 5-1 2-3 Total Tota 13 Sacks 0.0 0.0 1.0 5 10 9-1 4-3 0.0 0.0 Sydney Brown Jer'Zhan Newton 2-3 0.0 0.0 10 1.0 1-3

4

Cody Lindenberg

7

0.0

Team

#16/16 Penn State 45, RV/NR Minnesota 17

Minnesota 31, Rutgers O



Scoring Summary report Minnesota vs Penn State (Oct 22, 2022) Minnesota (4-3, 1-3) vs Penn State (6-1, 3-1)	Date: Oct 22, 2022 Site: University Park, Pennsylvania Stadium: Beaver Stadium Attendance: 109813
SCORE BY QUARTERS	

1st

- Culli		_				100		210 01				_		otai				
Minnesota					3		7 (7			17					
Penn State						0		17 2	1		7			45				
CORING SUMMARY	-												_					
Qtr Time Scorin															V-H			
	#95 M.Tr														3-0			
2nd 13:55 PSU - # 2nd 09:05 PSU - #							00.1.0	agar kick), 7-76, 02:55							3-3 3-10			
								egar kick), 7-76, 02:55 negar kick), 8-86, 03:05							3-10			
	#24 M.Ib														10-17			
								Pinegar kick), 4-64, 01:06							10-24			
	#10 N.Sin														10-31			
								gar kick), 11-67, 04:39							10-38			
4th 08:03 MINN -	#88 B.Sp	ann-For	d 2 yd p	ass fror	n #8 A.K	aliak	manis (#	95 M.Trickett kick), 14-68, (07:18						17-38			
4th 06:35 PSU - #	#10 N.Sin	gleton 3	0 yd rust	h (#92 J	. Pinegar	kick), 3-40, 0	1:27							17-45			
FULL GAME									MINN				PSU					
Score									17				45					
FIRST DOWNS									16				24					
RUSHES-YARDS (NE	T)							4	6-165				34-17	5				
PASSING YDS (NET)									175				304					
Passes Cmp-Att-Int									-22-1			:						
TOTAL OFFENSE PLA		os						6	68-340									
Fumble Returns-Yards	s								0-0				0-0					
Punt Returns-Yards								0-0 24										
Kickoff Returns-Yards									2-39				0-0					
Interception Returns-	Yards								1-37				1-35					
Punts (Number-Avg)								7	-42.7 0-0				4-42.					
Fumbles-Lost Penalties-Yards								0-0 8-52				0-0 4-35						
Penalties-Yards Possession Time									31:30 28:30									
Third-Down Conversion	000								of 13				20.30 5 of 1					
Fourth-Down Conversion									2 of 3				1 of :					
Red-Zone Scores-Cha									3-4				3-3					
		/INNES	SOTA							PENNS	TATE							
Rushing	No.	Gain	Loss	Net		Lg	Avg	Rushing	No.	Gain	Loss	Net	TD	Lg	Av			
Mohamed Ibrahim	30	113	11	102		13	3.4	Nicholas Singleton	13	81	2	79	2	30				
Athan Kaliakmanis	7	46	1	45		16	6.4	Kaytron Allen	15	77	0	77	0	14	5.1			
Bryce Williams	4	11	0	11	0	4	2.8	Tank Smith	4	15	2	13	0	9	3.2			
Trey Potts	5	12	5	7	0	7	1.4	Omari Evans	1	7	0	7	0	7	7.0			
Passing Athan Kaliakmanis	C-/		Yds 175	TD 1	Long 49		Sack 1	Passing Sean Clifford		-A-I 31-1	295	TD 4		ong 38	Sack			
Atnan Kallakmanis	9-2.	2-1	1/5	1	49		1	Drew Allar		2-0	295	4		9 9	0			
Receiving	TA	R No.	. Yard	+ v	AC T	D	Long	Receiving	TAR	2=0 No.	7 Yards			7 TD	Long			
Brevyn Spann-Ford	8	5	68		53 1		28	Parker Washington	8	7	70	1		1	35			
Michael Brown-Steph		2	55		6 0		49	Theo Johnson	6	5	75	1		1	25			
Lemeke Brockington	2	1	33		0 0		33	Mitchell Tinsley	6	4	58	7		1	30			
Bryce Williams	1	1	19		16 0		19	Kaytron Allen	3	3	13	1.		0	6			
Punting	No.	Yds	Avg	Lor		20	тв	Punting	No.	Yds	Avg	Lor		- In20	тв			
Mark Crawford	6	271	45.2	53		_	0	Barney Amor	4	169	42.2	48	<u> </u>	0	0			
TEAM	1	28	28.0	28			0	,		/				-	2			
Punt Returns	No.		Yards		TD	Ŀ	ong	Punt Returns	No		Yards		TD	L	Long			
								Parker Washington	2		-4		0		0			
Kick Returns	No.		Yards		TD		ong	Kick Returns	No.		Yards		TD	L	Long			
Quentin Redding	2		39		0	-	23				_							
Tackles	UA		Total		Sacks		TFL	Tackles	UA		Total		Sacks		TFL			
Mariano Sori-Marin	7-		15		0.0		0.0	Curtis Jacobs	7.		14		0.0		2.0			
Cody Lindenberg	3	4	7		0.0		0.0	Abdul Carter	3-		8		0.5		0.5			
Jordan Howden	4-		7		0.0		1.0	Ji'Ayir Brown	6-				0.0		0.0			



Scoring Su Rutgers vs Rutgers	s Minneso	ota (Oct			5-3, 2	-3)							Si Stadium	te: Minn : Huntin	eapoli eton B	Dct 29, is, Mini Bank St lance: 4	nesota adium	
SCORE BY QUARTERS	5										_							
Team							st		2nd 3				th			otal		
Rutgers							D		0 0				0			0		
Minnesota							D		14 ()		1	.7		3	81		
SCORING SUMMARY																		
Qtr Time Scorin	ng Play																V-H	
	I - #24 M	Ibrahin	n 2 yd rusl	n (#95	M.Trid	kett ki	ck), 19-9	9, 10:	27								0-7	
2nd 05:14 MINN	I - #24 M.	Ibrahin	n 1 yd rusl	n (#95	M.Tric	kett ki	ck), 13-84	5,07:0	03							0	0-14	
			n 28 yd ru				cick), 2-3	3, 00:4	49								0-21	
			t 31 yd F0														0-24	
4th 01:20 MINN	I - #21 B.	William	s 3 yd rusi	h (#95	M.Tric	kett ki	ck), 1-3, (00:02								0	0-31	
FULL GAME										RUT					MIN	N		
Score										0					31			
FIRST DOWNS	-1									7					21	- 0		
RUSHES-YARDS (NET)									21-48 86					53-2 122			
PASSING YDS (NET)									,	86 7-24-2								
Passes Cmp-Att-Int TOTAL OFFENSE PLA										7-24-2 15-134					14-21 74-3			
Fumble Returns-Yards		5							4	0-0	•				/4-3. 0-0			
Punt Returns-Yards										0-0					1-0			
Kickoff Returns-Yards										1-16					0-0			
Interception Returns-Y	(ands									0.0					2-32			
Punts (Number-Avg) 5-51.2									4-39.2									
Fumbles-Lost										1-1				0-0				
Penalties-Yards										9-53					5-45			
Possession Time										18:58					41:0			
Third-Down Conversio	ns									2 of 10					12 of :			
Fourth-Down Convers	ions									1 of 2					1 of			
Red-Zone Scores-Char	nces									0-0					4-4			
		RUTO	SERS								м	INNES	SOTA					
Rushing	No.	Gain	Loss	Net	TD	Lg	Avg		Rushing	No	D.	Gain	Loss	Net	TD	Lg	Ava	
Kyle Monangai	7	30	1	29	0	14	4.1	-	Mohamed Ibrahim	36	6	160	1	159	3	28	4.4	
Gavin Wimsatt	4	11	2	9	0	8	2.2		Trey Potts	6		57	0	57	0	40	9.5	
Aaron Young	3	7	0	7	0	3	2.3		Bryce Williams	7		18	1	17	1	8	2.4	
Aron Cruickshank	1	2	0	2	0	2	2.0		Tanner Morgan	3		17	0	17	0	15	5.7	
Passing	C-A	A-I	Yds	TD	Lo	ng	Sack		Passing		C-A	el 🛛	Yds	TD	Ŀ	ong	Sack	
Gavin Wimsatt	6-17		68	0	1		0		Tanner Morgan	1	14-2	1-0	122	0	2	21	0	
Noah Vedral	3-7	-1	18	0	1		1											
Receiving	TAR	No.	Yards	Y.	AC	TD	Long		Receiving		TAR	No.	Yar		AC	TD	Long	
Sean Ryan	8	4	46		1	0	18		Daniel Jackson		8	6	51		10	0	18	
Johnny Langan	5	3	26		4	0	13		Brevyn Spann-Ford		6	4	29		13	0	21	
Chris Long	6	2	14		2	0	9		Michael Brown-Steph	nens	3	2	23		6	0	14	
Shameen Jones	1	0	0		0	0	0		Bryce Williams		1	1	11		16	0	11	
Punting	No.	Yds	Avg	Lo		In20	TB		Punting	N		Yds	Avg	Lor		In20	TB	
Adam Korsak	5	256	51.2	7	7	2	0		Mark Crawford	4	1	157	39.2	52	2	1	2	
Punt Returns	No.		Yards		TD		Long		Punt Returns	1	No.		Yards		TD		Long	
									Quentin Redding		1		0		0		0	
Kick Returns	No.		Yards		TD		Long		Kick Returns		No.		Yards		TD	1	Long	
Aron Cruickshank	1		16		0		16		T . (1).				T		e		751	
Tackles	UA		Total		Sacks	5	TFL		Tackles		UA-A	4	Total		Sack	5	TFL	
Desmond Igbinosun	4-1		14		0.0		0.0		Terell Smith		5-1		6		0.0		0.0	
Avery Young	5-1		13		0.0		0.0		Cody Lindenberg		2-3		5		0.0		1.0	
Deion Jennings	4-		13 10		0.0		0.0		Mariano Sori+Marin Tyler Nubin		2-3		3		0.0		0.0	
Aaron Lewis	4-4	5	10		0.0		0.5		I VIEL INUDIN		3-0		3		0.0		0.0	

Total


4th

Minnesota 20, Nebraska 13




ANCOLO N	icoring Sum Iinnesota vs Iinnesota	s Nebra	ska (N			a (3-	6, 2-	4)				St	Site: adium:	Linco	In, Nel orial St	
CORE BY QU	JARTERS															
Team							1:	st	2nd 3rc	i i		4th		Т	otal	
/innesota				-			()	0 10	1		10			20	
lebraska							1	0	0 0			3			13	
CORING SU	MMARY															
Qtr Time	Scoring P	lay														V-H
1st 10:46	NEB - #6 C	.Purdy	2 yd ri	ush (#38	T.Blee	krode	kick),	9-75, 04:14								0-7
1st 04:18	NEB - #38	T.Bleek	krode 2	4 yd FG.	, 11-50,	, 04:31										0-10
3rd 10:30																3-10
							kick)	, 6-86, 03:01								10-10
4th 14:02																13-10
	MIN - #24 I							, 7-33, 03:48								20-10
4th 04:49	NEB - #38	T.Bleek	crode 2	% yd FG,	, 12-67,	04:33	3									20-13
FULL GAME										/IN 20				NEB 13		
Score FIRST DOW	NC									20 18				13		
RUSHES-YA										-125				35-14	4	
PASSING YE										175				121		
Passes Cmp										-20-0				11-26		
	ENSE PLAYS	VADD	c							-300				61-26		
Fumble Retu		TARD	,							0-0				0-0	.,	
Punt Returns										-28				0-0		
Punt Returns-Yards Kickoff Returns-Yards									-43				0-0			
Interception Returns-Yards								1-8				0.0				
Punts (Numb		-								37.0				6-55.	5	
Fumbles-Los										1-0				0.0		
Penalties-Ya										-18				2-10		
Possession T	ime								3	4:41				25:19	,	
Third-Down	Conversions								3	of 11				5 of 1	6	
Fourth-Down	n Conversion	s							0	of 0				1 of 2	2	
Red-Zone Sc	ores-Chance	.s								2-2				3-3		
			INNES								NEBR					
Rushing Mohamed Ib			Gain 133	Loss 5	Net 128	TD	Lg 11	Avg 4.0	Rushing Anthony Grant	No. 21	Gain 116	Loss 1	Net 115	TD 0	Lg 36	Av;
Athan Kaliak		32	27	0		0	16	9.0			30		24	1	13	4.0
Atnan Kallak Bryce Williar		3	2/	0	27	0	2	2.0	Chubba Purdy	6	30	6	4	0	13	4.0
bryce williai	115	2	3	2	1	0	3	0.5	Logan Smothers Rahmir Johnson	4	3	0	3	0	1	0.8
Trees Debte				∠ Yds	TD	Lor		Sack	Passing		A-I	Yds	TD	Lor		Sack
		C-A-		Tus	10			0	Logan Smothers	5-1		80	0	32		2
Passing	manic	C-A-		127	0											2
Passing Athan Kaliak		6-12-	-0	137 38	0	4							0	10		Long
Passing Athan Kaliak Tanner Morg		6-12-	-0 0	38	0	13	2	3	Chubba Purdy	6-1	16-1	41	0	10	TD	
Passing Athan Kaliak Tanner Morg Receiving	gan	6-12-	-0 0 No.	38 Yard	0 ds Y.	12 AC	2 TD	3 Long	Chubba Purdy Receiving		l6-1 No.	41 Yards	Y/	AC	TD 0	
Passing Athan Kaliak Tanner Morg Receiving Daniel Jacks	gan on	6-12- 6-8- TAR 7	-0 0 No. 5	38 Yard 88	0 ds Y.	12 AC 15	2 TD 0	3 Long 45	Chubba Purdy Receiving Trey Palmer	6-1 TAR 11	16-1 No. 5	41 Yards 37	Y/ 3	AC 0	0	10
Passing Athan Kaliak Tanner Morg Receiving Daniel Jacks Michael Brow	gan on wn-Stephens	6-12- 6-8- TAR 7	-0 0 No.	38 Yard	0 ds Y.	12 AC	2 TD	3 Long	Chubba Purdy Receiving Trey Palmer Marcus Washington	6-1 TAR	l6-1 No.	41 Yards	Y/	AC 0 7		
Passing Athan Kaliak Tanner Morg Receiving Daniel Jacks Michael Brow Dylan Wrigh	gan on wn-Stephens t	6-12- 6-8- TAR 7 6	-0 0 No. 5 3	38 Yard 88 27	0 ds Y.	AC 12	2 TD 0 0	3 Long 45 12	Chubba Purdy Receiving Trey Palmer	6-1 TAR 11 3 1	16-1 No. 5 2	41 Yards 37 63	3	AC 0 7 0	0	10 32
Passing Athan Kaliak Tanner Morg Receiving Daniel Jacks Michael Brow Dylan Wrigh Brevyn Span	gan on wn-Stephens t	6-12- 6-8- TAR 7 6 2	0 No. 5 3 2	38 Yard 88 27 54 9	0 ds Y.	12 15 5 2 6	2 TD 0 0 0	3 Long 45 12 38	Chubba Purdy Receiving Trey Palmer Marcus Washington Rahmir Johnson	6-1 TAR 11 3 1	No. 5 2 1	41 Yards 37 63 7 5	Y) 3	AC 0 7 0 3	0 0 0	10 32 7 5
Passing Athan Kaliak Tanner Morg Receiving Daniel Jacks Michael Brov Dylan Wrigh Brevyn Span Punting	on wn-Stephens t n-Ford	6-12- 6-8- TAR 7 6 2 2 2	-0 0 No. 5 3 2 1	38 Yard 88 27 54	0 ds Y	12 AC 15 5 2 6 8	2 TD 0 0 0 0	3 Long 45 12 38 9	Chubba Purdy Receiving Trey Palmer Marcus Washington Rahmir Johnson Chancellor Brewington	6-1 TAR 11 3 1 3	No. 5 2 1 1	41 Yards 37 63 7	Y) 3 1 1	AC 0 7 0 3 18	0 0 0 0	10 32 7 5
Passing Athan Kaliak Tanner Morg Receiving Daniel Jacks Michael Brow Dylan Wrigh Brevyn Span Punting Mark Crawfo	on wn-Stephens t n-Ford ord	6-12- 6-8-1 TAR 7 6 2 2 No. 6	0 No. 5 3 2 1 Yds	38 Yard 88 27 54 9 Avg 37.0	0 ds Y. 1 	12 7AC 15 5 2 6 78	2 TD 0 0 0 0 In20 3	3 45 12 38 9 TB 0	Chubba Purdy Receiving Trey Palmer Marcus Washington Rahmir Johnson Chancellor Brewington Punting Brian Buschini	6-1 TAR 11 3 1 3 No. 6	16-1 No. 5 2 1 1 Yds 333	41 Yards 37 63 7 5 5 Avg 55.5	Y/ 3 1 1 Lor 6	AC 0 7 0 3 1 1	0 0 0 In20	10 32 7 5 TB 1
Passing Athan Kaliak Tanner Morg Receiving Daniel Jacks Michael Brov Dylan Wrigh Brevyn Span Punting Mark Crawfo Punt Returns	gan on vn-Stephens t n-Ford ord s	6-12- 6-8-I TAR 7 6 2 2 No.	0 No. 5 3 2 1 Yds	38 Yard 88 27 54 9 Avg	0 ds Y. 1 	12 AC 15 5 2 6 8	2 TD 0 0 0 0 In20 3	3 45 12 38 9 TB	Chubba Purdy Receiving Trey Palmer Marcus Washington Rahmir Johnson Chancellor Brewington Punting	6-1 TAR 11 3 1 3 No.	16-1 No. 5 2 1 1 Yds 333	41 Yards 37 63 7 5 Avg	Y/ 3 1 1 Lor 6	AC 0 7 0 3 18	0 0 0 In20	10 32 7 5 TE
Passing Athan Kaliak Tanner Morg Receiving Daniel Jacks Michael Brov Dylan Wrigh Brevyn Span Punting Mark Crawfo Punt Return Quentin Red	gan on vn-Stephens t n-Ford ord s ding	6-12- 6-8- TAR 7 6 2 2 No. 6 No. 3	0 No. 5 3 2 1 Yds	38 Yard 88 27 54 9 Avg 37.0 Yards 28	0 ds Y. 1 Lon 45	12 AC 15 5 2 6 5 70 0	2 TD 0 0 0 0 In20 3	3 Long 45 12 38 9 TB 0 Long 14	Chubba Purdy Receiving Trey Palmer Marcus Washington Rahmir Johnson Chancellor Brewington Punting Brian Buschini Punt Returns	6-1 TAR 11 3 1 3 No. 6 No	ló-1 No. 5 2 1 1 Yds 333	41 Yards 37 63 7 5 5 4vg 55.5 Yards	Y/ 3 1 1 Lor 6:	AC 0 7 0 3 1 1 TD	0 0 0 In20	10 32 7 5 TE 1 Long
Passing Athan Kaliak Tanner Morg Receiving Daniel Jacks Michael Brow Dylan Wrigh Brevyn Span Punting Mark Crawfe Punt Returns Quentin Red Kick Returns	san on wn-Stephens t n-Ford ord s ding s	6-12- 6-8-1 TAR 7 6 2 2 No. 6 No. 3 No.	0 No. 5 3 2 1 Yds	38 Yard 88 27 54 9 Avg 37.0 Yards 28 Yards	0 ds Y. 1 Lon 45	12 AC 15 2 6 70 70 7D 7D	2 TD 0 0 0 0 In20 3	3 Long 45 12 38 9 TB 0 Long 14 Long	Chubba Purdy Receiving Trey Palmer Marcus Washington Rahmir Johnson Chancellor Brewington Punting Brian Buschini	6-1 TAR 11 3 1 3 No. 6	ló-1 No. 5 2 1 1 Yds 333	41 Yards 37 63 7 5 5 Avg 55.5	Y/ 3 1 1 Lor 6:	AC 0 7 0 3 1 1	0 0 0 In20	10 32 7 5 TE
Passing Athan Kaliak Tanner Morg Receiving Daniel Jacks Michael Brov Dylan Wrigh Brevyn Span Punting Mark Crawfo Punt Returns Quentin Red Kick Returns Quentin Red	san on wn-Stephens t n-Ford ord s ding s	6-12- 6-8-1 TAR 7 6 2 2 No. 6 No. 3 No. 2	0 0 5 3 2 1 Yds 222	38 Yard 88 27 54 9 Avg 37.0 Yards 28 Yards 43	0 1 1 1 1 1 1 1 1 1 1 1 1 1 1 1 1 1 1 1	12 AC 15 5 2 6 5 7 7 0 7 7 0 7 0 7 0	2 TD 0 0 0 0 1n20 3	3 Long 45 12 38 9 TB 0 Long 14 Long 25	Chubba Purdy <u>Receiving</u> Trey Palmer Marcus Washington Rahmir Johnson <u>Punting</u> Brian Buschini <u>Punt Returns</u> <u>Kick Returns</u>	6-1 TAR 11 3 1 3 No. 6 No	16-1 No. 5 2 1 1 Yds 333	41 Yards 37 63 7 55 5 Yards Yards	Y/ 3 1 1 Lor 6:	AC 0 7 0 3 ng 1 TD TD	0 0 0 In20 0	10 32 7 5 TE 1 Long
Passing Athan Kaliak Tanner Morg Receiving Daniel Jacks Michael Browy Dylan Wrigh Brevyn Span Punt Returns Quentin Red Kick Returns Quentin Red Tackles	san on vn-Stephens t n-Ford ord s ding s ding	6-12- 6-8-1 7 6 2 2 No. 6 No. 3 No. 2 UA-A	0 0 5 3 2 1 Yds 222	38 Yard 88 27 54 9 Avg 37.0 Yards 28 Yards 43 Total	0 1 1 1 1 1 1 1 1 1 1 1 1 1 1 1 1 1 1 1	12 AC 15 5 2 6 70 70 70 70 70 70 70 8 30000 70 70 70 70 70 70 70 70 70 70 70 70	2 TD 0 0 0 0 1n20 3	3 Long 45 12 38 9 TB 0 Long 14 Long 25 TFL	Chubba Purdy Receiving Trey Palmer Marcus Washington Rahmir Johnson Chancellor Brewington Punting Brian Buschini Punt Returns Kick Returns Tackles	6-1 TAR 11 3 1 3 No. 6 No No	16-1 No. 5 2 1 1 Yds 333 4	41 Yards 37 63 7 55 5 Yards Yards Yards	Y/ 3 1 1 Lor 6:	AC 0 7 0 3 1 1 TD TD Sacks	0 0 0 In20 0	10 32 7 5 1 Long TFL
Passing Athan Kaliak Tanner Morg Receiving Daniel Jacks Michael Brow Dylan Wrigh Brevyn Span Punting Mark Crawfr Punt Returns Quentin Red Tackles Cody Linden	gan on wn-Stephens t n-Ford ord s ding s ding berg	6-12- 6-8-1 7 6 2 2 No. 6 No. 3 No. 2 UA-A 5-3	-0 0 5 3 2 1 Yds 222	38 Yard 88 27 54 9 Avg 37.0 Yards 28 Yards 43 Total 8	0 1 1 1 1 1 1 1 1 1 1 1 1 1 1 1 1 1 1 1	12 AC 15 5 2 6 70 70 7D 0 7D 0 7D 0 5 8 acks 1.0	2 TD 0 0 0 0 1n20 3	3 45 12 38 9 TB 0 Long 14 Long 25 TFL 1.0	Chubba Purdy Receiving Trey Palmer Marcus Washington Rahmir Johnson Chancellor Brewington Punting Brian Buschini Punt Returns Kick Returns Tackles Myles Farmer	6-1 TAR 11 3 1 3 No. 6 No No 0 4-	16-1 No. 5 2 1 Yds 333	41 Yards 37 63 7 5 5 5 Yards Yards Yards 14	Y/ 3 1 1 Lor 6:	AC 0 7 0 3 1 TD TD Sacks 0.0	0 0 0 In20 0	10 32 7 5 1 Long Long TFL 0.0
Athan Kaliak Tanner Morg Receiving Daniel Jacks Michael Brow Dylan Wrigh Brevyn Span Punting Mark Crawfe Punt Returns Quentin Red Kick Returns Quentin Red Tackles	gan on wn-Stephens t n-Ford ord s ding s ding berg	6-12- 6-8-1 7 6 2 2 No. 6 No. 3 No. 2 UA-A	-0 0 5 3 2 1 Yds 222	38 Yard 88 27 54 9 Avg 37.0 Yards 28 Yards 43 Total	0 1 1 1 1 1 1 1 1 1 1 1 1 1 1 1 1 1 1 1	12 AC 15 5 2 6 70 70 70 70 70 70 70 8 30000 70 70 70 70 70 70 70 70 70 70 70 70	2 TD 0 0 0 0 1n20 3	3 Long 45 12 38 9 TB 0 Long 14 Long 25 TFL	Chubba Purdy Receiving Trey Palmer Marcus Washington Rahmir Johnson Chancellor Brewington Punting Brian Buschini Punt Returns Kick Returns Tackles	6-1 TAR 11 3 No. 6 No No 0 4- 5	16-1 No. 5 2 1 Yds 333	41 Yards 37 63 7 55 5 Yards Yards Yards	Y/ 3 1 1 Lor 6:	AC 0 7 0 3 1 1 TD TD Sacks	0 0 0 In20 0	10 32 7 5 1 Long TFL

Minnesota 31, Northwestern 3



Team									Ist	2nd	3rd		ith		To	end .	
	western								0	3	0		0				_
Minesota						7	7	3		14			1				
SCORIN	NG SUM	MARY															
Qtr		Scoring Pla	w														/-H
1st		MINN - #2		Ibrahin	n 6 vd rus	h(#95	M.Tric	kett ki	ck), 9-82.0	04:35							-7
2nd	07:57	MINN - #2	4 M.I	Ibrahin	n 1 yd rus	h (#95	M.Tric	kett ki	ck), 11-60	05:26						0	-14
2nd	01:27	NU-#90/	s.Stag	ge 35 y	rd FG, 6-7	6,005	61									3	-14
and	12:16	MINN - #5	5 M.	Tricket	tt 41 yd F	G, 4-2.	02:31									3	-17
4th	14:57	MINN - #2	4 M.I	Ibrahin	n 1 yd rus	h(#95	M.Tric	kett ki	ck), 12-59	.07:11						3	-24
461	04:24	MINN - #2	6 Z.E	vans d	ó yd rush (#95 M	Tricke	tt kick), 12-61, 0	7:59						3	-31
FULL GAI	ME										NU				MIN	N	
Score											3				31		
FIRST DO	OWNS										10				22		
RUSHES-	YARDS	(NET)									22-72				58-30	02	
PASSING											206				64		
Passes Ci											15-32-2				7-13	-0	
		PLAYS-Y	ARDS	;							54-278				71-36		
Fumble R											1-0				0-0		
Punt Retu											24				1-6		
Kickoff Re											0-0				1-6		
		urns-Yards									0-0				2-19	7	
Punts (Nu											5-38.6				5-39		
-umbles-											0.0				1-1		
Penalties											3-34				4-43		
Possessio											19:38				40:2		
Third-Do		vorcione													6 of 1		
Fourth-D		nversions									3 of 12 0 of 3						
	lown Co										0 of 3				0 of 1	0	
	lown Co	nversions -Chances	JOR.	тнw	FSTERN						0 of 3 1-2		50TA		0 of	0	
	lown Co	nversions -Chances		THW Gain	ESTERN Loss	Net	TD	Lg	Avg	Rushing	0 of 3 1-2	MINNE Gain	SOTA Loss	Net	0 of	D	A
Red-Zone	lown Co e Scores	nversions -Chances	. (TD 0	Lg 23	Avg 4.2	Rushing Mohamed Ibrahim	0 of 3 1-2			Net 178	0 of 4-4	0	
Red-Zone	Iown Co e Scores	nversions -Chances No	a. (Gain	Loss	Net				Mohamed Ibrahim	0 of 3 1-2 No.	Gain	Loss		0 of 4-4 TD	0 Lg	Av 4.
Red-Zone Rushing Evan Hul	lown Co e Scores	nversions -Chances No 13	ь. С	Sain 58	Loss 4	Net 54	0	23	4.2		0 of 3 1-2 No. 36	Gain 182	Loss 4	178	0 of 4-4 TD 3	0 Lg 21	4.
Red-Zone Rushing Evan Hul Cole Free Andrew C	lown Co e Scores I eman Clair	nversions -Chances No 13 2 1	ь. С	Gain 58 16	Loss 4 0	Net 54 16	0 0 0	23 8	4.2 8.0	Mohamed Ibrahim Trey Potts	0 of 3 1-2 No. 36 10	Gain 182 63	Loss 4 0	178 63	0 of 4-4 TD 3 0	0 Lg 21 16	4. 6. 4.
Red-Zone Rushing Evan Hul Cole Free Andrew C Malik Wa	lown Co e Scores I eman Clair	nversions -Chances No 13 2 1 1 1 1 1 1 1 1 1 1 1 1 1 1	3	58 58 16 3 1	Loss 4 0 0 0	Net 54 16 3 1	0 0 0	23 8 3 1	4.2 8.0 3.0 1.0	Mohamed Ibrahim Trey Potts Zach Evans Athan Kaliakmanis	0 of 3 1-2 No. 36 10 6 4	Gain 182 63 29 28	Loss 4 0 0 0	178 63 29 28	0 of 4-4 TD 3 0 1 0	0 Lg 21 16 12 13	4. 6. 4. 7.
Red-Zone Rushing Evan Hul Cole Free Andrew C Malik Wa Passing	lown Col e Scores II eman Clair ashingto	nversions -Chances No 13 2 1 n 1	c-A-I	Sain 58 16 3 1	Loss 4 0 0 0 Yds	Net 54 16 3 1 TD	0 0 0 Lor	23 8 3 1 8	4.2 8.0 3.0 1.0 Sack	Mohamed Ibrahim Trey Potts Zach Evans Athan Kaliakmanis Passing	0 of 3 1-2 No. 36 10 6 4 C-J	Gain 182 63 29 28 A-I	Loss 4 0 0 0 Yds	178 63 29 28 TD	0 of 4-4 TD 3 0 1 0 Lo	0 Lg 21 16 12 13 ng	4. 6. 4. 7. Sac
Red-Zone Rushing Evan Hul Cole Free Andrew C Malik Wa Passing Brendan	lown Co e Scores Il eman Clair ashingto Sullivan	nversions -Chances No 13 2 1 1 n 1	C-A-	58 16 3 1 1 0	Loss 4 0 0 0 Yds 94	Net 54 16 3 1 TD 0	0 0 0 Lor 37	23 8 3 1 9	4.2 8.0 3.0 1.0 Sack 2	Mohamed Ibrahim Trey Potts Zach Evans Athan Kaliakmanis	0 of 3 1-2 No. 36 10 6 4	Gain 182 63 29 28 A-I	Loss 4 0 0 0	178 63 29 28	0 of 4-4 TD 3 0 1 0	0 Lg 21 16 12 13 ng	4. 6. 4. 7.
Red-Zone Rushing Evan Hul Cole Free Andrew C Malik Wa Passing Brendan S Ryan Hilii	lown Co e Scores Il eman Clair ashingto Sullivan nski	nversions -Chances No 13 2 1 1 n 1 5 5	C-A-	58 16 3 1 1 0	Loss 4 0 0 Yds 94 68	Net 54 16 3 1 TD 0 0	0 0 0 Lor 37 49	23 8 3 1 9	4.2 8.0 3.0 1.0 Sack 2 0	Mohamed Ibrahim Trey Potts Zach Evans Athan Kaliakmanis Passing Athan Kaliakmanis	0 of 3 1-2 No. 36 10 6 4 C-J	Gain 182 63 29 28 A-I 3-0	Loss 4 0 0 Yds 64	178 63 29 28 TD	0 of 4-4 TD 3 0 1 0 Lo	0 Lg 21 16 12 13 ng	4. 6. 4. 7. Sach 0
Red-Zone Rushing Evan Hul Cole Free Andrew C Malik Wa Passing Brendan S Ryan Hilin Receivin	lown Co e Scores Il eman Clair ashingto Sullivan nski g	nversions -Chances No 13 2 1 1 n 1 5 3 3 7	<u>C-A-</u> -11- 3-11- AR	Sain 58 16 3 1 1 0 1	Loss 4 0 0 0 Yds 94	Net 54 16 3 1 TD 0 0	0 0 0 Lor 37 49	23 8 3 1 9	4.2 8.0 3.0 1.0 Sack 2	Mohamed Ibrahim Trey Potts Zach Evans Athan Kaliakmanis Passing	0 of 3 1-2 No. 36 10 6 4 C-J 7-1	Gain 182 63 29 28 A-I	Loss 4 0 0 0 Yds	178 63 29 28 TD 0	0 of 4-4 TD 3 0 1 0 Lo 1 AC	0 Lg 21 16 12 13 ng 9	4. 6. 4. 7. Sach 0
Red-Zone Rushing Evan Hul Cole Free Andrew C Malik Wa Passing Brendan S Ryan Hilii	lown Col e Scores Il eman Clair Sullivan nski g ashingto	nversions -Chances No 13 2 1 1 n 1 5 3 3 7	C-A- -11- 3-11- AR 0	Sain 58 16 3 1 1 0 1 No.	Loss 4 0 0 Yds 94 68 Yards	Net 54 16 3 1 TD 0 0 Y/	0 0 0 Lor 37 49 AC	23 8 3 1 9 TD	4.2 8.0 3.0 1.0 Sack 2 0 Long	Mohamed Ibrahim Trey Potts Zach Evans Athan Kaliakmanis Passing Athan Kaliakmanis Receiving	0 of 3 1-2 No. 36 10 6 4 C-J 7-1: TAR	Gain 182 63 29 28 A-1 3-0 No.	Loss 4 0 0 Yds 64 Yards	178 63 29 28 TD 0 Y/	0 of 4-4 7D 3 0 1 0 1 0 Lo 1 AC	0 Lg 21 16 12 13 ng 9 TD	4. 6. 7. Sacl 0 Lon
Red-Zone Rushing Evan Hull Cole Free Andrew C Malik Wa Passing Brendan Ryan Hilii Receiving Malik Wa	lown Col e Scores Il eman Clair Clair ashingto Sullivan nski g ashingto I	nversions -Chances No 13 2 1 1 1 2 1 1 1 2 1 1 3 2 1 1 1 3 2 1 1 1 3 2 1 1 1 1 1 1 1 1 1 1 1 1 1	<u>C-A-</u> 3 3-11- 3-11- AR 0 5	Sain 58 16 3 1 1 0 1 No. 6	Loss 4 0 0 Yds 94 68 Yards 97	Net 54 16 3 1 TD 0 0 Y/ 3 4	0 0 0 Lor 37 49 AC	23 8 3 1 9 TD 0	4.2 8.0 3.0 1.0 Sack 2 0 Long 49	Mohamed Ibrahim Trey Potts Zach Evans Athan Kaliakmanis Passing Athan Kaliakmanis Receiving Daniel Jackson Brevyn Spann-Ford	0 of 3 1-2 No. 36 10 6 4 C-4 7-1 TAR 5	Gain 182 63 29 28 A-I 3-0 No. 3	Loss 4 0 0 Yds 64 Yards 34	178 63 29 28 TD 0 Y/	0 of 4-4 3 0 1 0 Lo 1 AC 3 4	0 Lg 21 16 12 13 ng 9 7 TD 0	4. 6. 7. Sacl 0 Lon 19 7
Red-Zone Rushing Evan Hul Cole Free Andrew C Malik Wa Passing Brendan Ryan Hili Receivin Malik Wa Evan Hul	e Scores ll eman Clair ashingto Sullivan nski g ashingto ll avarro	nversions -Chances No 13 2 1 1 1 1 2 1 1 1 1 1 5 5 5 5 5 7 4 0 1 1 0 1 1 1 2 1 1 1 1 1 1 1 1 1 1 1 1	C-A- -11- -11- AR 0 5	Sain 58 16 3 1 1 0 1 No. 6 4	Loss 4 0 0 Yds 94 68 Yards 97 44	Net 54 16 3 1 TD 0 0 7/ 3 4 4	0 0 0 Lor 37 49 AC	23 8 3 1 9 TD 0 0	4.2 8.0 3.0 1.0 Sack 2 0 Long 49 31	Mohamed Ibrahim Trey Potts Zach Evans Athan Kaliakmanis Passing Athan Kaliakmanis Receiving Daniel Jackson	0 of 3 1-2 No. 36 10 6 4 C-J 7-1: TAR 5 3	Gain 182 63 29 28 A-I 3-0 No. 3 3 3	Loss 4 0 0 Vds 64 Yards 34 16	178 63 29 28 TD 0 Y/	0 of 4-4 3 0 1 0 Lo 1 AC 3 4	0 Lg 21 16 12 13 ng 9 TD 0 0	4. 6. 7. Sacl 0 Lon 19 7
Red-Zone Rushing Evan Hul Cole Free Andrew C Malik Wa Passing Brendan Ryan Hilin Receiving Malik Wa Evan Hul Donny Ni	e Scores ll eman Clair ashingto Sullivan nski g ashingto ll avarro	nversions -Chances No 10 2 1 1 1 1 2 1 1 1 1 1 5 5 1 7 4 7 7 4 7 7 7 7 7 7 7 7 7 7 7 7 7 7	<u>C-A-</u> -11- 3-11- AR 0 5	Sain 58 16 3 1 1 0 1 No. 6 4 2	Loss 4 0 0 Yds 94 68 Yards 97 44 7	Net 54 16 3 1 TD 0 0 7/ 3 4 4	0 0 0 Lor 37 49 AC 19 4 5	23 8 3 1 mg TD 0 0 0	4.2 8.0 3.0 1.0 Sack 2 0 Long 49 31 5	Mohamed Ibrahim Trey Potts Zach Evans Athan Kaliakmanis Passing Athan Kaliakmanis Receiving Daniel Jackson Brevyn Spann-Ford	0 of 3 1-2 No. 36 10 6 4 C-J 7-1: TAR 5 3	Gain 182 63 29 28 A-I 3-0 No. 3 3 3	Loss 4 0 0 Vds 64 Yards 34 16	178 63 29 28 TD 0 Y/	0 of 4-4 3 0 1 0 10 10 10 10 10 10 10 10 10 10 10	0 Lg 21 16 12 13 ng 9 TD 0 0	4. 6. 4. 7. Sach 0 Lon 19 7 14
Red-Zone Rushing Evan Hul Cole Free Andrew C Malik Wa Passing Brendan Brendan Ryan Hilin Receiving Malik Wa Evan Hul Donny Na Marshall Punting	own Co e Scores II eman Clair ashingto Sullivan nski g ashingto II avarro Lang	nversions -Chances No 13 12 11 n 1 5 3 3 7 4 n 1 n 1 0 No 1 0 1 1 0 1 1 1 1 1 1 1 1 1 1 1 1 1 1	C-A- -11- -11- -3-11- -11- -1- -1- -	Sain 58 16 3 1 1 0 1 No. 6 4 2 1	Loss 4 0 0 Yds 94 68 Yards 97 44 7 37 Avg	Net 54 16 3 1 TD 0 0 Y/ 3 4 4 4 4	0 0 0 Lor 37 49 AC 19 45 5 5 mg	23 8 3 1 % TD 0 0 0 0 0	4.2 8.0 3.0 1.0 Sack 2 0 Long 49 31 5 37	Mohamed Ibrahim Trey Potts Zach Evans Athan Kaliakmanis Passing Athan Kaliakmanis Receiving Daniel Jackson Brevyn Spann-Ford Dylan Wright Punting	0 of 3 1-2 No. 366 10 6 4 C-J 7-1 5 3 4 No.	Gain 182 63 29 28 A-I 3-0 No. 3 3 1	Loss 4 0 0 Vds 64 Yards 34 16 14	178 63 29 28 TD 0 Y/	0 of 4 4-4 3 0 1 0 10 10 10 10 10 10 10 10 10 10 10	0 Lg 21 16 12 13 ng 9 TD 0 0 0 0	4. 6. 7. Sack 0 Lon 19 7 14
Red-Zone Rushing Evan Hul Cole Free Andrew C Malik Wa Passing Brendan S Ryan Hilin Receiving Malik Wa Evan Hul Donny Na Marshall Punting Luke Ake	e Scores II eman Clair ashingto Sullivan nski g ashingto II avarro Lang	nversions -Chances No. 22 1 1 2 1 1 3 2 1 1 1 3 3 5 5 5 1 1 1 1 1 1 1 1 1 1 1 1	C-A- 	Sain 58 16 3 1 1 0 1 No. 6 4 2 1 Yds	Loss 4 0 0 Yds 94 68 Yards 97 44 7 37 44 37 8xg 38.6	Net 54 16 3 1 TD 0 0 Y/ 3 4 4 4 5 Lor 44	0 0 0 Lor 37 45 AC 19 47 4 5 5 ng 4	23 8 3 1 8 7 7 7 7 7 7 7 7 7 7 7 7 7 7 7 7 7 7 7	4.2 8.0 3.0 1.0 Sack 2 0 Long 49 31 5 37 TB 0	Mohamed Ibrahim Trey Potts Zach Evans Athan Kaliakmanis Pasang Athan Kaliakmanis Receiving Daniel Jackson Brevyn Spann-Ford Dylan Wright Puning Mark Crawford	0 of 3 1-2 No. 366 10 6 4 C-J 7-1 5 3 4 No. 5	Gain 182 63 29 28 A-I 3-0 No. 3 3 1 Yds	Loss 4 0 0 Yds 64 Yards 34 16 14 Avg 39.4	178 63 29 28 TD 0 Y/ 3 1 1 0 (1 2 4 4	0 of 4 4-4 TD 3 0 1 0 Lo 1 1 0 0 1 0 1 0 0 1 0 1 0 0 1 0 0 1 0 0 0 1 0 1 0 0 0 0 0 1 0 0 0 0 0 0 0 0 0 0 0 0 0	0 1 2 1 1 1 1 1 1 1 1 1 1 1 1 1	4. 6. 4. 7. Sach 0 Lon 19 7 7 14
Red-Zone Rushing Evan Hul Cole Free Andrew C Malik Wa Passing Brendan S Ryan Hilin Receivin Malik Wa Evan Hul Donny Na Marshall Punting Luke Ake Punt Reto	e Scores E Scores I eman Clair Sullivan nski g ashingto I avarro Lang ers urns	nversions -Chances No. 22 1 1 2 1 1 0 1 2 1 1 0 1 0 5 5 0 0 0 0 0 0 0 0 0 0 0 0 0	C-A- -11- -11- -3-11- -11- -1- -1- -	Sain 58 16 3 1 1 0 1 No. 6 4 2 1 Yds	Loss 4 0 0 Yds 94 68 Yards 97 44 7 37 Avg	Net 54 16 3 1 TD 0 0 Y/ 3 4 4 4 5 Lor 44	0 0 0 Lor 37 49 AC 19 45 5 5 mg	23 8 3 1 8 7 7 7 7 7 7 7 7 7 7 7 7 7 7 7 7 7 7 7	4.2 8.0 3.0 1.0 Sack 2 0 Long 49 31 5 37 TB	Mohamed Ibrahim Trey Potts Zach Evans Athan Kaliakmanis Passing Athan Kaliakmanis Receiving Daniel Jackson Brevyn Spann-Ford Dylan Wright Punting Mark Crawford Punt Returns	0 of 3 1-2 No. 366 10 6 4 C-J 7-1 5 3 4 No.	Gain 182 63 29 28 A-I 3-0 No. 3 3 1 Yds	Loss 4 0 0 Yds 64 Yards 34 16 14 Avg	178 63 29 28 TD 0 Y/ 3 1 1 0 (1 2 4 4	0 of 4 4-4 3 0 1 0 10 10 10 10 10 10 10 10 10 10 10	0 1 2 1 1 1 1 1 1 1 1 1 1 1 1 1	4. 6. 7. Sack 0 Lon 19 7 14
Red-Zone Rushing Evan Hul Cole Free Andrew C Malik Wa Passing Brendan S Ryan Hilin Receiving Malik Wa Evan Hul Donny Na Marshall Punting Luke Ake	e Scores E Scores II Clair asshingto Sullivan nski g sshingto I avarro Lang ers urns avarro	nversions -Chances No 133 2 1 1 n 1 3 2 1 n 1 3 3 7 7 7 7 7 7 7 7 7 7 7 7 7	C-A- 	Sain 58 16 3 1 1 0 1 No. 6 4 2 1 Yds	Loss 4 0 9 Yds 94 68 Yards 97 44 7 37 44 38.6 Yards	Net 54 16 3 1 TD 0 0 Y/ 3 3 4 4 4 4 4 4 4	0 0 0 Lor 37 45 AC 5 5 ng 4 5 5 7 4 5 5 7 4 5 5 7 4 5 5	23 8 3 1 rp 0 0 0 0 0 0 0 0 0 0 0	4.2 8.0 3.0 1.0 Sack 2 0 Long 31 5 37 TB 0 Long 0	Mohaned Ubrahim Trey Potts Zach Evans Athan Kaliakmanis Passing Athan Kaliakmanis Receiving Dariel Jackson Brevyn Spasm-Ford Dylan Wright Punting Mark Crawford Punt Returns Quentin Redding	0 of 3 1-2 No. 36 10 6 4 C-1 7-1: 7-1: 3 4 No. 5 No.	Gain 182 63 29 28 A-I 3-0 No. 3 3 1 Yds	Loss 4 0 0 Yds 64 Yards 34 16 14 Avg 39.4 Yards	178 63 29 28 TD 0 Y/ 3 1 0 (0 28 TD 0 0 28 TD 0 0 28 CD 0 28 CD 0 28 CD 0 28 CD 0 28 CD 29 28 CD 29 28 CD 29 28 CD 29 28 CD 29 28 CD 29 28 CD 29 28 CD 29 28 CD 29 28 CD 29 28 CD 20 28 CD 29 28 CD 29 28 CD 20 28 CD 29 28 CD 20 28 CD 20 28 CD 20 28 CD 20 28 CD 20 C 20 C	0 of 4-4 TD 3 0 1 1	0 Lg 21 16 12 13 ng 9 TD 0 0 0 0 1n20 2 Lg	4. 6. 7. Sad 0 19 7 14 Th 0 Cong 6
Red-Zone Rushing Evan Hull Cole Free Andrew C Malik Wa Passing Brendan S Ryan Hilli Receiving Malik Wa Evan Hull Donny Na Marshall Punting Luke Ake Punt Retr Donny Na	e Scores E Scores II Clair asshingto Sullivan nski g sshingto I avarro Lang ers urns avarro	nversions -Chances No 133 2 1 1 n 1 3 2 1 n 1 3 3 7 7 7 7 7 7 7 7 7 7 7 7 7	C-A- 	Sain 58 16 3 1 1 0 1 No. 6 4 2 1 Yds	Loss 4 0 0 Yds 94 68 Yards 97 44 7 7 37 4 4 38.6 38.6 Yards 38.6	Net 54 16 3 1 TD 0 0 Y/ 3 3 4 4 4 4 4 4 4	0 0 0 45 45 47 4 5 5 ng 4 7 4 5 5 0	23 8 3 1 rp 0 0 0 0 0 0 0 0 0 0 0	4.2 8.0 3.0 1.0 Sack 2 0 Long 49 31 5 37 TB 0 Long	Mchaned Ubrahim Trep Potts Zach Evans Athan Kaliakmanis Passing Athan Kaliakmanis Receiving Daniel Jackson Breyn Spann-Ford Dylan Wright Punting Mark Conferent Punt Returns Quentin Redding Kick Returns	0 of 3 1-2 No. 36 10 6 4 C-J 7-1 5 3 4 No. 5 5 3 4 No. 1	Gain 182 63 29 28 A-I 3-0 No. 3 3 1 Yds	Loss 4 0 0 Yds 64 Yards 34 16 14 Avg 39.4 Yards 6	178 63 29 28 TD 0 Y/ 3 1 0 (0 28 TD 0 0 28 TD 0 0 28 CD 0 28 CD 0 28 CD 0 28 CD 0 28 CD 29 28 CD 29 28 CD 29 28 CD 29 28 CD 29 28 CD 29 28 CD 29 28 CD 29 28 CD 29 28 CD 29 28 CD 20 28 CD 29 28 CD 29 28 CD 20 28 CD 29 28 CD 20 28 CD 20 28 CD 20 28 CD 20 28 CD 20 C 20 C	0 of i 4-4 TD 3 0 1 0 0 1 0 0 1 0 0 1 0 0 1 0 0 1 0 0 0 1 0 0 0 1 0 0 0 0 0 0 0 0 0 0 0 0 0	0 Lg 21 16 12 13 ng 9 TD 0 0 0 0 1n20 2 Lg	4. 6. 7. 5ad 0 19 7 14 T (Cong
Red-Zone Rushing Evan Hul Cole Free Andrew C Malik Wa Passing Brendan S Ryan Hilin Receiving Malik Wa Barshall Punting Luke Ake Punt Reter Donny Na Kick Reter	e Scores E Scores II Clair asshingto Sullivan nski g sshingto I avarro Lang ers urns avarro	nversions -Chances Not 113 2 113 2 113 2 113 2 113 12 13 13 2 13 13 13 2 13 13 2 13 13 2 13 14 15 15 15 15 15 15 15 15 15 15	<u>x</u> C-A- 2-11- 3-11- AR 0 5 3 3- 0 5 3 2 No.	Sain 58 16 3 1 1 0 1 1 No. 6 4 2 1 Yds 193	Loss 4 0 94 68 Yards 97 44 7 37 44 38.6 Yards -4 Yards	Net 54 16 3 1 TD 0 0 Y/ 3 3 4 4 4 4 4 4 4	0 0 0 45 47 47 4 4 5 5 mg 4 4 TD 0 TD	23 8 3 1 rp 0 0 0 0 0 0 0 0 0 0 0	4.2 8.0 3.0 1.0 Sack 0 Long 0 Long 0 Long 0 Long	Mchaned Ubrahim Trep Potts Zach Evans Athan Kaliakmanis Passing Athan Kaliakmanis Receiving Daniel Jackson Brevyn Spann-Ford Dylan Wright Punting Mark Crawford Dylan Wright Punt Redding Kick Returns Quentin Redding	0 of 3 1-2 No. 36 10 6 4 C 7-1: TAR 5 3 3 4 No. 5 No. 1 No. 1	Main 182 63 29 28 A-I 3-0 No. 3 1 Yds 197	Loss 4 0 Vds 64 Yards 34 16 14 16 14 39.4 Yards 6 Yards 6 Yards 6	178 63 29 28 TD 0 Y/ 3 1 0 (0 28 TD 0 0 28 TD 0 0 28 CD 0 28 CD 0 28 CD 0 28 CD 0 28 CD 29 28 CD 29 28 CD 29 28 CD 29 28 CD 29 28 CD 29 28 CD 29 28 CD 29 28 CD 29 28 CD 29 28 CD 20 28 CD 29 28 CD 29 28 CD 20 28 CD 29 28 CD 20 28 CD 20 28 CD 20 28 CD 20 28 CD 20 C 20 C	0 of / 4-4 3 0 1 0 <u>Lo</u> 1 4 4 7 7 0 7 7 0 7 7 0 0	0 Lg 21 16 12 13 mg 9 TD 0 0 0 0 1n20 2 L 1 1 1 1 1 1 1 1 1 1 1 1 1	4. 6. 7. Sad 0 19 7 14 T (Cong 6 Long 6
Red-Zone Rushing Evan Hul Cole Free Andrew C Malik Wa Passing Brendan S Ryan Hili Receiving Malik Wa Evan Hul Donny Ni Marshall Punting Luke Ake Punt Reti Donny Ni Kick Retu	Nown Co Se Scores II Imman Clair Sullivan	nversions -Chances Not 113 2 113 2 113 2 113 2 113 12 13 13 2 13 13 13 2 13 13 2 13 13 2 13 14 15 15 15 15 15 15 15 15 15 15	A C-A-I P-11 3-11 AR 0 5 5 3 0. No. 2 No. UA-A	Sain 58 16 3 1 1 0 1 1 No. 6 4 2 1 Yds 193	Loss 4 0 0 Yds 94 68 Yards 97 44 7 37 4vg 38.6 Yards -4 Yards -4 Yards	Net 54 16 3 1 TD 0 0 Y/ 3 3 4 4 4 4 4 4 4	0 0 0 1 0 1 0 1 0 7 7 4 5 5 9 7 7 4 4 5 5 7 7 7 7 7 7 7 7 7 7 7 4 9 9 7 7 4 9 9 7 7 7 4 5 7 7 7 7 7 7 7 7 7 7 7 7 7 7 7	23 8 3 1 rp 0 0 0 0 0 0 0 0 0 0 0	4.2 8.0 3.0 1.0 Sack 2 0 Long 0 Long 0 Long TFL	Mahamed Ibrahim Trey Potts Zach Evans Athan Kallakmanis Passing Athan Kalakmanis Receiving Daniel Jackson Brevyn Spann-Ford Dylan Wright Paning Mark Cardword Purt Returns Quentin Redding Kick Returns Quentin Redding Tackles	0 of 3 1-2 No. 36 10 6 4 C-y 7-1 TAR 5 3 4 No. 1 No. 1 UA	Gain 182 63 29 28 A-I No. No. No. Yds 197 -A	Loss 4 0 0 Yds 64 Yards 34 16 14 14 39,4 Yards 39,4 Yards 6 Yards 6 Total	178 63 29 28 TD 0 Y/ 3 1 0 (0 28 TD 0 0 28 TD 0 0 28 CD 0 28 CD 0 28 CD 0 28 CD 0 28 CD 29 28 CD 29 28 CD 29 28 CD 29 28 CD 29 28 CD 29 28 CD 29 28 CD 29 28 CD 29 28 CD 29 28 CD 20 28 CD 29 28 CD 29 28 CD 20 28 CD 29 28 CD 20 28 CD 20 28 CD 20 28 CD 20 28 CD 20 C 20 C	0 of / 4-4 3 0 1 0 1 0 1 0 1 0 1 0 1 0 1 0 1 0 1 0	0 Lg 21 16 12 13 mg 9 TD 0 0 0 0 1n20 2 L 1 1 1 1 1 1 1 1 1 1 1 1 1	4. 4. 7. Sacl 0 Long 6 Cong 6 TFL
Red-Zone Rushing Evan Hull Cole Free Andrew C Malik Wa Passing Brendan T Receiving Malik Wa Evan Hull Domry N: Marshall Domry N: Marshall Domry N: Kick Rett Tackles Devin Tu	kown Co e Scores li eman Clair Sullivan Sullivan Sullivan Sullivan esshingto li avarro Lang errs urns avarro urns mer	nversions -Chances Not 113 2 113 2 113 2 113 2 113 12 13 13 2 13 13 13 2 13 13 2 13 13 2 13 14 15 15 15 15 15 15 15 15 15 15	C-A -11 -11 -3-11 AR 0 	Sain 58 16 3 1 1 0 1 1 No. 6 4 2 1 Yds 193	Loss 4 0 0 Yds 94 68 Yards 97 44 7 37 4vg 38.6 Yards 38.6 Yards -4 Yards 10	Net 54 16 3 1 TD 0 0 Y/ 3 3 4 4 4 4 4 4 4	0 0 0 Lor 37 45 7 4 5 5 7 7 4 5 7 7 4 7 7 7 7 7 7 7	23 8 3 1 rp 0 0 0 0 0 0 0 0 0 0 0	4.2 8.0 3.0 1.00 Sack 2 0 Long 0 Long 0 Long 0 TFL 0.0	Mchaned Ubrahim Trep Potts Zach Evans Athan Kaliakmanis Passing Athan Kaliakmanis Receiving Daviel Jackson Brevyn Spann-Ford Dylan Wright Punting Mark Crawford Punt Returns Quentin Redding Kick Returns Quentin Redding Taddes Cody Lindenberg	0 of 3 1-2 No. 36 10 6 4 C-J 7-1 TAR 5 3 4 No. 5 No. 1 No. 1 No. 3 4 3 4 3 4 3 4 3 5 8 1 1 1 1 1 1 1 1 1 1 1 1 1	Gain 182 63 29 28 A-1 3-0 No. 3 1 Yds 197 -A 3 3	Loss 4 0 0 Yds 64 Yards 34 16 14 Avg 39.4 Yards 6 Yards 6 Yards 6 Total 6	178 63 29 28 TD 0 Y/ 3 1 0 (0 28 TD 0 0 28 TD 0 0 28 CD 0 28 CD 0 28 CD 0 28 CD 0 28 CD 29 28 CD 29 28 CD 29 28 CD 29 28 CD 29 28 CD 29 28 CD 29 28 CD 29 28 CD 29 28 CD 29 28 CD 20 28 CD 29 28 CD 29 28 CD 20 28 CD 29 28 CD 20 28 CD 20 28 CD 20 28 CD 20 28 CD 20 C 20 C	0 of / 4-4 3 0 1 0 Lo Lo Lo Lo 2 4 4 7 D 0 5 acke 0.0	0 Lg 21 16 12 13 mg 9 TD 0 0 0 0 1n20 2 L 1 1 1 1 1 1 1 1 1 1 1 1 1	4. 4. 7. Sacl 0 Lon 19 7 14 T (Long 6 Long 6 TFL 0.0
Red-Zone Rushing Evan Hul Cole Free Andrew C Malik Wa Passing Brendan S Ryan Hili Receiving Malik Wa Evan Hul Donny Ni Marshall Punting Luke Ake Punt Reti Donny Ni Kick Retu	kown Co e Scores II eman Clair Sullivan Sullivan sishingto Sullivan Sulliva	nversions -Chances Not 113 2 113 2 113 2 113 2 113 12 13 13 2 13 13 13 2 13 13 2 13 13 2 13 14 15 15 15 15 15 15 15 15 15 15	A C-A-I P-11 3-11 AR 0 5 5 3 0. No. 2 No. UA-A	Sain 58 16 3 1 1 0 1 1 No. 6 4 2 1 Yds 193	Loss 4 0 0 Yds 94 68 Yards 97 44 7 37 4vg 38.6 Yards -4 Yards -4 Yards	Net 54 16 3 1 TD 0 0 Y/ 3 3 4 4 4 4 4 4 4	0 0 0 1 0 1 0 1 0 7 7 4 5 5 9 7 7 4 4 5 5 7 7 7 7 7 7 7 7 7 7 7 4 9 9 7 7 4 9 9 7 7 7 4 5 7 7 7 7 7 7 7 7 7 7 7 7 7 7 7	23 8 3 1 rp 0 0 0 0 0 0 0 0 0 0 0	4.2 8.0 3.0 1.0 Sack 2 0 Long 0 Long 0 Long TFL	Mahamed Ibrahim Trey Potts Zach Evans Athan Kallakmanis Passing Athan Kalakmanis Receiving Daniel Jackson Brevyn Spann-Ford Dylan Wright Paning Mark Cardword Purt Returns Quentin Redding Kick Returns Quentin Redding Tackles	0 of 3 1-2 No. 36 10 6 4 C-y 7-1 TAR 5 3 4 No. 1 No. 1 UA	Gain 182 63 29 28 A-1 3-0 No. 3 1 Yds 197 -A 3 3 3 3 3 3 3 3 3 3 3 3 3	Loss 4 0 0 Yds 64 Yards 34 16 14 14 39,4 Yards 39,4 Yards 6 Yards 6 Total	178 63 29 28 TD 0 Y/ 3 1 0 (0 28 TD 0 0 28 TD 0 0 28 CD 0 28 CD 0 28 CD 0 28 CD 0 28 CD 29 28 CD 29 28 CD 29 28 CD 29 28 CD 29 28 CD 29 28 CD 29 28 CD 29 28 CD 29 28 CD 29 28 CD 20 28 CD 29 28 CD 29 28 CD 20 28 CD 29 28 CD 20 28 CD 20 28 CD 20 28 CD 20 28 CD 20 C 20 C	0 of / 4-4 3 0 1 0 1 0 1 0 1 0 1 0 1 0 1 0 1 0 1 0	0 Lg 21 16 12 13 mg 9 TD 0 0 0 0 1n20 2 L 1 1 1 1 1 1 1 1 1 1 1 1 1	4. 4. 7. Sacl 0 Long 6 Cong 6 TFL

Minnesota vs. Iowa // Nov. 19, 2022



FLOYD OF ROSEDALE Minnesota vs. Iowa

The states of Minnesota and Iowa battle it out every year in college football, when their teams face each other in one of the most emotional rivalries in the country. The winner of the game earns the right to keep the bronze statue of a pig called "Floyd of Rosedale."

The year was 1935, and emotions were running hot heading into the Minnesota-lowa game. Bernie Bierman's Gophers were 5-0, and Ossie Solem's Hawkeyes were 4-0-1. Iowa had recently been reinstated to eligibility following a suspension for slush-fund violations, a suspension that had been ardently supported by a Minnesota

representative. To make matters worse, Iowa fans still remembered the contest from the year before, when Minnesota players had roughed up Hawkeye star Ozzie Simmons so badly that he had to leave the game because of injuries.

The game in 1935 was at Iowa, and the host state had not forgotten either of the incidents. Iowa Governor Clyde Herring incited the fans and joined in the bitter feelings toward the state to the north and its football squad by saying, "If the officials stand for any rough tactics like Minnesota used last year, I'm sure the crowd won't."

Greatly alarmed, Minnesota's Governor Floyd Olson tried to cool the hot heads of fans on both sides of the border with his telegrammed answer to Herring. "Minnesota folks are excited over your statement about lowa crowds lynching the Minnesota football team. I have assured them you are law abiding gentlemen and are only trying to get our goat...I will bet you a Minnesota prize hog against an lowa prize hog that Minnesota wins."

The diplomatic tactic eased the tension, and the game was a hard-fought, but cleanly played, 13-6 Minnesota victory. More importantly, no mob of angry fans got involved in any postgame, extracurricular activity. The Golden Gophers brought home "Floyd of Rosedale," an award-winning prize pig which had been donated by Allen Loomis, the owner of Rosedale Farms near Fort Dodge, Iowa, and named after the Minnesota governor.

A few days later, Governor Herring collected Floyd and personally walked him into Governor Olson's carpeted office. About the same time, news surfaced that an lowa fan had sworn out a warrant charging Herring with gambling. Olson good-naturedly offered asylum, but Herring declined. "I might have to go home and write out a pardon for myself," Herring joked.

Governor Olson later offered Floyd up as the grand prize in a state-wide essay-writing contest, which was won by 14-year old Robert Jones. Jones later sold the hog to the U of M. A year later, the University sold Floyd to J.B. Gjerdrum, a breeder who lived near Mabel, Minn., on the Iowa-Minnesota border, for "about \$50" according to Gjerdrum. Sadly, in a death most unbefitting a figure of such stature, Floyd passed on to that great pigpen in the sky. As Gjerdrum noted, "We had him about a year. There was hog cholera around...One day he just leaned up against a straw pile and died."

The spirit of good sportsmanship embodied by Floyd lives on in the form of a 15 1/2-inch high, 21-inch long bronze statue of the prize hog. The sculpture was commissioned by Governor Olson and created by Charles Brioschi, a St. Paul artist.

Every year, since 1935, these two border-state rivals have fought for the right to pen the bronze pig in their own trophy case. Every college football season, Minnesota and Iowa fight for "Floyd of Rosedale," a symbol of how interstate tension can be averted through athletic competition.



	. (,	
1939	1983	2005
1945	1985	2007
1947	1986	2008
1950	1987	2009
1953	1988	2012
1955	1991	2013
1956	1993	2015
1957	1994	2016
1958	1995	2017
1959	1996	2018
1963	1997	2019
1968	2001	2020
1976	2002	2021
1977	2003	
1982	2004	
MINN	ESOT	A (42)
		• •
1935	1960	1979
1936	1961	1980
1937	1962	1981
1938	1964	1984
1940	1965	1989
1941	1966	1990

IOWA (43)

1737	1702	1701
1938	1964	1984
1940	1965	1989
1941	1966	1990
1942	1967	1992
1943	1969	1998
1944	1971	1999
1946	1972	2000
1948	1973	2006
1949	1974	2010
1952	1975	2011
1954	1978	2014

TIES (2)

¹⁹⁵¹ 1970





131 Teams 10 Conferences 42 Bowls 25 Awards

collegepressbox is the official media website for Division I football

Access and download game notes, quotes, statistics, media guides, headshots, logos and more for all FBS schools, conferences, postseason games, awards and the College Football Playoff

For access, please register for an account at: collegepressbox.com/register

for the second se

collegepressboxvideo