# FOOTBALL

6 NATIONAL CHAMPIONSHIPS • 9 BIG TEN CHAMPIONSHIPS • 2015 COLLEGE FOOTBALL PLAYOFF • 25 AP TOP-25 FINISHES MICHIGAN STATE ATHLETIC COMMUNICATIONS • 534 BIRCH ROAD • Z-22 BRESLIN CENTER • EAST LANSING, MICH. 48824 OFFICE PHONE: 517-355-2271 • WEBSITE: MSUSPARTANS.COM • TWITTER: @MSU\_FOOTBALL • INSTAGRAM: MSU\_SPARTANS

### **SCHEDULES & SCOREBOARDS**

MICHIGAN STATE (2-1, 0-0 BIG TEN)								
Sept. 2	<b>BOWLING GREEN (ESP</b>	NU) Ŵ, 35-10						
Sept. 9	WESTERN MICHIGAN (E	3TN) W, 28-14						
Sept. 23	NOTRE DAME (FOX)	L, 18-38						
Sept. 30	IOWA (FOX)	4 p.m.						
Oct. 7	at Michigan (ABC)	7:30 p.m.						
Oct. 14	at Minnesota	TBA						
Oct. 21	INDIANA (HC)	3:30 p.m./4 p.m.						
Oct. 28	at Northwestern	TBA						
Nov. 4	PENN STATE	TBA						
Nov. 11	at Ohio State	TBA						
Nov. 18	MARYLAND	TBA						
Nov. 25	at Rutgers	TBA						
IOWA (3	3-1, 0-1 BIG TEN)							
Sept. 2	WYOMING	W, 24-3						
Sept. 9	at Iowa State	W, 44-41 (OT)						

Sept. 9	at Iowa State	W, 44-41 (OT)
Sept. 16	NORTH TEXAS	W, 31-14
Sept. 23	No. 4/4 PENN STATE	L, 19-21
Sept. 30	at Michigan State	4 p.m.
Oct. 7	ILLINOIS	12 p.m.
Oct. 21	at Northwestern	TBA
Oct. 28	MINNESOTA	TBA
Nov. 4	OHIO STATE	TBA
Nov. 11	at Wisconsin	TBA
Nov. 18	PURDUE	TBA
Nov. 24	at Nebraska	4 p.m.
All times	listed - Fastern Rankings -	AP/Coaches

### MEDIA COVERAGE

TV: FOX Play-by-Play: Aaron Goldsmith Analyst: Brady Quinn Sideline: Bruce Feldman



RADIO: SPARTAN SPORTS NETWORK

Play-by-Play: George Blaha Analyst: Jason Strayhorn Sideline: Seth Newman Broadcast Host: Will Tieman Website: SpartanSportsNetwork.com Mobile: SSN 24/7 App (iOS, Android)

Flagship Stations: Lansing: WMMQ (94.9 FM)/WJIM (1240 AM); Detroit: WJR (760 AM)

Affiliates: 40 affiliates listed at SpartanSportsNetwork.com Satellite: Ch. 135 (Sirius), Ch. 195 (XM), Ch. 957 (SiriusXM.com)

### **MSU ATHLETIC COMMUNICATIONS**

Assistant Director/Football	Contact Ben Phlegar
	(517) 896-0031
E-Mail	phlegarb@ath.msu.edu
Assistant Director/Football	ContactZach Fisher
Cell Phone	(517) 896-2413
E-Mail	zfisher@ath.msu.edu
Office Phone	
Website	msuspartans.com
Twitter	@msu_football
	-



Date	Saturday, Sept. 30
Kickoff	4:12 p.m. EDT
Location	East Lansing, Mich.
Stadium	. Spartan Stadium (75,005)
Surface	Natural Grass
TV/Web/Mobile	FOX/FOX Sports Go
Live StatsGame	tracker (msuspartans.com)
Tickets	msuspartans.com
All-Time Series	lowa leads, 23-21-2
Series in East Lansing	<b>g</b> Tied, 10-10-1
Last Meeting	MSU 16, Iowa 13 (2015)
Current Series Streak	2 by MSU (2013-)



Head Coach Mark Dantonio MSU Record 92-43 (11th year) Overall Record 110-60 (14th year) Record vs. Iowa 4-4



Head Coach Kirk Ferentz Iowa Record 139-93 (19th year) Overall Record 150-114 (22nd year) Record vs. MSU 7-7

### FIRST-AND-10 -

• Michigan State opens the 2017 Big Ten schedule against Iowa on Saturday, Sept. 30 at 4 p.m. in Spartan Stadium. The game will be televised nationally on FOX. The Spartans (2-1) fell to Notre Dame at home last Saturday night, 38-18, while the Hawkeyes (3-1, 0-1) lost their Big Ten opener against No. 4 Penn State, 21-19, on the last play of the game.

• This marks the first meeting between the two teams since the 2015 Big Ten Championship Game in Indianapolis, when No. 5 Michigan State edged the previously undefeated and fourth-ranked Hawkeyes, 16-13, to win the Big Ten title and earn a berth in the College Football Playoff. LJ Scott capped a remarkable 22-play, 82-yard drive in the fourth quarter that took 9:04 on the clock with a 1-yard touchdown run with just 27 seconds remaining in the game.

• Saturday's game marks the 47th meeting between Michigan State and Iowa. The Hawkeyes lead the all-time series, 23-21-2. **Mark Dantonio** is 4-4 in his tenure against the Hawkeyes, but MSU has won three of the last four meetings, including two straight. Iowa head coach **Kirk Ferentz** is 7-7 in his career against the Spartans. This marks the first meeting in Spartan Stadium since 2012; the series is tied in East Lansing, 10-10-1.

• Michigan State University will induct five members into its Athletics Hall of Fame on Thursday, Sept. 28, as part of the "Celebrate 2017" weekend. The Class of 2017 includes: **Bob Apisa** (football), **Joe Baum** (soccer), **Bob Cassleman** (track & field), **Kristin Haynie** (basketball) and **Dr. Clarence Underwood** (administration).

• The "Celebrate 2017" weekend includes the eighth-annual Varsity Letter Jacket Presentation and Hall of Fame induction ceremony on Thursday, Sept. 28, and culminates on Saturday, Sept. 30 with a special recognition of the Hall of Famers during the Michigan State-Iowa football game in Spartan Stadium.

• Munn Field on the campus of Michigan State will be the site of this week's *BTN Tailgate* show from 10 a.m. to noon. In its second season, *BTN Tailgate* has expanded to two hours. Last year, *BTN Tailgate* held its debut show at Munn Field for the MSU-Wisconsin game on Sept. 24. The live show is the home for Big Ten football fans on Saturday mornings, capturing the unique game day environment on each campus, with fan interaction, special guests, football analysis and special features. **Dave Revsine, Gerry DiNardo**, **Anthony "Spice" Adams** and **Michelle McMahon** will return on-air this season, welcoming former Ohio State quarterback **Stanley Jackson** to the group of on-air personalities. Entrance will open at 9 a.m. ET.

### MICHIGAN STATE FOOTBALL • MSUSPARTANS.COM • @MSU\_FOOTBALL



### **MICHIGAN STATE QUICK FACTS**

GENERAL INFORMATION Location: East Lansing, Mich. Enrollment: 50,344 (fall 2016) Conference: Big Ten (East Division) Nickname: Spartans Colors: Green and White President: Dr. Lou Anna K. Simon Athletics Director: Mark Hollis Stadium (Capacity): Spartan Stadium (75,005) Surface: Natural Grass Press Box Number: 517-353-0630

#### COACHING STAFF Head Coach:

Mark Dantonio (South Carolina, 1979) Record at MSU: 92-43 (11th season) Career Record: 110-60 (14th season) Associate Head Coach/Co-Defensive Coordinator/ Secondary: Harlon Barnett (11th year; Michigan State,

1990)Assistant Head Coach/Offensive Line/Recruiting Coordinator: Mark Staten (11th year; Miami-Ohio, 2001) Co-Defensive Coordinator/Linebackers: Mike Tressel (11th year; Cornell [lowa] College, 1996) Co-Offensive Coordinator/Running Backs: Dave Warner (11th year; Syracuse, 1982) Co-Offensive Coordinator/Tight Ends: Jim Bollman (fifth year; Ohio, 1977) **Defensive Tackles:** Ron Burton (fifth year; North Carolina, 1987) Quarterbacks: Brad Salem (eighth year; Augustana College, 1992) Wide Receivers: Terrence Samuel (seventh year; Purdue, 1995) Defensive Ends/Special Teams: Mark Snyder (third year; Marshall, 1988) Assistant AD/Director of Football Operations:

Tim Allen (10th year; Bethel [Kansas] College, 1986) Director of Player Personnel: Sheldon White (second year; Miami-Ohio, 1988)

### **FOOTBALL HISTORY**

All-Time Record: 686-451-44 (.599) First Season of Football: 1896 Bowl Games: 26 (11-15) National Championships: 6 (1951, 1952, 1955, 1957, 1965, 1966) Big Ten Championships: 9 (1953, 1965, 1966, 1978, 1987, 1990, 2010, 2013, 2015) Big Ten Division Championships: 3 (2011, 2013, 2015) College Football Playoff appearances: 1 (2015)

### 2017 SPARTAN CAPSULE

Offense: Multiple | Defense: Multiple 4-3 Lettermen Lost: 37 (20 offense, 15 defense, 2 specialists)

Lettermen Returning: 39 (16 offense, 21 defense, 2 specialists)

Starters Lost: 14 (7 offense, 5 defense, 2 specialists) Starters Returning: 13 (4 offense, 7 defense, 2 specialists)

Offensive Starters Lost (8): OT Kodi Kieler\*, FB Prescott Line, OT Miguel Machado\*, WR Monty Madaris, C Benny McGowan, QB Tyler O'Connor, TE Josiah Price, WR R.J. Shelton

Offensive Starters Returning (4): OG Brian Allen\*, OT Cole Chewins\*, OG Tyler Higby\*, RB LJ Scott

\* Counting six offensive linemen as starters in 2016; several starting combinations were used during the season.

Defensive Starters Lost (8): LB Riley Bullough, CB Vayante Copeland\*, FS Demetrious Cox, CB Darian Hicks\*, DE Evan Jones, NT Malik McDowell, SS Montae Nicholson, DT Kevin Williams

Defensive Starters Returning (4): DE Demetrius Cooper, LB Andrew Dowell, LB Chris Frey, CB Justin Layne\*

\* Counting three starting cornerbacks as starters in 2016.

• Former two-time All-American fullback **Bob Apisa**, who is a member of the 2017 MSU Athletics Hall of Fame Class, will be the honorary captain for the Iowa game. Apisa will officially be inducted into the MSU Athletics Hall of Fame in a ceremony on Thursday night. A three-year letterwinner from 1965-67, Apisa was a member of the 1965 and 1966 National Champion and Big Ten Champion Spartans.

• Sophomore Brian Lewerke leads the Spartans not only in total offense (957 yards; 319.0 ypg.) and passing (751 yards; 250.3 ypg.), but also in rushing (206 yards; 68.7 ypg.) and rushing touchdowns (2). Lewerke led the Spartans in rushing the first two games (69 yards vs. Bowling Green; career-high 81 vs. Western Michigan) and had 56 yards vs. Notre Dame. Lewerke leads the Big Ten in total offense (319.0 ypg.) and also ranks among the Big Ten leaders in passing (third at 250.3 ypg.) and passing efficiency (eighth with 138.0 rating). Against Notre Dame, Lewerke's career-high 396 yards of total offense (340 passing, 56 rushing) was the fourth-highest single-game total in the school record book. He also set career highs for passing yards (340; tied for 18th most in MSU single-game history), completions (31, tied for fifth in MSU single-game history) and passing attempts (51, seventh in MSU single-game history).

• Michigan State is in the midst of its second-winningest decade in school history. The Spartans are 70-26 (.729) since 2010 and during that span, MSU has claimed three Big Ten Championships (2010, 2013, 2015) and three Big Ten Division titles (2011, 2013, 2015). In addition, the Spartans recorded a school-record four consecutive bowl victories (2012 Outback against No. 18 Georgia, 2012 Buffalo Wild Wings against TCU, 2014 Rose Bowl Game against No. 5 Stanford, 2015 Cotton Bowl Classic against No. 4 Baylor), which also tied a Big Ten record. MSU was the only school to finish in the top-six of the national polls from 2013-15 (No. 3 in 2013, No. 5 in 2014, No. 6 in 2015).

• Now in his 11th season as head coach of the Spartans, **Mark Dantonio** owns a 92-43 (.681) record. Dantonio has won the most Big Ten Championships (three) and bowl games (four) of any Spartan head coach and also ranks first with nine bowl appearances. **He is the only active Big Ten coach to win multiple Big Ten Championships (2010, 2013, 2015), claim a victory in the Rose Bowl (2014), and coach in the College Football Playoff (2015).** The second-winningest coach in school history with 92 victories, trailing only Hall of Famer Duffy Daugherty (109), Dantonio also ranks first in program history in conference winning percentage (.654, 53-28 record, minimum 10 games), second in home wins (55) and AP Top 25 victories (17), tied for second in Big Ten wins (53) and AP Top 25 finishes (six), and fifth in overall winning percentage (.681).

### MICHIGAN STATE-IOWA SERIES: NOTES AND STATISTICS

### **TEAM COMPARISONS -**

	Michigan State	lowa
Basic Offense	Multiple	Multiple
Basic Defense	Multiple 4-3	4-3
Offensive Starters Returning	4	7
Defensive Starters Returning	4	8
Specialists Returning	2	1

### STAT LEADERS -

**Michigan State:** 

Rushing – Brian Lewerke (26 carries for 206 yards, 7.9 avg, 2 TDs) Passing – Brian Lewerke (66-of-105, .629, 751 yards, 6 TDs, 2 INTs) Receiving – Darrell Stewart (15 catches for 159 yards, 10.6 avg., 1 TD) Tackles – Joe Bachie (25 tackles, 7 solo, 18 assists, 0.5 TFLs)

### lowa:

Rushing – Akrum Wadley (79 carries for 338 yards, 4.3 avg, 2 TDs) Passing – Nate Stanley (64-of-105 for 846 yards, 12 TDs, 1 INT) Receiving – Nick Easley (18 catches for 189 yards, 10.5 avg, 3 TDs) Tackles – Josey Jewell (42 tackles, 25 solo, 17 assists. 5.5 TFLs, 2 sacks, 1 INT, 4 PBUs, 1 FR)



WEEKLY MEDIA PLANNER									
Ionday, Sept. Tuesday, Sept. Wednesday, Sept. Thursday, Sept. Friday, Sept. Saturday, Sept. Sunday, Oct.									
25	26	27	28	29	30	1			
No media availability. <u>7:37 a.m.</u> Mark Dantonio's weekly interview on WJR 760-AM. <u>5:30 p.m.</u> Spartan Football All- Access TV show debuts on FOX Sports Detroit.	11:15 a.m.         Game notes available at msuspartans.com.         11:30 a.m.         Mark Dantonio's weekly press conference (Spartan Stadium/North End Zone – Media Center). Live on SpartanSportsNetwork.com.         12:32 p.m.         Mark Dantonio's weekly Big Ten Teleconference.	12:30 p.m. Quarterbacks coach Brad Salem and defensive ends coach/special teams coordinator Mark Snyder will be available for brief interviews (10 minutes each) in the Skandalaris Football Center lobby. <u>3:45 p.m.</u> Closed practice.	No media availability. <u>3:45 p.m.</u> Closed practice. <u>7-8 p.m.</u> Mark Dantonio Weekly Radio Show at Reno's East on 1310 Abbot Rd. in East Lansing (live on Spartan Sports Network radio affiliates and SSN 24/7 app).	TBA Walk-thru. Closed to media and no interviews.	4:12 p.m. Kickoff vs. Iowa (FOX).	Approximately 6:30 p.m. Coach Dantonio weekly teleconference.			
ALL ACCESS	3:45 p.m. Closed practice. <u>6 p.m.</u> Requested players available for interviews following practice.		BARTAN SPORT						

laura

### STAT COMPARISON (CONFERENCE RANK, FBS RANK) –

	Michigan State	lowa	
Scoring	27.0 (13/84)	29.5 (10/73)	
Total Offense	472.7 (4/36)	367.0 (12/93)	
Rushing Offense	220.7 (4/30)	155.5 (10/77)	
Passing Offense	252.0 (6/56)	211.5 (10/80)	
Time of Possession	34:58 (3/8)	31:46 (6/40)	
Third Down Conversions	.531 (2/7)	.439 (3/41)	
Red Zone Offense	.692 (14/116)	.769 (11/97)	
Sacks Allowed	1.33 (4/37)	1.25 (3/29)	
Scoring Defense	20.7 (8/43)	19.8 (6/37)	
Total Defense	254.0 (4/9)	396.0 (10/78)	
Rushing Defense	121.7 (7/43)	146.5 (10/69)	
Passing Defense	132.3 (1/7)	249.5 (10/84)	
Third Down Conversions Defense	.262 (2/9)	.268 (4/14)	
Red Zone Defense	.833 (8/68)	.909 (12/101)	
Sacks	2.00 (8/65)	2.25 (7/54)	
Turnover Margin	-2.00 (14/125)	0.00 (7/59)	
Fewest Penalty Yards	50.7 (8/56)	49.3 (7/52)	

### A QUICK GLANCE AT IOWA (3-1, 0-1 BIG TEN) -

• The Hawkeyes are 3-1 on the season after suffering their first loss of 2017 with a 21-19 last-second loss to No. 4 Penn State Saturday night in their B1G opener. The Nittany Lions scored on fourth-and-goal from the 7-yard line as time expired to deny the Hawkeyes the upset. Iowa opened its season with a 24-3 win over Wyoming on Sept. 2, then a 44-41 OT victory at rival Iowa State on Sept. 9, then a 31-14 home win over North Texas on Sept. 16 before last Saturday's heartbreaking loss.

• **Kirk Ferentz** is in his 19th season as the Hawkeyes' head coach. He is the dean of NCAA Division I football coaches, amassing a 138-93 record at Iowa and a 150-114 overall record in his 22nd year as a collegiate head coach.

• Last week against Penn State, Iowa posted 273 yards of total offense, with 191 yards passing and 82 yards rushing. Sophomore quarterback **Nate Stanley** was 13-of-22 for 191 yards with two TDs. Iowa's rushing was done by two players, with senior running back **Akrum Wadley**'s 80 yards on 19 carries and one TD, while Stanley added 2 yards on four rushing attempts. Wadley also led Iowa's receiving with four catches for 75 yards and one TD. Junior wide receiver **Nick Easley** had the other TD catch, a 21-yarder from Stanley.

• The Hawkeye defense was led by senior linebacker **Josey Jewell**, who was named Big Ten Co-Defensive Player of the Week after tying his career-high with 16 tackles, including 11 solo stops to go with a career-best three tackles for loss. Jewell also snared one interception and added two pass break-ups. It is Jewell's second B1G Defensive Player of the Week honor this season.

• Iowa's defense was on the field for 39:39 on Saturday and held the Penn State offense to 19 points, despite yielding 579 yards of total offense, holding the Nittany Lions to four field goal attempts, making two, while blocking one. The Hawkeyes also forced two turnovers, with one interception and one fumble.

### **AROUND THE BIG TEN**

	2017 BIG TEN STANDING Conf. Games							
Michigan Ohio State Penn State Maryland <i>Michigan State</i> Indiana Rutgers	1-0 1-0 0-0 <b>0-0</b> 0-1 0-1	.000 1.000 .000 .000 .000 .000	4-0 1.000 3-1 .750 4-0 1.000 2-1 .667 <b>2-1 .667</b> 2-1 .667 1-3 .250					
West Division Nebraska Minnesota Wisconsin Illinois Northwestern Iowa Purdue	1-0 0-0 0-0 0-0 0-0 0-1 0-1	.000 .000 .000 .000 .000 .000 .000	2-2         .500           3-0         1.000           3-0         1.000           2-1         .667           2-1         .667           3-1         .750           2-2         .500					



### THIS WEEK'S SCHEDULE

Nebraska at Illinois, 8 p.m. (FS1) (Friday) Maryland at Minnesota, 12 p.m. (BTN) Northwestern at Wisconsin, 12 p.m. (ABC) Indiana at Penn State, 3:30 p.m. (BTN) *Iowa at Michigan State, 4 p.m. (FOX)* Ohio State at Rutgers, 7:30 p.m. (BTN)

### LAST WEEK'S RESULTS

Ohio State 54, UNLV 21 Central Florida 38, Maryland 10 Indiana 52, Georgia Southern 17 Nebraska 27, Rutgers 17 Michigan 28, Purdue 10 Penn State 21, Iowa 19 *Notre Dame 38, Michigan State 18* 



### ATHLETIC COMMUNICATIONS

### **GENERAL INFORMATION**

Mailing Address	
Breslin Center, 534 Birch	Road, Room Z-22
East Lansing, MI 48824	,
Office Phone	(517) 355-2271
Fax	
Website	msuspartans.com

### **SOCIAL MEDIA**

Facebook	MSUAthletics
Twitter (Football)	@MSU_Footbal
Twitter (Athletics)	
Instagram	MSU Spartans
YouTube Channel	MSUSpartanAthletics
Pinterest	

### STAFF

Associate AD/Communicat	ionsMatt Larson larson@ath.msu.edu ContactBen Phlegar
Email	larson@ath.msu.edu
Assistant Director/Football	ContactBen Phlegar
Cell Phone	
Email	phlegarb@ath.msu.edu
Assistant Director/Football	ContactZach Fisher
Cell Phone	(517) 896-2413
Email	zfisher@ath.msu.edu
Athletic Communications D	Contact
Email	jweir@ath.msu.edu
Assistant Director	Jeff Barnes
Email	jbarnes@ath.msu.edu
Assistant Director	Kara Fisher
Email	Jirector Jamie Baldwin jweir@ath.msu.edu Jeff Barnes ibarnes@ath.msu.edu Kara Fisher Bob Armstrong armstr84@ath.msu.edu Nick Baker nbaker@ath.msu.edu
Video Producer	Bob Armstrong
Email	armstr84@ath.msu.edu
Director of Digital Production	on Nick Baker
Email	nbaker@ath.msu.edu
Video Producer	Jacob Huber huberjac@ath.msu.edu r Justin Garant
Email	huberjac@ath.msu.edu
Senior All-Access Produce	rJustin Garant
Email	garantju@ath.msu.edu
Video Producer	Matt McCullough
Email	mccull13@ath.msu.edu
Video Producer	Ben Owen
Email	owenbenj@ath.msu.edu
Video Producer	Julian Stall
Email	
Director of Graphic Design	
Email	kyle.barnes@ath.msu.edu
Office Assistant	Paulette Martis
Email	martis@ath.msu.edu
Staff Assistant	Grace Amberg
Email	ambergg1@ath.msu.edu
Statt Assistant	Chelsey Stoa
Email	Grace Amberg ambergg1@ath.msu.edu Chelsey Stoa stoachel@ath.msu.edu
VILLED STALL ASSISTATIT	Nathan Wiseman
Emoil	



• On the season, Iowa is 10th in the B1G in scoring offense (29.3 ppg), while ranking sixth in scoring defense (19.8 ppg). The Hawkeyes are 10th in rushing offense (155.5 ypg), while ranking 10th in passing offense (211.5 ypg), to rank 12th in total offense (367.0 ypg). Defensively, Iowa is 10th in rushing defense (146.5 ypg) and 10th in passing defense (249.5 ypg), to also rank 10th in total defense (390.0 ypg).

• Additionally, Iowa is second in the conference in passing efficiency (164.4), while the Hawkeye defense is tied for second in interceptions with five.

• Stanley leads the B1G and is 12th in the FBS in passing TDs with 12, as well as ranking is seventh in the league in total offense (205.5 ypg), as well as seventh in passing (211.5 ypg), ranking sixth in pass efficiency (164.4), completing 64-of-105 attempts (.610) for 846 yards with the 12 TDs and one INT.

• Wadley is eighth in the conference in rushing (84.5 ypg) with 79 carries for 338 yards with two TDs. He is also ninth in receiving (56.8 ypg) with 10 catches for 227 yards and two scores. Wadley's 22.7 yards per catch average is second in the B1G and 18th in the FBS. Wadley is second in the league and sixth in the nation in all-purpose yards (166.3 ypg), along with seventh in kick returns (25.0 ypr).

• Easley is tied for eighth in the B1G in receptions, averaging 4.5 per game, with 18 catches for 189 yards (47.3 ypg) with three TDs.

• Defensively, Jewell leads the B1G with 44 tackles, topping the conference and ranking ninth in FBS. Jewell is also sixth in the B1G with 5.5 tackles for loss.

• The Hawkeye defense has two players ranked in the top 10 in the B1G in sacks, as sophomore defensive end **Anthony Nelson** is tied for third with three, while freshman defensive end **A.J. Epenesa** is tied for sixth with 2.5. Junior defensive end **Parker Hesse** is tied for third in the league with 6.0 tackles for loss.

• Junior cornerback **Joshua Jackson** tops both the B1G and FBS with 2.3 passes defended, logging a league-lead tying seven pass break-ups and two interceptions.

 Junior placekicker Miguel Recinos is ninth in the league in scoring for kickers with 5.5 points per game, making 13-of-13 PATs and 3-of-4 FGs, with a long of 44-yards. His lone miss of the season came on Saturday when he had a field goal attempt blocked.

### **MSU/IOWA CONNECTIONS -**

 Iowa defensive coordinator Phil Parker, a 1986 Michigan State graduate, was a four-year letterman and three-time first-team All-Big Ten defensive back for the Spartans from 1982-85. Parker was named MVP of the 1984 Cherry Bowl (nine tackles and an interception vs. Army) and also helped lead the Spartans to a trip to the 1985 All-American Bowl. He later served as a graduate assistant under George Perles for the 1987 Big Ten and 1988 Rose Bowl championship team. Parker still ranks third among MSU's career leaders in interceptions with 16.

### **MSU/IOWA SERIES NOTES -**

• This marks the first meeting between the two teams since the 2015 Big Ten Championship Game in Indianapolis, when No. 5 Michigan State edged the previously undefeated and fourth-ranked Hawkeyes, 16-13, to win the Big Ten title and earn a berth in the College Football Playoff. LJ Scott capped a remarkable 22-play, 82-yard drive that took 9:04 on the clock with a 1-yard touchdown run with just 27 seconds remaining in the game.

ALL-TIME SERIES RESULTS VS. IOWA												
Overall: 2	1-23-2			1978	W	42-7	Н	1996	L	30-37	А	
H: 10-10-1	; A: 10-1	I3-1; N: 1-0		1979	L	23-33	А	1999	W	49-3	Н	
1953	W	21-7	А	1980	L	0-41	Н	2000	L	16-21	А	
1954	L	10-14	А	1981	L	7-36	А	2001	W	31-28	Н	
1959	L	8-37	А	1982	L	18-24	Н	2002	L	16-44	А	
1960	L	15-27	Н	1983	L	6-12	Н	2003	W	20-10	Н	
1965	W	35-0	А	1984	W	17-16	А	2004	L	16-38	А	
1966	W	56-7	Н	1985	L	31-35	А	2007	L	27-34 (20	DT) A	
1969	L	18-19	А	1986	L	21-24	Н	2008	W	16-13	Н	
1970	W	37-0	Н	1987	W	19-14	А	2009	L	13-15	Н	
1971	W	34-3	Н	1988	Т	10-10	Н	2010	L	6-37	А	
1972	Т	6-6	А	1989	W	17-14	А	2011	W	37-21	А	
1973	W	15-6	А	1990	L	7-12	Н	2012	L	16-19 (20	DT) H	
1974	W	60-21	Н	1993	W	24-10	Н	2013	W	26-14	А	
1975	W	27-23	А	1994	L	14-19	А	2015	W	16-13	N1	
1976	L	17-30	Н	1995	L	7-21	Н	N1 Big 1	Fen Chan	npionship Ga	ime	
1977	W	22-16	А									



• Saturday's game marks the 47th meeting between Michigan State and Iowa. The Hawkeyes lead the all-time series, 23-21-2. **Mark Dantonio** is 4-4 in his tenure against the Hawkeyes, but MSU has won three of the last four meetings, including two straight. Iowa head coach **Kirk Ferentz** is 7-7 in his career against the Spartans. This marks the first meeting in Spartan Stadium since 2012; the series is tied in East Lansing, 10-10-1.

Here's a look at MSU's results against lowa under Michigan State head coach Mark Dantonio (4-4):

Date	Result	Site
Oct. 27, 2007	lowa 34, Michigan State 27 (2OT)	Iowa City
Oct. 4, 2008	Michigan State 16, Iowa 13	East Lansing
Oct. 24, 2009	No. 7 Iowa 15, Michigan State 13	East Lansing
Oct. 30, 2010	No. 18 Iowa 37, No. 5 Michigan State 6	Iowa City
Nov. 12, 2011	No. 13 Michigan State 37, Iowa 21	Iowa City
Oct. 13, 2012	lowa 19, Michigan State 16 (2OT)	East Lansing
Oct. 5, 2013	Michigan State 26, Iowa 14	lowa City
Dec. 5, 2015	No. 5 Michigan State 16, No. 4 Iowa 13	Indianapolis

### SPARTANS FROM THE HAWKEYE STATE -

• Michigan State's 2017 roster features two players from Iowa: freshman kicker **Cole Hahn** (West Des Moines/ Valley High School) and freshman quarterback **Rocky Lombardi** (Clive/Valley High School).

### THE LAST MEETING -

**Dec. 5, 2015, in Indianapolis (AP): LJ Scott**'s late lunge did more than put the ball across the goal line - it put No. 5 Michigan State in the College Football Playoff. Scott kept powering forward and stretched the ball into the end zone for a touchdown with 27 seconds left that sent the Spartans past No. 4 Iowa in the Big Ten Championship Game. Quarterback **Connor Cook** led the Spartans on a 22-play drive that set up Scott's 1-yard run on third down. A half-dozen Iowa defenders tried to stop Scott, but he wouldn't be denied.

After settling for three field goals in the first 59 1/2 minutes, Cook moved the Spartans 82 yards for the game-winning score. Cook, the game's MVP, methodically moved the Spartans in a drive that consumed nearly the final 9 1/2 minutes. He finished 16 of 32 for 191 yards with one interception and no touchdowns But with the season on the line, Cook and the offense made play after play against an Iowa defense that hadn't given up a touchdown all night - until Scott got free just long enough.

Scott ran 22 times for 73 yards against a stingy defense that stopped Michigan State on four consecutive snaps inside the Iowa 5 in the final two minutes. It looked like the Hawkeyes had him stopped again, but Scott refused to go down.

### Rews and notes

### KIRK GIBSON AND MSU LEGENDS TEAM UP TO TRY AND TAKE DOWN PARKINSON'S DISEASE – • On the same day his name was added to the "Ring of Fame" at Michigan State University's Spartan Stadium on Sept. 23, College Football Hall of Famer Kirk Gibson and other MSU legends landed a big blow in the fight against Parkinson's disease.

 Gibson, who was diagnosed with Parkinson's in 2015, was joined by former MSU football coach George Perles and MSU Distinguished Professor Dr. James Potchen, in the "Gibby and Friends vs. Parky" fundraising effort, which was highlighted by an event at the Kellogg Center, hours before the Notre Dame football game.

• To date, the "Gibby and Friends vs. Parky" campaign has raised more than \$1.2 million for the MSU School of Human Medicine, money that will help MSU researchers in the fight against Parkinson's and other neurological diseases. People who still wish to contribute to the effort can do so by finding the "Gibby and Friends vs. Parky" page on Facebook.

### MSU TO INDUCT FIVE INTO ATHLETICS HALL OF FAME -

• Michigan State University will induct five members into its Athletics Hall of Fame on Thursday, Sept. 28, as part of the "Celebrate 2017" weekend. The Class of 2017 includes: **Bob Apisa** (football), **Joe Baum** (soccer), **Bob Cassleman** (track & field), **Kristin Haynie** (basketball) and **Dr. Clarence Underwood** (administration).

• The "Celebrate 2017" weekend includes the eighth-annual Varsity Letter Jacket Presentation and Hall of Fame induction ceremony on Thursday, Sept. 28, and culminates on Saturday, Sept. 30 with a special recognition of the Hall of Famers during the Michigan State-Iowa football game in Spartan Stadium.

### POLLS (SEPT. 24)

ASSOCIATED PRESS			
Rk.	School	Re	cord
1.	Alabama (52)	4-(	)
2.	Clemson (8)	4-(	)
3.	Oklahoma (1)	4-(	)
4.	Penn State	4-(	)
5.	USC	4-(	)
6.	Washington	4-(	)
7.	Georgia	4-(	)
8.	Michigan	4-(	)
9.	TCU	4-(	)
10.	Wisconsin	3-(	)
11.	Ohio State	3-1	
12.	Virginia Tech	4-(	)
13.	Auburn	3-1	1
14.	Miami	2-0	)
15.	Oklahoma State	3-1	
16.	Washington State	4-(	
17.	Louisville	3-1	
18.	South Florida	4-(	)
19.	San Diego State	4-(	)
20.	Utah	4-(	-
21.	Florida	2-1	
22.	Notre Dame	3-1	-
23.	West Virginia	3-1	1
24.	Mississippi State	3-1	
25.	LSJ	3-1	1
USA TODAY/AMWAY COACHES			

UJA	IUDAI/AIVIVAI	CUACHES
Rk.	School	Record
1.	Alabama (59)	4-0
2.	Clemson (4)	4-0
3.	Oklahoma	4-0
4.	Penn State	4-0
5.	USC	4-0
6.	Washington	4-0
7.	Michigan	3-0
8.	Georgia	4-0
9.	Ohio State	3-1
10.	Wisconsin	3-0
11.	TCU	4-0
12.	Virginia Tech	4-0
13.	Miami	2-0
14.	Oklahoma State	3-1
15.	Auburn	3-1
16.	Washington State	4-0
17.	South Florida	4-0
18.	Louisville	3-1
19.	Utah	4-0
20.	Florida	2-1
21.	San Diego State	4-0
22.	LSU	3-1
23.	West Virginia	3-1
24.	Mississippi State	3-1
25.	Florida State	0-2

(First-place votes) Bold indicates MSU opponent



### **2017 HONORS & AWARDS**

### #65 BRIAN ALLEN (Sr., OL)

- 2017 Team Captain
- 2017 Eagles council member
- NFF Scholar-Athlete Class nominee

 Preseason All-Big Ten selection by Athlon Sports (first team) and CollegeFootballNews.com (first team)
 Featured on preseason watch lists for the Outland Trophy (nation's most outstanding interior lineman) and Rimington Trophy (nation's top center)

 Named one of top 30 players in Big Ten by CollegeFootballNews.com

#35 JOE BACHIE (So., LB)

• 2017 Eagles council member

#38 BYRON BULLOUGH (Jr., LB)

• 2017 Eagles council member

#61 COLE CHEWINS (So., OT)

2017 Eagles council member

#5 ANDREW DOWELL (Jr., LB)

2017 Eagles council member

### #23 CHRIS FREY (Sr., LB)

- 2017 Team Captain
- 2017 Eagles council member
- Preseason All-Big Ten (third team) by Athlon Sports

#25 JAKE HARTBARGER (Jr., P)

Ray Guy Award Watch List

#24 GERALD HOLMES (Sr., RB) • 2017 Eagles council member

#49 SHANE JONES (Sr., LB) • 2017 Eagles council member

#14 BRIAN LEWERKE (So., QB) • 2017 Eagles council member

#44 GRAYSON MILLER (Jr., S)

• 2017 Eagles council member

### #10 MATT MORRISSEY (Jr., S) • 2017 Eagles council member

#21.1000TT ( In DD)

- #3 LJ SCOTT (Jr., RB) • Maxwell Award Player of the Year Watch List
- Doak Walker Award Watch List
- Preseason All-Big Ten (second team) by Athlon Sports
- Named one of top 30 players in Big Ten by CollegeFootballNews.com

### #15 TYSON SMITH (Jr., CB)

Orange Bowl Courage Award nominee
 Disney Sports Spirit Award nominee

#81 MATT SOKOL (Jr., TE) • 2017 Eagles council member

#6 DAMION TERRY (Sr., QB) • 2017 Eagles council member

#99 RAEQUAN WILLIAMS (So., DT) • 2017 Eagles council member

#27 KHARI WILLIS (Jr., S) • 2017 Eagles council member Below are bullet point sketches on each of the inductees:

### Bob Apisa | Football | 1965-67 | Honolulu, Hawaii

- Two-time first-team All-American (1965, 1966)
- Starting fullback on back-to-back Big Ten and National Champion teams in 1965 and 1966, scoring a combined 18 touchdowns over the two seasons
  - 1966 consensus first-team All-Big Ten selection

• Closed his career as MSU's most prolific rushing fullback with 1,343 yards, in addition to being a great blocker for Spartan tailbacks

### Joe Baum | Men's Soccer Coach, 1977-2008 | Women's Soccer Coach, 1986-90 | Men's Soccer, 1966-68 | St. Louis, Missouri

- Two-time NCAA Champion as a goalkeeper (1967, 1968)
- Three-time Big Ten Coach of the Year (1996, 2000, 2008)

• Coached the men's soccer team for 32 seasons and the women's team for its first five years, winning a combined 389 games, including 320 games as head coach of the men's team, becoming the second coach in Big Ten history to win more than 300 games

• Guided the men's team to four NCAA Tournament appearances (2001, 2004, 2007, 2008)

### Bob Cassleman | Track & Field | 1971-74 | Grand Rapids, Michigan

- Five-time All-American
- Posted eight Top-10 finishes at the NCAA Championships

• Won 13 total Big Ten titles, including eight individual titles in eight individual races and five relays, featuring two that set collegiate-record times

· Set collegiate record in 600-yard run and owns school records in 400m hurdles and 600-yard run

### Kristin Haynie | Women's Basketball | 2001-05 | Mason, Michigan

 2005 NCAA Regional & Big Ten Tournament Most Outstanding Player, guiding MSU to its first Final Four in program history

- Three-time All-Big Ten honoree (2003-2005), earning Kodak & WBCA Honorable Mention All-America honors in 2005
- · Ninth overall pick in the 2005 WNBA draft, winning the WNBA title later that season
- MSU career leader in assists (574) and steals (346)

### Dr. Clarence Underwood | Athletics Director, 1999-2002 | Administration, 1969, 1972-83, 1990-99 | Gadsden, Alabama

• Served as athletics director from 1999-2002, which proved to be a successful three years for the department, including the 2000 NCAA Championship and multiple Final Fours for men's basketball, a 2000 Citrus Bowl victory and Top 10 finish for football, a Frozen Four for hockey and a majority of teams being represented in the NCAA Championships

 Implemented greatly expanded academic support services, including a tutoring program for all athletes with full-time academic counselors in the early 1970s

· Started Michigan State's first formal compliance program in the early 1990s

### POST-GAME NOTES FROM THE NOTRE DAME GAME -

• Michigan State fell to Notre Dame, 38-18, in the 79th all-time meeting between the two schools . . . UND leads the all-time series 49-29-1 . . . MSU head coach **Mark Dantonio** is 4-5 against the Fighting Irish (2-2 in Spartan Stadium).

• Former All-American wide receiver **Kirk Gibson** was recognized in a first-quarter ceremony by the National Football Foundation as part of the on-campus salute for being named to the 2017 College Football Hall of Fame Class... Gibson also had his name and number (No. 23) added to the Spartan Stadium Ring of Fame.

• The Spartans turned the ball over three times (one interception, two fumbles), while Notre Dame didn't commit a turnover in the game. The three turnovers led to 21 Notre Dame points.

### **OFFENSE**

• Michigan State outgained Notre Dame in total yards (496-355) and passing yards (345-173).

• Brian Lewerke threw for a career-high 340 passing yards, tied for the 18th most passing yards in a single game in MSU history . . . Lewerke's career-high 396 yards of total offense (340 passing, 56 rushing) was the fourth-highest single-game total in the school record book . . . Lewerke also set a career high in pass completions (31) and pass attempts (51) . . . the 31 pass completions are tied for the fifth most in MSU history and the 51 completions are seventh most.



• **Darrell Stewart** led the Spartans in all-purpose yards for the third consecutive game (122) . . . Stewart tied his career high with six receptions for 41 yards, including a 4-yard TD in the first quarter . . . Stewart also compiled a career-high 79 kick return yards and had 2 rushing yards.

- Trishton Jackson set career highs for catches (5) and receiving yards (69).
- The Spartans converted 11-of-19 on third downs.
- Michigan State had eight plays from scrimmage for more than 20 yards (six passing, one rush).

### DEFENSE

• The Spartans entered the game ranked No. 1 in the FBS in third-down percentage defense, but allowed Notre Dame to convert 8-of-14 on third downs.

- Junior safety Matt Morrissey recorded a career-high 11 tackles.
- · Sophomore defensive end Kenny Willekes tallied a career-high 10 tackles.

### SPECIAL TEAMS

• Redshirt freshman Matt Coghlin connected on his first career field goal, a 40-yarder in the third quarter.

• Jake Hartbarger averaged 49.0 yards per punt on three punts (147 yards), including a 57-yarder.

### BRIAN ALLEN, CHRIS FREY VOTED 2017 TEAM CAPTAINS -

 Following the last practice of preseason camp on Aug. 24, MSU head coach Mark Dantonio announced the 2017 captains to the team -- senior offensive lineman Brian Allen and senior linebacker Chris Frey.

 In addition, Dantonio announced the 15-man Eagle leadership council for the season, which includes Allen, Frey, sophomore linebacker Joe Bachie, junior linebacker Byron Bullough, sophomore offensive tackle Cole Chewins, junior linebacker Andrew Dowell, senior running back Gerald Holmes, fifth-year senior linebacker Shane Jones, sophomore quarterback Brian Lewerke, junior safety Grayson Miller, junior safety Matt Morrissey, junior tight end Matt Sokol, fifth-year senior quarterback Damion Terry, sophomore defensive lineman Raequan Williams and junior safety Khari Willis. The Eagles council will rotate throughout the season being game captains.

### BRIAN LEWERKE AND KHARI WILLIS NAMED GAME CAPTAINS AGAINST IOWA -

 Sophomore quarterback Brian Lewerke and junior safety Khari Willis will be the Eagles to rotate as game captains against lowa on Saturday. In order for all of the Eagles to serve as game captains twice, team captain Chris Frey didn't walk out to midfield for the Western Michigan game, and Brian Allen will not walk out to midfield for the Minnesota game.

### DANTONIO & STAFF PARTICIPATE IN COACH TO CURE MD PROJECT -

This Saturday, Michigan State's **Mark Dantonio** and his staff will join thousands of coaches nationwide in all levels of collegiate football by wearing an armband with the Coach to Cure MD logo to raise awareness and research funding for Duchenne Muscular Dystrophy, the most prolific genetic killer diagnosed in childhood. Now in its 10th year, Coach to Cure MD is a project of Parent Project Muscular Dystrophy (PPMD) in partnership with the American Football Coaches Association (AFCA).

Duchenne Muscular Dystrophy is the most common fatal genetic disorder diagnosed during childhood and primarily affects boys across all races and cultures. Boys and young men with Duchenne Muscular Dystrophy develop progressive muscle weakness that eventually causes loss of mobility, wheelchair dependency and a decline in respiratory and cardiac function. Currently, there is no cure for Duchenne Muscular Dystrophy and limited therapeutic options exist.

In a partnership with PPMD, all coaches in the AFCA have been invited to participate in Coach to Cure MD: a game-day awareness event and fundraiser for Duchenne research. Football fans can donate to Duchenne Muscular Dystrophy research by either going online to **www.CoachtoCureMD.org** or by texting the word "CURE" to 90999 (a \$5 donation will automatically be added to your next phone bill). Last year, more than 10,000 college coaches at more than 525 different institutions participated in the Coach to Cure MD events.

### **PRONUNCIATION GUIDE**

#76 AJ Arcuri: r-CURE-e #35: Joe Bachie: BOTCHY (or like bocce ball) #38 Byron Bullough: BULL-uh #4: Matt Coghlin: cog-lynn #71 Chase Gianacakos: YAHN-uh-cock-OSE #83 Mufi Hill-Hunt: MOO-fee #93 Naquan Jones: NAY-kwon #42 Hussien Kadry: kah-DREE #79 Mustafa Khaleefah: MOO-stuh-fuh cuh-LEE-fuh #14 Brian Lewerke: luh-WUHR-key #28 Madre London: mah-dray #13 Mickey Macius: MAY-shiss #13 Laress Nelson: LUH-reece #45 Joe Palange: PUH-lan-g #72 Mike Panasiuk: pah-na-shuke (rhymes with luke) #96 Jacub Panasiuk: pah-na-shuke (rhymes with luke) #58 Devyn Salmon: SAL-min #34 Antjuan Simmons: ANN-twon #81 Matt Sokol: SO-kull #16 Brandon Sowards: SOW-irds (rhymes with wow) #51 Kyonta Stallworth: KEY-on-tay #92 DeAri Todd: DEE-ar-E #17 Tyriq Thompson: ty-REEK #48 Kenny Willekes: WILL-uh-KISS #27 Khari Willis: car-Ē

#99 Raequan Williams: RAY-kwon



collegepressbox.com is the official media website for Division I football. Access and download weekly game notes, quotes, statistics, media guides, headshots, logos and more for the conference and each of its member schools. Login information will be distributed to accredited media or you can apply for a password by visiting collegepressbox.com/password.



### SPARTAN SINGLE-GAME BESTS UNDER DANTONIO

Here's a look at the top single-game totals produced by Michigan State during head coach Mark Dantonio's tenure (2007-16; 134 games):

Rushing Yards: 368 vs. Indiana, 2007

Passing Yards: 424 vs. Northwestern, 2016

Total Yards: 662 vs. Indiana, 2014

First Downs: 33 vs. Indiana, 2015

Fewest Rushing Yards Allowed: -48 yards by Michigan, 2013

Fewest Passing Yards Allowed: 11 by Indiana, 2014

Fewest Total Yards Allowed: 48 by Florida Atlantic, 2011

Fewest First Downs Allowed: 1 by Florida Atlantic, 2011

Sacks By: 9 vs. Ohio State, 2011

Turnovers Forced: 6 vs. Eastern Michigan, 2014

Points (Game): 73 vs. Eastern Michigan, 2014

Points (Half): 49 (1st) vs. Eastern Michigan, 2014 (school record)

Points (Quarter): 28 (1st) vs. Eastern Michigan, 2014

Victory Margin: 59 vs. Eastern Michigan, 2014

Fewest Points Allowed (Game): 0 by Rutgers, 2016; by Purdue, 2013; by Florida Atlantic, 2011; by Florida Atlantic, 2008

### **COACHING STAFF -**GAMEDAY LOCATIONS

### On the field...

Head coach Mark Dantonio Defensive tackles coach Ron Burton Quarterbacks coach Brad Salem Wide receivers coach Terrence Samuel Offensive line coach Mark Staten Co-defensive coordinator/linebackers Mike Tressel

### In the booth...

Asst. head coach/co-defensive coordinator Harlon Barnett

Co-offensive coordinator/tight ends coach Jim Bollman Co-offensive coordinator/running backs coach Dave Warner Defensive ends/special teams coach Mark Snyder

### YOUTH MOVEMENT -

• Michigan State features one of the youngest teams in the nation with 76 underclassmen on its 2017 roster (36 true freshmen, 16 redshirt freshmen, 24 sophomores), to go along with 24 juniors and 13 seniors.

• Twelve of MSU's 22 projected starters either on offense or defense are underclassmen (11 sophomores, one redshirt freshmen), and 36 underclassmen are listed on the depth chart (14 sophomores, eight redshirt freshman, 14 true freshmen).

• A combined 18 true freshmen and redshirt freshmen saw action in their first collegiate game against Bowling Green. Redshirt freshmen (9): OL Matt Allen, CB Austin Andrews, DE Drew Beesley, OT Luke Campbell, WR Cam Chambers, PK Matt Coghlin, TE Noah Davis, DT Naquan Jones, DE Brandon Randle; True freshmen (9): TE Matt Dotson, OG Kevin Jarvis, WR Laress Nelson, DE Jacub Panasiuk, OG Jordan Reid, WR Hunter Rison, CB Josiah Scott, LB Antjuan Simmons, WR Cody White.

Michigan State has already played 12 true freshmen (TE Matt Dotson, RB Connor Heyward, OG Kevin Jarvis, S Dominique Long, WR Laress Nelson, DE Jacub Panasiuk, OG Jordan Reid, WR Hunter Rison, CB Josiah Scott, LB Antjuan Simmons, WR Andre Welch, WR Cody White), the most ever in one season under Dantonio (previous high: nine in 2016).

• Nine Spartans made their first career starts vs. Bowling Green (DE Dillon Alexander, LB Joe Bachie, CB Josh Butler, RT Luke Campbell, TE Noah Davis, WR Trishton Jackson, TE Matt Sokol, CB Josiah Scott, DE Kenny Willekes).

• Cornerback **Josiah Scott** became just the third true freshman position player to start in his collegiate debut in the Mark Dantonio era (WR **Mark Dell** in 2007; S **Isaiah Lewis** in 2010). Specialists who started as true freshmen in their collegiate debut under Dantonio include punter **Aaron Bates** in 2007 and long snapper **Taybor Pepper** in 2012.

### MSU IN SEPTEMBER UNDER DANTONIO -

• Michigan State has won 13 of its last 17 as part of a 30-11 (.732) record in the ninth month of the calendar year under head coach **Mark Dantonio**.

• Here's a closer look at Michigan State's September performances under Dantonio (30-10): 2007 (4-1), 2008 (4-0), 2009 (1-3), 2010 (4-0), 2011 (3-1), 2012 (2-2), 2013 (2-1), 2014 (2-1), 2015 (4-0), 2016 (2-1), 2017 (2-1).

### SPARTAN BLOODLINES -

• Michigan State features six players on its 2017 roster whose fathers played for the Spartans. That total ranks tied for sixth most among FBS programs in 2017. Five of the six fathers played in the NFL.

Current Player (Yr., Pos.) #38 Byron Bullough (Jr., LB) #30 Tanner Hallock (Fr., FB) #19 Nick Krumm (So., WR) #44 Grayson Miller (Jr., S) #10 Matt Morrissey (Jr., S) #5 Hunter Rison (Fr., WR) Father (Pos., Years Lettered) Shane Bullough (LB, 1983-86) Ty Hallock (TE/FB, 1989-92) Todd Krumm (S, 1984-87) John Miller (S, 1985-87) Jim Morrissey (TE/ILB, 1981-84) Andre Rison (WR, 1985-88)

### ALL IN THE FAMILY -

• Michigan State features three sets of brothers on its 2017 roster: **Brian** and **Matt Allen**, **Andrew** and **David Dowell** (fraternal twins), and **Mike** and **Jacub Panasiuk**.



### S OFFENSIVE NOTES

### BRIAN LEWERKE PROVING TO BE A DUAL-THREAT QUARTERBACK -

• Sophomore Brian Lewerke leads the Spartans not only in total offense (957 yards; 319.0 ypg.) and passing (751 yards; 250.3 ypg.), but also in rushing (206 yards; 68.7 ypg.) and rushing touchdowns (2). Lewerke led the Spartans in rushing the first two games (69 yards vs. Bowling Green; career-high 81 vs. Western Michigan) and had 56 yards vs. Notre Dame. Lewerke leads the Big Ten in total offense (319.0 ypg.) and also ranks among the Big Ten leaders in passing (third at 250.3 ypg.) and passing efficiency (eighth with 138.0 rating).

• Against Notre Dame, Lewerke's career-high 396 yards of total offense (340 passing, 56 rushing) was the fourth-highest single-game total in the school record book. He also set career highs for passing yards (340; tied for 18th most in MSU single-game history), completions (31, tied for fifth in MSU single-game history) and passing attempts (51, seventh in MSU single-game history).

• Lewerke ran for a career-high 81 yards against Western Michigan, the most by a Spartan quarterback since Drew Stanton had 83 against Purdue in Nov. 4, 2006.

• Lewerke scored his first career rushing touchdown on a 61-yard run in the first quarter vs. WMU, the longest TD run by a Spartan quarterback since **Charlie Baggett** ran for a 69-yard score on Oct. 27, 1973 vs. Purdue. It tied the longest rush by a Spartan QB since **Damon Dowdell** also had a 61-yard run against Wisconsin on Nov. 13, 2004; the last time a Spartan QB had a longer run was **Bobby McAllister** at Purdue (70 yards) on Nov. 5, 1988.

• Lewerke also had a 1-yard TD run in the third quarter to become the first Spartan QB to record two rushing TDs in a single game since **Drew Stanton** in 2006 against Eastern Michigan (Sept. 9) . . . Lewerke finished with 242 yards of total offense agains the Broncos, as he was 13-of-21 passing for 161 yards and one touchdown.

• The native of Phoenix, Arizona, recorded his first career win as a starting quarterback in the season-opening victory over Bowling Green while recording career highs in passing yards (250), completions (22), attempts (33), passing touchdowns (3) and total offense (319 yards) against the Falcons. Lewerke also rushed eight times for 69 yards.

• The 6-3, 212-pound Lewerke is 66-of-105 passing (.629) for 751 yards, six touchdowns and two interception in three games this season. He has played in seven career games (five starts).

• Lewerke played in four games and started twice (Northwestern, Maryland) as a redshirt freshman in 2016 before suffering a season-ending injury (broken tibia) in the fourth quarter of the Michigan game on Oct. 28. He bounced back quickly from the injury and fully participated in all of spring practice.

• Last season, Lewerke became the first Spartan freshman quarterback to start a game (Northwestern) since 2004 (Stephen Reaves vs. Central Michigan).

• In seven career games, Lewerke has completed 60 percent of his passes (97-for-162) for eight touchdowns and three interceptions.

### LJ SCOTT RETURNS TO LEAD POTENT RUSHING ATTACK -

• Junior LJ Scott, who has been named to the Maxwell Player of the Year and Doak Walker Running Back of the Year Watch Lists, led the Spartans in nearly every rushing category last season, compiling career highs in rushing yards (994), carries (184) and rushing touchdowns (6). His 82.8 rushing yards per game average ranked eighth in the Big Ten during the regular season and his 86.9 ypg in conference play was sixth best. Scott's 994 rushing yards were seventh most by a Spartan sophomore in a single season. He also had a team-best 10 runs of 20 yards or longer.

• The 6-1, 230-pound Scott had five 100-yard games, tied for third most in the Big Ten in the regular season, including four of the last six games (109.7 ypg last six games).

• A third-team All-Big Ten selection by the media last season, Scott collected career highs in rushing yards (160), all-purpose yards (236) and receiving yards (76) vs. No. 2 Ohio State on Nov. 19. Scott scored on the second play from scrimmage against the Buckeyes on a career-long 64-yard TD reception and also recorded a career-long rush with a 61-yard scamper in the first quarter. He finished with 19 carries for 160 yards (8.4 avg.) and two catches for 76 yards.

### 2017 SPARTAN SPORTS NETWORK RADIO AFFILIATES

	20
	Call Letters
	WABJ (AM 1490)
	WQBX (FM 104.9)
	WFYC (AM 1280)
	WKJZ (FM 94.9)
	WLBY (AM 1290)
Bad Axe	WLEW (AM 1340/FM 102.1)
Battle Creek	WBCK (FM 95.3)
Benton Harbor	WCSY (FM 103.7)
Detroit	WJR (AM 760)
Escanaba	WRPP (FM 92.7)
Flint	WWCK (AM 1570)
Gaylord	WMJZ (FM 101.5)
Grand Haven	WGHN (AM 1370/FM 92.1)
Grand Rapids	WBBL (FM 107.3)
Hastings	WBCH (AM 1220/FM 100.1)
Holland	WPNW (AM 1260/FM 96.5)
Houghton Lake	
Iron Mountain	WMIQ (AM 1450)
Ishpeming	WUPG (FM 96.7)
Jackson	WIBM (AM 1450/FM 101.9)
Kalamazoo	WKZO (AM 590)
Lansing	
-	
Ludington/Manistee	WLDN (FM 98.7)
Marquette/Ishpeming	WRUP (FM 98.3)
Midland	
Newberry	WMJT (FM 96.7)
Ontonagon	WUPY (FM 101.1)
Petoskey	WJML (AM 1110/FM 94.9)
Port Huron	WPHM (AM 1380)
Saginaw	WILZ (FM 104.5)
	WQLB (FM 103.3)
	WCCW (AM 1310)
Traverse City	WCCW (FM 107.5)



SpartanSportsNetwork.com

Live broadcasts for all of Michigan State's games are available online at SpartanSportsNetwork.com and also on the Spartan Sports Network mobile app for the iPhone and Android devices.

### LONGEST TENURED FBS PLAY-BY-PLAY RADIO ANNOUNCERS

Rk.	Name (School)	Years
1.	Bob Robertson (Washington State)	51
2.	Bill Hillgrove (Pittsburgh)	48
3.	Don Fischer (Indiana)	45
4.	Larry Zimmer (Colorado)	44
	Tommy Suggs (South Carolina)	44
6.	Joe Starkey (California)	43
	Dave Nitz (Louisiana Tech)	43
9.	Frank Hoffman (ULM)	42
10.	George Blaha (Michigan State)	40



### ALL-TIME WINNINGEST COACHES -MICHIGAN STATE HISTORY

OVERA		
Rk.	Coach (Years)	
1.	Duffy Daugherty (1954-72)	109
2.	Mark Dantonio (2007-)	
3.	Charles Bachman (1933-46)	
4. 5.	George Perles (1983-94) Chester Brewer (1903-10, '17, '19)	
5.	Chester Brewer (1903-10, 17, 19)	
Rk.	Coach (Years)	Win Pct
1.	John Macklin (1911-15)	853 (29-5)
2.	Clarence "Biggie" Munn (1947-53)	
3.	Jim Crowley (1929-32)	712 (22-8-3)
4.	Chester Brewer (1903-10, '17, '19)	699 (58-23-7
5.	Mark Dantonio (2007-)	681 (92-43
	N GAMES	
Rk.	Coach (Years)	Wins
1.	Duffy Daugherty (1954-72)	
2.	George Perles (1983-94)	
	Mark Dantonio (2007-)	
Rk.	Coach (Years) [Min. 10 games]	Win Pct
1.	Mark Dantonio (2007-)	654 /53-28
2.	Denny Stolz (1973-75)	604 (14-9-1
3.	Nick Saban (1995-99)	603 (23-15-1
0.	Nick Ouburi (1999-95)	
BOWL	APPEARANCES	
Rk.	Coach (Years)	Bowls
1.	Mark Dantonio (2007-)	9
2.	George Perles (1983-94)	
BOWL		
Rk.	Coach (Years)	
1.	Mark Dantonio (2007-)	
2.	George Perles (1983-94)	c
ΔΡ ΤΟΙ	P-25 FINISHES	
Rk.	Coach (Years)	Wing
1.	Duffy Daugherty (1954-72)	
2.	Mark Dantonio (2007-)	
	Clarence "Biggie" Munn (1947-53)	6
	OVER AP TOP-25 TEAMS	
Rk.	Coach (Years)	
1.	Duffy Daugherty (1954-72)	
2.	Mark Dantonio (2007-)	
3.	George Perles (1983-94)	
WING	OVER AP TOP-10 TEAMS	
Rk.	Coach (Years)	Wine
1.	Duffy Daugherty (1954-72)	17
2.	Mark Dantonio (2007-)	
3.	Clarence "Biggie" Munn (1947-53)	
	33 ( , , , ,	
HOME	GAMES	
Rk.	Coach (Years)	
1.	Duffy Daugherty (1954-72)	
2.	Mark Dantonio (2007-)	55
3.	Charles Bachman (1933-46)	
DI	Casab (Vasra)	P (
Rk.	Claranae "Discie" Munn (1047 52)	PCI
1. 2.	Clarence "Biggie" Munn (1947-53) Jim Crowley (1929-32)	
2. 3.	John Macklin (1911-15)	
3. 4.	Chester Brewer (1903-10, '17, '19)	845 (45-7.3
4. 5.	Charles Bachman (1933-46)	790 (46-10-6
6.	Mark Dantonio (2007-)	
<b>BIG</b> T	EN COACHING HISTORY	
	11-WIN SEASONS	
Coach	(School)	Years

Coach (School)	Years
Jim Tressel, Ohio State (6)	.2002, '03, '06, '07, '09, '10*
Joe Paterno, Penn State (5)	1994, '96, 2005, '08, '09^
Mark Dantonio, MSU (5)	
Urban Meyer, Ohio State (5)	
* wins vacated in 2010; ^ as Big	Ten member (15 overall)

In 29 career games, including 13 starts, the Hubbard, Ohio, product has rushed for 1,879 yards (64.8 ypg; 5.0 avg.) and 18 touchdowns. Scott already ranks 20th in MSU history in carries (374) and rushing yards (1,879). His 1,693 rushing yards ranked No. 5 in school history for a player through their sophomore season (Lorenzo White: 2,682 yards in 1984 and 1985). Scott currently ranks second on the Spartans in rushing with 186 yards on 44 carries (62.0 ypg.).

### GERALD HOLMES, MADRE LONDON ALSO BRING EXPERIENCE TO THE BACKFIELD -

 In addition to LJ Scott, senior Gerald Holmes and junior Madre London bring significant experience and will see their share of carries in the backfield. Holmes has rushed for 1,112 yards on 239 carries in 31 career games, including 11 starts, while London has 169 carries for 712 career yards in 24 games with six starts. The trio of Holmes, London and Scott own a combined total of 3,703 rushing yards on 782 carries with 37 rushing touchdowns.

### BRIAN ALLEN NOMINATED FOR NATIONAL FOOTBALL FOUNDATION SCHOLAR-ATHLETE CLASS -

• Senior offensive lineman **Brian Allen** is Michigan State's 2017 nominee for the National Football Foundation Scholar-Athlete Class. A two-time Academic All-Big Ten selection, Allen is an economics major with a 3.24 GPA. All nominees must be seniors who have displayed superior performance on the playing field, in the classroom and in the community. Michigan State has had three NFF Scholar-Athletes in Mark Dantonio's tenure (**Kirk Cousins** in 2011, **Max Bullough** in 2013, **Mike Sadler** in 2014).

### DARRELL STEWART EMERGING AS PLAYMAKER FOR SPARTANS -

• Sophomore wide receiver **Darrell Stewart** leads the Spartans in all-purpose yards (431; 143.7 ypg.), which ranks seventh in the Big Ten. Stewart also ranks first on the team in receptions (15), receiving yards (159), kick return yards (152) and punt return yards (20), and is third in rushing (100).

• Stewart has proven to be a playmaker the first three games, leading the Spartans with nine explosive plays (20 yards or more). He has six kick returns, two rushes and one reception for more than 20 yards this season.

• Stewart had a career-high six catches for 85 yards in the season opener vs. Bowling Green, then rushed for a career-high 70 yards on three carries against Western Michigan.

• Stewart led the Spartans in all-purpose yards for the third consecutive game (122) against Notre Dame. He tied his career high with six receptions for 41 yards, including a 4-yard TD in the first quarter, and also compiled a career-high 79 kick return yards along with 2 rushing yards.

• The Houston, Texas, native was one of 10 Spartans to help volunteer with the Hurricane Harvey relief efforts during the bye weekend (Sept. 15-17) in Houston.

### RUNNING GAME KEY FOR SPARTANS UNDER DANTONIO -

• Under **Mark Dantonio**, Michigan State is 75-16 (.824) when outrushing its opponent, including a 59-9 record (.868) since 2010. Conversely, MSU is 17-27 (.386) under Dantonio when being outgained on the ground by its opponent. The Spartans are 35-6 (.854) in games when gaining 200 or more rushing yards under Dantonio.

### THIRD-DOWN SUCCESS ON OFFENSE -

• Michigan State ranks second in the Big Ten and seventh in the FBS in third downs, converting on 26-of-49 third-down opportunties (.531). MSU was 11 of 19 on third down against Notre Dame.



### **DEFENSIVE NOTES**

### SPARTAN DEFENSE OFF TO FAST START IN 2017 -

 MSU ranks among the Big Ten leaders in several defensive categories, including passing defense (first at 132.3 ypg.), pass efficiency defense (second with 88.01 rating), third-down percentage defense (second at .262), first downs defense (third with 41) and total defense (fourth at 254.0 ypg.).

 The Spartans also rank among the FBS leaders in pass efficiency defense (sixth with 88.01 rating), passing defense (seventh at 132.3 ypg.), third-down defense (ninth at .262) and ninth in total defense (254.0 ypg.).

### STOPPING THE RUN -

• Michigan State ranks seventh in the Big Ten and 43rd in the FBS in rushing defense (121.7 ypg.).

· A week after Western Michigan collected 263 yards on the ground at No. 4 USC, the Spartans held the Broncos to 116 yards rushing in Week 2.

MSU held Bowling Green to just 67 rushing yards in the season opener.

 Although Notre Dame rushed for 182 yards against the Spartans, MSU did hold the Fighting Irish 149 yards below their season average (UND entered the game No. 5 in the FBS in rushing at 330.7 ypg.).

• MSU has held 43 opponents under 100 yards rushing since 2011, most in the Big Ten.

· Stopping the run has been the main theme for MSU on defense in the Dantonio era, and it led to ranking No. 1 in the NCAA FBS in rushing defense in 2014 (88.5 ypg.). Since the Big Ten began awarding stat champions in all games in 1985, Michigan State (2011-14) became only the second team in conference history to lead the league in rushing defense four years in a row (Michigan, 1990-93). MSU's 88.5 rushing yards allowed in 2014 was the eighth-lowest total in school history. The Spartans have ranked in the Top 25 in rushing defense six times in the last eight seasons, including a run of five straight years in the top 11 (2011-15).

### THREE-AND-OUT -

 In three games this season, the Spartans have forced their opponents to go three-and-out on nine of 34 possessions (.265 percent; 3.0 per game). [Three-and-out: either holding opponent without a first down within its first three plays on a new series or forcing a turnover in the first three plays.]

### SPARTAN THREE-AND-OUT CHART -

Opponent	Possessions	Three-and-Out	Percent	Punts	Turnovers
Bowling Green	13	4	.308	3	1
Western Michigan	11	3	.273	3	0
Notre Dame	10	2	.200	2	0
Totals	34	9	.265	8	1

### TYSON SMITH NOMINATED FOR ORANGE BOWL COURAGE AWARD & DISNEY SPORTS SPIRIT AWARD -

 Junior cornerback Tyson Smith, who suffered a stroke last November and wasn't medically cleared to play football until late June, has been nominated for the Orange Bowl Courage Award and the Disney Sports Spirit Award. In his first game back, Smith returned an interception 38 yards for a touchdown in the season-opening win against Bowling Green on Sept. 2.

• Smith missed all of winter conditioning and spring practice while recovering from his stroke. He was cleared to play June 29 and reported for Michigan State's preseason camp on July 30.

· After the game, Smith told reporters: "The feeling when I stepped on the field, it was more than football, it was a blessing. I'm still me and I felt normal, but I didn't know for sure if I was normal...Everybody was behind me, but I thought it was a low chance of me coming back...It meant everything in the world (to have my teammates celebrate with me after the touchdown). Those guys were behind me when I was out. To see that they were behind me, that meant a lot."

 The Orange Bowl Courage Award honors players in college football who show great courage in the face of adversity. Michigan State's Arthur Ray Jr., who battled back from cancer to see the field in 2011, won the Orange Bowl Courage Award in 2011.

### FUTURE SCHEDULES

2018 Sept. 1

Sept. 8

Sept. 22

Sept. 29 Oct. 6 Oct. 13

Oct. 20

Oct. 27 Nov. 3

Nov. 10

Nov. 17 Nov. 24

2019 Aug. 31 Sept. 7

Sept. 14 Sept. 21

Sept. 28

Oct. 5 Oct. 12

Oct. 26 Nov. 9

Nov. 16 Nov. 23

Nov. 30

2020

Sept. 5

Sept. 12

Sept. 19 Sept. 26

Oct. 3

Oct. 10 Oct. 17

Oct. 24

Oct. 31

Nov. 14

Nov. 21

Nov. 28

UTAH STATE
at Arizona State
at Indiana
CENTRAL MICHIGAN
NORTHWESTERN
at Penn State
MICHIGAN
PURDUE
at Maryland
OHIO STATE
at Nebraska
RUTGERS
TULSA
WESTERN MICHIGAN
ARIZONA STATE
at Northwestern
INDIANA
at Ohio State
at Wisconsin
PENN STATE
ILLINOIS
at Michigan
at Rutgers
MARYLAND
NORTHWESTERN
at BYU
TOLEDO
MIAMI (FLA.)
at Iowa
MICHIGAN
OHIO STATE
at Indiana
MINNESOTA

MINNESOTA at Penn State RUTGERS at Maryland

### 2021 (BIG TEN ONLY)

Sept. 4	at Northwestern
Sept. 25	NEBRASKA
Oct. 16	at Michigan
Oct. 23	PENN STATE
Oct. 30	at Ohio State
Nov. 6	at Purdue
Nov. 13	INDIANA
Nov. 20	at Rutgers
Nov. 27	MARYLAND

### FUTURE NONCONFERENCE GAMES

Sept. 18, 2021	at Miami (Fla.)
Sept. 17, 2022	at Boise State
Sept. 16, 2023	BOISE STATE
Sept. 21, 2024	at Boston College
Sept. 20, 2025	BOSTON COLLEGE



### ACTIVE CAREER LEADERS

RUSHING YARDS1.LJ Scott (374 att.)2.Gerald Holmes (239 att.)3.Madre London (169 att.)	1,879 1,112 712
RUSHING TOUCHDOWNS         1.       LJ Scott         2.       Gerald Holmes         3.       Madre London	18 13 6
PASSING YARDS (C-A-I-TD)           1.         Brian Lewerke (97-162-3-8)           2.         Damion Terry (36-75-1-1)	1132 356
RECEPTIONS 1. Felton Davis 2. Gerald Holmes 3. Darrell Stewart LJ Scott	26 24 18 18
<b>RECEIVING YARDS</b> 1. Felton Davis	342
SCORING LEADERS 1. LJ Scott	120
ALL-PURPOSE YARDS 1. LJ Scott 2. Gerald Holmes	2,094 1,290
TACKLES1. Chris Frey2. Andrew Dowell	153 106
TACKLES FOR LOSS1.Demetrius Cooper2.Chris Frey	14.5 11.5
SACKS 1. Demetrius Cooper 2. Chris Frey	8.5 5.5
INTERCEPTIONS 1. Five with	1

 Since 1996, the Disney Sports Spirit Award has been presented annually to college football's most inspirational student-athlete, team, coach, fan or figure who has overcome extraordinary physical or emotional hardships or other challenges, while exhibiting a selfless nature and good sportsmanship. The award will be presented for the 22nd consecutive year on Dec. 7 during the ESPN live telecast of The Home Depot College Football Awards.

### **HEAD COACH MARK DANTONIO NOTES**

### DANTONIO RANKS SECOND IN WINS AT MICHIGAN STATE -

 Eleventh-year Michigan State head coach Mark Dantonio, who was a finalist for three national coach of the year awards (Bobby Dodd, George Munger, Eddie Robinson) in 2015, owns a 92-43 (.681) record. His .681 winning percentage currently ranks fifth best at MSU. He won his 71st game at MSU on Oct. 25, 2014, against Michigan to move into second place all-time in victories in school history (record: Duffy Daugherty, 109). Dantonio won his 100th career game as a head coach on Oct. 17, 2015, at Michigan Stadium as the Spartans rallied to defeat the Wolverines, 27-23, on a 38-yard fumble return as time expired. His career record stands at 110-60 (.647) in his 14th season.

 Dantonio's .654 winning percentage (53-28) in Big Ten games ranks first in MSU history (minimum 10 Big Ten games).

 Dantonio led the Spartans to the 2015 Big Ten Championship with a 16-13 victory over previously undefeated and fourth-ranked lowa. It marked Dantonio's third Big Ten Championship (2010, 2013, 2015), establishing a school record (previous: Daugherty and Perles with two each).

· Dantonio became the first coach in Big Ten history to record five 11-win seasons in a six-year span (11 in 2010; 11 in 2011; 13 in 2013, 11 in 2014; 12 in 2015), and his five 11-win seasons are tied with Joe Paterno of Penn State and Urban Meyer of Ohio State for the second most in Big Ten history (Jim Tressel with six; Paterno with five at Penn State as Big Ten member). Prior to Dantonio's arrival, MSU had not recorded an 11-win season in its history, and had just two 10-win seasons (1965, 1999).

Rank	Coach	Times
1.	Jim Tressel, Ohio State	6 (2002, 2003, 2006, 2007, 2009, 2010*)
2.	Mark Dantonio, Michigan State	5 (2010, 2011, 2013, 2014, 2015)
	Joe Paterno, Penn State	5 (1994, 1996, 2005, 2008, 2009^)
	Urban Meyer, Ohio State	5 (2012, 2013, 2014, 2015, 2016)
* wins va	acated; ^ as Big Ten member (15 overall)	

 A two-time Big Ten Coach of the Year (2010, 2013), Dantonio has led Michigan State to Top 25 finishes in six of his 10 seasons (2008: No. 24 in both polls; 2010: No. 14 in both polls; 2011: No. 10 USA TODAY/ No. 11 AP; 2013: No. 3 in both polls; 2014: No. 5 in both polls; and 2015: No. 6 in both polls). His six AP Top-25 finishes are tied for second most in school history ("Biggie" Munn, who coached from 1947-53, had six consecutive from 1948-53). Daugherty's teams posted seven Top-25 finishes during his 19-year tenure from 1954-72.

· Michigan State extended its school record by playing in a bowl game for the ninth consecutive season in 2015 (2007 Champs Sports Bowl, 2009 Capital One Bowl, 2010 Alamo Bowl, 2011 Capital One Bowl, 2012 Outback Bowl, 2012 Buffalo Wild Wings Bowl, 2014 Rose Bowl, 2015 Cotton Bowl, 2015 College Football Playoff Semifinal at Cotton Bowl).

· Dantonio also extended his school record for most bowl appearances (nine) by a head coach with a trip to the College Football Playoff Semifinal at the Cotton Bowl Classic in 2015 (previous record: Perles with seven from 1983-94). Dantonio is 4-5 in bowl games at Michigan State, including a school-record four-game winning streak (2012 Outback, 2012 Buffalo Wild Wings, 2014 Rose, 2015 Cotton). Dantonio has led his teams to 11 bowl berths in 13 seasons as a head coach (nine at MSU, two at Cincinnati).

 From his first day on the job, Dantonio has pledged to support student-athletes as they pursue excellence, both in the classroom and on the playing field. In his first 10 seasons, a total of 189 players have earned their undergraduate degrees. In addition, 136 Spartans have earned Academic All-Big Ten honors, including seven Academic All-America selections. Michigan State has placed three student-athletes in the National Football Foundation Scholar-Athlete Class in the past five years.



• Dantonio is one of just four Spartan head coaches to coach in at least 100 games at MSU and ranks third in Spartan history with 135 games coached at Michigan State (**Duffy Daugherty**: 183; **George Perles**: 139; Dantonio: 135; **Charlie Bachman**: 114).

• Dantonio is the third-longest tenured coach in the Big Ten (Kirk Ferentz, Iowa: 19th season; Pat Fitzgerald, Northwestern: 12th season) and eighth-longest in the FBS at the same school.

### Longest Tenured FBS Coaches - Same School (Active)

Rank	Coach, Team	Hiring Date
1.	Kirk Ferentz, Iowa	Dec. 2, 1998 (19th year)
2.	Gary Patterson, TCU	Dec. 8, 2000 (17th year)
3.	Kyle Whittingham, Utah	Dec. 9, 2004 (14th year)
4.	Frank Solich, Ohio	Dec. 17, 2004 (13th year)
5.	Mike Gundy, Oklahoma State	Jan. 3, 2005 (13th year)
6.	Rick Stockstill, Middle Tennessee	Dec. 12, 2005 (12th year)
7.	Pat Fitzgerald, Northwestern	July 7, 2006 (12th year)
8.	Mark Dantonio, Michigan State	Nov. 27, 2006 (11th year)

• Twenty-eight Spartans have been chosen in the NFL Draft under Dantonio's watch, including three firstround selections (CB **Darqueze Dennard**, No. 24 in 2014 to Cincinnati; CB **Trae Waynes**, No. 11 in 2015 to Minnesota; OT **Jack Conklin**, No. 8 in 2016 to Tennessee).

• Since 2007, Dantonio has helped develop nine different first-team All-Americans and 11 selections overall: RB Javon Ringer (2008); LB Greg Jones (2009-10); DT Jerel Worthy (2011); RB Le'Veon Bell (2012); CB Darqueze Dennard and P Mike Sadler (2013); S Kurtis Drummond (2014); C Jack Allen (2014-15) and OT Jack Conklin (2015). In addition, Dantonio has helped produce 36 first-team All-Big Ten selections.

• Under Dantonio, Spartan teams have produced some of the longest winning streaks in school history. MSU's 13-game Big Ten winning streak from 2012-14 was its second-longest conference run, while MSU's 12-game winning streak that began on Nov. 15, 2014, and ended on Nov. 7, 2015, was tied for the third longest overall in school history. Dantonio also had an 11-game winning streak during the 2013-14 seasons. In addition, Michigan State has produced a 55-17 record (.764) in home games since 2007, including four undefeated home seasons (2010, 2011, 2013, 2015).

### SPARTAN STREAKS

Consecutive Games Started Brian Allen, OL Chris Frey, LB

18 15

### THE MARK DANTONIO SHOW

The Spartan Radio Network will produce and distribute Mark Dantonio's weekly radio show call-in show Thursdays from 7-8 p.m. The Spartan Radio Network, featuring 39 af-



filiates throughout the state, will broadcast the show live from Reno's East, located at 1310 Abbot Road in East Lansing. Spartan play-by-play announcer George Blaha serves as host for this live show that features insight from Coach Dantonio, special guests and phone calls. The Mark Dantonio Show can be heard locally on flagship station WJIM Radio (AM 1240) and WMMQ (FM 94.9).

### SPARTAN FOOTBALL ALL-ACCESS

"Spartan Football All-Access" provides fans with a behind-thescenes, inside look at the Michigan State football program. From the opening of preseason camp and each week



throughout the regular season, the show will take viewers into team and position meeting rooms, video sessions, out to the practice field, into the classroom as well as into the post-game locker room.

"Spartan Football All-Access" debuts Mondays at 5:30 p.m. ET on FOX Sports Detroit and replays throughout the week. In addition, the weekly program is available on BTN2Go and on You Tube at MSUSpartanAthletics.



### **DEFENSIVE TDs SCORED IN DANTONIO ERA**

Michigan State has scored 29 defensive touchdowns since Mark Dantonio took over as head coach prior to the 2007 season, including five each in 2007, 2011 and 2013

### 2007 (5)

Travis Key 31-yard interception return vs. Pittsburgh, second quarter

Ervin Baldwin 12-yard fumble return vs. Indiana, third

quarter Otis Wiley 54-yard interception return vs. Ohio State, third quarter

Sir Darean Adams 25-yard fumble return vs. Ohio State, third guarter

Travis Key 20-yard fumble recovery vs. Purdue, fourth quarter

2008 (2) Otis Wiley 31-yard interception return vs. California, second quarter Johnny Adams 40-yard interception return vs. Purdue,

second quarter

### 2009 (2)

Danny Fortener 45-yard interception return vs. Illinois, third *duarter* Chris L. Rucker 11-yard fumble return vs. Purdue,

first quarter

### 2010 - None

### 2011 (5)

Jeremy Langford 37-yard fumble return vs. Florida Atlantic, fourth quarter Isaiah Lewis 37-yard interception return vs. Central

Michigan, second quarter Isaiah Lewis 39-yard interception return vs. Michigan,

fourth quarter Johnny Adams 86-yard interception return vs. Indiana,

third quarter Darqueze Dennard 38-yard interception return vs. Georgia, third quarter, 2012 Outback Bowl

### 2012 - None

### 2013 (5)

Kurtis Drummond 21-yard interception return vs. Western Michigan, first quarter Shilique Calhoun 16-yard fumble return vs. Western

Michigan, fourth quarter Shilique Calhoun 4-yard fumble return vs. South Florida,

second quarter Shilique Calhoun 56-yard interception return vs. South

Florida, third quarter Denicos Allen 45-yard fumble return vs. Purdue,

second quarter

### 2014 (3)

Darien Harris 15-yard interception return vs. Purdue, fourth quarter RJ Williamson 29-yard interception return vs. Michigan,

third quarter RJ Williamson 22-yard interception return vs. Maryland,

third quarter

2015 (4) RJ Williamson 64-yard fumble return vs. Air Force, first quarter

Riley Bullough 44-yard interception return vs. Maryland, second quarter Demetrious Cox 77-yard fumble return vs. Penn State,

second quarter Malik McDowell 13-yard interception return vs. Penn

State, fourth quarter

### 2016 (2)

Justin Layne 43-yard interception return vs. Northwestern, first quarter Demetrious Cox 30-yard interception return vs. Rutgers

2017 (1)

Tyson Smith 38-yard interception return vs. Bowling Green, first quarter

### Here's a look at Dantonio's milestone wins at Michigan State

Here's a look at Dantonio's milestone wins at Michigan State:						
<u>Game</u>		Result	Milestone			
1	Sept. 1, 2007	MSU 55, UAB 17	First win at MSU			
7	Oct. 13, 2007	MSU 52, Indiana 27	First Big Ten win			
12	Nov. 17, 2007	MSU 35, Penn State 31	MSU secures first bowl bid since 2003			
22	Oct. 25, 2008	MSU 35, Michigan 21	First win over Michigan; MSU's first win at Michigan Stadium since 1990			
31	Oct. 3, 2009	MSU 26, No. 22 Michigan 20 (OT)	First win over AP ranked opponent			
42	Sept. 18, 2010	MSU 34, Notre Dame 31 (OT)	"Little Giants" play defeats Irish in OT			
51	Nov. 27, 2010	MSU 28, Penn State 22	MSU wins Big Ten title for first time since 1990			
57	Oct. 1, 2011	MSU 10, Ohio State 7	First win over Ohio State			
58	Oct. 15, 2011	MSU 28, No. 11 Michigan 14	Fourth straight win over Michigan			
59	Oct. 22, 2011	MSU 37, No. 4 Wisconsin 31	"Rocket" defeats Badgers on last play			
62	Nov. 12, 2011	MSU 37, Iowa 21	MSU's first win at Iowa since 1989			
63	Nov. 19, 2011	MSU 55, Indiana 3	MSU wins inaugural B1G Legends Division			
66	Jan. 2, 2012	MSU 33, No. 18 Georgia 33 (3OT)	First bowl victory			
79	Dec. 29, 2012	MSU 17, TCU 16	Second consecutive bowl win			
89	Nov. 16, 2013	MSU 41, Nebraska 28	MSU's first-ever win over Nebraska			
92	Dec. 7, 2013	MSU 34, No. 2 Ohio State 24	Spartans win first outright B1G title since 1987			
93	Jan. 1, 2014	MSU 24, No. 5 Stanford 20	MSU wins first Rose Bowl since 1988; Third straight bowl win			
100	Oct. 18, 2014	MSU 56, Indiana 17	Dantonio wins 70th game at MSU			
101	Oct. 25, 2014	MSU 35, Michigan 11	Sixth win in last seven games vs. UM			
105	Nov. 29, 2014	MSU 34, Penn State 10	MSU wins 10 games for 4th time in 5 years			
106	Jan. 1, 2015	MSU 42, Baylor 41	MSU rallies from 20 points down in the fourth quarter to win fourth straight bowl game			
111	Oct. 3, 2015	MSU 24, Purdue 21	Dantonio wins 80th game at MSU			
113	Oct. 17, 2015	MSU 27, No. 12 Michigan 23	MSU wins on 38-yard fumble recovery as time expires to defeat Michigan for seventh time in eight years; 100th career win			
117	Nov. 21, 2015	MSU 17, No. 2 Ohio State 14	Snapped OSU's 23-game winning streak			
118	Nov. 28, 2015	MSU 55, Penn State 16	MSU wins 11th game; clinches B1G East			
119	Dec. 5, 2015	MSU 16, No. 4 Iowa 13	Dantonio wins school-record 3rd B1G title; MSU clinches berth in CFP			

### WALK-OFF WINS IN THE DANTONIO ERA -

• Michigan State has seven walk-off wins (scoring as time expired in regulation or in overtime) under Mark Dantonio, including two on the final play of regulation in 2015 (Michigan, Ohio State). In addition, MSU has scored a game-winning touchdown on the final play of the game five times under Dantonio (twice in regulation, three times in overtime).

Walk-Off Wins Under Mark Dantonio (scoring on final play of regulation or winning in overtime) Date Winning Play Result

Oct. 3, 2009	MSU 26, Michigan 20 (OT)	Larry Caper 23-yard TD
Sept. 18, 2010	MSU 34, Notre Dame 31 (OT)	Aaron Bates 29-yard TD pass to Charlie Gantt on fake FG
Oct. 22, 2011	MSU 37, Wisconsin 31	Kirk Cousins 44-yard "Rocket" TD pass to Keith Nichol
Jan. 1, 2012	MSU 33, Georgia 30 (3OT)	Anthony Rashad White blocks FG in triple OT
Oct. 27, 2012	MSU 16, Wisconsin 13 (OT)	Andrew Maxwell 12-yard TD pass to Bennie Fowler
Oct. 17, 2015	MSU 27, Michigan 23	Jalen Watts-Jackson 38-yard fumble recovery for TD
Nov. 21, 2015	MSU 17, Ohio State 14	Michael Geiger 41-yard field goal

• In addition, MSU has posted 15 fourth-quarter comebacks under Dantonio (2007: Penn State; 2008: Wisconsin; 2009: Purdue; 2010: Notre Dame, Northwestern, Purdue; 2011: Georgia; 2012: Indiana, Wisconsin, TCU; 2013: Ohio State; 2014: Baylor; 2015: Michigan, Ohio State, Iowa).

### STAFF CONTINUITY SPARKS DANTONIO'S SUCCESS AT MSU -

 MSU head coach Mark Dantonio has repeatedly stressed the importance of continuity on his coaching staff as one of the main reasons for Michigan State's success during his tenure. Four of MSU's nine assistant coaches have been at MSU since Dantonio's arrival in 2007 (associate head coach/co-defensive coordinator/ secondary coach Harlon Barnett, assistant head coach/offensive line coach Mark Staten, co-defensive coordinator/linebackers coach Mike Tressel, co-offensive coordinator/running backs coach Dave Warner). Those four also coached under Dantonio at Cincinnati. Dantonio, Barnett, Staten and Tressel have been on



### the same staff since 2004. MSU is one of only three schools (Navy, Northwestern) in the FBS to have at least five coaches on the same staff for the past 10 years.

 In addition, guarterbacks coach Brad Salem is in his eighth year on the staff, wide receivers coach Terrence Samuel is in his seventh year, and defensive tackles coach Ron Burton is in his fifth year. Co-offensive coordinator/tight ends coach Jim Bollman, who is also in his fifth season, has coached with Dantonio on three previous occasions: Youngstown State (1986-90), Michigan State (1995-97) and Ohio State (2001-03). Defensive ends coach/special teams coordinator Mark Snyder is in his third year on the staff at MSU.

· Dantonio announced in June 2017 the promotion of Mark Staten to assistant head coach/recruiting coordinator and Sheldon White as the executive director of player personnel and recruiting. Staten, who is entering his 11th season at Michigan State and his 14th as a full-time assistant under Dantonio, has been the program's offensive line coach since 2011. He previously served as the program's recruiting coordinator and tight ends/tackles coach from 2007-10. In addition to his new duties, Staten will remain the offensive line coach.

· White, who worked for 19 years in the front office with the Detroit Lions, including Vice President of Pro Personnel for six years and the role of interim general manager in 2015, was hired in 2016 as a program consultant. As executive director of player personnel, White's primary responsibilities will include coordinating the evaluation of all current players on the active roster, providing detailed evaluations to the coaching staff. He will also play a lead role in organizing the recruiting efforts of the program.

· In addition, Harlon Barnett, previously the program's assistant head coach, was appointed associate head coach.

 Three of Dantonio's former assistants left Michigan State to become head coaches at FBS schools: Don Treadwell (Miami-Ohio, 2011-13), Dan Enos (Central Michigan, 2010-14) and Pat Narduzzi (Pittsburgh, second season).

Numbor	of	Coaches	Who	Have	Boon	at	Thoir	Schoo	d for	- 10	Voare	or	Moro
vuilibei	UI.	CUALITES	VVIIO	паче	Deell	αι	THEI	SCHOL		10	16012	UI.	wore

TTurino,	01 01 000001	
Rk.	No.	School
1.	8	Navy
	8	Northwestern
3.	5	Michigan State (Dantonio, Barnett, Staten, Tressel, Warner)

### SPARTAN FOOTBALL PROGRAM NOTES

N

 Michigan State is in the midst of its second-winningest decade in school history. The Spartans are 70-26 (.729) since 2010 and during that span, MSU has claimed three Big Ten Championships (2010, 2013, 2015) and three Big Ten Division titles (2011, 2013, 2015). In addition, the Spartans recorded a school-record four consecutive bowl victories (2012 Outback against No. 18 Georgia, 2012 Buffalo Wild Wings against TCU, 2014 Rose Bowl Game against No. 5 Stanford, 2015 Cotton Bowl Classic against No. 4 Baylor), which also tied a Big Ten record. MSU was the only school to finish in the top-six of the national polls from 2013-15 (No. 3 in 2013, No. 5 in 2014, No. 6 in 2015).

 The 70 wins this decade are second most in the Big Ten and 12th most in the NCAA Football Bowl Subdivision, while the 41 wins since 2013 are tied for third in the Big Ten and tied for eighth most in the FBS. The 36 wins from 2013-15 marked the winningest three-year stretch in the history of the program. MSU's highest winning percentage by decade is currently the 1950s (.766, 70-21-1 record).

. The Spartans have had sustained success in the Big Ten Conference under Dantonio. MSU has won two of the past four Big Ten Championships (2013, 2015) and three overall this decade, also claiming a championship in 2010. The Spartans own victories in 26 of their last 36 games against Big Ten opponents (including the Big Ten Championship Game), dating back to the 2012 regular-season finale, including 19 wins by double-figures.

### **TOP SINGLE-GAME PERFORMANCES**

		UNINATULO
Joe Ba	achie Tackles	
Total	Opponent (S-A)	Date
11	Western Michigan (2-9)	9/9/17
10	Bowling Green (4-6)	9/2/17
10	Downing Oreen (4-0)	5/2/11
Chris I	Frey Tackles	
Total	Opponent (S-A)	Date
13	BYU (3-10)	10/8/16
10	Maryland (7-3)	10/22/16
Gerald	Holmes Rushing	
Yds.	Opponent (Carries)	Date
117	Nebraska (22)	11/7/15
100	Notre Dame (13)	9/18/16
	Jones Tackles	D. (
Total	Opponent (S-A)	Date
13	BYU (3-10)	10/8/16
Brian I	Lewerke Passing	
Total	Opponent (C-A)	Date
340	Notre Dame (31-51)	9/23/17
250	Bowling Green (22-33)	9/2/17
230	Downing Green (22-33)	5/2/17
Madre	London Rushing	
Yds.	Opponent (Carries)	Date
103	Oregon (18)	9/12/15
	0 ( )	
Matt M	lorrissey Tackles	
Total	Opponent (S-A)	Date
11	Notre Dame (5-6)	9/23/17
11000	tt Duching	
	ott Rushing	Dete
Yds.	Opponent (Carries)	Date
160	Ohio State (19)	11/19/16
146	Purdue (18)	10/3/15
139	Michigan (22)	10/29/16 10/22/16
128	Maryland (20)	
122	Rutgers (20)	11/12/16
105	Furman (20)	9/2/16
Kennv	Willekes Tackles	
Total	Opponent (S-A)	Date
10	Notre Dame (3-7)	9/23/17
Khari \	Willis Tackles	
Total	Opponent (S-A)	Date
11	Maryland (6-5)	10/22/16
MSU	S ALL-TIME OVERTI	
Date	Opponent	Result
10/10/1		W, 38-31
10/30/2		L, 37-45
9/17/20		W, 44-41
10/1/20		L, 31-34
10/6/20		L, 41-48
10/27/2		L, 27-34
10/3/20	. ,	W, 26-20
9/18/20		W, 34-31

MSU'S	ALL-TI	ME O	VERTIN	ΛE R	ESU	LTS

10/3/2009	Michigan	W, 26-20					
9/18/2010	Notre Dame	W, 34-31					
1/2/2012	vs. Georgia (3OT)	W, 33-30					
10/13/2012	lowa (2OT)	L, 16-19					
10/27/2012	at Wisconsin	W, 16-13					
10/1/2016	Indiana	L, 21-24					
All-Time Overtime Record: 6-6 (.500)							

Overtime Record Under Dantonio: 4-4 (.500)



TD\*

TD

TD

2

TRACKING TURNOVERS	5	
Takeaways (2)	Qtr.	MSU Result
INT-Bowling Green (T. Smith)	3	TD*
INT-Western Michigan (J. Scott)	1	Punt
TOTAL: 2 takeaways for 7 points (1-1	for-2 sco	oring)
		•,
Turnovers (8)	Qtr.	Opp. Result
Turnovers (8) FUM-Bowling Green (Scott)	<b>Qtr.</b> 1	Opp. Result FG
	<b>Qtr.</b> 1	
FUM-Bowling Green (Scott)	Qtr. 1 1 3	FG
FUM-Bowling Green (Scott) FUM-Bowling Green (Lewerke)	1	FG Downs

FUM-Notre Dame (Scott) 2 TOTAL: 8 turnovers for 38 points (6-for-8 scoring)

MSU: -6 Turnovers, -31 Points off Turnovers

INT-Notre Dame (Lewerke)

FUM-Notre Dame (Lewerke)

### **DEFENSIVE LEADERBOARD**

Rk.	Player	Production Points
1.	LB Joe Bachie	
2.	LB Chris Frey	
3.	S Khari Willis	
4.	DT Mike Panasiuk	
5.	DE Kenny Willikes	
6.	S Matt Morrissey	
7.	CB Josiah Scott	
	CB Tyson Smith	
9.	CB Josh Butler	
10.	DT Naquan Jones	

### Winningest NCAA FBS Teams Since 2010

Winningest NCAA FBS Teams Since 2010					
Rank	Team	Total Wins			
1.	Alabama	90			
2.	Clemson	80			
3.	Florida State	78			
	Stanford	78			
5.	Oklahoma	77			
6.	Boise State	76			
	Oregon	76			
8.	Wisconsin	74			
9.	Northern Illinois	72			
	LSU	72			
11.	Oklahoma State	71			
12.	Michigan State	70			
	Ohio Štate	70*			

\* Ohio State vacated 12 wins from the 2010 season

### Winningest NCAA FBS Teams Since 2013

Rank	Team	Total Wins
1.	Alabama	55
2.	Clemson	53
3.	Ohio State	52
4.	Florida State	47
5.	Oklahoma	45
	Wisconsin	44
7.	Stanford	43
8.	Michigan State	41
	Boise State	41
	Louisville	41
	Western Kentucky	41
	USC	41
	San Diego State	41

 Michigan State and Florida are the only schools in the country to win multiple National Championships in football and men's basketball. MSU has won six national titles in football (1951, 1952, 1955, 1957, 1965, 1966) and two in men's basketball (1979, 2000). Michigan State is also the only school in the nation to win multiple National Championships in football, men's basketball and hockey.

• Entering the 2017 season, Michigan State ranked tied for 27th in the FBS in all-time victories with 684 wins in school history. The Spartans also entered 2017 ranked 25th in all-time winning percentage at .599 (684-450-44).

· Michigan State is one of only five schools to have had at least one player chosen every year since the inception of the common NFL Draft in 1967. MSU joins Florida, Michigan, Nebraska and USC as the only programs with at least one draft choice for 51 consecutive years.

• Since 2008, MSU has recorded 50 Big Ten regular-season victories, third most of any team in the conference. The Spartans produced back-to-back 11-win seasons in 2010-11 for the first time in program history, claimed a share of the Big Ten Championship in 2010, won the inaugural Big Ten Legends Divisions title in 2011, won the 2013 Big Ten Championship and 2014 Rose Bowl Game, won the 2015 Cotton Bowl Classic and captured the 2015 East Division and Big Ten Championships.

. .

Most Bi Rank	g Ten Regular-Season Co Team	nference Wins Since 2008 Total Wins
1.	Ohio State *	57
2.	Wisconsin	51
3.	Michigan State	50
4.	Penn State	48
5.	lowa	43
6.	Michigan	38
7.	Northwestern	36
8.	Nebraska ^	32
9.	Minnesota	28
10.	Illinois	19
11.	Purdue	18
12.	Indiana	15
13.	Maryland #	8
14.	Rutgers #	4

. .

\* Ohio State vacated seven conference wins from the 2010 season; ^ Nebraska joined the Big Ten in 2011; # Maryland and Rutgers joined the Big Ten in 2014.

M (D) T D



### SPARTANS MAINTAIN SUCCESS IN BIG TEN PLAY -

• MSU has won nine Big Ten Championships in school history (1953, 1965, 1966, 1979, 1987, 1990, 2010, 2013, 2015), including a school-record three by Mark Dantonio.

 Michigan State has won 26 of its last 36 games (.722) against Big Ten opponents (including the Big Ten Championship Game), dating back to the 2012 regular-season finale, including 19 wins by double-figures. MSU has won 24 of its last 34 regular-season Big Ten Conference games. Michigan State is 40-17 (.702) in Big Ten regular-season games since 2010.

 Michigan State's 13-game Big Ten winning streak from Nov. 24, 2012 to Oct. 25, 2014, was the secondlongest Big Ten winning streak in school history (16 straight from Oct. 2, 1965 to Oct. 21, 1967). In addition, MSU had won 14 consecutive games against Big Ten opponents (2013 Big Ten Championship Game vs. No. 2 Ohio State).

• Mark Dantonio's .654 winning percentage (53-28) in Big Ten regular-season games ranks first in MSU history (minimum 10 Big Ten games).

• MSU is 26-14 (.650) in Big Ten road games under Dantonio, including a 20-8 record (.714) since 2010. Dantonio has won at least one road game at every Big Ten stadium.

· Since 2008, MSU has recorded 50 Big Ten regular-season victories, third most of any team in the conference.

### TURNOVER MARGIN THE KEY INGREDIENT FOR SPARTAN SUCCESS -

· Michigan State's record-setting three-year stretch in which it won 36 games from 2013-15 was fueled by creating turnovers and limiting mistakes. The Spartans ranked in the NCAA Football Bowl Subdivision Top 10 and led the Big Ten in turnover margin for three consecutive seasons from 2013-15; however, MSU ranked No. 101 in the FBS and No. 10 in the Big Ten in turnover margin (-0.42) in 2016 (13 turnovers gained; 18 turnovers lost). The Spartans are minus-six in the turnover department in 2017, giving up eight turnovers against just two caused (-2.00 margin).

• MSU was No. 4 in the FBS in 2015 with a +1.00 turnover margin. The Spartans forced 28 turnovers (15 interceptions, 13 fumbles) and turned the ball over just 14 times all season (eight interceptions, six fumbles). In addition, MSU scored 108 points off of its opponents' turnovers, while the opposition only scored 20 points on Spartan miscues (+88).

• The Spartans ranked No. 2 in the NCAA Football Bowl Subdivision in turnover margin (+1.46 per game) in 2014. MSU was +19 in the turnover department and forced 34 turnovers (16 fumbles, 18 interceptions), which ranked No. 1 in the Big Ten and third most in the FBS. Conversely, the Spartans turned the ball over just 15 times (six fumbles, nine interceptions), fewest in the Big Ten.

 Michigan State ranked first in the Big Ten and tied for 10th in the FBS in turnover margin (+13, 0.93 per game) in 2013. The Spartans forced the most turnovers in the Big Ten (28) and also turned the ball over the least amount of times (15) in the conference.

 Michigan State has forced at least one turnover in 107 of 135 games under head coach Mark Dantonio (79 percent of the games since 2007).

• Michigan State is 57-12 (.826) when forcing at least two turnovers in a game under head coach Mark Dantonio.

### SPARTANS TOUGH ON HOME TURF -

• Under Mark Dantonio, Michigan State has produced a 55-18 record (.753) in home games since 2007, including a 15-game winning streak (7-0 in 2010, 7-0 in 2011, won first game in 2012) and a 12-game winning streak (7-0 in 2013; won first five in 2014), which rank second and tied for third, respectively, in Spartan Stadium history.

MSU is 40-12 (.769) at home since 2010 and 24-7 (.774) since 2013.

 Mark Dantonio is 28-4 (.875) against nonconference opponents in Spartan Stadium (only losses: 2009 to Central Michigan; 2012 to No. 20 Notre Dame; 2016 to BYU; 2017 to Notre Dame).

• Dantonio is 11-0 in home openers at MSU and the Spartans' 19-game winning streak in home openers is tied for the fifth-long longest in the nation.

### **SPARTANS IN THE NFL**

Michigan State has 18 former players listed on active rosters for National Football League teams as of Sept. 18, 2017.



**Pittsburgh Steelers** 

San Francisco 49ers

Washington Redskins

Tampa Bay Buccaneers

**Tennessee Titans** 

**Oakland Raiders** 

Carolina Panthers

Cincinnati Bengals

Denver Broncos

Houston Texans

Denver Broncos

Chicago Bears

New York Jets

**Buffalo Bills** 

Arizona Cardinals

Minnesota Vikings

San Francisco 49ers

Washington Redskins

Le'Veon Bell, RB Garrett Celek, TE Jack Conklin, OT Connor Cook, QB Kirk Cousins, QB Demetrious Cox, S Dargueze Dennard, CB Bennie Fowler, WR William Gholston, DE Joel Heath, DT Brian Hoyer, QB Montae Nicholson, S Domata Peko, DT Dion Sims, TE Drew Stanton, QB Lawrence Thomas, DL Trae Waynes, CB Jerel Worthy, DT

Tampa Bay Buccaneers

**Oakland Raiders** Kansas City Chiefs

### Injured Reserve:

Marcus Rush, LB

Practice Squad:

Riley Bullough, LB

Shilique Calhoun, LB

Jack Allen, C Aaron Burbridge, WR Donavon Clark, OG Dan France, OT Tony Lippett, DB Malik McDowell, DL R.J. Shelton, WR

New Orleans Saints San Francisco 49ers Los Angeles Chargers **Carolina Panthers** Miami Dolphins Seattle Seahawks Minnesota Vikings



### TRACKING EXPLOSIVE PLAYS

(20-PLUS YARDS)								
Player	No.	ŤD	R	Ρ	KR	PR	IR	FR
Darrell Stewart	9	0	2	1	6	0	0	0
Brian Lewerke	3	1	3	0	0	0	0	0
Hunter Rison	3	0	0	3	0	0	0	0
Trishton Jackson	3	0	0	3	0	0	0	0
Tyson Smith	1	1	0	0	0	0	1	0
Gerald Holmes	1	1	0	1	0	0	0	0
LJ Scott	1	0	1	0	0	0	0	0
Andre Welch	1	0	0	0	1	0	0	0
Cam Chambers	1	0	0	1	0	0	0	0
Felton Davis	1	0	0	1	0	0	0	0
Totals	24	3	6	10	7	0	1	0
*								

\* Blocked FG Return

### TOTAL: 24 (3 TD) Rushing: 6 (1 TD) Passing: 10 (1 TD) Kickoff Returns: 7 Punt Returns: 0 Interception Returns: 1 (1 TD) Fumble Returns: 0 Blocked Kick Returns: 0

LONGEST PLAYS OF THE YEAR Rushing 61, Brian Lewerke vs. Western Michigan (9/9)

**Rushing Touchdown** 61, Brian Lewerke vs. Western Michigan (9/9)

Passing

40, Brian Lewerke to Darrell Stewart, vs. Bowling Green (9/2)

**Passing Touchdown** 

25, Brian Lewerke to Gerald Holmes, vs. Notre Dame (9/23)

Punt Return 15, Laress Nelson vs. Western Michigan (9/9)

Kick Return 32, Darrell Stewart vs. Notre Dame (9/23)

Interception Return 38, Tyson Smith vs. Bowling Green (9/2/17)

**Fumble Return** 

Punt 57, Jake Hartbarger (twice)

Field Goal 40, Matt Coghlin vs. Notre Dame (9/23)

### SPARTANS SUCCESSFUL IN NONCONFERENCE GAMES -

• Mark Dantonio is 37-14 (.725) against nonconference opponents, including a 28-4 (.875) mark in Spartan Stadium. Dantonio is 27-1 (.964) against teams in the Group of Five conferences.

### 2017 OPPONENTS UPDATE -

Date vs.			
MSU	Opponent	Last Game Result	Next Game
Sept. 2	Bowling Green (0-4)	at Middle Tennessee (L, 24-13)	vs. Akron
Sept. 9	Western Michigan (2-2)	vs. Wagner (W, 49-14)	vs. Ball State
Sept. 23	Notre Dame (3-1)	at Michigan State (W, 38-18)	vs. Miami-Ohio
Sept. 30	lowa (3-1)	vs. Penn State (L, 21-19)	at Michigan State
Oct. 7	at Michigan (4-0)	at Purdue (W, 28-10)	vs. Michigan State (Oct. 7)
Oct. 14	at Minnesota (3-0)	vs. Middle Tenn. (W, 30-3) (Sept. 16)	vs. Maryland
Oct. 21	Indiana (2-1)	vs. Georgia Southern (W, 52-17)	at Penn State
Oct. 28	at Northwestern (2-1)	vs. BGSU (W, 49-7) (Sept. 16)	at Wisconsin
Nov. 4	Penn State (4-0)	at Iowa (W, 21-19)	vs. Indiana
Nov. 11	at Ohio State (3-1)	vs. UNLV (W, 54-21)	at Rutgers
Nov. 18	Maryland (2-1)	vs. Central Florida (L, 38-10)	at Minnesota
Nov. 25	at Rutgers (1-3)	at Nebraska (W, 27-17)	vs. Ohio State

### 2017 SPARTANS OF THE WEEK -

Opponent	Offense	Defense	Special Teams
Bowling Green	Darrell Stewart Jr.	Joe Bachie	Matt Sokol
Western Michigan	Brian Allen	Khari Willis	Jake Hartbarger

### 2017 SPARTAN SCOUT TEAM PLAYERS OF THE WEEK -

Opponent	Offense	Defense	Special Teams
Bowling Green	Khylin Barton	Emmanuel Flowers	Andre Welch
Western Michigan	Casey Schreiner	DeAri Todd	Brent Mossburg

### SPARTAN STADIUM NAMED COLLEGIATE FIELD OF THE YEAR BY STMA -

 Spartan Stadium was named the top collegiate football field for 2016 by the Sports Turf Managers Association (STMA). Spartan Stadium became just the fourth collegiate football field to earn the distinction of STMA Field of the Year twice since the award was created in 1992; the field was also recognized in 2005.

 MSU Sports Turf Manager Amy Fouty and athletic groundskeeper Andy Flynn accepted the award at the annual STMA Conference and Exhibition in January 2017. Fouty became the first woman to receive the award in the collegiate football category in 2005. Fouty and her staff also won the STMA Field of the Year Award in baseball in 2013 (Kobs Field at McLane Baseball Stadium).

### KIRK GIBSON ADDED TO SPARTAN STADIUM RING OF FAME -

• As the latest Spartan to be elected to the College Football Hall of Fame, former All-American wide receiver Kirk Gibson had his name and number (23) added to the Spartan Stadium Ring of Fame during a ceremony in the Notre Dame game on Sept. 23.

• A four-year letterman who played for both Denny Stolz (1975) and Darryl Rogers (1976-78), Gibson earned first-team All-Big Ten and first-team All-America honors as a senior while helping lead the Spartans to a share of the 1978 Big Ten Championship and a No. 12 national ranking by The Associated Press. He set career highs in receptions (42), receiving yards (806) and touchdown receptions (7) in 1978. The 806 receiving yards in a single season established a school record at the time, breaking his own record of 748 he set as a sophomore.

· A native of Waterford, Michigan, Gibson led the Spartans in receiving yards for three straight seasons (1976-78) and is still the only Spartan to lead the Big Ten in receptions in conference games twice (30 for 486 yards and 4 TDs in 1976; 31 for 613 yards and 5 TDs in 1978).

• Gibson closed out his career as MSU's all-time leader in receptions (112), receiving yards (2,347) and TD receptions (24). He had seven 100-yard receiving games, tied for sixth most in the MSU record book, including a career-best 173-yard performance against North Carolina State as a sophomore in 1976 that set a single-game record at the time. He still ranks No. 1 in school history in yards per catch (21.0) and third in touchdown catches (24) and fourth in receiving yards (2,347).



### MORTEN ANDERSEN: ENSHRINED IN CANTON -

• Former Michigan State All-American kicker **Morten Andersen** was inducted into the Pro Football Hall of Fame on Aug. 5 in Canton, Ohio. Michigan State head coach **Mark Dantonio** attended the induction ceremony, along with a number of other former Spartans.

• Andersen is just the third specialst who did not play another position to be enshrined in the Pro Football Hall of Fame, joining fellow placekicker **Jan Stenerud** and punter **Ray Guy**.

• Andersen is the third former Spartan to be inducted into the Pro Football Hall of Fame, joining Herb Adderley (Class of 1980) and Joe DeLamielleure (Class of 2003).

• Andersen is the NFL's all-time leader in points (2,544), field goals (565) and games played (382). In addition, his 40 field goals of 50 yards or longer were the most in NFL history at his retirement. Andersen was named to the NFL All-Decade Teams in both the 1980s and 1990s.

• A four-year letterman from 1978-81, Andersen closed out his career as Michigan State's all-time leader in field goals (45), extra points (126) and scoring (261 points). He connected on nine field goals from 50-plus yards during his career, including a Big Ten-record 63-yarder at Ohio State in 1981. He also converted 62-straight extra-point attempts during one stretch. In 1999, Andersen was named to the Walter Camp Football Foundation All-Century Team (1900-2000).

### SPARTAN TRENDS UNDER DANTONIO -

Here's how Michigan State has fared during head coach Mark Dantonio's tenure (2007-16: 135 games):

······································		
Games played in Spartan Stadium: Games played on the road/neutral site:	<b>2017</b> 2-1 0-0	<b>Overall</b> 55-18 37-25
Games played in August:	0-0	3-1
Games played in September:	2-1	30-11
Games played in October:	0-0	28-15
Games played in November:	0-0	25-10
Games played in December:	0-0	3-3
Games played in January:	0-0	3-3
When leading at halftime:	2-0	68-11
When trailing at halftime:	0-1	19-27
When tied at halftime:	0-0	5-5
When scoring first:	1-0	66-17
When opponent scores first:	1-1	26-26
When leading after first quarter:	1-0	52-11
When trailing after first quarter:	1-1	19-23
When tied after first quarter:	0-0	21-9
When leading after three quarters:	2-0	74-11
When trailing after three quarters:	0-1	15-28
When tied after three quarters:	0-0	3-4
Overtime games:	0-0	4-4
When gaining more first downs than opponent:	2-1	69-19
When gaining fewer first downs than opponent:	0-0	19-21
When gaining same number of first downs as opponent:	0-0	4-3
When gaining 200+ yards rushing:	2-0	35-6
When opponent gains 200+ yards rushing:	0-0	5-12
When outrushing opponent:	2-0	75-16
When being outrushed by opponent:	0-1	17-27
When gaining 200+ yards passing:	1-1	56-28
When opponent gains 200+ yards passing:	0-0	41-25
When gaining more total yards than opponent:	2-1	77-17
When gaining fewer total yards than opponent:	0-0	15-26
When leading in time of possession:	2-1	72-16
When trailing in time of possession:	0-0	20-26
When splitting in time of possession:	0-0	0-1

### **SEASON CAPTAINS**

OL Brian Allen, LB Chris Frey

### **GAME CAPTAINS**

Game	Captain(s)
Bowling Green	Joe Bachie, Gerald Holmes
Western Michigan	Cole Chewins, Shane Jones,
	Matt Sokol
Notre Dame	Byron Bullough, Andrew Dowell
lowa	Brian Lewerke. Khari Willis

### **HONORARY CAPTAINS**

Game	Captain(s)
Bowling Green	None
Western Michigan	None
Notre Dame	Kirk Gibson
lowa	Bob Apisa

### COTTON BOWL ANNOUNCES CHALLENGE GIFT TO MIKE SADLER LEGACY FOOTBALL SCHOLARSHIP ENDOWMENT

• The Cotton Bowl Foundation has announced a charitable gift challenge match to support MSU Athletics and the Mike Sadler Legacy Football Scholarship Endowment. Beginning this week and ending with the MSU spring football game in April 2018, the Cotton Bowl Foundation will match dollar for dollar any gift made to the endowment up to \$50,000. Their match plus donor gifts could generate \$100,000 for the endowment.

• The Mike Sadler Legacy Football Scholarship Endowment was established in July 2016 through the cooperation of the Sadler Family. The endowed scholarship honors the former Spartan football student-athlete (2011-2014) who earned first-team All-America and All-Big Ten honors as a punter and was the only fourtime Academic All-American in school history. Sadler was tragically killed in a car accident July 23, 2016. He was 24 years old.

• The first recipient of the scholarship is **Jake Hartbarger**, a junior punter from Waterville, Ohio.

• Gifts for the Mike Sadler Legacy Football Scholarship Fund may be made by:

Mail: Send contributions to: Michigan State University, Spartan Fund, 535 Chestnut Rd, Suite 200, East Lansing, MI 48824-4005 or

**Online at:** spartanfund.net by clicking on the "Give Now" link and choosing Mike Sadler Legacy Football Scholarship Fund from the drop-down menu.



### **MICHIGAN STATE DEPTH CHART (AS OF SEPT. 26)**

		SPARTAN OFFENSE			SPARTAN DEFENSE
x	<b>18</b> 7	FELTON DAVIS III (Jr., 6-4, 195) Cody White (Fr., 6-3, 206)	DE	<b>48</b> 98 96	KENNY WILLEKES (So., 6-4, 244) Demetrius Cooper (Sr5, 6-6, 249) Jacub Panasiuk (Fr., 6-3, 266)
LT	<b>61</b> 73 79	<b>COLE CHEWINS (So., 6-8, 284)</b> Dennis Finley (Sr5, 6-7, 307) Mustafa Khaleefah (Fr., 6-5, 281)	DT	<b>72</b> 41 51	MIKE PANASIUK (So., 6-4, 294) Gerald Owens (Jr., 6-2, 312) Kyonta Stallworth (So., 6-3, 289)
LG	<b>70</b> 71 77	<b>TYLER HIGBY (So., 6-5, 293)</b> Chase Gianacakos (Jr., 6-6, 296) Nick Padla (Jr., 6-7, 311)	NT	<b>99</b> 93 58	<b>RAEQUAN WILLIAMS (So., 6-4, 300)</b> Naquan Jones (R-Fr., 6-4, 328) Devyn Salmon (Sr5, 6-2, 327)
C	<b>65</b> 64	BRIAN ALLEN (Sr., 6-2, 302) Matt Allen (R-Fr., 6-3, 301)	DE	<b>52</b> 91	DILLON ALEXANDER (Jr., 6-4, 247) Robert Bowers (Jr., 6-5, 249)
RG	<b>59</b> 75	DAVID BEEDLE (Jr., 6-5, 329) Kevin Jarvis (Fr., 6-4, 312)	OTAD	86	Drew Beesley (R-Fr., 6-2, 250)
RT	<b>62</b> 55	LUKE CAMPBELL (R-Fr., 6-5, 293) Jordan Reid (Fr., 6-4, 271)	STAR	<b>5</b> 26 34	ANDREW DOWELL (Jr., 6-1, 222) Brandon Randle (R-Fr., 6-2, 231) Antjuan Simmons (Fr., 6-0, 217)
TE	<b>81</b> 84 89	MATT SOKOL (Jr., 6-6, 250) Noah Davis (R-Fr., 6-4, 248) Matt Dotson (Fr., 6-5, 234)	MIKE	<b>35</b> 38	JOE BACHIE (So., 6-2, 233) Byron Bullough (Jr., 6-1, 228)
F	<b>25</b> 5 13	<b>DARRELL STEWART So., 6-2, 210)</b> Hunter Rison (Fr., 5-11, 200) Laress Nelson (Fr., 5-8, 179)	SAM	<b>23</b> 49 17	<b>CHRIS FREY (Sr., 6-2, 238)</b> Shane Jones (Sr., 6-1, 236) OR Tyriq Thompson (So., 6-1, 239)
Z	<b>86</b> 21 5	<b>TRISHTON JACKSON (So., 6-1, 179)</b> Cam Chambers (R-Fr., 6-2, 211) Hunter Rison (Fr., 5-11, 200)	FC	<b>19</b> 2 31	<b>JOSH BUTLER (So., 6-0, 186)</b> Justin Layne (So., 6-3, 180) T.J. Harrell (Jr., 6-0, 198)
QB	<b>14</b> 6 10	BRIAN LEWERKE (So., 6-3, 212) Damion Terry (Sr5, 6-4, 220) Messiah deWeaver (R-Fr., 6-4, 221)	FS	<b>10</b> 6 24	<b>MATT MORRISSEY (Jr., 6-3, 208)</b> David Dowell (So., 6-1, 191) Tre Person (Fr., 5-10, 165)
FB	12 <b>40</b>	Rocky Lombardi (Fr., 6-4, 216)	BS	<b>27</b> 44 9	KHARI WILLIS (Jr., 6-0, 215) Grayson Miller (Jr., 6-3, 208) Dominique Long (Fr., 6-2, 185)
10	45	Joe Palange (Gr., 6-1, 250)	BC	22	JOSIAH SCOTT (Fr., 5-10, 173)
ТВ	<b>3</b> 24 28 11	LJ SCOTT (Jr., 6-1, 229) OR GERALD HOLMES (Sr5, 6-1, 231) OR MADRE LONDON (Jr., 6-1, 218) Connor Heyward (Fr., 6-0, 219)		15	Tyson Smith (Jr., 5-11, 170)

### SPARTAN SPECIAL TEAMS

ко	<b>8</b> 4	BRETT SCANLON (Sr5, 5-11, 210) Matt Coghlin (R-Fr., 5-9, 188)	HLD	14	BRIAN LEWERKE (So., 6-3, 212)
PK	4 8	MATT COGHLIN (R-Fr., 5-9, 188) Brett Scanlon (Sr5, 5-11, 210)	KR	<b>25</b> 13	DARRELL STEWART (So., 6-2, 210) Laress Nelson (Fr., 5-8, 179)
Р	25	JAKE HARTBARGER (Jr., 6-4, 201)		88	Andre Welch (Fr., 5-9, 175)
SN	8 <b>57</b> 47	Brett Scanlon (Sr5, 5-11, 210) COLLIN CAFLISCH (So., 6-4, 275) Ryan Armour (So., 6-0, 219)	PR	<b>25</b> 13 7	DARRELL STEWART (So., 6-2, 210) Laress Nelson (Fr., 5-8, 179) Cody White (Fr., 6-3, 206, Fr.)

### **PRONUNCIATION GUIDE**

#35: Joe Bachie: bah-chee (or like bocce ball) #38 Byron Bullough: BULL-uh #4: Matt Coghlin: cog-lynn #71 Chase Gianacakos: YAHN-uh-cock-OSE #93 Naquan Jones: NAY-kwon

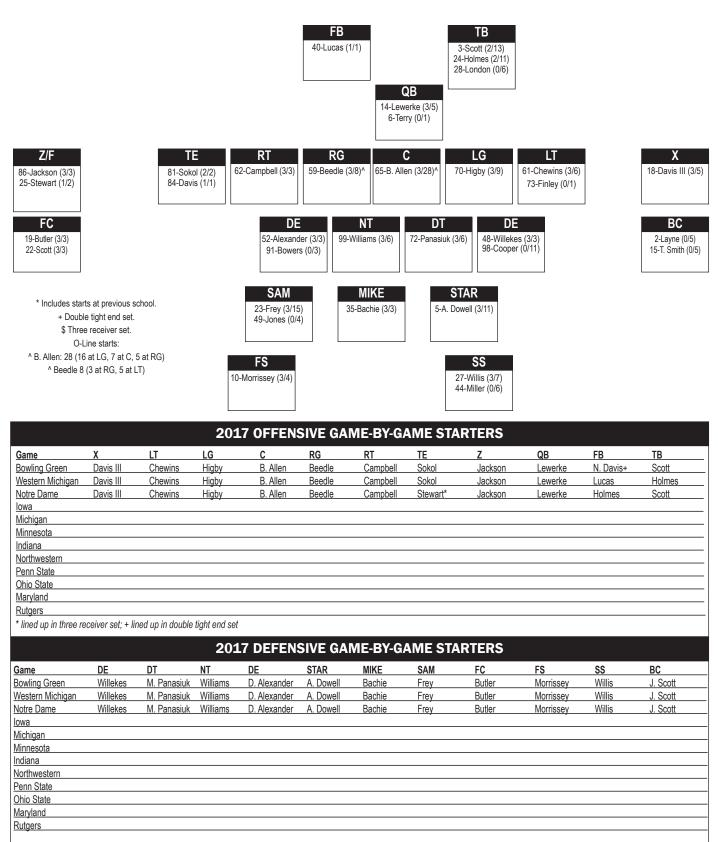
#79 Mustafa Khaleefah: MOO-stuh-fuh cuh-LEE-fuh #72 Mike Panasiuk: #14 Brian Lewerke: luh-WUHR-key #28 Madre London: mah-dray #13 Mickey Macius: MAY-shiss #13 Laress Nelson: LUH-reece #45 Joe Palange: PUH-lan-JEE

pah-na-shuke (rhymes with luke) #96 Jacub Panasiuk: pah-na-shuke (rhymes with luke) #58 Devyn Salmon: SAL-min #34 Antjuan Simmons: ANN-twon #81 Matt Sokol: SO-kull #51 Kyonta Stallworth: KEY-on-tay #17 Tyriq Thompson: ty-REEK #48 Kenny Willekes: WILL-uh-KISS #27 Khari Willis: car-Ē #99 Raequan Williams: RAY-kwon



### STARTING LINEUPS/CAREER STARTS







# THE LAST TIME...

#### OFFENSE

100-YARD RUSHING GAME

Spartans: LJ Scott, 160 yards vs. Ohio State, Nov. 19, 2016 (OSU 17-16) Opponent: Mike Weber (111 yards) and J.T. Barrett (105), Ohio State, Nov. 19, 2016 (OSU 17-16)

#### 150-YARD RUSHING GAME

Spartans: LJ Scott, 160 yards vs. Ohio State, Nov. 19, 2016 (OSU 17-16) Opponent: Justin Jackson, Northwestern, 188 yards, Oct. 15, 2016 (NW 54-40)

### 200-YARD RUSHING GAME

2012 (NEB 28-24)

Spartans: Le'Veon Bell, 253 yards vs. Eastern Michigan, Sept. 22, 2012 (MSU 23-7) Opponent: Taylor Martinez, Nebraska, 205 yards, Nov. 3,

150 RUSHING YARDS AT HALFTIME Spartans: Javon Ringer, 160 yards vs. Indiana, Oct. 13,

2007 (MSU 52-27) Opponent: Taylor Martinez, 156 yards, Nov. 3, 2012 (NEB 28-24)

#### 30 OR MORE CARRIES

Spartans: Jeremy Langford, 35 vs. Michigan, Oct. 25, 2014 (MSU 35-11) Opponent: Justin Jackson, Northwestern, 34, Oct. 15, 2016 (NW 54-40)

#### 40 OR MORE CARRIES

Spartans: Le'Veon Bell, 44 vs. Boise State, Aug. 31, 2012 (MSU 17-13)

### TWO PLAYERS WITH 100-YARD RUSHING GAMES

Spartans: Nick Hill (178 yards) and Jeremy Langford (109 yards), vs. Indiana, Oct. 18, 2014 (MSU 56-17) Opponent: Mike Weber (111 yards) and J.T. Barrett (105), Ohio State, Nov. 19, 2016 (OSU 17-16)

### 300-YARD PASSING GAME

Spartans: Connor Cook, 335 yards (23-for-37) vs. Nebraska, Nov. 7, 2015 (NEB 39-38) Opponent: Trace McSorley, Penn State, 376 yards (17-for-23), Nov. 26, 2016 (PSU 45-12)

#### 400-YARD PASSING GAME

Spartans: Bill Burke, 400 yards vs. Michigan (21-for-36), Oct. 9, 1999 (MSU 34-31)\* \* School record

**Opponent:** Bryce Petty, Baylor, 550 yards (36-for-51), Jan. 1, 2015 (MSU 42-41)

### 500-YARD PASSING GAME

Spartans: Not accomplished. Opponent: Bryce Petty, Baylor, 550 yards (36-for-51), Jan. 1, 2015 (MSU 42-41)

### TWO PLAYERS WITH 100-YARD RECEIVING GAMES

Spartans: B.J. Cunningham, 115 yards (5 catches) and Keshawn Martin, 115 yards (9 catches) vs. Wisconsin, Dec. 3, 2011 (WIS 42-39) Opponent: Corey Davis, 154 yards (10 catches) and Dan-

iel Braverman, 109 yards (13 catches), Western Michigan, Sept. 4, 2015 (MSU 37-24)

### 150-YARD RECEIVING GAME

Spartans: Aaron Burbridge, 164 yards (10 catches) vs. Nebraska, Nov. 7, 2015 (NEB 33-38) Opponent: Corey Davis, 154 yards (10 catches), Western Michigan, Sept. 4, 2015 (MSU 37-24)

### 200-YARD RECEIVING GAME

Spartans: Mark Dell, 202 yards (9 catches) vs. California, Aug. 30, 2008 (CAL 38-31) Opponent: Tavarres King, Georgia, 205 yards (6 catches), Jan. 2: 2012 (MSU 33-30)

#### 10 STRAIGHT COMPLETIONS TO START GAME

Spartans: Brian Hoyer, 10 vs. UAB, Sept. 1, 2007 (MSU 55-18) Opponent: Jimmy Clausen, Notre Dame, 10, Sept. 19, 2009 (ND 33-30)

#### 10 STRAIGHT COMPLETIONS Spartans: Connor Cook, 11 vs. Illinois, Oct. 26, 2013 (MSU 42-3)

### 30 PASS COMPLETIONS

22

Spartans: Brian Lewerke, 31 vs. Notre Dame (51 attempts), Sept. 23, 2011 (ND 38-18) Opponent: Zach Terrell, 33, Western Michigan (51 attempts), Sept. 4, 2015 (MSU 37-24)

#### SCORED FOUR RUSHING TDS

Spartans: Edwin Baker, four vs. Minnesota (runs of 30, 1, 1 and 1 yard), Nov. 6, 2010 (MSU 31-8) Opponent: Larry Johnson, Penn State, four (runs of 11, 78, 11, 38 yards), Nov. 23, 2002 (PSU 61-7)

### SCORED FOUR RUSHING TDS IN FIRST HALF

Spartans: \*Jehuu Caulcrick, four vs. UAB (runs of 5, 1, 42 and 5 yards), Sept. 1, 2007 (MSU 55-18) \* tied school record with Blake Ezor (1989 vs. Northwestern)

#### SCORED FOUR TDS

Spartans: Jeremy Langford, four vs. Indiana (3 rush, 1 receiving), Oct. 12, 2013 (MSU 42-28) Opponent: Montee Ball, Wisconsin, four (3 rush, 1 receiv-

ing), Dec. 3, 2011 (WIS 42-39)

#### SCORED FIVE TDS Spartans: Javon Ringer, five vs. Eastern Michigan (5

Opponent: Lee Evans, Wisconsin, five (catches of 9, 75, 18, 70, 18 yards), Nov. 15, 2003 (WIS 56-21)

#### THREW FOUR TD PASSES

Spartans: Connor Cook, four vs. Nebraska, Nov. 7, 2015 (NEB 39-38) Opponent: Trace McSorley, Penn State, four, Nov. 26, 2016 (PSU 45-12)

### THREW FIVE TD PASSES

Spartans: \*Drew Stanton, five vs. Illinois, Sept. 24, 2005 (MSU 61-14)

\* School record **Opponent:** Adam Weber, Minnesota, five, Oct. 31, 2009 (MINN 42-34)

#### THREE TD RECEPTIONS

Spartans: Aaron Burbridge, three vs. Air Force (28, 32, 21 yards from Connor Cook), Sept. 19, 2015 (MSU 35-21) Opponent: Leonte Carroo, Rutgers, three (catches of 5, 39, 28), Oct. 10, 2015 (MSU 31-24)

### 80-YARD OR LONGER TD RECEPTION

Spartans: Tyler O'Connor to R.J. Shelton, 86 yards vs. Northwestern, Oct. 15, 2016 (NW 54-40) Opponent: C.J. Beathard to Tavaun Smith, Iowa, 85 yards, Dec. 5, 2015 (MSU 16-13)

#### 80-YARD OR LONGER TD RUN

Spartans: Delton Williams, 80 yards vs. Eastern Michigan, Sept. 20, 2014 (MSU 73-14) Opponent: Keith Carlos, Purdue, 80 yards, Nov. 20, 2010 (MSU 35-31)

### BACK-TO-BACK 200-YARD RUSHING GAMES

Spartans: \*Javon Ringer, 2008 (Florida Atlantic and Notre Dame)

\* First time accomplished in school history

#### 10 STRAIGHT 100-YARD RUSHING GAMES\*

Spartans: Jeremy Langford, 2014 (Sept. 27 Wyoming -Jan. 1 Baylor) \* \* School record

#### 300 ALL-PURPOSE YARDS

Spartans: Javon Ringer, 308 yards vs. Florida Atlantic, Sept. 13, 2008 (MSU 17-0) Opponent: Chad Owens, Hawaii, 301 yards, Dec. 4, 2004 (UH 41-38)

#### DID NOT SCORE A TOUCHDOWN Spartans: vs. Penn State, Nov. 26, 2016 (PSU 45-12)

Opponent: Rutgers, Nov. 12, 2016 (MSU 49-0)

#### DID NOT SCORE AN OFFENSIVE TOUCHDOWN Spartans: vs. Penn State, Nov. 26, 2016 (PSU 45-12)

Opponent: Western Michigan, Sept. 9, 2017 (MSU 28-12)

### SPECIAL TEAMS

KICKOFF RETURN FOR TOUCHDOWN Spartans: R.J. Shelton, 90 yards vs. Penn State, Nov. 29, 2014 (MSU 34-10) Opponent: Darius Philips, Western Michigan, 100 yards, Sept. 9, 2017 (MSU 28-14)

#### PUNT RETURN FOR TOUCHDOWN

Spartans: Keshawn Martin, 57 yards vs. Northwestern, Nov. 26, 2011 (MSU 31-17) Opponent: Cyrus Jones, Alabama, 57 yards, Dec. 31, 2015 (ALA 38-0)

### BLOCKED PUNT RETURN FOR TOUCHDOWN

Spartans: Bennie Fowler, 0 yards (recovered in end zone; blocked by Kyler Elsworth, 36-yard return) vs. Wisconsin, Oct. 22, 2011 (MSU 37-31) Opponent: Matt Hahn, Penn State, 0 yards (blocked by Donnie Johnson), Nov. 19, 2005 (PSU 31-22) HELD TO 100 OR FEWER YARDS PASSING BACK-TO-

Opponent: 40 yards by Rutgers (6-18-2), Nov. 12, 2016

(MSU 49-0); 86 yards by Ohio State (10-22-0), Nov. 19,

Spartans: vs. Rutgers (49-0), Nov. 12, 2016

Opponent: by Alabama (38-0), Dec. 31, 2015

Spartans: vs. Rutgers (49-0), Nov. 12, 2016

Opponent: by Michigan (31-0), Oct. 12, 1985

SHUTOUT RECORDED IN SPARTAN STADIUM

Spartans: William Gholston, vs. Northwestern, Nov. 17.

Opponent: Joe Gaziano, Northwestern, Oct. 15, 2016

Spartans: Riley Bullough, three vs. Western Michigan,

Opponent: Brandon Graham, Michigan, three, Oct. 25,

Spartans: Two vs. Penn State (Demetrious Cox 77-yard fumble return; Malik McDowell 13-yard interception re-

Opponent: Two by Ohio State (Thaddeus Gibson fumble

return; Jermale Hines fumble return), Oct. 18, 2008 (OSU

SCORED TWO DEFENSIVE TOUCHDOWNS - SAME

Spartans: Two vs. South Florida (Shilique Calhoun 4-yard

fumble return; Calhoun 56-yard interception return), Sept.

Spartans: Four vs. Central Michigan (Robinson, Lewis, Bullough, Drummond), Sept. 24, 2011 (MSU 45-7)

Opponent: Four by Boston College, Dec. 28, 2007 (BC

Spartans: \*35 points (down 38-3) vs. Northwestern on

Spartans: 20 points (down 41-21 in third quarter vs. Bay-

lor in 2015 Cotton Bowl Classic; MSU rallied to win 42-41).

Spartans: 42 points (led 42-7 at half), beat Wyoming 56-

Spartans: \*49 points (led 49-0 at half), beat Eastern

Spartans: 662 vs. Indiana, Oct. 18, 2014 (MSU 56-17)

Opponent: 611 yards by Northwestern, Sept. 29, 2007

Spartans: 501 vs. Notre Dame, Sept. 17, 2016 (MSU

Opponent: 583, Baylor, Jan. 1, 2015 (MSU 42-41)

Spartans: 330 vs. Indiana, Oct. 18, 2014 (MSU 56-17) Opponent: 313. Nebraska, Nov. 3, 2012 (NEB 28-24)

300 YARDS RUSHING - BACK-TO-BACK GAMES

73-14); 348 vs. Wyoming, Sept. 27, 2014 (MSU 56-14)

400 YARDS TOTAL OFFENSE IN FIRST HALF

300 YARDS TOTAL OFFENSE IN FIRST HALF Spartans: 334, vs. Rutgers, Nov. 22, 2014 (MSU 45-3)

WON GAME ON FINAL PLAY - REGULATION

pired vs. Ohio State, Nov. 21, 2015 (MSU 17-14)

Spartans: Michael Geiger, 41-yard field goal as time ex-

Opponent: Marvin McNutt, Iowa, caught 7-yard pass from Ricky Stanzi on fourth-and-goal as time expired, Oct. 24,

Spartans: 438 vs. UAB, Sept. 1, 2007 (MSU 55-18)

Spartans: 336 vs. Eastern Michigan, Sept. 20, 2014 (MSU

Oct. 21, 2006, with 38 straight points to win, 41-38.

BIGGEST COMEBACK IN DANTONIO FRA

SCORED 40 POINTS IN FIRST HALF

SCORED 45 POINTS IN FIRST HALF

Michigan 73-14 on Sept. 20, 2014

600 YARDS TOTAL OFFENSE

500 YARDS TOTAL OFFENSE

300 YARDS RUSHING

2009 (IOWA 15-13)

SCORED TWO DEFENSIVE TOUCHDOWNS

BACK GAMES

2016 (OSU 17-16)

SHUTOUT RECORDED

SAFETY RECORDED

PLAYER HAD THREE SACKS

turn), Nov. 28, 2015 (MSU 55-16)

Sept. 4, 2015 (MSU 37-24)

2008 (MSU 35-21)

45-7)

PI AYFR

24-21)

7. 2013 (MSU 21-6)\*

FOUR INTERCEPTIONS

BIGGEST COMEBACK

\* NCAA FBS Record

14 on Sept. 27, 2014

\* Post-WWII Record

(NU 48-41, OT)

36-28)

TEAM/MISCELLANEOUS

school record

2012 (NU 23-20)

(NW 54-40)

#### BLOCKED PUNT

Spartans: Matt Macksood vs. Notre Dame, Sept. 21, 2013 (UND 17-13)

Opponent: Ohio State blocked Mike Sadler's punt, Dec. 7, 2013 (MSU 34-24)

#### BLOCKED FIELD GOAL

Spartans: Shilique Calhoun vs. Central Michigan, blocked Brian Eavey's 43-yard attempt, Sept. 26, 2015 (MSU 30-10)

Opponent: Patrick Dougherty, Indiana, blocked Michael Geiger's 40-yard attempt, Oct. 1, 2016 (IU 24-21)

#### BLOCKED TWO FIELD GOALS

Spartans: Percy Snow vs. Minnesota, Nov. 11, 1989 (MSU 21-7)

#### DEFENSIVE EXTRA POINT SCORED

Spartans: Ashton Watson, returned blocked PAT, vs. Indiana, Oct. 29, 2005 (MSU 46-15) Opponent: Jabrill Peppers, Michigan, returned fumble on 2-point conversion, Oct. 29, 2016 (MICH 32-23)

#### SUCCESSFUL 2-POINT CONVERSION

Spartans: Matt Macksood pass to Josiah Price, vs. Notre Dame, Sept. 17, 2016 (MSU 36-28)

### INTERCEPTION RETURN FOR TOUCHDOWN

Spartans: Tyson Smith, 38 yards vs. Bowling Green, Sept. 2, 2017 (MSU 35-10) Opponent: Julian Love, Notre Dame, 59 yards, Sept. 23, 2017 (ND 38-18)

### FUMBLE RETURN FOR TOUCHDOWN

Spartans: Demetrious Cox, 77 yards vs. Penn State, Nov. 28, 2015 (MSU 55-16) Opponent: Darius Phillips, Western Michigan, 67 yards,

Sept. 9, 2017 (MSU 28-14)

### 70-YARD PUNT

Spartans: Mike Sadler, 70 yards vs. Ohio State, Sept. 29, 2012 (OSU 17-16) Opponent: Tyler Newsome, Notre Dame, 71 yards, Sept. 17, 2016 (MSU 36-28)

#### 50-YARD FIELD GOAL Spartans: Michael Geig

Spartans: Michael Geiger, 52 yards vs. Michigan, Oct. 29, 2016 (MICH 32-23)

#### KICKED FOUR FIELD GOALS

Spartans: Michael Geiger, four vs. Penn State (28, 36, 33, 21 yards), Nov. 26, 2016 (PSU 45-12) Opponent: Mike Nugent, Ohio State, four (44, 24, 42, 18 yards), Nov. 8, 2003 (OSU 33-23)

#### MISSED EXTRA POINT

42-41)

31-27)

DEFENSE

2011 (ALA 49-7)

2015 (ALA 38-0)

2013 (MSU 21-6)

2017 MICHIGAN STATE FOOTBALL • GAME 4 VS. IOWA

9, 2017 (MSU 28-14)

Spartans: Michael Geiger vs. Penn State, Nov. 28, 2015 (MSU 55-16) Opponent: Andrew Endicott, Wisconsin, Sept. 24, 2016 (UW 30-6)

Opponent: Mitch Ewald, Indiana, Oct. 6, 2012 (MSU

Spartans: -48 yards vs. Alabama (28 attempts), Jan. 1,

Opponent: 18 yards by Western Michigan (23 carries), Sept. 4, 2015 (MSU 37-24)

Spartans: 29 yards vs. Alabama (26 attempts), Dec. 31,

Opponent: 18 yards by Western Michigan (23 carries), Sept. 4, 2015 (MSU 37-24)

Spartans: 9 vs. Ohio State, Oct. 20, 2007 (OSU 24-17)

Opponent: 8 by Bowling Green, Sept. 2, 2017 (MSU 35-

Spartans: 94 yards vs. South Florida (12-24), Sept. 7,

Opponent: 79 yards by Western Michigan (12-27), Sept.

HELD TO 25 OR FEWER YARDS RUSHING

HELD TO 50 OR FEWER YARDS RUSHING


HELD TO 10 OR FEWER FIRST DOWNS

HELD TO 100 OR FEWER YARDS PASSING

#### SUCCESSFUL ONSIDE KICK Spartans: Kevin Cronin vs. Baylor, Jan. 1, 2015 (MSU



### **HEAD COACH MARK DANTONIO**



Now in his 11th season at Michigan State, Mark Dantonio is one of the most accomplished head coaches in the school's storied history, leading a program that has transformed itself into one of the nation's perennial powers.

Dantonio has won the most Big Ten Championships (three) and bowl games (four) of any Spartan head coach and also ranks first with nine bowl appearances. He is the only active Big Ten coach to win multiple Big Ten Championships (2010, 2013, 2015), claim a victory in the Rose Bowl (2014), and coach in the College Football Playoff (2015). The second-winningest coach in school history, trailing only Hall of Famer Duffy Daugherty, Dantonio owns a 92-43 (.681) record at MSU since his arrival in 2007. He also ranks first in program history in conference winning percentage (.654, 53-28 record, minimum 10 games), second in home wins (55) and AP Top 25 victories (17), tied for second in Big Ten wins (53) and AP Top 25 finishes (six), and fifth in overall winning percentage (.681).

A Zanesville, Ohio, native with Midwest ties, Dantonio is in his 38th year of collegiate coaching, including his 14th as a head coach and 16th in East Lansing (served as the Spartan secondary coach from 1995-2000). The 61-year-old Dantonio won his school-record third Big Ten Championship in 2015 with a 16-13 victory over previously undefeated and fourth-ranked lowa that sent Michigan State to the College Football Playoff. He became MSU's second all-time winningest coach with his 71st victory on Oct. 25, 2014, against Michigan (record: Duffy Daugherty, 109). He won his 100th career game as a head coach in dramatic fahsion on Oct. 17, 2015, at Michigan Stadium as the Spartans rallied to defeat the Wolverines, 27-23, on a 38-yard fumble return as time expired. Dantonio owns a career record of 110-60 (.647) in his 14th season as a head coach.

A two-time Big Ten Coach of the Year (2010, 2013), Dantonio has led Michigan State to Top 25 finishes in six of his 10 seasons (2008: No. 24 in both polls; 2010: No. 14 in both polls; 2011: No. 10 USA TODAY/No. 11 AP; 2013: No. 3 in both polls; 2014: No. 5 in both polls; and 2015: No. 6 in both polls). Dantonio's six AP Top-25 finishes are tied for second most in school history (Biggie Munn, who coached from 1947-53, had six consecutive from 1948-53; Daugherty's teams posted seven Top-25 finishes during his 19-year tenure from 1954-72). MSU (No. 3 in 2013, No. 5 in 2014, No. 6 in 2015) was the only school to finish in the top six of the final AP Poll from 2013-15.

Michigan State is in the midst of its second winningest decade in school history with a 70-26 record since 2010 (.729). MSU's highest winning percentage by decade is currently the 1950s (.766, 70-21-1 record). The 70 wins since 2010 are 12th most among NCAA Football Bowl Subdivision teams and second most in the Big Ten during that same period. During that span, MSU has claimed three Big Ten Championships (2010, 2013, 2015) and three Big Ten Division titles (2011, 2013, 2015). In addition, the Spartans recorded a school-record four consecutive bowl victories (2012 Outback against No. 18 Georgia, 2012 Buffalo Wild Wings against TCU, 2014 Rose Bowl Game against No. 5 Stanford, 2015 Cotton Bowl Classic against No. 4 Baylor), which also tied a Big Ten record. MSU's 41 wins since 2013 are tied for eighth most in the NCAA Football Bowl Subdivision.

Dantonio made history by becoming the first Big Ten coach to record five 11-win seasons in a six-year span following MSU's 12-win campaign in 2015 (11 in 2010; 11 in 2011; school-record 13 in 2013, 11 in 2014; 12 in 2015). His five 11-win seasons are tied with Joe Paterno of Penn State and Urban Meyer of Ohio State for the second most in Big Ten history (Jim Tressel with six, although the 2010 season was officially vacated; Paterno with five at PSU as Big Ten member). Prior to Dantonio's arrival, MSU had not recorded an 11-win season in its history, and had just two 10-win seasons (1965, 1999).

During conference play, Michigan State has won 26 of its last 36 games against Big Ten opponents, dating back to the 2012 regular-season finale, including 19 wins by double-figures. In addition, Michigan State has recorded 50 Big Ten regular-season victories since 2008, the third most of any team in the conference. Since the inception of the College Football Playoff and New Year's Six in 2014, Michigan State is one of only six schools (Alabama, Clemson, Florida State, Ohio State, Oklahoma) schools to play in both the CFP (2015 vs. Alabama) and a New Year's Six game (2015 Cotton Bowl vs. Baylor).

Michigan State extended its school record by playing in a bowl game for the ninth consecutive season in 2015 (2007 Champs Sports Bowl, 2009 Capital One Bowl, 2010 Alamo Bowl, 2011 Capital One Bowl, 2012 Outback Bowl, 2012 Buffalo Wild Wings Bowl, 2014 Rose Bowl, 2015 Cotton Bowl, 2015 College Football Playoff Semifinal at Cotton Bowl). Dantonio also extended his school record for most bowl appearances (nine) by a head coach with a trip to the College Football Playoff Semifinal at the Cotton Bowl Classic in 2015 (previous record: George Perles with seven from 1983-94). Dantonio is 4-5 in bowl games at Michigan State, including a school-record four-game winning streak (2012 Outback, 2012 Buffalo Wild Wings, 2014 Rose, 2015 Cotton). Dantonio has led his teams to 11 bowl berths in 13 full seasons as a head coach (nine at MSU, two at Cincinnati).

Dantonio has coached the third-most games of any Spartan head coach in school history (Daugherty: 183; Perles: 139; Dantonio: 135). In addition, Dantonio is the third-longest tenured coach in the Big Ten (Kirk Ferentz, Iowa: 19th season; Pat Fitzgerald, Northwestern: 12th season) and eighth longest in the FBS (same school).

Since 2007, Dantonio has helped develop nine different first-team All-Americans and 11 selections overall: RB Javon Ringer (2008); LB Greg Jones (2009-10); DT Jerel Worthy (2011); RB Le'Veon Bell (2012); CB Darqueze Dennard and P Mike Sadler (2013); S Kurtis Drummond (2014); C Jack Allen (2014-15) and OT Jack Conklin (2015). In addition, Dantonio has helped produce 36 first-team All-Big Ten selections.

Twenty-eight Spartans have been chosen in the NFL Draft under Dantonio's watch, including three consecutive first-round selections from 2014-16. Dennard was a 2013 unanimous All-America selection and also won the Jim Thorpe Award, which is given annually to the nation's best defensive back. He was selected in the first round of the 2014 NFL Draft (No. 24 overall) by the Cincinnati Bengals to become the first Spartan under Dantonio to be chosen in the first round. Cornerback Trae Waynes was selected in the first round by the Minnesota Vikings at No. 11 overall in 2015. Michigan State became just the sixth school to have cornerbacks selected in the first round of the NFL Draft in consecutive years, joining Alabama (2012-13), LSU (2011-12), Miami-Florida (2005-06), Ohio State (1999-2001) and Notre Dame (1993-94). In 2016, offensive tackle Jack Conklin became the highest Spartan drafted under Dantonio as he was chosen No. 8 overall by the Tennessee Titans, and went on earn AP All-Pro honors as a rookie. The Spartans had six players drafted in 2012, the most in the Dantonio era, and five in 2016.

From his first day on the job, Dantonio has pledged to support student-athletes as they pursue excellence, both in the classroom and on the playing field. In his first 10 seasons, a total of 189 players have earned their undergraduate degrees. In addition, 136 Spartans have earned Academic All-Big Ten honors, including seven Academic All-America selections (Blair White, 2009 second team; Sadler, 2014 first team, 2013 first team, 2012 second team, 2011 second team; Max Bullough. 2013 first team, 2012 second team). MSU set a program record with 22 Academic All-Big Ten honorees in 2016. In the past six years, Michigan State has placed three student-athletes in the National Football Foundation Scholar-Athlete Class (Kirk Cousins in 2011; Bullough in 2013; Sadler in 2014). Sadler became MSU's first four-time Academic All-American and was a finalist for the 2014 William V. Campbell Trophy (nation's top scholar-athlete).

For his work in the community, Dantonio received the 2016 Gene Stallings Award, which is given annually to college football head coaches who are also humanitarians and strive to promote healthy, vibrant communities through charitable and community service efforts. In addition to Dantonio's numerous accomplishments as head football coach at Michigan State, he has been an active member of the Mid-Michigan community. Dantonio and his wife, Becky, have hosted a women's football clinic nearly every year of his tenure, with proceeds going to local charities. The most recent clinic in April 2016 benefited the Boys and Girls Club of Lansing. Dantonio was named honorary chairman of the Children's Miracle Network at the Sparrow Children Center's in Lansing in 2009 and has played an integral role in helping children throughout the Mid-Michigan region get the medical care they need. Dantonio and his staff have also hosted CMN telethons that have raised hundreds of thousands of dollars. He has also played a role in getting the Spartans visiting elementary and middle schools throughout Lansing as part of the city's "Lansing Promise" campaign.

### HEAD COACH MARK DANTONIO



Dantonio was also named a 2015 finalist for the Bobby Dodd Coach of the Year Award, which annually honors the coach of a team with a successful season on the field and equally as important, stresses the importance of academic excellence and desire to give back to the community.

Under Dantonio, Spartan teams have produced some of the longest winning streaks in school history. MSU's 13-game Big Ten winning streak from 2012-14 was its second-longest conference run, while MSU's 12-game winning streak that began on Nov. 15, 2014, and ended on Nov. 7, 2015, was tied for the third longest in school history. Dantonio also had an 11-game winning streak during the 2013-14 seasons. In addition, Michigan State has produced a 55-18 record (.753) in home games since 2007, including four undefeated home seasons (2010, 2011, 2013, 2015).

The Spartans have consistently produced victories against highly ranked teams under Dantonio. MSU has defeated 17 AP Top-25 teams in his tenure, including seven in the Top 10. The Spartans have twice stopped the two longest winning streaks in Ohio State history (snapped school-record 24-game winning streak over the No. 2 Buckeyes in the 2013 Big Ten Championship Game; snapped 23-game winning streak over the defending National Champion and second-ranked Buckeyes on Nov. 21, 2015, in Ohio Stadium). MSU also has AP Top 10 wins over No. 4 Iowa (2015 season), No. 4 Baylor (2014), No. 4 Wisconsin (2011), No. 5 Stanford (2013) and No. 7 Oregon (2015) under Dantonio. The Spartans have also defeated Michigan seven times in the last nine years, including a last-second victory

against the No. 12 Wolverines on Oct. 17, 2015, in Michigan Stadium.

Known as one of the top defensive minds in the country, Dantonio and his staff have assembled one of the most consistently productive defenses in the FBS, year in and year out. The Spartans were the only team to rank in the NCAA FBS Top 10 in total defense from 2011-14 (No. 6 in 2011, No. 4 in 2012, No. 2 in 2013, No. 8 in 2014). A key reason for MSU's success has been creating turnovers, as the Spartans led the Big Ten for three consecutive years from 2013-15 in turnover margin, figures which also ranked in the FBS Top 10 (No. 10 in 2013 at +0.93; No. 2 in 2014 at +1.46; No. 4 in 2015 at +1.0).

Stopping the run has been the main theme for MSU, and it led to ranking No. 1 in the NCAA FBS in rushing defense in 2014 (88.5 ypg.). Since the Big Ten began awarding stat champions in all games in 1985, Michigan State (2011-14) became only the second team in conference history to lead the league in rushing defense four years in a row (Michigan, 1990-93). MSU's 88.5 rushing yards allowed in 2014 was the eighth-lowest total in school history. The Spartans have ranked in the Top 25 in rushing defense six times in the last eight seasons, including a run of five straight years in the top 11 (2011-15).

### THE DANTONIO FILE

PERSONAL DATA: Born Mark Dantonio in El Paso, Texas, on March 9, 1956. Family: wife Becky and two daughters, Kristen and Lauren.

PREVIOUS COACHING EXPERIENCE: College - Graduate assistant at Ohio U. (1980); graduate assistant at Purdue (1981); defensive coordinator at Butler (Kan.) Junior College (1982); graduate assistant at Ohio State (1983-84); defensive secondary coach at Akron (1985); defensive secondary coach and defensive coordinator at Youngstown State (1986-90); defensive secondary coach at Kansas (1991-94); defensive secondary coach (1995-2000) and associate head coach (2000) at Michigan State; defensive coordinator at Ohio State (2001-03); head coach at Cincinnati (2004-06).

COACHING RECORD: 110-60 (.647) in his 14th season as a college head coach; 18-17 (.514) in three seasons at Cincinnati (2004-06); 92-43 (.681) in his 11th season at Michigan State (2007-); 53-28 (.654) in Big Ten games.

EDUCATION: Bachelor's degree in education from South Carolina in 1979; master's degree in education from Ohio U. in 1980.

PLAYING EXPERIENCE: College - Three-year letterman as a defensive back at South Carolina (1976-78).

POSTSEASON EXPERIENCE: Coach - 1987 NCAA I-AA playoffs, 1989 NCAA I-AA playoffs, 1990 NCAA I-AA playoffs, 1983 Fiesta Bowl, 1984 Rose Bowl, 1992 Aloha Bowl, 1995 Independence Bowl, 1996 Sun Bowl, 1997 Aloha Bowl, 2000 Florida Citrus Bowl, 2002 Outback Bowl, 2003 Fiesta Bowl, 2004 Fiesta Bowl, 2004 Fort Worth Bowl, 2007 Champs Sports Bowl, 2009 Capital One Bowl, 2010 Alamo Bowl, 2011 Capital One Bowl, 2012 Outback Bowl, 2012 Buffalo Wild Wings Bowl, 2014 Rose Bowl, 2015 Cotton Bowl, 2015 College Football Playoff (Cotton Bowl).

### Dantonio's Career Record - Head Coach

		Over	all		Con	ferenc	ce .			
Year	School	W	L	Pct.	W	W L Pct. Finish B		Bowl	Rk.	
<u>2004</u>	Cincinnati	7	5	.583	5	3	.625	T-2nd (C-USA)	Fort Worth Bowl Champs	-
2005	Cincinnati	4	7	.364	2	5	.286	T-6th (Big East)	-	-
2006	Cincinnati	7	5	.583	4	3	.571	T-7th (Big East)	International Bowl*	-
2007	Michigan State	7	6	.538	3	5	.375	T-7th (B1G)	Champs Sports Bowl	-
2008	Michigan State	9	4	.692	6	2	.750	3rd (B1G)	Capital One Bowl	24/24
2009	Michigan State	6	7	.462	4	4	4 .500 T-6th (B1G) Alamo Bowl		Alamo Bowl	-
<u>2010</u>	Michigan State	11	2	.846	7	1	.875	T-1st (B1G)	Capital One Bowl	14/14
<u>2011</u>	Michigan State	11	3	.786	7	1	.875	1st (B1G Legends)	Outback Bowl Champs	11/10
2012	Michigan State	7	6	.538	3	5	.375	4th (B1G Legends)	Buffalo Wild Wings Champs	-
2013	Michigan State	13	1	.929	8	0	1.000	1st (B1G Legends)	Rose Bowl Champs	3/3
2014	Michigan State	11	2	.846	7	1	.875	2nd (B1G East)	Cotton Bowl Champs	5/5
2015	Michigan State	12	2	.857	7	1	.875	1st (B1G East)	CFP (Cotton Bowl)	6/6
2016	Michigan State	3	9	.250	1	8	.111	6th (B1G East) -		-
2017	Michigan State	2	1	.667	0	0	.000			-
Totals	-	110	60	.647	64	39	.621		11 bowl games (5-5)*	
* Did no	ot coach Cincinnati ii	n bowl ga	ame							

### ALL-TIME WINNINGEST COACHES: MSU HISTORY

OVERA	
Rk.	Coach (Years)Wins
1.	Duffy Daugherty (1954-72) 109
2.	Mark Dantonio (2007-)
3.	Charles Bachman (1933-46)
4.	George Perles (1983-94)
5.	Chester Brewer (1903-10, '17, '19) 58
Rk.	Coach (Years) Win Pct.
1.	John Macklin (1911-15)
2.	Clarence "Biggie" Munn (1947-53)846 (54-9-20
3.	Jim Crowley (1929-32)712 (22-8-3)
4.	Chester Brewer (1903-10, '17, '19)699 (58-23-7)
5.	Mark Dantonio (2007-)681 (92-43)
BIG TEN	N GAMES
Rk.	Coach (Years)Wins
1.	Duffy Daugherty (1954-72)
2.	George Perles (1983-94)
	Mark Dantonio (2007-) 53
Rk.	Coach (Years) [Min. 10 games] Win Pct.
1.	Mark Dantonio (2007-)654 (53-28)
2.	Denny Stolz (1973-75)604 (14-9-1)
3.	Nick Saban (1995-99)603 (23-15-1)
BOWLA	APPEARANCES
Rk.	Coach (Years)Bowls
1.	Mark Dantonio (2007-) 9
2.	George Perles (1983-94)7
BOWL	
Rk.	Coach (Years)Bowl Wins
1.	Mark Dantonio (2007-) 4
2.	George Perles (1983-94)
AP TOP	-25 FINISHES
AP TOP Rk.	-25 FINISHES Coach (Years)Wins
	-25 FINISHES
Rk.	-25 FINISHES Coach (Years)Wins Duffy Daugherty (1954-72)7 Mark Dantonio (2007-)6
<b>Rk.</b> 1.	-25 FINISHES Coach (Years)Wins Duffy Daugherty (1954-72)7
Rk. 1. 2.	-25 FINISHES         Wins           Coach (Years)
Rk. 1. 2.	-25 FINISHES           Coach (Years)Wins           Duffy Daugherty (1954-72)
Rk. 1. 2. WINS O Rk.	-25 FINISHES           Coach (Years)Wins           Duffy Daugherty (1954-72)
Rk. 1. 2. WINS O Rk. 1.	-25 FINISHES           Coach (Years)Wins           Duffy Daugherty (1954-72)
Rk. 1. 2. WINS O Rk. 1. 2.	-25 FINISHES         Wins           Coach (Years)         7           Mark Dantonio (2007-)         6           Clarence "Biggie" Munn (1947-53)         6           VER AP TOP-25 TEAMS         Coach (Years)           Coach (Years)         25           Mirk Dantonio (2007-)         25           Mark Dantonio (2007-)         17
Rk. 1. 2. WINS O Rk. 1.	-25 FINISHES           Coach (Years)Wins           Duffy Daugherty (1954-72)
Rk. 1. 2. WINS O Rk. 1. 2. 3. WINS O	-25 FINISHES         Coach (Years)
Rk. 1. 2. WINS O Rk. 1. 2. 3. WINS O Rk.	-25 FINISHES         Wins           Coach (Years)         Wins           Duffy Daugherty (1954-72)         7           Mark Dantonio (2007-)         6           Clarence "Biggie" Munn (1947-53)         6           VER AP TOP-25 TEAMS         6           Coach (Years)         25           Mark Dantonio (2007-)         17           George Perles (1983-94)         14           VER AP TOP-10 TEAMS         Coach (Years)
Rk. 1. 2. WINS O Rk. 1. 2. 3. WINS O Rk. 1. 1. 2. 3. 2. 3. 3. 3. 3. 4. 5. 5. 5. 5. 5. 5. 5. 5. 5. 5	Z-25 FINISHES         Wins           Coach (Years)         Wins           Duffy Daugherty (1954-72)         7           Mark Dantonio (2007-)         6           Clarence "Biggie" Munn (1947-53)         6           VER AP TOP-25 TEAMS         Wins           Duffy Daugherty (1954-72)         25           Mark Dantonio (2007-)         17           George Perles (1983-94)         14           VER AP TOP-10 TEAMS         Coach (Years)           Duffy Daugherty (1954-72)         17
Rk. 1. 2. WINS O Rk. 1. 2. 3. WINS O Rk. 1. 2. 3.	Ver AP TOP-25 TEAMS           Vorge Perles (1954-72)           Wins           Wins (2007-)           Garance "Biggie" Munn (1947-53)           Goach (Years)           Wins (Years)           Uffy Daugherty (1954-72)           Yer AP TOP-10 TEAMS           Coach (Years)           Uffy Daugherty (1954-72)           14           VER AP TOP-10 TEAMS           Coach (Years)           Uffy Daugherty (1954-72)           17           Mark Dantonio (2007-)           7
Rk. 1. 2. WINS O Rk. 1. 2. 3. WINS O Rk. 1. 1. 2. 3. 2. 3. 3. 3. 3. 4. 5. 5. 5. 5. 5. 5. 5. 5. 5. 5	Z-25 FINISHES         Wins           Coach (Years)         Wins           Duffy Daugherty (1954-72)         7           Mark Dantonio (2007-)         6           Clarence "Biggie" Munn (1947-53)         6           VER AP TOP-25 TEAMS         Wins           Duffy Daugherty (1954-72)         25           Mark Dantonio (2007-)         17           George Perles (1983-94)         14           VER AP TOP-10 TEAMS         Coach (Years)           Duffy Daugherty (1954-72)         17
Rk. 1. 2. WINS O Rk. 1. 2. 3. WINS O Rk. 1. 2. 3.	Z-25 FINISHES         Wins           Coach (Years)
Rk. 1. 2. WINS O Rk. 1. 2. 3. WINS O Rk. 1. 2. 3. WINS O Rk. 1. 2. 3.	-25 FINISHES           Coach (Years)         Wins           Duffy Daugherty (1954-72)         7           Mark Dantonio (2007-)         6           Clarence "Biggie" Munn (1947-53)         6           VER AP TOP-25 TEAMS         Coach (Years)           Coaten (Years)         Wins           Duffy Daugherty (1954-72)         25           Mark Dantonio (2007-)         17           George Perles (1983-94)         14           VER AP TOP-10 TEAMS         Coach (Years)           Duffy Daugherty (1954-72)         17           Mark Dantonio (2007-)         7           Clarence "Biggie" Munn (1947-53)         5           SAMES         Coach (Years)         Wins
Rk. 1. 2. WINS O Rk. 1. 2. 3. WINS O Rk. 1. 2. 3. HOME C	-25 FINISHES         Coach (Years)       Wins         Duffy Daugherty (1954-72)       7         Mark Dantonio (2007-)       6         Clarence "Biggie" Munn (1947-53)       6         VER AP TOP-25 TEAMS       Wins         Coach (Years)       Wins         Duffy Daugherty (1954-72)       25         Mark Dantonio (2007-)       17         George Perles (1983-94)       14         VER AP TOP-10 TEAMS       Coach (Years)         Coath (Years)       17         Mark Dantonio (2007-)       7         Clarence "Biggie" Munn (1947-53)       5         SAMES       Coach (Years)       Wins         Duffy Daugherty (1954-72)       68
Rk. 1. 2. WINS O Rk. 1. 2. 3. WINS O Rk. 1. 2. 3. HOME C Rk.	-25 FINISHES           Coach (Years)         Wins           Duffy Daugherty (1954-72)         7           Mark Dantonio (2007-)         6           Clarence "Biggie" Munn (1947-53)         6           VER AP TOP-25 TEAMS         Wins           Duffy Daugherty (1954-72)         25           Mark Dantonio (2007-)         17           George Perles (1983-94)         14           VER AP TOP-10 TEAMS         Wins           Duffy Daugherty (1954-72)         17           Mark Dantonio (2007-)         7           Clarence "Biggie" Munn (1947-53)         5           GAMES         Coach (Years)           Duffy Daugherty (1954-72)         68           Mark Dantonio (2007-)         68           Mark Dantonio (2007-)         68           Mark Dantonio (2007-)         68
Rk. 1. 2. WINS O Rk. 1. 2. 3. WINS O Rk. 1. 4. 4. 4. 4. 4. 4. 4. 4. 4. 4	-25 FINISHES         Coach (Years)       Wins         Duffy Daugherty (1954-72)       7         Mark Dantonio (2007-)       6         Clarence "Biggie" Munn (1947-53)       6         VER AP TOP-25 TEAMS       Wins         Coach (Years)       Wins         Duffy Daugherty (1954-72)       25         Mark Dantonio (2007-)       17         George Perles (1983-94)       14         VER AP TOP-10 TEAMS       Coach (Years)         Coath (Years)       17         Mark Dantonio (2007-)       7         Clarence "Biggie" Munn (1947-53)       5         SAMES       Coach (Years)       Wins         Duffy Daugherty (1954-72)       68
Rk. 1. 2. WINS O Rk. 1. 2. 3. WINS O Rk. 1. 2. 3. HOME C Rk. 1. 2. 3. HOME C Rk. 1. 2. 3. HOME C	-25 FINISHES         Coach (Years)       Wins         Duffy Daugherty (1954-72)       7         Mark Dantonio (2007-)       6         Clarence "Biggie" Munn (1947-53)       6         VER AP TOP-25 TEAMS       Wins         Duffy Daugherty (1954-72)       25         Mark Dantonio (2007-)       17         George Perles (1983-94)       14         VER AP TOP-10 TEAMS       Wins         Coach (Years)       Wins         Duffy Daugherty (1954-72)       17         Mark Dantonio (2007-)       7         Clarence "Biggie" Munn (1947-53)       5         SAMES       Sames         Coach (Years)       Wins         Duffy Daugherty (1954-72)       68         Mark Dantonio (2007-)       55         Charles Bachman (1933-46)       46
Rk. 1. 2. WINS O Rk. 1. 2. 3. WINS O Rk. 1. 2. 3. HOME C Rk. 1. 2. 3. HOME C Rk. 1. 2. 3. HOME C Rk. 1. 2. 3. K. K. 1. 2. 3. K. K. 1. 2. 3. K. K. 1. 3. K. K. 1. 2. 3. K. K. 1. 3. K. K. 1. 3. K. K. 1. 3. K. K. 1. 3. K. K. 1. 3. K. K. 1. 3. K. K. 1. 3. K. K. 1. 2. 3. K. K. 1. 2. 3. K. K. K. 1. 2. 3. K. K. 1. 2. 3. K. K. 1. 2. 3. K. 1. 2. 3. K. 1. 2. 3. K. 1. 2. 3. K. 1. 2. 3. K. Rk. 1. 2. 3. K. 1. 2. 3. K. 1. 2. 3. K. 1. 2. 3. K. Rk. 1. 2. 3. K. Rk. 1. 2. 3. K. Rk. 1. 2. 3. K. Rk. 1. 2. 3. K. Rk. 1. 2. 3. K. Rk.	-25 FINISHES         Coach (Years)       Wins         Duffy Daugherty (1954-72)       7         Mark Dantonio (2007-)       6         Clarence "Biggie" Munn (1947-53)       6         VER AP TOP-25 TEAMS       Wins         Duffy Daugherty (1954-72)       25         Mark Dantonio (2007-)       17         George Perles (1983-94)       14         VER AP TOP-10 TEAMS       Wins         Duffy Daugherty (1954-72)       17         Mark Dantonio (2007-)       7         Clarence "Biggie" Munn (1947-53)       5         SAMES       Wins         Duffy Daugherty (1954-72)       68         Mark Dantonio (2007-)       55         Charles Bachman (1933-46)       68         Coach (Years)       46         Coach (Years)       75
Rk. 1. 2. WINS O Rk. 1. 2. 3. WINS O Rk. 1. 2. 3. HOME C Rk. 1. 2. 3. HOME C Rk. 1. 2. 3. Rk. 1. 2. 3. Rk. 1. 2. 3. Rk. 1. 2. 3. Rk. 1. 2. 3. Rk. 1. 2. 3. Rk. 1. 2. 3. Rk.	-25 FINISHES         Coach (Years)       Wins         Duffy Daugherty (1954-72)       7         Mark Dantonio (2007-)       6         Clarence "Biggie" Munn (1947-53)       6         VER AP TOP-25 TEAMS       Wins         Coach (Years)       Wins         Duffy Daugherty (1954-72)       25         Mark Dantonio (2007-)       17         George Perles (1983-94)       14         VER AP TOP-10 TEAMS       Coach (Years)         Coath (Years)       Wins         Duffy Daugherty (1954-72)       17         Mark Dantonio (2007-)       7         Clarence "Biggie" Munn (1947-53)       5         SAMES       Coach (Years)         Coath (Years)       Wins         Duffy Daugherty (1954-72)       68         Mark Dantonio (2007-)       7         Clarence "Biggie" Munn (1947-53)       55         Charles Bachman (1933-46)       46         Coach (Years)       Pct.         Clarence "Biggie" Munn (1947-53)       892 (33-4)
Rk. 1. 2. WINS O Rk. 1. 2. 3. WINS O Rk. 1. 2. 3. HOME C Rk. 1. 2. 3. HOME C Rk. 1. 2. 3.	-25 FINISHES         Coach (Years)       Wins         Duffy Daugherty (1954-72)       7         Mark Dantonio (2007-)       6         Clarence "Biggie" Munn (1947-53)       6         VER AP TOP-25 TEAMS       Wins         Coach (Years)       Wins         Duffy Daugherty (1954-72)       25         Mark Dantonio (2007-)       17         George Perles (1983-94)       14         VER AP TOP-10 TEAMS       Coach (Years)         Coath (Years)       Wins         Duffy Daugherty (1954-72)       17         Mark Dantonio (2007-)       7         Clarence "Biggie" Munn (1947-53)       5         SAMES       Coach (Years)         Coath (Years)       Wins         Duffy Daugherty (1954-72)       68         Mark Dantonio (2007-)       7         Clarence "Biggie" Munn (1947-53)       55         Charles Bachman (1933-46)       46         Coach (Years)       Pct.         Clarence "Biggie" Munn (1947-53)       892 (33-4)         Jim Crowley (1929-32)       886 (19-2-1)
Rk. 1. 2. WINS O Rk. 1. 2. 3. WINS O Rk. 1. 2. 3. HOME C Rk. 1. 2. 3. HOME C Rk. 1. 2. 3. HOME C Rk. 1. 2. 3. HOME C Rk. 3. HOME C Rk. 3. Rk. A. A. Rk. 3. Rk. 3. Rk. A. Rk. A. Rk. A. Rk. A. Rk. A. Rk. A. Rk. A. Rk. A. Rk. A. Rk. Rk. A. Rk. Rk. A. Rk. Rk. Rk. Rk. Rk. Rk. Rk. Rk	-25 FINISHES         Wins           Coach (Years)
Rk. 1. 2. WINS O Rk. 1. 2. 3. WINS O Rk. 1. 2. 3. HOME C Rk. 1. 2. 3. HOME C 1. 2. 3. HOME C 1. 2. 3. HOME C 1. 2. 3. HOME C 1. 2. 3. HOME C 1. 2. 3. HOME C 1. 2. 3. HOME C 1. 2. 3. H. 1. 2. 3. H.	Zo FINISHES           Coach (Years)         Wins           Duffy Daugherty (1954-72)         7           Mark Dantonio (2007-)         6           Clarence "Biggie" Munn (1947-53)         6           VER AP TOP-25 TEAMS         Wins           Coach (Years)         Wins           Duffy Daugherty (1954-72)         25           Mark Dantonio (2007-)         17           George Perles (1983-94)         14           VER AP TOP-10 TEAMS         Wins           Coach (Years)         Wins           Duffy Daugherty (1954-72)         17           Mark Dantonio (2007-)         7           Clarence "Biggie" Munn (1947-53)         5           SAMES         Coach (Years)         Wins           Duffy Daugherty (1954-72)         68           Mark Dantonio (2007-)         7           Clarence "Biggie" Munn (1947-53)         55           Charles Bachman (1933-46)         46           Coach (Years)         Pct.           Clarence "Biggie" Munn (1947-53)         892 (33-4)           Jim Crowley (1929-32)         886 (19-2-1)           John Macklin (1911-15)         857 (18-3)           Chester Brewer (1903-10, '17, '19)         845 (45-7-3)
Rk. 1. 2. WINS O Rk. 1. 2. 3. WINS O Rk. 1. 2. 3. HOME C Rk. 1. 2. 3. HOME C 1. 2. 3. HOME C 1. 2. 3. HOME C 1. 3. HOME C 1. 1. 1. 1. 1. 1. 1. 1. 1. 1.	-25 FiNISHES         Coach (Years)       Wins         Duffy Daugherty (1954-72)       7         Mark Dantonio (2007-)       6         Clarence "Biggie" Munn (1947-53)       6         VER AP TOP-25 TEAMS       Coach (Years)         Coach (Years)       Wins         Duffy Daugherty (1954-72)       25         Mark Dantonio (2007-)       17         George Perles (1983-94)       14         VER AP TOP-10 TEAMS       Wins         Duffy Daugherty (1954-72)       17         Mark Dantonio (2007-)       7         Clarence "Biggie" Munn (1947-53)       5         SAMES       Wins         Coach (Years)       Wins         Duffy Daugherty (1954-72)       68         Mark Dantonio (2007-)       7         Clarence "Biggie" Munn (1947-53)       5         SAMES       Wins         Coach (Years)       Pct.         Clarence "Biggie" Munn (1947-53)       892 (33-4)         Jim Crowley (1929-32)       886 (19-2-1)         John Macklin (1911-15)       857 (18-3)         Charles Bachman (1933-46)       790 (45-10-6)
Rk. 1. 2. WINS O Rk. 1. 2. 3. WINS O Rk. 1. 2. 3. HOME C Rk. 1. 2. 3. HOME C 1. 2. 3. HOME C 1. 2. 3. HOME C 1. 2. 3. HOME C 1. 2. 3. HOME C 1. 2. 3. HOME C 1. 2. 3. HOME C 1. 2. 3. H. 1. 2. 3. H.	Zo FINISHES           Coach (Years)         Wins           Duffy Daugherty (1954-72)         7           Mark Dantonio (2007-)         6           Clarence "Biggie" Munn (1947-53)         6           VER AP TOP-25 TEAMS         Wins           Coach (Years)         Wins           Duffy Daugherty (1954-72)         25           Mark Dantonio (2007-)         17           George Perles (1983-94)         14           VER AP TOP-10 TEAMS         Wins           Coach (Years)         Wins           Duffy Daugherty (1954-72)         17           Mark Dantonio (2007-)         7           Clarence "Biggie" Munn (1947-53)         5           SAMES         Coach (Years)         Wins           Duffy Daugherty (1954-72)         68           Mark Dantonio (2007-)         7           Clarence "Biggie" Munn (1947-53)         55           Charles Bachman (1933-46)         46           Coach (Years)         Pct.           Clarence "Biggie" Munn (1947-53)         892 (33-4)           Jim Crowley (1929-32)         886 (19-2-1)           John Macklin (1911-15)         857 (18-3)           Chester Brewer (1903-10, '17, '19)         845 (45-7-3)

### MOST 11-WIN SEASONS

Coach (School)	Years
Jim Tressel, Ohio State (6)	2002, '03, '06, '07, '09, '10*
Joe Paterno, Penn State (5)	1994, '96, 2005, '08, '09^
Mark Dantonio, MSU (5)	
Urban Meyer, Ohio State (5)	
, ()	

\* wins vacated in 2010; ^ as Big Ten member (15 overall)

### 2017 MICHIGAN STATE FOOTBALL | NUMERICAL ROSTER

No.	Name	Pos.	Ht.	Wt.	Elig.	CI.	Exp.	Hometown (Previous School)
2	Justin Layne	СВ	6-3	180	So.	So.	1L	Cleveland, Ohio (Benedictine)
3	LJ Scott	RB	6-1	229	Jr.	Jr.	2L	Hubbard, Ohio (Hubbard)
4	Matt Coghlin	К	5-9	188	Fr.	So.	RS	Cincinnati, Ohio (Archbishop Moeller)
4	C.J. Hayes	WR	6-1	202	Fr.	Fr.	HS	Bowling Green, Ky. (South Warren)
5	Andrew Dowell	LB	6-1	222	Jr.	Jr.	2L	North Ridgeville, Ohio (St. Edward)
5	Hunter Rison	WR	5-11	200	Fr.	Fr.	HS	Ann Arbor, Mich. (Skyline)
6	David Dowell	S	6-1	191	So.	Jr.	1L	North Ridgeville, Ohio (St. Edward)
6	Damion Terry	QB	6-4	220	Sr.	Sr5	3L	Erie, Pa. (Cathedral Prep)
7	Cody White	WR	6-3	206	Fr.	Fr.	HS	Novi, Mich. (Walled Lake Western)
8	Lashawn Paulino-Bell	DE	6-3	227	Fr.	Fr.	HS	Tamarac, Fla. (St. Thomas Aquinas)
8	Brett Scanlon	К	5-11	210	Sr.	Sr5	SQ	Dowagiac, Mich. (Western Michigan)
9	Dominique Long	S	6-2	185	Fr.	Fr.	HS	Westerville, Ohio (Westerville South)
10	Messiah deWeaver	QB	6-4	221	Fr.	So.	RS	Huber Heights, Ohio (Wayne)
10	Matt Morrissey	S	6-3	209	Jr.	Sr.	2L	Lincolnshire, III. (Adlai E. Stevenson)
11	Connor Heyward	RB	6-0	219	Fr.	Fr.	HS	Duluth, Ga. (Peachtree Ridge)
12	Rocky Lombardi	QB	6-3	216	Fr.	Fr.	HS	Clive, Iowa (Valley)
13	Mickey Macius	QB	6-2	211	Jr.	Gr.	TR	Arlington Heights, III. (Austin Peay)
13	Laress Nelson	WR	5-8	179	Fr.	Fr.	HS	Fort Lauderdale, Fla. (American Heritage)
14	Emmanuel Flowers	CB	6-1	184	Fr.	Fr.	HS	Chino Hills, Calif. (Ayala)
14	Brian Lewerke	QB	6-3	212	So.	Jr.	1L	Phoenix, Ariz. (Pinnacle)
15	Tyson Smith	CB	5-11	170	Jr.	Jr.	2L	Southfield, Mich. (Orchard Lake St. Mary's)
16	Austin Andrews	S	6-0	193	Fr.	So.	RS	Columbus, Ohio (St. Francis DeSales)
16	Brandon Sowards	WR	6-0	193	Jr.	Sr.	2L	Wyandotte, Mich. (Roosevelt)
17	Tyriq Thompson	LB	6-1	239	So.	Jr.	1L	Detroit, Mich. (Martin Luther King)
18	Felton Davis III	WR	6-4	195	Jr.	Jr.	2L	Richmond, Va. (Highland Springs)
19	Josh Butler	CB	6-0	186	So.	Jr.	1L	Mesquite, Texas (West Mesquite)
19	Nick Krumm	WR	5-10	190	So.	Jr.	SQ	Commerce Township, Mich. (Walled Lake Central)
20	Davis Lewandowski	WR	6-0	201	So.	Jr.	SQ	Okemos, Mich. (Okemos)
20	Jalen Watts-Jackson	S	5-11	184	Jr.	Sr.	2L	Detroit, Mich. (Orchard Lake St. Mary's)
21	Cam Chambers	WR	6-2	211	Fr.	So.	RS	Sicklerville, N.J. (Timber Creek Regional)
22	Josiah Scott	CB	5-10	173	Fr.	Fr.	HS	Hamilton, Ohio (Fairfield)
23	Chris Frey	LB	6-2	238	Sr.	Sr.	3L	Upper Arlington, Ohio (Upper Arlington)
24	Gerald Holmes	RB	6-1	231	Sr.	Sr5	2L	Flint, Mich. (Carman-Ainsworth)
24	Tre Person	S	5-10	165	Fr.	Fr.	HS	Atlanta, Ga. (Westlake)
25	Jake Hartbarger	P	6-4	201	Jr.	Sr.	2L	Waterville, Ohio (Anthony Wayne)
25	Darrell Stewart Jr.	WR	6-2	210	So.	Jr.	1L DC	Houston, Texas (Nimitz)
26 27	Brandon Randle	LB	6-2 5-11	231 197	Fr.	So.	RS HS	Battle Creek, Mich. (Battle Creek Central)
27	Weston Bridges Khari Willis	RB S	6-0	215	Fr. Jr.	Fr. Jr.	пз 2L	Akron, Ohio (Copley) Jackson, Mich. (Lumen Christi)
28	Madre London	RB	6-1	213	Jr.	Sr.	2L 2L	Little Rock, Ark. (St. Thomas Aquinas)
29	Shakur Brown	CB	6-0	180	Fr.	Fr.	HS	Stockbridge, Ga. (Woodland)
30	Tanner Hallock	FB	6-1	225	Fr.	Fr.	HS	Grand Rapids, Mich. (Forest Hills Central)
31	T.J. Harrell	CB	6-0	198	Jr.	Sr.	2L	Tampa, Fla. (Tampa Catholic)
32	Corey Pryor	DB	5-10	204	Fr.	So.	RS	Jackson, Mich. (Jackson)
34	Antjuan Simmons	LB	6-0	217	Fr.	50. Fr.	HS	Ann Arbor, Mich. (Pioneer)
35	Joe Bachie	LB	6-2	233	So.	So.	1L	Brook Park, Ohio (Berea-Midpark)
36	Noah Sargent	RB	6-0	185	So.	So.	TR	Fenton, Mich. (Saginaw Valley State)
37	Dante Razzano	LB	6-2	225	Fr.	So.	RS	Niles, Mich. (Edwardsburg)
38	Byron Bullough	LB	6-1	228	Jr.	Sr.	2L	Traverse City, Mich. (St. Francis)
39	Ben Line	FB	6-2	245	Sr.	Sr.	TR	Oxford, Mich. (Robert Morris)
40	Collin Lucas	FB	6-1	232	Jr.	Sr.	SQ	Avon Lake, Ohio (Avon Lake)
41	Reid Burton	FB	6-1	234	Fr.	So.	RS	East Lansing, Mich. (East Lansing)
41	Gerald Owens	DT	6-2	312	Jr.	Sr.	1L	Thorofare, N.J. (West Deptford)
42	Hussien Kadry	TE	6-3	230	Sr.	Sr5	SQ	Dearborn, Mich. (Fordson)

EXP. KEY – HS: High School; RS: Redshirted; JC: Junior College; TR: Transfer; SQ: Squad Member; L: Letters Earned.

### 2017 MICHIGAN STATE FOOTBALL | NUMERICAL ROSTER

No.	Name	Pos.	Ht.	Wt.	Elig.	CI.	Exp.	Hometown (Previous School)
42	Brent Mossburg	LB	6-2	204	Fr.	Fr.	HS	Carleton, Mich. (Airport)
43	Jack Mandryk	S	6-0	184	Fr.	Fr.	HS	Hudsonville, Mich. (Hudsonville)
44	Grayson Miller	S	6-3	208	Jr.	Jr.	2L	Georgetown, Ky. (Scott)
44	Max Rosenthal	FB	6-2	235	Fr.	Fr.	HS	Winnetka, III, (New Trier Township Winnetka)
45	Joe Palange	FB	6-1	250	Sr.	Gr.	TR	Cleveland, Ohio (Utah State)
45	Darien Tipps-Clemons	LB	5-11	219	Fr.	Fr.	HS	Piqua, Ohio (Piqua)
47	Ryan Armour	SN	6-0	219	So.	Jr.	SQ	Traverse City, Mich. (St. Francis)
47	Noah Harvey	LB	6-3	209	Fr.	Fr.	HS	Hartland, Wis. (Arrowhead)
48	Kenny Willekes	DE	6-4	244	So.	Jr.	SQ	Rockford, Mich. (NorthPointe Christian)
49	Shane Jones	LB	6-1	236	Sr.	Sr5	3L	Cincinnati, Ohio (Archbishop Moeller)
50	Sean Harrington	LB	6-4	227	Sr.	Sr5	2L	Commerce Township, Mich. (Orchard Lake St. Mary's)
51	Kyonta Stallworth	DT	6-3	289	So.	Jr.	SQ	Detroit, Mich. (Martin Luther King)
52	Dillon Alexander	DE	6-4	247	Jr.	Sr.	1L	Forsyth, Ga. (Lambert)
54	Mitchell Sokol	LB	6-3	219	Fr.	Fr.	HS	Rochester, Mich. (Orchard Lake St. Mary's)
55	Jordan Reid	OT	6-4	271	Fr.	Fr.	HS	Mount Clemens, Mich. (Cass Tech)
56	Matt Carrick	OG	6-4	319	Fr.	Fr.	HS	Minerva, Ohio (Perry)
57	Collin Caflisch	SN	6-4	275	So.	Jr.	1L	Canton, Mich. (Canton)
58	Devyn Salmon	DT	6-2	327	Sr.	Sr5	1L	Plant City, Fla. (Plant City)
59	David Beedle	OG	6-5	329	Jr.	Sr.	2L	Clarkston, Mich. (Clarkston)
60	Casey Schreiner	OG	6-4	323	Jr.	Sr.	SQ	Bethel Park, Pa. (Bethel Park)
61	Cole Chewins	OT	6-8	284	So.	Jr.	1L	Clarkston, Mich. (Clarkston)
62	Luke Campbell	OT	6-5	293	Fr.	So.	RS	Lewis Center, Ohio (Olentangy)
63	Noah Listermann	OT	6-8	312	So.	Jr.	SQ	Cincinnati, Ohio (Winton Woods)
64	Matt Allen	OL	6-3	301	Fr.	So.	RS	Hinsdale, III. (Hinsdale Central)
65	Brian Allen	OL	6-2	302	Sr.	Sr.	3L	Hinsdale, III. (Hinsdale Central)
66	Blake Bueter	ОТ	6-4	304	Fr.	Fr.	HS	Howell, Mich. (Detroit Catholic Central)
67	Bryce Wilker	C	6-5	293	So.	Jr.	SQ	Belding, Mich. (Belding Area)
68	Jeremy Schram	OL	6-4	311	Jr.	Sr.	SQ	White Lake, Mich. (Orchard Lake St. Mary's)
69 70	Tommy Liesveld	OL OG	6-6	270	So.	So.	TR	Bloomfield Hills, Mich. (Saginaw Valley State)
70 71	Tyler Higby Chase Gianacakos	OG	6-5 6-6	293 296	So. Jr.	Jr. Sr.	1L 1L	Houston, Texas (The Kinkaid School) St. Charles, III. (St. Charles North)
72	Mike Panasiuk	DT	6-4	294	So.	So.	1L	Roselle, III. (Lake Park West)
73	Dennis Finley	OT	6-7	307	Sr.	Sr5	3L	Detroit, Mich. (Cass Tech)
74	Jack Henrichs	OL	6-6	262	Fr.	Fr.	HS	Thiensville, Wis. (Homestead)
75	Kevin Jarvis	ÖĞ	6-4	312	Fr.	Fr.	HS	Chicago, III. (Maine South)
76	AJ Arcuri	OT	6-7	274	Fr.	So.	RS	Powell, Ohio (Olentangy Liberty)
77	Nick Padla	ÔĹ	6-7	311	Jr.	Sr.	1L	Berrien Springs, Mich. (Berrien Springs)
79	Mustafa Khaleefah	OT	6-5	281	Fr.	Fr.	HS	Dearborn Heights, Mich. (Dearborn)
80	Matt Seybert	ΤE	6-4	242	So.	Jr.	SQ	Traverse City, Mich. (Buffalo)
81	Matt Sokol	TE	6-6	250	Jr.	Sr.	2L	Rochester, Mich. (Adams)
82	Jack Camper	ΤE	6-4	239	Fr.	Fr.	HS	Virginia Beach, Va. (IMG Academy)
83	Mufi Hill-Hunt	TE	6-5	270	Fr.	So.	RS	Sandy, Utah (Taylorsville)
84	Noah Davis	TE	6-4	248	Fr.	So.	RS	Cincinnati, Ohio (St. Xavier)
84	Brock Makaric	WR	6-3	192	Sr.	Sr5	SQ	Saginaw, Mich. (Heritage)
85	Khylin Barton	WR	6-1	204	Fr.	So.	RS	Zeeland, Mich. (Zeeland East)
86	Drew Beesley	DE	6-2	250	Fr.	So.	RS	Rochester Hills, Mich. (Warren De La Salle)
86	Trishton Jackson	WR	6-1	179	So.	So.	1L	West Bloomfield, Mich. (West Bloomfield)
87	Jahz Watts	WR	5-11	173	Fr.	Fr.	HS	Belleville, Mich. (Belleville)
88	Andre Welch	WR	5-9	175	Fr.	Fr.	HS	East Kentwood, Mich. (East Kentwood)
89	Matt Dotson	TE	6-5	234	Fr.	Fr.	HS	Kenwood, Ohio (Archbishop Moeller)
91	Robert Bowers	DE	6-5	249	Jr.	Sr.	1L	Columbus, Ohio (Walnut Ridge)
92	DeAri Todd	DL	6-2	253	Fr.	Fr.	HS	Lorain, Ohio (Clearview)
93	Naquan Jones	DT K/D	6-4	328	Fr.	So.	RS	Evanston, III. (Evanston Township)
93	Jack McKenna	K/P	6-0	179	Fr.	Fr.	HS	Commerce Township, Mich. (Walled Lake Northern)
96	Jacub Panasiuk	DE	6-3	266	Fr.	Fr.	HS	Roselle, III. (Lake Park West)
97 07	Justice Alexander	DE	6-5	245	So.	Jr.	SQ	Macedonia, Ohio (Nordonia)
97	Tyler Hunt	K	6-2	195	Fr.	Fr.	HS	Gobles, Mich. (Gobles)
98	Demetrius Cooper	DE	6-6	249	Sr.	Sr5	3L	Chicago, III. (Percy L. Julian)
98 99	Cole Hahn Raeguan Williams	K DT	5-10 6-4	186 300	Fr.	Fr.	HS 11	West Des Moines, Iowa (Valley) Chicago, III. (DePaul College Prep)
99	Raequan Williams	וט	6-4	300	So.	Jr.	1L	onicayo, iii. (Deraul college riep)

EXP. KEY – HS: High School; RS: Redshirted; JC: Junior College; TR: Transfer; SQ: Squad Member; L: Letters Earned.

### 2017 MICHIGAN STATE FOOTBALL | ALPHABETICAL ROSTER

No.	Name	Pos.	Ht.	Wt.	Elig.	CI.	Exp.	Hometown (Previous School)
52	Dillon Alexander	DE	6-4	247	Jr.	Sr.	1L	Forsyth, Ga. (Lambert)
97	Justice Alexander	DE	6-5	245	So.	Jr.	SQ	Macedonia, Ohio (Nordonia)
65	Brian Allen	OL	6-2	302	Sr.	Sr.	3L	Hinsdale, III. (Hinsdale Central)
64	Matt Allen	OL	6-3	301	Fr.	So.	RS	Hinsdale, III. (Hinsdale Central)
16	Austin Andrews	S	6-0	193	Fr.	So.	RS	Columbus, Ohio (St. Francis DeSales)
76	AJ Arcuri	ОТ	6-7	274	Fr.	So.	RS	Powell, Ohio (Olentangy Liberty)
47	Ryan Armour	SN	6-0	219	So.	Jr.	SQ	Traverse City, Mich. (St. Francis)
35	Joe Bachie	LB	6-2	233	So.	So.	1L	Brook Park, Ohio (Berea-Midpark)
85	Khylin Barton	WR	6-1	204	Fr.	So.	RS	Zeeland, Mich. (Zeeland East)
59	David Beedle	OG	6-5	329	Jr.	Sr.	2L	Clarkston, Mich. (Clarkston)
86	Drew Beesley	DE	6-2	250	Fr.	So.	RS	Rochester Hills, Mich. (Warren De La Salle)
91	Robert Bowers	DE	6-5	249	Jr.	Sr.	1L	Columbus, Ohio (Walnut Ridge)
27	Weston Bridges	RB	5-11	197	Fr.	Fr.	HS	Akron, Ohio (Copley)
29	Shakur Brown	СВ	6-0	180	Fr.	Fr.	HS	Stockbridge, Ga. (Woodland)
66	Blake Bueter	ОТ	6-4	304	Fr.	Fr.	HS	Howell, Mich. (Detroit Catholic Central)
38	Byron Bullough	LB	6-1	228	Jr.	Sr.	2L	Traverse City, Mich. (St. Francis)
41	Reid Burton	FB	6-1	234	Fr.	So.	RS	East Lansing, Mich. (East Lansing)
19	Josh Butler	СВ	6-0	186	So.	Jr.	1L	Mesquite, Texas (West Mesquite)
57	Collin Caflisch	SN	6-4	275	So.	Jr.	1L	Canton, Mich. (Canton)
62	Luke Campbell	ОТ	6-5	293	Fr.	So.	RS	Lewis Center, Ohio (Olentangy)
82	Jack Camper	TE	6-4	239	Fr.	Fr.	HS	Virginia Beach, Va. (IMG Academy)
56	Matt Carrick	OG	6-4	319	Fr.	Fr.	HS	Minerva, Ohio (Perry)
21	Cam Chambers	WR	6-2	211	Fr.	So.	RS	Sicklerville, N.J. (Timber Creek Regional)
61	Cole Chewins	ОТ	6-8	284	So.	Jr.	1L	Clarkston, Mich. (Clarkston)
4	Matt Coghlin	Κ	5-9	188	Fr.	So.	RS	Cincinnati, Ohio (Archbishop Moeller)
98	Demetrius Cooper	DE	6-6	249	Sr.	Sr5	3L	Chicago, III. (Percy L. Julian)
18	Felton Davis III	WR	6-4	195	Jr.	Jr.	2L	Richmond, Va. (Highland Springs)
84	Noah Davis	TE	6-4	248	Fr.	So.	RS	Cincinnati, Ohio (St. Xavier)
10	Messiah deWeaver	QB	6-4	221	Fr.	So.	RS	Huber Heights, Ohio (Wayne)
89	Matt Dotson	TE	6-5	234	Fr.	Fr.	HS	Kenwood, Ohio (Archbishop Moeller)
5	Andrew Dowell	LB	6-1	222	Jr.	Jr.	2L	North Ridgeville, Ohio (St. Edward)
6	David Dowell	S	6-1	191	So.	Jr.	1L	North Ridgeville, Ohio (St. Edward)
73	Dennis Finley	ОТ	6-7	307	Sr.	Sr5	3L	Detroit, Mich. (Cass Tech)
14	Emmanuel Flowers	СВ	6-1	184	Fr.	Fr.	HS	Chino Hills, Calif. (Ayala)
23	Chris Frey	LB	6-2	238	Sr.	Sr.	3L	Upper Arlington, Ohio (Upper Arlington)
71	Chase Gianacakos	OL	6-6	296	Jr.	Sr.	1L	St. Charles, Ill. (St. Charles North)
98	Cole Hahn	К	5-10	186	Fr.	Fr.	HS	West Des Moines, Iowa (Valley)
30	Tanner Hallock	FB	6-1	225	Fr.	Fr.	HS	Grand Rapids, Mich. (Forest Hills Central)
31	T.J. Harrell	СВ	6-0	198	Jr.	Sr.	2L	Tampa, Fla. (Tampa Catholic)
50	Sean Harrington	LB	6-4	227	Sr.	Sr5	2L	Commerce Township, Mich. (Orchard Lake St. Mary's)
25	Jake Hartbarger	Р	6-4	201	Jr.	Sr.	2L	Waterville, Ohio (Anthony Wayne)
47	Noah Harvey	LB	6-3	209	Fr.	Fr.	HS	Hartland, Wis. (Arrowhead)
4	C.J. Hayes	WR	6-1	202	Fr.	Fr.	HS	Bowling Green, Ky. (South Warren)
74	Jack Henrichs	OL	6-6	262	Fr.	Fr.	HS	Thiensville, Wis. (Homestead)
11	Connor Heyward	RB	6-0	219	Fr.	Fr.	HS	Duluth, Ga. (Peachtree Ridge)
70	Tyler Higby	OG	6-5	293	So.	Jr.	1L	Houston, Texas (The Kinkaid School)
83	Mufi Hill-Hunt	TE	6-5	270	Fr.	So.	RS	Sandy, Utah (Taylorsville)
24	Gerald Holmes	RB	6-1	231	Sr.	Sr5	2L	Flint, Mich. (Carman-Ainsworth)
97	Tyler Hunt	К	6-2	195	Fr.	Fr.	HS	Gobles, Mich. (Gobles)
86	Trishton Jackson	WR	6-1	179	So.	So.	1L	West Bloomfield, Mich. (West Bloomfield)
75	Kevin Jarvis	OG	6-4	312	Fr.	Fr.	HS	Chicago, III. (Maine South)
93	Naquan Jones	DT	6-4	328	Fr.	So.	RS	Evanston, III. (Evanston Township)
49	Shane Jones	LB	6-1	236	Sr.	Sr5	3L	Cincinnati, Ohio (Archbishop Moeller)
42	Hussien Kadry	TE	6-3	230	Sr.	Sr5	SQ	Dearborn, Mich. (Fordson)
79	Mustafa Khaleefah	ОТ	6-5	281	Fr.	Fr.	HS	Dearborn Heights, Mich. (Dearborn)

EXP. KEY – HS: High School; RS: Redshirted; JC: Junior College; TR: Transfer; SQ: Squad Member; L: Letters Earned.

### 2017 MICHIGAN STATE FOOTBALL | ALPHABETICAL ROSTER

No.	Name	Pos.	Ht.	Wt.	Elig.	CI.	Exp.	Hometown (Previous School)
19	Nick Krumm	WR	5-10	190	So.	Jr.	SQ	Commerce Township, Mich. (Walled Lake Central)
2	Justin Layne	CB	6-3	180	So.	So.	1L	Cleveland, Ohio (Benedictine)
20	Davis Lewandowski	WR	6-0	201	So.	Jr.	SQ	Okemos, Mich. (Okemos)
14	Brian Lewerke	QB	6-3	212	So.	Jr.	1L	Phoenix, Ariz. (Pinnacle)
69	Tommy Liesveld	OL	6-6	270	So.	So.	TR	Bloomfield Hills, Mich. (Saginaw Valley State)
39	Ben Line	FB	6-2	245	Sr.	Sr.	TR	Oxford, Mich. (Robert Morris)
63	Noah Listermann	ОТ	6-8	312	So.	Jr.	SQ	Cincinnati, Ohio (Winton Woods)
12	Rocky Lombardi	QB	6-4	216	Fr.	Fr.	HS	Clive, Iowa (Valley)
28	Madre London	RB	6-1	218	Jr.	Sr.	2L	Little Rock, Ark. (St. Thomas Aquinas)
9	Dominique Long	S	6-2	185	Fr.	Fr.	HS	Westerville, Ohio (Westerville South)
40	Collin Lucas	FB	6-1	232	Jr.	Sr.	SQ	Avon Lake, Ohio (Avon Lake)
13	Mickey Macius	QB	6-2	211	Jr.	Gr.	TR	Arlington Heights, III. (Austin Peay)
84	Brock Makaric	WR	6-3	192	Sr.	Sr5	SQ	Saginaw, Mich. (Heritage)
43	Jack Mandryk	S	6-0	184	Fr.	Fr.	HS	Hudsonville, Mich. (Hudsonville)
93	Jack McKenna	K/P	6-0	179	Fr.	Fr.	HS	Commerce Township, Mich. (Walled Lake Northern)
44	Grayson Miller	S	6-3	208	Jr.	Jr.	2L	Georgetown, Ky. (Scott)
10	Matt Morrissey	S	6-3	209	Jr.	Sr.	2L	Lincolnshire, III. (Adlai E. Stevenson)
42	Brent Mossburg	LB	6-2	204	Fr.	Fr.	HS	Carleton, Mich. (Airport)
13	Laress Nelson	WR	5-8	179	Fr.	Fr.	HS	Fort Lauderdale, Fla. (American Heritage)
41	Gerald Owens	DT	6-2	312	Jr.	Sr.	1L	Thorofare, N.J. (West Deptford)
77	Nick Padla	OL	6-7	311	Jr.	Sr.	1L	Berrien Springs, Mich. (Berrien Springs)
45	Joe Palange	FB	6-1	250	Sr.	Gr.	TR	Cleveland, Ohio (Utah State)
96	Jacub Panasiuk	DE	6-3	266	Fr.	Fr.	HS	Roselle, III. (Lake Park West)
72	Mike Panasiuk	DT	6-4	294	So.	So.	1L	Roselle, III. (Lake Park West)
8	Lashawn Paulino-Bell	DE	6-3	227	Fr.	Fr.	HS	Tamarac, Fla. (St. Thomas Aquinas)
24	Tre Person	S	5-10	165	Fr.	Fr.	HS	Atlanta, Ga. (Westlake)
32	Corey Pryor	DB	5-10	204	Fr.	So.	RS	Jackson, Mich. (Jackson)
26	Brandon Randle	LB	6-2	231	Fr.	So.	RS	Battle Creek, Mich. (Battle Creek Central)
37	Dante Razzano	LB	6-2	225	Fr.	So.	RS	Niles, Mich. (Edwardsburg)
55	Jordan Reid	OT	6-4	271	Fr.	Fr.	HS	Mount Clemens, Mich. (Cass Tech)
5	Hunter Rison	WR	5-11	200	Fr.	Fr.	HS	Ann Arbor, Mich. (Skyline)
44	Max Rosenthal	FB	6-2	235	Fr.	Fr.	HS	Winnetka, III, (New Trier Township Winnetka)
58	Devyn Salmon	DT	6-2	327	Sr.	Sr5	1L	Plant City, Fla. (Plant City)
36	Noah Sargent	RB	6-0	185	So.	So.	TR	Fenton, Mich. (Saginaw Valley State)
8	Brett Scanlon	K	5-11	210	Sr.	Sr5	SQ	Dowagiac, Mich. (Western Michigan)
68	Jeremy Schram	OL	6-4	311	Jr.	Sr.	SQ	White Lake, Mich. (Orchard Lake St. Mary's)
60	Casey Schreiner	OG	6-4	323	Jr.	Sr.	SQ	Bethel Park, Pa. (Bethel Park)
22	Josiah Scott	CB	5-10	173	Fr.	Fr.	HS	Hamilton, Ohio (Fairfield)
3	LJ Scott	RB	6-1	229	Jr.	Jr.	2L	Hubbard, Ohio (Hubbard)
80	Matt Seybert	ΤE	6-4	242	So.	Jr.	SQ	Traverse City, Mich. (Buffalo)
34	Antjuan Simmons	LB	6-0	217	Fr.	Fr.	HS	Ann Arbor, Mich. (Pioneer)
15	Tyson Smith	CB	5-11	170	Jr.	Jr.	2L	Southfield, Mich. (Orchard Lake St. Mary's)
81	Matt Sokol	TE	6-6	250	Jr.	Sr.	2L	Rochester, Mich. (Adams)
54	Mitchell Sokol	LB	6-3	219	Fr.	Fr.	HS	Rochester, Mich. (Orchard Lake St. Mary's)
16	Brandon Sowards	WR	6-0	193	Jr.	Sr.	2L	Wyandotte, Mich. (Roosevelt)
51	Kyonta Stallworth	DT	6-3	289	So.	Jr.	SQ	Detroit, Mich. (Martin Luther King)
25	Darrell Stewart Jr.	WR	6-2	210	So.	Jr.	1L	Houston, Texas (Nimitz)
6	Damion Terry	QB	6-4	220	Sr.	Sr5	3L	Erie, Pa. (Cathedral Prep)
17	Tyriq Thompson	LB	6-1	239	So.	Jr.	1L	Detroit, Mich. (Martin Luther King)
45	Darien Tipps-Clemons	LB	5-11	219	Fr.	Fr.	HS	Piqua, Ohio (Piqua)
92	DeAri Todd	DL	6-2	253	Fr.	Fr.	HS	Lorain, Ohio (Clearview)
87	Jahz Watts	WR	5-11	173	Fr.	Fr.	HS	Belleville, Mich. (Belleville)
20	Jalen Watts-Jackson	S	5-11	184	Sr.	Jr.	2L	Detroit, Mich. (Orchard Lake St. Mary's)
88	Andre Welch	WR	5-9	175	Fr.	Fr.	HS	East Kentwood, Mich. (East Kentwood)
7	Cody White	WR	6-3	206	Fr.	Fr.	HS	Novi, Mich. (Walled Lake Western)
67	Bryce Wilker	С	6-5	293	So.	Jr.	SQ	Belding, Mich. (Belding Area)
48	Kenny Willekes	DE	6-4	244	So.	Jr.	SQ	Rockford, Mich. (NorthPointe Christian)
99	Raequan Williams	DT	6-4	300	So.	Jr.	1L	Chicago, III. (DePaul College Prep)
27	Khari Willis	S	6-0	215	Jr.	Jr.	2L	Jackson, Mich. (Lumen Christi)



### GAME 1 • MICHIGAN STATE 35, BOWLING GREEN 10

Game 1 | Michigan State 35, Bowling Green 10 Sept. 2, 2017 • East Lansing, Mich. Spartan Stadium • Att: 71,202

Play-by-play, post-game quotes and notes available at msuspartans.com.

**EAST LANSING, Mich. (AP)** - Brian Lewerke threw three touchdown passes, and Tyson Smith capped his heartwarming comeback with an interception return for a touchdown in Michigan State's 35-10 win over Bowling Green on Sept. 2.

Lewerke, who has taken over as the starting quarterback as a sophomore, went 22 of 33 for 250 yards and also made some crucial plays with his legs, running for a team-high 69 yards.

The play of the day went to Smith, however. He talked last month with reporters about an offseason health scare that involved a severe headache and turned out to be a stroke. By Saturday, he was able to play, and his 38-yard interception return in the third quarter made it 35-3.

Michigan State marched down the field on the first drive of the game, only for LJ Scott to fumble the ball away near the goal line. The Spartans lost another fumble near midfield later in the quarter, but they finally took a 7-3 lead early in the second on a 7-yard touchdown run by Madre London.

From there, it was smoother sailing. Lewerke threw two TD passes to Felton Davis - a 4-yarder in the final seconds of the half and an 8-yarder in the third quarter. His 13-yard touchdown pass to Matt Sokol made it 28-3.

Cameron Jefferies returned a fumble 46 yards for a touchdown in the fourth quarter for Bowling Green.

### POST-GAME NOTES:

 Michigan State has won 19 straight home openers, tied for the fifth-longest active streak in the nation. MSU's streak began in 1999 with a win over Oregon . . . Mark Dantonio improved to 11-0 in home openers at MSU and 10-1 in season openers.

 A combined 18 true freshmen and redshirt freshmen saw action in their first collegiate game on Saturday (Matt Allen, Austin Andrews, Drew Beesley, Luke Campbell, Cam Chambers, Matt Coghlin, Noah Davis, Matt Dotson, Kevin Jarvis, Naquan Jones, Laress Nelson, Jacub Panasiuk, Brandon Randle, Jordan Reid, Hunter Rison, Josiah Scott, Antjuan Simmons, Cody White).

 Tyson Smith, in his first game back since suffering an offseason stroke, returned an interception 38 yards for a touchdown in the third quarter. It marked Smith's first career interception and first career touchdown.



In his first game back since suffering an offseason stroke, junior cornerback Tyson Smith returned an interception 38 yards for a touchdown in the third quarter. It marked Smith's first career interception and first career touchdown.

SCORE BY QUARTERS	1	2	3	4		F
Bowling Green (0-1)	3	0	0	7	-	10
Michigan State (1-0)	0	14	21	0	-	35

### SCORING SUMMARY

FIRST QUARTER

BGSU (3-0) Suder 36-yard field goal, 9:29 left

Drive: 6 plays, 50 yards, 2:12

### SECOND QUARTER

MSU (7-3)	London 7-yard run (Coghlin kick), 11:19 left
	Drive: 12 plays, 67 yards, 6:19
MSU (14-3)	Davis 4-yard pass from Lewerke (Coghlin kick), 0:09 left
	Drive: 7 plays, 85 yards, 1:26

### THIRD QUARTER

MSU (21-3)	Davis 8-yard pass from Lewerke (Coghlin kick), 9:04 left
	Drive: 10 plays, 69 yards, 4:35
MSU (28-3)	Sokol 13-yard pass from Lewerke (Coghlin kick), 2:46 left
	Drive: 8 plays, 45 yards, 3:36
MSU (35-3)	Smith 38-yard interception return (Coghlin kick), 2:24 left

### FOURTH QUARTER

BGSU (10-35) Jefferies 46-yard fumble recover (Suder kick), 14:44 left

TEAM STATISTICS	MSU	BGSU
First Downs	25	9
Rushes-Yards	46-215	24-67
Passing Yards	250	145
Passes	22-36-0	10-31-1
Total Offense	82-465	55-212
Punts-Avg.	6-49.0	8-46.1
Fumbles-Lost	4-3	0-0
Penalties-Yards	4-25	4-20
Possession Time	38:01	21:59

### INDIVIDUAL STATISTICS

### RUSHING (CARRIES-YARDS)

MSU: Lewerke 8-69, London 10-54, Holmes 9-40, Scott 15-39, Stewart 4-28, Team 1-(-15); BGSU: Clair 4-22, Domer 4-21, Cleveland 8-16, Stephens 1-9, Wilson 6-9, Morgan 1-(-10).

### PASSING (C-A-I-YARDS-TD)

MSU: Lewerke 22-33-0-250-3; Terry 0-3-0-0-0; BGSU: Morgan 10-31-1-145-0.

### **RECEIVING (RECEPTIONS-YARDS)**

**MSU:** Stewart 6-85, Davis 4-35, Jackson 3-41, Sokol 3-31, Chambers 1-29, White 1-12, Holmes 1-8, Nelson 1-5, Rison 1-5, Scott 1-(-1); **BGSU:** Guyton 2-40, Redding 2-38, Miller 2-29, Folkertsma 1-19, Wilcox 1-12, Wilson 1-4, Clair 1-3.

### TACKLES-TOP FIVE (TOTAL-SOLO-ASSISTS)

**MSU:** Bachie 10 (4-6), Frey 5 (2-3), A. Dowell 5 (1-4), S.Jones 4 (2-2), Four with 3; **BGSU:** Locke 15 (4-11), Jefferies 10 (6-4), Jackson 7 (4-3), Harris 7 (4-3), Posey 5 (3-2).



### GAME 2 • MICHIGAN STATE 28, WESTERN MICHIGAN 14

Game 2 | Michigan State 28, Western Michigan 14 Sept. 9, 2017 • East Lansing, Mich. Spartan Stadium • Att: 71,202

Play-by-play, post-game quotes and notes available at msuspartans.com.

**EAST LANSING, Mich. (AP)** - Brian Lewerke scored on a 61-yard run in the first quarter, and Michigan State's defense was impressive for a second straight week in a 28-14 victory over Western Michigan on Sept. 9.

Lewerke added another touchdown on a quarterback sneak and also threw for a TD on a day when the Spartans (2-0) didn't need to do much offensively. Michigan State has allowed only three touchdowns in two games this year. Two of them came on fumble returns and the other on a kickoff return.

The Broncos (0-2) looked like a dangerous opponent after rushing for 263 yards in a season-opening loss to Southern California, but the Spartans contained WMU's running backs. The only touchdowns for the Broncos came courtesy of Darius Phillips, on a 67-yard fumble return in the third and a 100-yard kick return in the fourth.

Lewerke opened the scoring with the longest touchdown run by a Michigan State quarterback since 1973. A fake handoff helped open up the middle of the field, and the sophomore was able to outrun the secondary for a 7-0 lead. Lewerke threw a 15-yard scoring pass to LJ Scott in the second quarter.

Phillips ripped the ball away from Hunter Rison and ran it all the way back to the end zone to make it 14-7, but Michigan State responded with a 75-yard scoring drive that included a 46-yard run by Darrell Stewart and Lewerke's 1-yard touchdown.

Scott scored on a 2-yard run in the fourth, but Phillips took the ensuing kickoff all the way back to make it 28-14.

The last time a Michigan State quarterback had a longer scoring run than Lewerke's was in 1973, when Charlie Baggett had a 69-yarder against Purdue.

### POST-GAME NOTES:

• Michigan State limited Western Michigan to 195 yards of total offense (116 rushing; 79 passing) . . . in the season opener at No. 4 USC, the Broncos had 357 yards of total offense (263 rushing, 94 passing).

.• Michigan State rushed for 296 yards, the most by the Spartans in a single game since they ran for 330 yards at Indiana on Oct. 18, 2014.



Brian Lewerke ran for a career-high 81 yards, the most by a Spartan quarterback since Drew Stanton had 83 against Purdue in Nov. 4, 2006 . . . Lewerke scored his first career rushing touchdown on a 61-yard run in the first quarter, the longest TD run by a Spartan quarterback since Charlie Baggett on Oct. 27, 1973 vs. Purdue (69 yards) . . . Lewerke also had a 1-yard TD run in the third quarter to became the first Spartan QB to record two rushing TDs in a single game since Drew Stanton in 2006.

SCORE BY QUARTERS	1	2	3	4		F
Western Michigan (0-2)	0	0	7	7	-	14
Michigan State (2-0)	7	7	7	7	-	28

### **SCORING SUMMARY**

FIRST QUARTER

MSU (7-0) Lewerke 61-yard run (Coghlin kick), 4:43 left Drive: 4 plays, 79 yards, 1:37

### SECOND QUARTER

MSU (14-0) Scott 15-yard pass from Lewerke (Coghlin kick), 6:04 left Drive: 9 plays, 51 yards, 2:57

### THIRD QUARTER

WMU (7-14)	Phillips 67-yard fumble recovery (Grant kick), 8:43 left
MSU (21-7)	Lewerke 1-yard run (Coghlin kick), 6:07 left
	Drive: 6 plays, 75 yards, 2:36

### FOURTH QUARTER

MSU (28-7)	Scott 2-yard run (Coghlin kick), 10:48 left
	Drive: 9 plays, 76 yards, 4:59
WMU (14-28)	Phillips 100-yard kickoff return (Grant kick), 10:37 left

TEAM STATISTICS	MSU	WMU
First Downs	21	11
Rushes-Yards	49-296	36-116
Passing Yards	161	79
Passes	13-21-1	12-27-1
Total Offense	70-457	63-195
Punts-Avg.	6-38.7	8-46.6
Fumbles-Lost	3-1	0-0
Penalties-Yards	3-30	3-20
Possession Time	32:50	27:10

### **INDIVIDUAL STATISTICS**

### RUSHING (CARRIES-YARDS)

MSU: Scott 18-86, Lewerke 9-81, Stewart 3-70, Holmes 8-35, London 8-28, Rison 1-(-2); WMU: Bellamy 12-67, Franklin 6-36, Bogan 11-30, Wassink 7-(-17).

### PASSING (C-A-I-YARDS-TD)

MSU: Lewerke 13-21-1; WMU: Wassink 11-26-1, Bogan 1-1-0.

### **RECEIVING (RECEPTIONS-YARDS)**

**MSU:** Davis 4-69, Stewart 3-33, Scott 3-25, Sokol 1-17, Rison 1-14, London 1-3; **WMU:** Eskridge 4-42, Watson 2-13, Ricci 2-5, Ernsberger 1-9, Franklin 1-8, Bellamy 1-5, Bogan 1-(-3).

### TACKLES-TOP FIVE (TOTAL-SOLO-ASSISTS)

MSU: Bachie 11 (2-9), Willis 8 (2-6), Morrissey 7 (4-3), Frey 7 (1-6), A.Dowell 6 (3-3); WMU: Brown 10 (6-4), Spillane 10 (2-8), Ginwright 9 (5-4), Bailey 9 (3-6), Claiborne 6 (2-8).



### GAME 3 • NOTRE DAME 38, MICHIGAN STATE 18

Game 3 | Notre Dame 38, Michigan State 18 Sept. 23, 2017 • East Lansing, Mich. Spartan Stadium • Att: 74,023

### Play-by-play, post-game quotes and notes available at msuspartans.com.

EAST LANSING, Mich. (AP) - Brandon Wimbush threw for a touchdown and ran for one, and Notre Dame topped turnover-prone Michigan State 38-18 on Sept. 23.

The Spartans outgained the Irish but fell well behind thanks to three first-half turnovers. Julian Love returned an interception 59 yards for a touchdown in the first quarter to put Notre Dame up 14-0, and Michigan State's LJ Scott fumbled near the goal line, taking a likely touchdown away from the Spartans.

It was the first time Michigan State (2-1) went an entire regular-season game without leading in over five years.

Notre Dame's Dexter Williams caught a touchdown pass and ran for a TD, and Deon McIntosh added a scoring run for the Irish (3-1).

Michigan State hadn't allowed an offensive touchdown through its first two games, but Notre Dame put an end to that run by driving 78 yards in 1:55 on the game's first possession. Wimbush opened the scoring with a 16-yard run, and then Love picked off Brian Lewerke's pass and had open field in front of him, giving the Irish an early 14-point advantage.

Lewerke broke free for a 52-yard run on what looked like a simple quarterback sneak on third-and-1. That set up his 4-yard touchdown pass to Darrell Stewart. But in the second quarter, Lewerke fumbled while trying to scramble out of trouble on third down, giving Notre Dame the ball at the Michigan State 24. Wimbush threw an 8-yard TD pass to Williams to make it 21-7.

The Spartans were still very much in the game at that point, but they couldn't overcome what happened on the next drive. Scott was about to score when Notre Dame defensive back Shaun Crawford forced a fumble and recovered the ball in the end zone for a touchback.

Williams scored on a 14-yard run to give Notre Dame a 28-7 halftime lead.

### POST-GAME NOTES:

 Former All-American wide receiver Kirk Gibson was recognized in a first-quarter ceremony by the National Football Foundation as part of the on-campus salute for being named to the 2017 College Football Hall of Fame Class... Gibson also had his name and number (No. 23) added to the Spartan Stadium Ring of Fame.

• Michigan State outgained Notre Dame in total yards (496-355) and passing yards (345-173).



Brian Lewerke threw for a career-high 340 passing yards, tied for the 18th most passing yards in a single game in MSU history... Lewerke's career-high 396 yards of total offense (340 passing, 56 rushing) was the fourth-highest single-game total in the school record book... Lewerke also set a career high in pass completions (31) and pass attempts (51)... the 31 pass completions are tied for the fifth most in MSU history and the 51 completions are seventh most.

SCORE BY QUARTERS	1	2	3	4		F
Notre Dame (3-1)	14	14	7	3	-	38
Michigan State (2-1)	7	0	3	8	-	18

### SCORING SUMMARY

FIRST	OU	IΔF	R
FINGE	QU	мг	

FINGT QUARTE	-R
UND (7-0)	Wimbush 16-yard run (Yoon kick), 13:05 left
	Drive: 7 plays, 78 yards, 1:55
UND (14-0)	Love 59-yard interception return (Yoon kick), 10:33 left
MSU (7-14)	Stewart 4-yard pass from Lewerke (Coghlin kick), 6:33 left
	Drive: 7 placs, 75 yards, 4:00
SECOND QUA	RTER
UND (21-7)	Williams 8-vard pass from Wimbush (Yoon kick), 9:32 left

UND (21-7)	Williams 8-yard pass from Wimbush (Yoon kick), 9:32 le
	Drive: 6 plays, 24 yards, 2:23
UND (28-7)	Williams 14-yard run (Yoon kick), 4:47 left
	Drive: 5 plays, 80 yards, 1:34

### THIRD QUARTER

MSU (10-28)	Coghlin 40-yard field goal, 11:13 left
	Drive: 9 plays, 53 yards, 3:38
UND (35-10)	McIntosh 9-yard run (Yoon kick), 7:46 left
	Drive: 8 plays, 62 yards, 3:19

### FOURTH QUARTER

UND (38-10)	Yoon 46-yard field goal, 4:51 left
	Drive: 10 plays, 66 yards, 5:01
MSU (18-38)	Holmes 25-yard pass from Lewerke (White pass from Lewerke), 3:09 left
	Drive: 7 plays, 71 yards, 1:35

TEAM STATISTICS	MSU	UND
First Downs	26	21
Rushes-Yards	32-151	40-182
Passing Yards	345	173
Passes	32-53-1	14-20-0
Total Offense	85-496	60-355
Punts-Avg.	3-49.0	4-38.2
Fumbles-Lost	2-2	0-0
Penalties-Yards	9-97	6-65
Possession Time	34:03	25:57

### INDIVIDUAL STATISTICS

### RUSHING (CARRIES-YARDS)

MSU: Scott 11-61, Lewerke 9-56, Holmes 6-22, London 4-10, Stewart 2-2; UND: Adams 9-56, Wimbush 8-52, Williams 8-40, McIntosh 12-35, Book 1-1, Sanders 1-0, Claypool 1-(-2).

### PASSING (C-A-I-YARDS-TD)

MSU: Lewerke 31-51-1-340-2, Jackson 1-1-0-5-0; UND: Wimbush 14-20-0-173-1

### **RECEIVING (RECEPTIONS-YARDS)**

**MSU:** Stewart 6-41, Jackson 5-69, Rison 4-73, Davis 4-38, Sokol 2-35, Holmes 2-30, White 2-21, Chambers 2-15, London 2-7, Dotson 1-7, Lewerke 1-5, Scott 1-4; **UND:** St. Brown 4-61, Claypool 4-56, Mack 2-15, Smyth 1-21, Boykin 1-12, Williams 1-8, Sanders 1-0.

### TACKLES-TOP FIVE (TOTAL-SOLO-ASSISTS)

**MSU:** Morrissey 11 (5-6), Willekes 10 (3-7), Willis 7 (3-4), A.Dowell 6 (2-4), Layne 5 (2-3), Simmons 5 (2-3); **UND:** Morgan 9 (2-7), Martini 7 (5-2), Coney 7 (3-4), Tranquill 6 (3-3), Love 6 (2-4).





CAREER NOTES: Fourth-year player earned a scholarship in the spring . . . listed as one of the starting defensive ends on the depth chart.

**2017 SEASON (JUNIOR):** Has three starts this season, making first career start vs. Bowling Green, one of nine Spartans to make their first career starts . . . was starting defensive end against Notre Dame . . . started Western Michigan game at defensive end and posted two tackles . . . logged one stop against BGSU.

### D. ALEXANDER'S CAREER HIGHS

Tackles: 3, vs. Ohio State (11/19/16)

### **D. ALEXANDER'S STATISTICS**

DITCEL				<u> </u>							
	G/GS	UT	AT	TM	TFL	SACKS	INT	PBU	FR	FF	
2015	0/0	0	0	0	0-0	0-0	0-0	0	0-0	0	
2016	3/0	2	3	5	1-1	0-0	0-0	0	1-0	0	
2017	3/3	0	2	3	0-0	0-0	0-0	0	0-0	0	
Career	6/3	2	5	8	1-1	0-0	0-0	0	1-0	0	



CAREER NOTES: Third-year player competing for playing time at defensive end.

2017 SEASON (SOPHOMORE): Made season debut against Bowling Green, logging two tackles.

### J. ALEXANDER'S CAREER HIGHS

Tackles: 2, vs. Bowling Green (9/2/17)

J. ALEX	ANDER'S	S STAT	ISTIC	<u>S</u>							
	G/GS	UT	AT	TM	TFL	SACKS	INT	PBU	FR	FF	
2017	1/0	1	1	2	0-0	0-0	0-0	0	0-0	0	



CAREER NOTES: Voted 2017 team captain . . . has started in 18 consecutive games, the longest active streak on the team . . . slated as the starting center for the Spartans

... three-year letterwinner has played in 41 career games, including 28 starts (16 at left guard, seven at center, five at right guard) ... member of the team's Eagles leadership council ... two-time second-team All-Big Ten selection (2015, 2016) ... two-time Academic All-Big Ten honoree ... versatile lineman can play either guard spot and also center ... first-team preseason All-Big Ten selection by Athlon Sports, CollegeFootballNews.com and Sporting News ... named to watch lists for the Rinnington Trophy (nation's most outstanding center) and Outland Trophy (nation's most outstanding interior lineman) ... named one of the top 30 players in the Big Ten by CollegeFootballNews.com ... his older brother, Jack, was a four-year letterwinner (2012-15) and two-time first-team All-American center (2014-15) at Michigan State; he spent his rookie season (2016) in the NFL with the New Orleans Saints ... his younger brother, Matt, is a redshirt freshman offensive lineman on the Spartans.

**2017 SEASON (SENIOR):** Started at center in all three games . . . tied for team lead with 88 snaps vs. Notre Dame and tallied a team-high 11.5 knockdowns . . . named Spartan Offensive Player of the Week against Western Michigan, posting team-best 17.5 knockdowns, highlighted by 6.5 dominators . . . led team with 10 knockdowns including team-best two dominators against Bowling Green, earning Spartan Offensive Lineman of the Week honors.



**CAREER NOTES:** Second-year player will provide depth and talent on the offensive line . . . his brother, Jack, was a four-year starter (2012-15) and two-time first-team All-America center (2014-15) for the Spartans who spent his rookie season (2016) in the NFL with the New Orleans Saints . . . his other older brother, Brian, is a senior on the 2017 roster.

**2017 SEASON (REDSHIRT-FRESHMAN):** Has played in two games, making Spartan debut in Bowling Green game, one of 18 true freshmen and redshirt freshmen to see action in their first collegiate game . . . saw limited action in Western Michigan game . . . played 25 snaps against BGSU.





CAREER NOTES: Second-year player is the Spartans' starting middle linebacker . . . member of the team's Eagles leadership council.

2017 SEASON (SOPHOMORE): Leads team in tackles (25) and production points (62) ... has three starts this season, making first start as a Spartan in Bowling Green game, one of nine MSU players to make their first career start ... posted career bests in the first two games ... tallied four stops against Notre Dame ... co-winner of the Spartans' "The One" team award after he started Western Michigan game at middle linebacker and registered career and game-best 11 tackles to post a team-leading 29 production points ... logged a career-high and team-best 10 tackles against BGSU, adding half a tackle for loss ... garnered defensive player of the week team award vs. Bowling Green after posting a defense-leading 27 production points.

### BACHIE'S CAREER HIGHS

Tackles: 11, vs. Western Michigan (9/9/17)

### BACHIE'S STATISTICS

Di torne (		000								
	G/GS	UT	AT	TM	TFL	SACKS	INT	PBU	FR	FF
2016	6/0	3	9	12	2.0-6	0-0	0-0	0	0-0	0
2017	3/3	7	18	25	0.5-3	0-0	0-0	0	0-0	0
Career	9/3	10	27	37	2.5-9	0-0	0-0	0	0-0	0
				статі	CTICC					
BACHIE'S	S GAIVIE	-BI-G	AIVIE	STAT	21102					
2017										
DEFENSE		UT	AT	ΤM	TFL	SACKS	INT	PBU	FR	FF
Bowling Gr	een	4	6	10	0.5-3	0-0	0-0	0	0-0	0
Western M	ichigan	2	9	11	0-0	0-0	0-0	0	0-0	0
Notre Dam	е	1	3	4	0-0	0-0	0-0	0	0-0	0
Totals		7	18	25	0.5-3	0-0	0-0	0	0-0	0



CAREER NOTES: Fourth-year player has seen action in 24 games, including eight starts, making five starts at left tackle in 2016 and three at right guard in 2017... slated as the starting right guard ... has the ability to play either tackle or guard, but will focus on guard in 2017.

**2017 SEASON (JUNIOR):** Started at right guard in all three games this season . . . had six knockdowns vs. Notre Dame . . . posted nine knockdowns against WMU, logging 4.5 dominators, to earn Spartan Offensive Lineman of the Week honors.



CAREER NOTES: Second-year walk-on provides depth on the defensive line.

2017 SEASON (REDSHIRT-FRESHMAN): Made Spartan debut in Bowling Green game, one of 18 true freshmen and redshirt freshmen to see action in their first collegiate game.





CAREER NOTES: Fourth-year player has played in nine career games.

2017 SEASON (JUNIOR): Has seen limited action in first two games . . . posted one QB hurry against Bowling Green.

### BOWERS' CAREER HIGHS

Tackles: 5, vs. Ohio State (11/19/16) Tackles for loss: 1, vs. Penn State (11/26/16) Sacks: 0.5, vs. Ohio State (11/19/16)

### BOWERS' STATISTICS

	G/GS	UT	AT	ΤM	TFL	SACKS	INT	PBU	FR	FF
2015	0/0	0	0	0	0-0	0-0	0-0	0	0-0	0
2016	7/3	2	10	12	1.5-6	0.5-3	0-0	0	0-0	0
2017	2/0	0	0	0	0-0	0-0	0-0	0	0-0	0
Career	9/3	2	10	12	1.5-6	0.5-3	0-0	0	0-0	0



**CAREER NOTES:** Fourth-year player will compete for playing time at middle linebacker . . . two-year letterwinner has played in 19 career games . . . member of the team's Eagles leadership council . . . two-time Academic All-Big Ten selection . . . is a third-generation Spartan, following in the footsteps of his grandfather Hank (guard, 1952-54) and father Shane (linebacker, 1983-86) who played football at Michigan State . . . his grandfather Jim Morse (halfback, 1954-56) played for Coach Terry Brennan at Notre Dame . . . his uncles Chuck Bullough (Michigan State, linebacker, 1988-91), Bobby Morse (Michigan State, running back, 1983-86) and Jim Morse (Notre Dame, cornerback, 1976-77) played college football . . . his brother, Max, was a four-year letterwinner (2010-13) and three-year starter at middle linebacker for the Spartans . . . his brother, Riley, was also a four-year letterwinner at linebacker at MSU and was a team captain in 2016 . . . his sister, Holly, is a sophomore on the MSU cross country team.

2017 SEASON (JUNIOR): Has played in all three games this season . . . logged careerhigh four tackles against Notre Dame, including first career tackle for loss . . . game captain vs. Notre Dame . . . made one tackle in Western Michigan game . . . posted one stop against Bowling Green.

#### BULLOUGH'S CAREER HIGHS

Tackles: 4, vs. Notre Dame (9/23/17)

### **BULLOUGH'S STATISTICS**

	G/GS	UT	AT	ТМ	TFL	SACKS	INT	PBU	FR	FF
2015	9/0	0	0	0	0-0	0-0	0	0	0	0
2016	7/0	1	4	5	0-0	0-0	0-0	0	0-0	0
2017	3/0	1	5	6	1-2	0-0	0-0	0	0-0	0
Career	19/0	2	9	11	1-2	0-0	0-0	0	0-0	0





**CAREER NOTES:** Third-year player . . . slated as the Spartans' starter at cornerback . . . has appeared in 14 games with three starts.

**2017 SEASON (SOPHOMORE):** Has three starts this season, making first start of Spartan career in Bowling Green game, one of nine Spartans who made their first career start . . . logged one stop and one pass break-up against Notre Dame . . . tallied two tackles vs. Western Michigan, including half a sack . . . tied career high by posting three tackles and tallied first pass break-up of career against BGSU.

### **BUTLER'S CAREER HIGHS**

Tackles: 3, twice (last vs. Bowling Green, 9/2/17) Pass break-ups: 1, twice (last vs. Notre Dame, 9/23/17)

### **BUTLER'S STATISTICS**

	G/	GS U	T AT	TM	TFL	SACKS	INT	PBU	FR	FF
2016	11	/0 3	4	7	1.5-14	0.5-4	0-0	0	0-0	0
2017	3/3	3 3	3	6	0.5-2	0.5-2	0-0	2	0-0	0
Care	er 14	/3 6	7	13	2.0-16	1.0-6	0-0	2	0-0	0



CAREER NOTES: Third-year player and second as the starting long snapper . . . was put on scholarship in the spring.

**2017 SEASON (SOPHOMORE):** Snapped on one PAT and one field goal in Notre Dame game . . . snapped on four PATs against Western Michigan and five PATs vs. Bowling Green.



CAREER NOTES: Second-year player is slated as the starter at right tackle after an impressive spring

2017 SEASON (REDSHIRT-FRESHMAN): Has appeared and started in three games, making not only his Spartan debut in Bowling Green game, but also the first start of his career, starting at right tackle, one of nine Spartans to make their first career starts on Saturday and one of 18 true freshmen and redshirt freshmen saw action in their first collegiate game . . . was starting right tackle against Notre Dame and also saw brief action at left tackle. . . tallied 3.5 dominators in Western Michigan game . . . posted three knockdowns, including first dominator of Spartan career in playing 61 snaps against BGSU.



CAREER NOTES: Second-year wideout is expected to see significant time in the playing rotation in 2017 . . . father Chris played wide receiver at Temple from 1985-89 under coach Bruce Arians, earning letters in 1986 and 1988 . . . sister, Cherelle, played softball at DePaul University.

2017 SEASON (REDSHIRT-FRESHMAN): Has played in all three games this season, making Spartan debut in Bowling Green game, one of 18 true freshmen and redshirt freshmen who saw action in their first collegiate game . . . had career-high two receptions against Notre Dame, totaling 15 yards . . . snared one catch for 29 yards against BGSU, which came on MSU's opening drive of the second half, setting up a Spartan TD.

### CHAMBERS' CAREER HIGHS

Receptions: 2, vs. Notre Dame (9/23/17) Receiving yards: 29 vs. Bowling Green (9/2/17)

### **CHAMBERS' STATISTICS**

RECEIVING	G/GS	REC.	YDS.	AVG.	TD	LG	YPG
2017	3/0	3	44	14.7	0	29	14.7

### CHAMBERS' GAME-BY-GAME STATISTICS

2017				
RECEIVING	NO.	YDS	TD	LG
Bowling Green	1	29	0	29
Western Michigan	0	0	0	0
Notre Dame	2	15	0	8
Totals	3	44	0	29





**CAREER NOTES:** Third-year player slated as the starting left tackle . . . joined the Spartans in 2015 as a walk-on but was put on scholarship in January 2016 . . . has played in 15 career games with six starts, all at left tackle . . . member of the team's Eagles leadership council.

2017 SEASON (SOPHOMORE): Has started at left tackle in all three games this season... logged four knockdowns, including one dominator, in tying for the most snaps on the offensive line with 72 against Western Michigan... tied for the most snaps on the offensive line with 78 plays against BGSU while posting eight knockdowns.



**CAREER NOTES:** Second-year player is slated as the starting placekicker . . . is 10-of-10 on PATs and made only field goal attempt of the season.

**2017 SEASON (REDSHIRT-FRESHMAN):** Made first career field goal attempt of the season against Notre Dame, a 40-yarder in the third quarter, and added one PAT . . . split uprights on 4-of-4 on PATs in Western Michigan game . . . made his Spartan debut in Bowling Green game, one of 18 true freshmen and redshirt freshmen saw action in their first collegiate game . . . was perfect 5-of-5 on PATs against the Falcons.

### COGHLIN'S CAREER HIGHS

Extra Points Made5, vs. Bowling Green (9/2/17)
Extra Points Att5, vs. Bowling Green (9/2/17)
Field Goals Made1, vs. Notre Dame (9/23/17)
Field Goals Att1, vs. Notre Dame (9/23/17)
Field Goal
Points5, vs. Bowling Green (9/2/17)

### COGHLIN'S STATISTICS

SCORING 2017	<b>PAT (F</b> 10-10	<b>Pct.)</b> (1.000)	<b>FG (Pc</b> 1-1 (1.0	'	<b>PTS</b> 13	<b>LG</b> 40
FG BREAKDOWN	l -20	20-29	30-39	40-49	50+	Total
2017	0-0	0-0	0-0	1.1	0-0	1-1

### COGHLIN'S GAME-BY-GAME STATISTICS

2017				
OPPONENT	PATs	FGs	LG	PTS
Bowling Green	5-5	0-0		5
Western Michigan	4-4	0-0		4
Notre Dame	1-1	1-1	40	4
Totals	10-10	1-1	40	13



CAREER NOTES: Fifth-year senior and three-year letterwinner has 57 career tackles in 41 games (12 starts), including 14.5 for losses and 8.5 sacks . . . graduated with his bachelor's degree in communication in August . . . currently pursuing a second degree in advertising management.

2017 SEASON (SENIOR): Logged two tackles and one QB hurry in Western Michigan game . . . posted one QB hurry against Bowling Green.

### COOPER'S CAREER HIGHS

Tackles: 5, vs. Central Michigan (9/26/15) Tackles for loss: 1.5, vs. Notre Dame (9/17/16) Sacks: 1, six times (last vs. Penn State, 11/26/16)

**COOPER'S STATISTICS** 

OCOL FIL	001/11	01100								
	G/GS	UT	AT	TM	TFL	SACKS	INT	PBU	FR	FF
2014	13/0	5	5	10	2-14	1-9	0-0	1	1-0	0
2015	13/1	11	11	22	6.5-16	5-14	0-0	0	1-0	2
2016	12/11	14	9	23	6-29	2.5-16	0-0	0	0-0	0
2017	3/0	0	2	2	0-0	0-0	0-0	0	0-0	0
Career	41/12	30	27	57	14.5-59	8.5-39	0-0	1	2-0	2

### COOPER'S GAME-BY-GAME STATISTICS

DEFENSE         UT         AT         TM         TFL         SACKS         INT         PBU         FR         FF           Western Michigan         2         0         2         1-2         1-2         0	2015									
Oregon Air Force         2         2         4         0.5-2 .DNP-         0.5-2 .DNP-         0         0         0         0           Central Michigan         1         4         5         1-2         1-2         0         0         0         0           Purdue         0         0         0         0-0         0         0         0         0         0           Rutgers         2         0         2         1-2         0-0         0         0         0           Indiana         0         1         1         0.5-2         0.5-2         0         0         0         0           Nebraska         0         0         0-0         0	DEFENSE	UT	AT	TM	TFL	SACKS	INT	PBU	FR	FF
Oregon Air Force         2         2         4         0.5-2 .DNP-         0.5-2 .DNP-         0         0         0         0           Central Michigan         1         4         5         1-2         1-2         0         0         0         0           Purdue         0         0         0         0-0         0         0         0         0         0           Rutgers         2         0         2         1-2         0-0         0         0         0           Indiana         0         1         1         0.5-2         0.5-2         0         0         0         0           Nebraska         0         0         0-0         0	Western Michigan	2	0	2	1-2	1-2	0	0	0	0
Central Michigan         1         4         5         1-2         1-2         0         0         0         0           Purdue         0         0         0         0-0         0-0         0         0         0         0           Rutgers         2         0         2         1-2         0-0         0         0         0         0           Michigan         0         1         1         0.5-2         0.5-2         0         0         0         0           Idiana         0         1         1         0.5-0         0-0         0         0         0         0           Nebraska         0         0         0         0-0         0         0         0         0           Maryland         1         2         3         0-0         0.0         0         0         0           Penn State         0         0         0         0         0         0         0         1           Alabama         1         1         2         1-2         1-2         0         0         0           Iowa         2         0         2         5-3         0-0		2	2	4	0.5-2	0.5-2	0	0	0	0
Purdue         0         0         0         0-0         0-0         0         0         0         0           Rutgers         2         0         2         1-2         0-0         0         0         0         0           Michigan         0         1         1         0.5-2         0.5-2         0         0         0         0           Indiana         0         1         1         0.5-0         0-0         0         0         0         0           Nebraska         0         0         0         0-0         0	Air Force					-DNP-				
Rutgers         2         0         2         1-2         0-0         0         0         0         0           Michigan         0         1         1         0.5-2         0.5-2         0         0         0         0           Indiana         0         1         1         0.5-2         0.5-2         0         0         0         0           Nebraska         0         0         0         0.0         0 <td< td=""><td>Central Michigan</td><td>1</td><td>4</td><td>5</td><td>1-2</td><td>1-2</td><td>0</td><td>0</td><td>0</td><td>0</td></td<>	Central Michigan	1	4	5	1-2	1-2	0	0	0	0
Michigan         0         1         1         0.5-2         0.5-2         0         0         0         0           Indiana         0         1         1         0.5-0         0.0         0	Purdue	0	0	0	0-0	0-0	0	0	0	0
Indiana         0         1         1         0.5-0         0.0         <	Rutgers	2	0	2	1-2	0-0	0	0	0	0
Indiana         0         1         1         0.5-0         0-0         0         0         0         0           Nebraska         0         0         0         0-0         0-0         0         0         0         0           Maryland         1         2         3         0-0         0-0         0         0         0         0           Ohio State         0         0         0-0         0-0         0         0         0         0           Iowa         2         0         2         1-4         1-4         0         0         0         0           Iowa         2         0         2         1-2         1-2         0         0         0         0           Iowa         1         1         2         6.5-16         5.14         0         0         1-0         2           2016         DEFENSE         UT         AT         TM         TFL         SACKS         INT         PBU         FR         FF           Furman         3         0         3         1.0-8         0-0         0         0         0         0         0         0         0	Michigan	0	1	1	0.5-2	0.5-2	0	0	0	0
Maryland         1         2         3         0-0         0-0         0         0         1-0         1           Ohio State         0         0         0         0-0         0-0         0         0         0         0           Penn State         0         0         0         0-0         0-0         0         0         0         0           Iowa         2         0         2         1-4         1-4         0         0         0         0           Idabama         1         1         2         1-2         1-2         0         0         0         1-0         2           2016         DEFENSE         UT         AT         TM         TFL         SACKS         INT         PBU         FR         FF           Furman         3         0         3         1.0-8         0-0         0         0         0         0           Notre Dame         1         1         2         1.5-3         0-0         0         0         0         0         0         0         0         0         0         0         0         0         0         0         0         0		0	1	1	0.5-0	0-0	0	0	0	0
Oho         Oto         O <td>Nebraska</td> <td>0</td> <td>0</td> <td>0</td> <td>0-0</td> <td>0-0</td> <td>0</td> <td>0</td> <td>0</td> <td>0</td>	Nebraska	0	0	0	0-0	0-0	0	0	0	0
Ohio State         0         0         0         0.0 <td>Maryland</td> <td>1</td> <td>2</td> <td>3</td> <td>0-0</td> <td>0-0</td> <td>0</td> <td>0</td> <td>1-0</td> <td>1</td>	Maryland	1	2	3	0-0	0-0	0	0	1-0	1
Iowa         2         0         2         1-4         1-4         0         0         0         1           Alabama         1         1         2         1-2         1-2         0		0	0	0	0-0	0-0	0	0	0	0
Alabama       1       1       2       1-2       1-2       0       0       0       0       10       2         Totals       11       11       22       6.5-16       5-14       0       0       1-0       2         2016       UT       AT       TM       TFL       SACKS       INT       PBU       FR       FF         Furman       3       0       3       1.0-8       0-0       0-0       0       0-0       0         Notre Dame       1       1       2       1.5-3       0-0       0-0       0       0-0       0         Misconsin       0       1       1       0.5-3       0.5-3       0-0       0       0-0       0         BYU       0       0       0       0-0       0.0       0       0-0       0       0-0       0       0-0       0         Northwestern       1       1       2       0-0       0-0       0-0       0       0-0       0       0-0       0         Mayland       2       0       2       0-0       0-0       0       0       0       0       0       0       0       0       0<	Penn State	0	0	0	0-0	0-0	0	0	0	0
Totals         11         11         22         6.5-16         5-14         0         0         1-0         2           2016         JEFENSE         UT         AT         TM         TFL         SACKS         INT         PBU         FR         FF           Furman         3         0         3         1.0-8         0-0         0-0         0         0-0         0           Notre Dame         1         1         2         1.5-3         0-0         0-0         0         0-0         0           Wisconsin         0         1         1         0.5-3         0.5-3         0-0         0         0-0         0           BYU         0         0         0         0-0         0         0-0         0         0-0         0           Northwestern         1         1         2         0-0         0-0         0-0         0-0         0	lowa	2	0	2	1-4	1-4	0	0	0	1
Totals         11         11         22         6.5.16         5.14         0         0         1-0         2           2016         JEFENSE         UT         AT         TM         TFL         SACKS         INT         PBU         FR         FF           Furman         3         0         3         1.0-8         0-0         0-0         0         0-0         0           Notre Dame         1         1         2         1.5-3         0-0         0-0         0         0-0         0           Wisconsin         0         1         1         0.5-3         0.5-3         0-0         0         0-0         0           BYU         0         0         0         0-0         0         0-0         0         0-0         0           Northwestern         1         1         2         0-0         0-0         0-0         0-0         0         0           Maryland         2         0         2         0-0         0-0         0         0-0         0         0         0         0         0         0         0         0         0         0         0         0         0         0	Alabama	1	1	2	1-2	1-2	0	0	0	0
DEFENSE         UT         AT         TM         TFL         SACKS         INT         PBU         FR         FF           Furman         3         0         3         1.0-8         0-0         0-0         0         0-0         0           Notre Dame         1         1         2         1.5-3         0-0         0-0         0         0-0         0           Wisconsin         0         1         1         0.5-3         0.5-3         0-0         0         0-0         0		11	11				0	0	1-0	
DEFENSE         UT         AT         TM         TFL         SACKS         INT         PBU         FR         FF           Furman         3         0         3         1.0-8         0-0         0-0         0         0-0         0           Notre Dame         1         1         2         1.5-3         0-0         0-0         0         0-0         0           Wisconsin         0         1         1         0.5-3         0.5-3         0-0         0         0-0         0										
Furman         3         0         3         1.0-8         0-0         0-0         0         0-0         0           Notre Dame         1         1         2         1.5-3         0-0         0-0         0         0-0         0           Wisconsin         0         1         1         0.5-3         0.5-3         0-0         0         0-0         0           Indiana         1         2         3         0-0         0-0         0-0         0         0-0         0           BYU         0         0         0         0-0         0-0         0-0         0										
Notre Dame         1         1         2         1.5-3         0-0         0-0         0         0-0         0           Wisconsin         0         1         1         0.5-3         0.5-3         0-0         0         0-0         0           Indiana         1         2         3         0-0         0-0         0         0-0         0           BYU         0         0         0-0         0-0         0         0-0         0         0         0           Morthwestern         1         1         2         0-0         0-0         0-0         0         0-0         0           Maryland         2         0         2         0-0         0-0         0-0         0         0-0         0           Mitigers         1         1         2         1-2         0-0         0-0         0         0-0         0           Ohio State         2         2         4         1-5         1-5         0-0         0         0         0           Penn State         2         0         2         1-8         1-8         0-0         0         0-0         0         0         0         0<										
Wisconsin       0       1       1       0.5-3       0.5-3       0.0       0       0-0       0         Indiana       1       2       3       0-0       0-0       0-0       0       0-0       0         BYU       0       0       0-0       0-0       0-0       0-0       0-0       0-0       0         BYU       0       0       0-0       0-0       0-0       0-0       0-0       0-0       0         Northwestern       1       1       2       0-0       0-0       0-0       0-0       0-0       0       0-0       0         Maryland       2       0       2       0-0       0-0       0-0       0       0-0       0       0-0       0       0-0       <										
Indiana       1       2       3       0-0       0-0       0       0       0       0         BYU       0       0       0       0-0       0-0       0-0       0       0-0       0         Northwestern       1       1       2       0-0       0-0       0-0       0       0-0       0         Maryland       2       0       2       0-0       0-0       0-0       0       0-0       0         Michigan       1       1       2       1-2       0-0       0-0       0       0-0       0         Illinois       0       1       1       0-0       0-0       0-0       0       0-0       0         Rutgers       1       0       1       0-0       0-0       0-0       0       0       0         Ohio State       2       2       4       1-5       1-5       0-0       0       0       0         Penn State       2       0       2       1-8       1-8       0-0       0       0-0       0         Totals       14       9       23       6-29       2.5-16       0-0       0       0-0       0 <td></td> <td></td> <td></td> <td></td> <td></td> <td></td> <td></td> <td>-</td> <td></td> <td>-</td>								-		-
BYU       0       0       0       0-0       0-0       0-0       0-0       0       0-0       0         Northwestern       1       1       2       0-0       0-0       0-0       0       0-0       0         Maryland       2       0       2       0-0       0-0       0-0       0       0-0       0         Michigan       1       1       2       1-2       0-0       0-0       0       0-0       0         Illinois       0       1       1       0-0       0-0       0-0       0       0-0       0         Rutgers       1       0       1       0-0       0-0       0-0       0       0-0       0         Ohois State       2       2       4       1-5       1-5       0-0       0       0-0       0         Penn State       2       0       2       1-8       1-8       0-0       0       0-0       0         Totals       14       9       23       6-29       2.5-16       0-0       0       0-0       0         2017       2       1-8       1-8       1-9       1-9       1-9       1-9       1-										
Northwestern         1         1         2         0-0         0-0         0-0         0-0         0-0         0           Maryland         2         0         2         0-0         0-0         0-0         0         0-0         0								-		-
Maryland         2         0         2         0-0         0-0         0-0         0         0-0         0           Michigan         1         1         2         1-2         0-0         0-0         0         0-0         0           Illinois         0         1         1         0-0         0-0         0-0         0         0-0         0           Rutgers         1         0         1         0-0         0-0         0-0         0         0-0         0           Ohio State         2         2         4         1-5         1-5         0-0         0         0-0         0           Penn State         2         0         2         1-8         1-8         0-0         0         0-0         0           Totals         14         9         23         6-29         2.5-16         0-0         0         0-0         0		-	-					-		-
Michigan         1         1         2         1-2         0-0         0-0         0         0-0         0           Illinois         0         1         1         0-0         0-0         0-0         0								-		-
Illinois         0         1         1         0-0         0-0         0-0         0         0-0         0           Rutgers         1         0         1         0-0         0-0         0-0         0         0			-							-
Rutgers         1         0         1         0-0         0.0         0.0         0         0-0         0           Ohio State         2         2         4         1-5         1-5         0-0         0         0-0         0           Penn State         2         0         2         1-8         1-8         0-0         0         0-0         0           Totals         14         9         23         6-29         2.5-16         0-0         0         0-0         0           2017         2         3         6-29         2.5-16         0-0         0         0-0         0										
Oho         State         2         2         4         1-5         1-5         0-0         0         0-0         0           Penn State         2         0         2         1-8         1-8         0-0         0         0-0         0           Totals         14         9         23         6-29         2.5-16         0-0         0         0-0         0           2017         2         3         6-29         2.5-16         0-0         0         0-0         0										-
Penn State         2         0         2         1-8         1-8         0-0         0         0-0         0           Totals         14         9         23         6-29         2.5-16         0-0         0         0-0         0										
Totals         14         9         23         6-29         2.5-16         0-0         0         0-0         0           2017				2				0	0-0	0
2017										-
	Totalo			20	0 27	2.0 10		Ū		Ū
	DEFENSE	UT	AT	TM	TFL	SACKS	INT	PBU	FR	FF
Bowling Green 0 0 0-0 0-0 0-0 0-0 0 0-0 0										
Western Michigan         0         2         2         0-0         0-0         0         0-0         0           Notes Dama         0 <t< td=""><td></td><td></td><td></td><td></td><td></td><td></td><td></td><td>-</td><td></td><td></td></t<>								-		
Notre Dame         0         0         0-0         0-0         0-0         0-0         0           Totals         0         2         2         0-0         0-0         0-0         0-0         0								-		-
Totals         0         2         2         0-0         0-0         0         0-0         0	IOLAIS	U	2	2	0-0	0-0	0-0	U	0-0	U





**CAREER NOTES:** Two-year letterwinner is expected to be a significant contributor on offense in his third season with the Spartans . . . has 26 catches for 342 yards and three touchdowns in 22 career games, making five starts . . . all three of his touchdowns have come on Sept. 2, snaring the first TD catch of his career on Sept. 2, 2016 vs. Furman and two against Bowling Green on Sept. 2, 2017.

**2017 SEASON (JUNIOR):** Has had four catches in each of first three games this season, totaling 12 receptions for 142 yards . . . snared four catches for 38 yards against Notre Dame . . . co-winner of Spartans' "Unsung Hero" award for second-straight week as well as co-recipient of "The One" team award after he snared team-leading four catches for game-high and career-best 69 yards with a long of 25 yards against Western Michigan . . . all four catches were for MSU first downs including one on a key third-and-8 that set up the Spartans' second TD of the day . . . started the Bowling Green game and had four catches for 35 yards with two touchdowns, the second coming on an impressive one-handed grab in the corner of the end zone for an 8-yard score . . . co-winner of the team's "Unsung Hero" award vs. BGSU.

#### DAVIS' CAREER HIGHS

Receptions: 6, vs. Illinois (11/5/16) Receiving yards: 69, vs. Western Michigan (9/9/17) Receiving TDs: 2, vs. Bowling Green (9/2/17) Carries: 1, vs. Illinois (11/5/16) Rushing Yards: 14, vs. Illinois (11/5/16)

#### DAVIS' STATISTICS

271110 01711							
RECEIVING	G/GS	REC.	YDS.	AVG.	TD	LG	YPG
2015	7/0	2	50	25.0	0	28	7.1
2016	12/2	12	150	12.5	1	28	12.5
2017	3/3	12	142	11.8	2	25	47.3
Career	22/5	26	342	13.2	3	28	15.5

#### DAVIS' GAME-BY-GAME STATISTICS

2017					
RECEIVING	NO.	YDS	TD	LG	
Bowling Green	4	35	2	15	
Western Michigan	4	69	0	25	
Notre Dame	4	38	0	17	
Totals	12	142	2	25	



CAREER NOTES: Third-year player and two-year letterwinner has 106 tackles, including five for losses, in 28 career games (11 starts) . . . returns as the starting Star linebacker for the second straight year . . . his twin brother, David, is a sophomore safety on the Spartan roster . . . member of the team's Eagles leadership council.

**2017 SEASON (JUNIOR):** Has started all three games at Star linebacker . . . has 11 tackles on the season . . . was one of game captains for Notre Dame game, posting six stops . . . logged six tackles including one sack (11 yards) against Western Michigan . . . posted five stops in Bowling Green game.

#### A. DOWELL'S CAREER HIGHS

Tackles: 9, twice (last vs. Northwestern 10/15/16) Tackles for loss: 1, five times (last vs. Western Michigan 9/9/17) Sacks: 1, two times (last vs. Western Michigan 9/9/17) Pass break-ups: 1, twice (last vs. Ohio State, 11/19/16)

#### A. DOWELL'S STATISTICS

	G/GS	UT	AT	TM	TFL	SACKS	INT	PBU	FR	FF
2015	13/0	9	13	22	1-2	0-0	0-0	0	1-2	0
2016	12/8	23	44	67	3-18	1-6	1-0	3	0	0
2017	3/3	5	11	16	1-11	1-11	0-0	0	0	0
Career	28/11	38	68	106	5-31	2-17	1-0	3	1-2	0

#### A. DOWELL'S GAME-BY-GAME STATISTICS

2015					<u> </u>				
DEFENSE	UT	AT	ТМ	TFL	SACKS	INT	PBU	FR	FF
Western Michigan	0	2	2	0-0	0-0	0	0	0	0
Oregon	1	1	2	0-0	0-0	0	0	1-2	0
Air Force	2	5	7	0-0	0-0	0	0	0	0
Central Michigan	1	1	2	1-2	0-0	0	0	0	0
Purdue	0	0	0	0-0	0-0	0	0	0	0
Rutgers	2	0	2	0-0	0-0	0	0	0	0
Michigan	0	0	0	0-0	0-0	0	0	0	0
Indiana	1	1	2	0-0	0-0	0	0	0	0
Nebraska	0	0	0	0-0	0-0	0	0	0	0
Maryland	0	2	2	0-0	0-0	0	0	0	0
Ohio State	0	0	0	0-0	0-0	0	0	0	0
Penn State	2	1	3	0-0	0-0	0	0	0	0
Iowa					-DNP-				
Alabama	0	0	0	0-0	0-0	0	0	0	0
Totals	9	13	22	1-2	0-0	0	0	1-2	0
2016									
DEFENSE	UT	AT	ТМ	TFL	SACKS	INT	PBU	FR	FF
Furman	4	4	8	0-0	0-0	1-0	0	0	0
Notre Dame	3	1	4	1-6	1-6	0-0	0	0	Õ
Wisconsin	0	2	2	0-0	0-0	0-0	0	0	0
Indiana	6	2	8	0-0	0-0	0-0	1	0	0
BYU	2	7	9	0-0	0-0	0-0	0	0	0
Northwestern	3	6	9	0-0	0-0	0-0	0	0	0
Maryland	1	4	5	1-6	0-0	0-0	0	0	0
Michigan	1	1	2	0-0	0-0	0-0	0	0	0
Illinois	0	2	2	0-0	0-0	0-0	1	0	0
Rutgers	1	5	6	0-0	0-0	0-0	0	0	0
Ohio State	1	5	6	1-5	0-0	0-0	1	0	0
Penn State	1	5	6	0-0	0-0	0-0	0	0	0
Totals	23	44	67	3-17	1-6	1-0	3	0	0
2017									
DEFENSE	UT	AT	ТМ	TFL	SACKS	INT	PBU	FR	FF
Bowling Green	1	4	5	0-0	0-0	0-0	0	0	0
Western Michigan	3	3	6	1-11	1-11	0-0	0	0	0
Notre Dame	2	4	6	0-0	0-0	0-0	0	0	0
Totals	6	11	17	1-11	1-11	0-0	0	0	0
10(015	5							J.	5





CAREER NOTES: Third-year player sees time in the playing rotation at safety . . . his twin brother, Andrew, is a junior linebacker on the Spartan roster.

**2017 SEASON (SOPHOMORE):** Has four tackles in three games of action . . . logged one tackle against both Notre Dame and Western Michigan . . . posted two stops and shared top honors on the team with two pass break-ups in Bowling Green game, logging 15 total production points, to rank tied for second on the defense.

#### D. DOWELL'S CAREER HIGHS

Tackles: 4, vs. Maryland (10/22/16) Pass break-ups: 2, vs. Bowling Green (9/2/17)

D. DOWELL'S ST	ATIST	ICS	
2010	ПТ	ΛT	тм

	G/GS	UT	AT	TM	TFL	SACKS	INT	PBU	FR	FF
2016	10/0	4	6	10	0-0	0-0	0-0	0	1-0	0
2017	3/0	1	3	4	0-0	0-0	0-0	2	0-0	0
Career	13/1	5	9	14	0-0	0-0	0-0	2	1-0	0
<u>D. DOW</u> 2016	ELL'S GA	AME-E	<u>3Y-GA</u>	ME ST	ATISTIC	<u>25</u>				
DEFENS	E	UT	AT	ТМ	TFL	SACKS	INT	PBU	FR	FF
Furman		0	0	0	0-0	0-0	0-0	0	0	0
Notre Dai	me	0	1	1	0-0	0-0	0-0	0	0	0
Micconci	<b>^</b>	0	0	0	0.0	0.0	0.0	0	0	0

Wisconsin	0	0	0	0-0	0-0	0-0	0	0	0
Indiana	0	0	0	0-0	0-0	0-0	0	0	0
BYU	0	0	0	0-0	0-0	0-0	0	0	0
Northwestern	0	2	2	0-0	0-0	0-0	0	0	0
Maryland	2	2	4	0-0	0-0	0-0	0	1	0
Michigan					-DNP-				
Illinois	1	0	1	0-0	0-0	0-0	0	0	0
Rutgers	1	1	2	0-0	0-0	0-0	0	0	0
Ohio State					-DNP-				
Penn State	0	0	0	0-0	0-0	0-0	0	0	0
Totals	4	6	10	0-0	0-0	0-0	0	1	0
2017									
DEFENSE	UT	AT	ТМ	TFL	SACKS	INT	PBU	FR	FF
Bowling Green	1	1	2	0-0	0-0	0-0	2	0	0
Western Michigan	0	1	1	0-0	0-0	0-0	0	0	0
Notre Dame	0	1	1	0-0	0-0	0-0	0	0	0
Totals	1	3	4	0-0	0-0	0-0	2	0	0



CAREER NOTES: Fifth-year senior and two-year letterwinner provides depth on the offensive line at tackle . . . has played in 10 career games.

2017 SEASON (SENIOR): Saw action against Bowling Green.

FREY'S GAME-BY-GAME STATISTICS





**CAREER NOTES:** Voted 2017 team captain . . . fourth-year senior and three-year letterwinner leads all active Spartans with 153 career tackles in 42 games, including 15 straight starts . . . has 11.5 tackles for loss and 5.5 sacks in his career . . . slated as the Spartans' starting Sam linebacker for the second straight season . . . member of the team's Eagles leadership council . . . preseason All-Big Ten selection by Athlon Sports (third team) . . . two-time Academic All-Big Ten selection.

**2017 SEASON (SENIOR):** Has 15 tackles, including team-best 2.5 sacks (17 yards), in three games . . . ranks fourth in the B1G in sacks per game (0.8) . . . was starting Sam linebacker in Notre Dame game, posting three tackles, including one sack and a QB hurry . . . started at Sam linebacker against Western Michigan and logged seven stops, including half a sack and added a QB hurry . . . ended WMU game with 22 production points, ranking second among linebackers and on the defense . . . was starting Sam linebacker in the Bowling Green game, posting five tackles, including a 10-yard sack and a QB hurry, tallying 15 total production points, ranking tied for second on the defense.

#### FREY'S CAREER HIGHS

Tackles: 13, vs. BYU (10/8/16) Tackles for loss: 1, eight times (last vs. Notre Dame, 9/23/17) Sacks: 1, four times (last vs. Notre Dame, 9/23/17)

#### FREY'S STATISTICS

	G/GS	UT	AT	TM	TFL	SACKS	INT	PBU	FR	FF
2014	13/0	8	11	19	0-0	0-0	0-0	0	1-0	0
2015	14/0	12	11	23	5-24	2.5-14	0-0	0	1-0	0
2016	12/12	40	56	96	4.0-12	0.5-4	0-0	0	0-0	1
2017	3/3	6	9	15	2.5-17	2.5-17	0-0	0	0-0	0
Career	42/15	66	87	153	11.5-53	5.5-35	0-0	0	2-0	1

FREY'S GAME-B	Y-GA	VIE SI	AIISI	105					
2014 DEFENSE Jacksonville State Oregon Eastern Michigan Wyoming Nebraska Purdue Indiana Michigan Ohio State Maryland Rutgers Penn State Baylor Totals	UT 1 0 2 0 1 0 0 0 1 1 0 1 8	AT 2 0 2 3 0 1 1 0 1 0 1 0 1 0 1	TM 3 1 2 5 0 2 1 0 1 1 2 0 1 1 9	TFL 0-0 0-0 0-0 0-0 0-0 0-0 0-0 0-0 0-0 0-	SACKS 0-0 0-0 0-0 0-0 0-0 0-0 0-0 0-0 0-0 0-	INT 0-0 0-0 0-0 0-0 0-0 0-0 0-0 0-0 0-0 0-	PBU 0 0 0 0 0 0 0 0 0 0 0 0 0 0 0 0 0 0 0	FR 0 0 0 0 0 0 0 0 0 0 0 0 0 0 0 1-0	FF 0 0 0 0 0 0 0 0 0 0 0 0 0 0 0 0 0 0
2015 DEFENSE Western Michigan Oregon Air Force Central Michigan Purdue Rutgers Michigan Indiana Nebraska Maryland Ohio State Penn State Iowa Alabama Totals	UT 0 2 1 0 1 0 3 0 1 1 1 1 1 1 0 <b>1</b> 2	<b>AT</b> 1 2 0 0 1 1 0 2 1 0 2 0 1 <b>1 1 1 1 1 1 1 1 1 </b>	TM 1 4 1 0 1 1 4 0 3 2 1 3 1 1 2 3	TFL 0-0 1-7 1-5 0-0 0-0 0.5-6 0.5-2 0-0 0-0 1-1 0-0 1-3 0-0 0-0 5-24	SACKS 0-0 1-7 0-0 0-0 0-0 0-0 0-0 0-0 0-0 0-0 1-1 0-0 0-0	INT 0-0 0-0 0-0 0-0 0-0 0-0 0-0 0-0 0-0 0-	<b>PBU</b> 0 0 0 0 0 0 0 0 0 0 0 0 0 0 0 0 0 0 0	FR 0 0 0 0 0 0 0 0 0 0 0 0 0 0 0 0 0 0 1-0	FF 0 0 0 0 0 0 0 0 0 0 0 0 0 0 0 0 0 0
2016 DEFENSE Furman Notre Dame Wisconsin Indiana BYU Northwestern Maryland Michigan Illinois Rutgers Ohio State Penn State Totals	UT 1 2 4 6 3 1 7 4 1 4 3 4 4 0	AT 8 0 4 2 10 6 3 5 8 2 6 2 56	TM 9 2 8 13 7 10 9 6 9 6 9 6 9 6 9 6	TFL 0-0 0-0 1-2 0.5-1 0-0 0-0 0-0 0-0 0-0 1-3 0.5-4 1-2 4.0-12	SACKS 0-0 0-0 0-0 0-0 0-0 0-0 0-0 0-0 0-0 0-	INT 0-0 0-0 0-0 0-0 0-0 0-0 0-0 0-0 0-0 0-	<b>PBU</b> 0 0 0 0 0 0 0 0 0 0 0 0 0 0 0 0 0 0 0	FR 0-0 0-0 0-0 0-0 0-0 0-0 0-0 0-0 0-0 0-	FF 0 0 0 0 0 0 0 0 0 0 0 0 0 1
2017 DEFENSE Bowling Green Western Michigan Notre Dame Totals	UT 2 1 3 6	AT 3 6 0 9	TM 5 7 3 15	<b>TFL</b> 1-10 0.5-2 1-5 <b>2.5-17</b>	SACKS 1-10 0.5-2 1-5 2.5-17	<b>INT</b> 0-0 0-0 0-0 <b>0-0</b>	<b>PBU</b> 0 0 0 <b>0</b> <b>0</b>	FR 0-0 0-0 0-0 0-0	<b>FF</b> 0 0 0 <b>0</b>





**CAREER NOTES:** Fourth-year player will push for playing time at cornerback and will see action on special teams . . . two-year letterwinner has 10 tackles in 24 career games . . . has rotated between playing in the secondary and at linebacker before playing cornerback in spring practice

2017 SEASON (JUNIOR): Has seen action in all three games on special teams.

#### HARRELL'S CAREER HIGHS

Tackles: 4, vs. Rutgers (11/12/16) Tackles for loss: 0.5, vs. Rutgers (11/12/16)

#### HARRELL'S STATISTICS

	G/GS	UT	AT	TM	TFL	SACKS	INT	PBU	FR	FF
2015	10/0	1	1	2	0-0	0-0	0-0	0	0-0	0
2016	11/0	2	6	8	0.5-2	0-0	0-0	0	0-0	0
2017	3/0	0	0	0	0-0	0-0	0-0	0	0-0	0
Career	24/0	3	7	10	0.5-2	0-0	0-0	0	0-0	0



CAREER NOTES: Fifth-year senior walk-on and two-year letterwinner provides depth at Star linebacker and will see action on special teams.

2017 SEASON (SENIOR): Logged one tackle in Bowling Green game.



**CAREER NOTES:** Fourth-year player is in his third season as the starting punter in 2017 . . . named to Ray Guy Award Watch List . . . two-year letterwinner player is just the third starting punter in the Mark Dantonio era (Aaron Bates: 2007-10; Mike Sadler: 2011-14) . . . ranks sixth on MSU's career average yards per punt list (42.2 ypp) . . . also ranks 11th in MSU history in both punting yards (5,318) and punts (126) . . . has 28 punts of 50-plus yards . . . has placed 46 of 126 career punts (.365) inside the 20 and 24 inside the 10 (.183) . . . has pinned four inside the 20 in a game twice, both against Maryland (11/14/15 at home and 10/22/16 at Maryland) . . . has hree punts of 60+ yards for career (60 vs. Nebraska, 11/7/15; 61 vs. lowa, 12/5/15 and 61 vs. Northwestern, 10/15/16) . . . . with 126 career punts, is the 14th Spartan punter with 100 career punts and is the 11th MSU punter with 5,000 career punt yards . . . two-time Academic All-Big Ten selection.

**2017 SEASON (JUNIOR):** Ranks third in the B1G and 23rd in FBS with a 44.9 yards per punt average . . . tied his season-long with 57-yard punt as part of three punts against Notre Dame, finishing with a 49.0 ypp average . . . named Spartan Special Teams Player of the Week against Western Michigan after he registered six punts for a 38.7 ypp average with a long of 47, pinning two inside the 20, with both being inside the 10, plus another at the 20, against Western Michigan, earning Spartan Special Teams Player of the Week honors . . . punted six times in Bowling Green game with a 49.0 ypp average with a long of 57 yards as part of three punts of 50+ yards, and pinned three inside the 20, including one inside the 10.

#### HARTBARGER'S CAREER HIGHS

Punts: 9, vs. Alabama (12/31/15) Punting Yards: 411, vs. Alabama (12/31/15) Punting Avg. (Min. 4): 51.4, vs. Oregon (9/12/15) Punts Inside 20: 4, twice, (last vs. Maryland, 10/22/16) Longest Punt: 61, twice (last vs. Northwestern, 10/15/16)

#### HARTBARGER'S STATISTICS

PUNTI	NG G	NO.	YDS.	AVG.	LG	120	110	50+	
2015	14	57	2434	42.7	61	21	10	17	
2016	12	54	2211	40.9	61	20	11	7	
2017	3	15	673	44.9	57	5	3	4	
Career	29	126	5318	42.2	61	46	24	28	

#### HARTBARGER'S GAME-BY-GAME STATISTICS

2015							
PUNTING	NO.	YDS	AVG	LG	120	I10	50+
Western Michigan	4	189	47.2	55	2	1	2
Oregon	5	257	51.4	55	1	0	4
Air Force	3	133	44.3	52	1	1	2
Central Michigan	3	119	39.7	46	2	1	0
Purdue	5	207	41.4	52	2	1	1
Rutgers	2	35	17.5	24	0	0	0
Michigan	1	33	33.0	33	0	0	0
Indiana	4	170	42.5	56	1	1	1
Nebraska	3	135	45.0	60	1	1	1
Maryland	7	297	42.4	56	4	2	2
Ohio State	5	202	40.4	51	3	1	1
Penn State	2	83	41.5	44	1	0	0
Iowa	4	163	40.8	61	2	0	1
Alabama	9	411	45.7	54	1	1	1
Totals	57	2434	42.7	61	21	10	17



#### HARTBARGER'S GAME-BY-GAME STATISTICS (CONT'D)

2016							
PUNTING	NO.	YDS	AVG	LG	120	I10	50+
Furman	3	134	44.7	58	3	2	1
Notre Dame	7	266	38.0	42	2	2	0
Wisconsin	3	153	51.0	57	1	0	2
Indiana	5	197	39.4	59	1	1	1
BYU	5	189	37.8	42	0	0	0
Northwestern	5	231	46.2	61	3	2	1
Maryland	4	131	32.8	46	4	1	0
Michigan	1	49	49.0	49	0	0	0
Illinois	4	146	36.5	44	2	2	0
Rutgers	5	199	39.8	48	1	0	0
Ohio State	7	284	40.6	53	2	1	1
Penn State	5	232	46.4	58	1	0	1
Totals	54	2211	40.9	61	20	11	7
2017							
PUNTING	NO.	YDS	AVG	LG	120	I10	50+
Bowling Green	6	294	49.0	57	3	1	3
Western Michigan	6	232	38.7	47	2	2	0
Notre Dame	3	147	49.0	57	0	2	1
Totals	15	673	44.9	57	5	3	4



**CAREER NOTES:** Third-year player expects to be a significant contributor on the offensive line at left guard this season for the Spartans.

**2017 SEASON (SOPHOMORE):** Started all three games at left guard . . . tied for team lead with 88 snaps against Notre Dame . . . recorded seven knockdowns against WMU, including three dominators in playing the third-most snaps with 70 . . . tied for the most snaps on the offensive line with 78 plays against BGSU.





**CAREER NOTES:** Fifth-year senior expects to receive his share of carries in the back-field . . . experienced tailback has rushed for 1,112 yards and 13 touchdowns on 233 carries . . . also has 24 catches for 178 yards and one touchdown . . . has played in 31 career games, including 11 starts . . . member of the team's Eagles leadership council . . . attended the same high school that produced former Spartan All-Big Ten safety Otis Wiley (2005-08).

**2017 SEASON (SENIOR):** Caught first career TD on career-long 25-yard catch and run for score vs. Notre Dame, adding a 5-yard reception to finish with 30 yards receiving to go with 22 yards rushing on six carries . . . started Western Michigan game, rushing eight times for 35 yards . . . rushed for 40 yards on nine carries in opener against Bowling Green, with a long of 16 yards.

#### HOLMES' CAREER HIGHS

Carries: 22, vs. Nebraska (11/7/15) Rushing Yards: 117, vs. Nebraska (11/7/15) Rushing Touchdowns: 2, twice (last vs. Notre Dame, 9/17/16) Rush: 73, vs. Notre Dame (9/17/16) Receptions: 4, vs. BYU (10/8/16) Reception: 25, vs. Notre Dame (9/23/17) Receiving Yards: 36, vs. Penn State (11/28/15) Receiving Touchdowns: 1, vs. Notre Dame (9/23/17)

#### HOLMES' STATISTICS

HOLMED ON							
RUSHING	G/GS	ATT	YDS.	AVG.	TD	LG	YPG
2014	3/0	15	44	2.9	0	8	14.7
2015	13/7	110	540	4.9	8	43	41.5
2016	12/2	91	431	4.7	5	73	35.9
2017	3/2	23	97	4.2	0	16	32.3
Career	31/11	239	1,112	4.7	13	73	35.9
RECEIVING	REC.	YDS.	AVG.	TD	LG	YPG	
2014	0	0	0.0	0	0	0.0	
2015	10	92	9.2	0	24	7.1	
2016	11	48	4.4	0	9	4.0	
2017	3	38	12.7	1	25	12.7	
Career	24	178	7.4	1	25	5.7	
ALL PURPOSE	RUSH	REC	PR	KR	TOTAL	YPG	
2014	44	0	0	0	44	14.7	
2015	540	92	0	0	632	48.6	
2016	431	48	0	0	479	39.9	
2017	97	38	0	0	135	45.0	
TOTAL	1,112	178	0	0	1,290	41.6	

<u>HOLMES' GAME-E</u> 2015	BY-GAMI	E STATIST	<u>FICS</u>	
RUSHING	ATT	YDS	TD	LG
Western Michigan	9	54	1	20
Oregon	,	-DNP-		20
Air Force	3	7	0	5
Central Michigan	4	22	2	11
Purdue	0	0	0	0
Rutgers	5	37	0	30
Michigan	8	33	0	7
Indiana	10	39	1	22
Nebraska	22	117	1	43
Maryland	18	83	1	14
Ohio State	14	65	1	14
Penn State	12	64	1	10
Iowa	3	13	0	10
Alabama	2	6	0	5
Totals	110	540	8	43
2016				
RUSHING	ATT	YDS	TD	LG
Furman	0	0	0	0
Notre Dame	13	100	2	73
Wisconsin	1	0	0	0
Indiana	9	51	0	22
BYU	15	57	1	16
Northwestern	5	5	0	3
Maryland	13	59	1	26
Michigan	6	14	0	5
Illinois	12	78	1	20
Rutgers	9	52	0	25
Ohio State	2	-8	0	1
Penn State	6	23	0	8
Totals	91	431	5	7
2017 Rushing	ATT	YDS	TD	LG
Bowling Green	9 9	40	0	15
Western Michigan	9	40 35	0	13
Notre Dame	8 6	35 22	0	6
Totals	23	22 97	0	0 15
10(015	23	71	U	15





CAREER NOTES: Second-year player will be relied upon in the passing game in 2017 ... led all receivers with eight catches for 168 yards in the Green-White spring game.

2017 SEASON (SOPHOMORE): Has started all three games this season, including making first start of career against Bowling Green . . . has topped career-high receptions in two of the three games this season . . . had banner day against Notre Dame, posting career-highs for receptions (5) and yards (69), averaging 13.8 ypc with a season-long of 22 yards; also threw first career pass, completing 5-yard pass to Brian Lewerke on double pass . . . snared three catches for 41 yards (13.7 avg.) with a long of 21 yards in BGSU game.

#### JACKSON'S CAREER HIGHS

Receptions: 5, vs. Notre Dame (9/23/17) Receiving yards: 69, vs. Notre Dame (9/23/17) Touchdowns: 1, vs. Rutgers (11/12/16)

#### JACKSON'S STATISTICS

RECEIVING	G/GS	REC.	YDS.	AVG.	TD	LG	YPG
2016	9/0	5	89	17.8	1	50	9.9
2017	3/3	8	110	13.8	0	22	36.7
Career	12/1	13	199	15.3	1	50	16.6

#### JACKSON'S GAME-BY-GAME STATISTICS

2017				
RECEIVING	NO.	YDS	TD	LG
Bowling Green	3	41	0	21
Western Michigan	0	0	0	0
Notre Dame	5	69	0	22
Totals	8	110	0	22



CAREER NOTES: Second-year player will compete for playing time along the interior of the defensive line.

2017 SEASON (REDSHIRT FRESHMAN): Has seen action in all three games, including making Spartan debut against Bowling Green, one of 18 true freshmen and redshirt freshmen to see action in their first collegiate game . . . posted two tackles against Western Michigan . . . registered 12 production points, leading the defensive line, after posting one tackle and one QB hurry . . . collected team "Burst of the Week" and "Defensive Attack Force Player of the Week" awards.

#### N. JONES' CAREER HIGHS

Tackles: 2, vs. Western Michigan (9/9/17)

## N. JONES' STATISTICS

	G/GS	UT	AT	TM	TFL	SACKS	INT	PBU	FR	FF
2017	3/0	0	3	3	0-0	0-0	0-0	0	0	0



CAREER NOTES: Fifth-year senior can play any linebacker position . . . has 62 tackles, including five for losses, in 35 career games, including four starts . . . member of the team's Eagles leadership council . . . brother Eric Thatcher played safety at Pittsburgh (2005-08).

2017 SEASON (SENIOR): Has seven tackles in two games of action . . . logged three tackles in Western Michigan game . . . posted four stops against Bowling Green.

#### S. JONES' CAREER HIGHS

Tackles: 13, vs. BYU (10/8/16) Tackles for loss: 2, vs. Wisconsin (9/24/16)

	G/GS	UT	AT	ΤM	TFL	SACKS	INT	PBU	FR	FF
2014	8/0	2	2	4	0-0	0-0	0-0	0	0	0
2015	13/1	12	11	23	1.5-2	0-0	0-0	0	0	2
2016	12/3	9	19	28	3.5-15	1.0-7	0-0	0	0	1
2017	2/0	3	4	7	0-0	0-0	0-0	0	0	0
Career	35/4	26	46	62	5-17	1.0-7	0-0	0	0	3

#### S. JONES' GAME-BY-GAME STATISTICS

2016									
DEFENSE	UT	AT	ΤM	TFL	SACKS	INT	PBU	FR	FF
Furman	0	0	0	0-0	0-0	0-0	0	0-0	0
Notre Dame	1	0	1	0-0	0-0	0-0	0	0-0	0
Wisconsin	2	4	6	2.0-7	0.5-3	0-0	0	0-0	0
Indiana	2	2	4	0-0	0-0	0-0	0	0-0	1
BYU	3	10	13	0-0	0-0	0-0	0	0-0	0
Northwestern	0	0	0	0-0	0-0	0-0	0	0-0	0
Maryland	0	2	2	0-0	0-0	0-0	0	0-0	0
Michigan	0	0	0	0-0	0-0	0-0	0	0-0	0
Illinois	0	0	0	0-0	0-0	0-0	0	0-0	0
Rutgers	0	0	0	0-0	0-0	0-0	0	0-0	0
Ohio State	0	1	1	0.5-4	0.5-4	0-0	0	0-0	0
Penn State	1	0	1	1-4	0-0	0-0	0	0-0	0
Totals	9	19	28	3.5-15	1-7	0-0	0	0-0	1
2017									
DEFENSE	UT	AT	ТМ	TFL	SACKS	INT	PBU	FR	FF
Bowling Green	2	2	4	0-0	0-0	0-0	0	0-0	0
Western Michigan	1	2	3	0-0	0-0	0-0	0	0-0	0
Notre Dame	n		-	-DNP-	0.0		0	0.0	0
Totals	3	4	7	0-0	0-0	0-0	0	0-0	0





**CAREER NOTES:** Talented second-year player saw action at both cornerback and wide receiver during spring practice . . . had three catches for 70 yards, including a 17-yard TD reception, in the spring game . . . could contribute on both sides of the ball in 2017 after transitioning from wide receiver to cornerback as a freshman last season, but is expected to contend for starting spot on defense at cornerback.

2017 SEASON (SOPHOMORE): Posted career-high five tackles against Notre Dame, including half a tackle for loss . . . logged one stop in Western Michigan game . . . tallied one QB hurry against Bowling Green.

#### LAYNE'S CAREER HIGHS

Tackles: 5, vs. Notre Dame (9/23/17) Interceptions: 1, vs. Northwestern (10/15/16)

#### LAYNE'S STATISTICS

	G/GS	UT	AT	TM	TFL	SACKS	INT	PBU	FR	FF
2016	9/5	11	7	18	1.5-7	0-0	1-43	1	0	0
2017	3/0	3	3	6	0.5-2	0-0	0-0	0	0	0
Career	12/5	14	10	24	2.0-9	0-0	1-43	1	0	0

#### LAYNE'S GAME-BY-GAME STATISTICS

2016									
DEFENSE	UT	AT	ТМ	TFL	SACKS	INT	PBU	FR	FF
Furman				-DNP-					
Notre Dame				-DNP-					
Wisconsin				-DNP-					
Indiana	0	0	0	0-0	0-0	0-0	0	0-0	0
BYU	0	0	0	0-0	0-0	0-0	0	0-0	0
Northwestern	1	2	3	0-0	0-0	1-43	0	0-0	0
Maryland	2	2	4	0-0	0-0	0-0	0	0-0	0
Michigan	2	0	2	0-0	0-0	0-0	0	0-0	0
Illinois	1	0	1	0-0	0-0	0-0	0	0-0	0
Rutgers	1	2	3	1.5-7	0-0	0-0	0	0-0	0
Ohio State	1	1	2	0-0	0-0	0-0	0	0-0	0
Penn State	3	0	3	0-0	0-0	0-0	0	0-0	0
Totals	11	7	18	1.5-7	0-0	1-43	0	0-0	0
2017									
DEFENSE	UT	AT	ТМ	TFL	SACKS	INT	PBU	FR	FF
Bowling Green	0	0	0	0-0	0-0	0-0	0	0-0	0
Western Michigan	1	0	1	0-0	0-0	0-0	0	0-0	0
Notre Dame	2	3	5	0.5-2	0-0	0-0	0	0-0	0
Totals	3	3	6	0.5-2	0-0	0-0	0	0-0	0



**CAREER NOTES:** Third-year player is in his first season as the starting quarterback . . . member of the team's Eagles leadership council . . . suffered season-ending injury (broken tibia) in the fourth quarter of the Michigan game last season but fully participated in spring practice . . . has played in seven career games, including five starts . . . has completed 60 percent of his passes (97-of-162) in his career for 1,132 yards, eight touchdowns and three interceptions.

2017 SEASON (SOPHOMORE): Leads the B1G and ranks 17th in FBS in total offense (319.0 ypg) . . . also ranks among the Big Ten leaders in passing (third at 250.3 ypg.) and passing efficiency (eighth with 138.0 rating) . . . has completed 66-of-105 passes (.629) for 751 yards, six touchdowns and two interceptions . . . has already exceeded last season's passing and rushing totals with 751 yards passing and 206 yards rushing through three games, topping last year's 381 yards passing and 149 yards rushing in four games, nearly matching last season's total with 340 yards in the Notre Dame alone ... leads team in rushing (206 yards on 26 carries; 68.7 ypg.) ... had another careerhigh topping game against Notre Dame, throwing for a career-high 340 passing yards, tied for the 18th most passing yards in a single game in MSU history . . . the career-high 396 yards of total offense (340 passing, 56 rushing) was the fourth-highest single-game total in the school record book . . . also set a career high in pass completions (31) and pass attempts (51) . . . the 31 pass completions are tied for the fifth most in MSU history and the 51 completions are seventh most . . . added a 5-yard catch on a double-pass from Trishton Jackson . . . had a banner day against Western Michigan, running for a career-high 81 yards, the most by a Spartan quarterback since Drew Stanton had 83 against Purdue in Nov. 4, 2006 . . . scored his first career rushing touchdown on a 61-yard run in the first quarter, the longest TD run by a Spartan quarterback since Charlie Baggett on Oct. 27, 1973 vs. Purdue (69 yards) . . . it tied the longest rush by a Spartan QB since Damon Dowdell also had a 61-yard run against Wisconsin on Nov. 13, 2004 . . . also had a 1-yard TD run in the third quarter . . . became the first Spartan QB to record two rushing TDs in a single game since Drew Stanton in 2006 against Eastern Michigan (Sept. 9) . . . finished with 242 yards of total offense, as he was 13-of-21 passing for 161 yards and one touchdown . . . started season opener against Bowling Green and recorded career highs in passing yards (250), completions (22), attempts (33), passing touchdowns (3), total offense (319 yards) and longest pass (40) in earning his first career win as a starting guarterback . . . also rushed eight times for 69 yards . . . collected team "Burst of the Week" award.

#### LEWERKE'S CAREER HIGHS

Pass Attempts: 51, vs. Notre Dame (9/23/17) Pass Completions: 31, vs. Notre Dame (9/23/17) Passing Yards: 340, vs. Notre Dame (9/23/17) Passing TDs: 3, vs. Bowling Green (9/2/17) Longest Pass: 40, vs. Bowling Green (9/2/17) Rushing Yards: 81, vs. Western Michigan (9/9/17) Longest Rush: 61, vs. Western Michigan (9/9/17) Rushing TDs: 2, vs. Western Michigan (9/9/17)

#### LEWERKE'S STATISTICS

	L 0 0 17		5							
PASSING	G/GS	COMF	P ATT	IN	IT	PCT	YDS	YPG	TD	LG
2016	4/2	31	57	1		.544	381	95.2	2	34
2017	3/3	66	105	2		.629	751	250.3	6	40
Career	7/5	97	162	3		.599	1,132	161.7	8	40
RUSHING	NC	). '	YDS.	AVG.	TD	LG	YPG			
2016	21		149	7.1	0	24	37.2			
2017	26		206	7.9	2	61	68.7			
Career	47		355	7.6	2	61	50.7			



### LEWERKE'S GAME-BY-GAME STATISTICS

2016 PASSING Furman Notre Dame	COMP	ATT	INT -DNP- -DNP-		YDS	TD	LC
Wisconsin Indiana BYU	2	4	0 -DNP- -DNP-	.500	26	0	16
Northwestern	12	19	0	.632	99	1	33
Maryland	11	24	1	.458	156	0	24
Michigan Illinois Rutgers Ohio State Penn State	6	10	-DNP- -DNP-	.600 Injury- Injury- Injury- Injury-		1	34
Totals	31	57	1	.544	381	2	34
2017							
PASSING	COMP	ATT	INT	PCT	YDS	TD	L
Bowling Green	22	33	0	.667	250	3	4(
Western Michigan	13	21	1	.619	161	1	25
Notre Dame	31	55	1	.608	340	2	2
Totals	66	105	2	.629	751	6	4(
Totals <u>LEWERKE'S GA</u>			_			6	4(
LEWERKE'S GA			_			6	40
<u>LEWERKE'S GA</u> 2016 RUSHING		<u>Game :</u> Ye	STATIST	ICS (CC		6	40
<u>LEWERKE'S GA</u> 2016 RUSHING Furman	ME-BY-	<u>Game :</u> Ye -D	STATIST S T NP-	ICS (CC	<u>ONT'D)</u>	6	40
LEWERKE'S GA 2016 RUSHING Furman Notre Dame	<u>ME-BY-</u>	GAME S YE -D -D	STATIST DS T NP- NP-	<u>ICS (CC</u> D	<u>DNT'D)</u> LG	6	40
LEWERKE'S GA 2016 RUSHING Furman Notre Dame Wisconsin	ME-BY-	GAME S -D -D 16	STATIST DS T NP- NP- 0	<u>ICS (CC</u> D	<u>ONT'D)</u>	6	40
LEWERKE'S GA 2016 RUSHING Furman Notre Dame Wisconsin Indiana	<u>ME-BY-</u>	GAME : -D -D 16 -D	STATIST DS T NP- NP- 0 NP- 0	<u>ICS (CC</u> D	<u>DNT'D)</u> LG	6	40
LEWERKE'S GA 2016 RUSHING Furman Notre Dame Wisconsin Indiana BYU	<u>ME-BY-(</u> ATT 1	<u>GAME 9</u> -D -D 16 -D -D -D	STATIST DS T NP- NP- 0 NP- NP- NP-	ics (co	<u>DNT'D)</u> LG 16	6	40
LEWERKE'S GA 2016 RUSHING Furman Notre Dame Wisconsin Indiana BYU Northwestern	<u>ME-BY-(</u> ATT 1 7	<b>GAME :</b> -D -D 16 -D -D 30	STATIST NP- NP- 0 NP- NP- 0 NP- 0	ICS (CC	<u>DNT'D)</u> LG 16 24	6	40
LEWERKE'S GA 2016 RUSHING Furman Notre Dame Wisconsin Indiana BYU Northwestern Maryland	<u>ME-BY-(</u> ATT 1 7 10	GAME : -D -D 16 -D -D 30 79	STATIST NP- NP- NP- NP- NP- 0 0 0	ICS (CC	<u>DNT'D)</u> LG 16 24 18	6	40
LEWERKE'S GA 2016 RUSHING Furman Notre Dame Wisconsin Indiana BYU Northwestern Maryland Michigan	<u>ME-BY-(</u> ATT 1 7	GAME : -D -D 16 -D -D 30 79 24	STATIST NP- NP- NP- NP- NP- 0 0 0 0 0	I <u>CS (CC</u>	<u>DNT'D)</u> LG 16 24	6	40
LEWERKE'S GA 2016 RUSHING Furman Notre Dame Wisconsin Indiana BYU Northwestern Maryland Michigan Illinois	<u>ME-BY-(</u> ATT 1 7 10	GAME : -D -D 16 -D -D 30 79 24 -D	STATIST NP- NP- NP- NP- NP- 0 0 0 0 0 0 0 0	ICS (CC D	<u>DNT'D)</u> LG 16 24 18	6	40
LEWERKE'S GA 2016 RUSHING Furman Notre Dame Wisconsin Indiana BYU Northwestern Maryland Michigan Illinois Rutgers	<u>ME-BY-(</u> ATT 1 7 10	GAME : -D -D 16 -D -D 30 79 24 -D -D	STATIST NP- NP- NP- NP- NP- 0 0 0 NP-INJUI NP-INJUI	ICS (CC D R R R - R - R - R -	<u>DNT'D)</u> LG 16 24 18	6	40
LEWERKE'S GA 2016 RUSHING Furman Notre Dame Wisconsin Indiana BYU Northwestern Maryland Michigan Illinois Rutgers Ohio State	<u>ME-BY-(</u> ATT 1 7 10	GAME 9 -D -D 16 -D -D 30 79 24 -D -D -D -D -D	STATIST SS T NP- NP- NP- NP- NP- NP-INJUI NP-INJUI NP-INJUI NP-INJUI	ICS (CC D R R R R R R R R R R R R R R R R R R	<u>DNT'D)</u> LG 16 24 18	6	40
LEWERKE'S GA 2016 RUSHING Furman Notre Dame Wisconsin Indiana BYU Northwestern Maryland Michigan Illinois Rutgers Ohio State Penn State	ME-BY- ATT 1 7 10 3	GAME 9 -D -D 16 -D -D 30 79 24 -D -D -D -D -D -D -D -D -D -D -D -D -D	STATIST SS T NP- NP- NP- NP- NP-INJUI NP-INJUI NP-INJUI NP-INJUI NP-INJUI	ICS (CC D R R R R R R R R R R R R R R R R R R	<u>DNT'D)</u> LG 16 24 18 24	6	40
LEWERKE'S GA 2016 RUSHING Furman Notre Dame Wisconsin Indiana BYU Northwestern Maryland Michigan Illinois Rutgers Ohio State	<u>ME-BY-(</u> ATT 1 7 10	GAME 9 -D -D 16 -D -D 30 79 24 -D -D -D -D -D	STATIST SS T NP- NP- NP- NP- NP-INJUI NP-INJUI NP-INJUI NP-INJUI NP-INJUI	ICS (CC D R R R R R R R R R R R R R R R R R R	<u>DNT'D)</u> LG 16 24 18	6	4(
LEWERKE'S GA 2016 RUSHING Furman Notre Dame Wisconsin Indiana BYU Northwestern Maryland Michigan Illinois Rutgers Ohio State Penn State Totals 2017	ME-BY-4 ATT 1 7 10 3 21	SAME :           -D           -D           16           -D           300           79           24           -D           -D           -D           10           11	STATIST NP- NP- 0 NP- NP- 0 0 0 NP-INJUI NP-INJUI NP-INJUI NP-INJUI NP-INJUI NP-INJUI 9 0 0	ICS (CC D 2 2 2 2 2 2 2 2 2 2 2 2 2 2 2 2 2 2	DNT'D) LG 16 24 18 24 24 24	6	4(
LEWERKE'S GA 2016 RUSHING Furman Notre Dame Wisconsin Indiana BYU Northwestern Maryland Michigan Illinois Rutgers Ohio State Penn State Totals 2017 RUSHING	ME-BY-4 ATT 1 7 10 3 21 ATT	GAME : -D -D 16 -D -D 30 79 24 -D -D -D -D 14 YE	STATIST NP- NP- 0 NP- NP- 0 0 NP-INJUI NP-INJUI NP-INJUI NP-INJUI NP-INJUI NP-INJUI NP-INJUI NP-INJUI	ICS (CC D 2 2 2 2 2 2 2 2 2 2 2 2 2 2 2 2 2 2	DNT'D) LG 16 24 18 24 24 24 24	6	4(
LEWERKE'S GA 2016 RUSHING Furman Notre Dame Wisconsin Indiana BYU Northwestern Maryland Michigan Illinois Rutgers Ohio State Penn State Totals 2017 RUSHING Bowling Green	ME-BY-4 ATT 1 7 10 3 21 ATT 8	GAME : -D -D 16 -D -D 30 79 24 -D -D -D -D 14 YE 69	STATIST NP- NP- NP- NP- NP- NP- NP-INJUI NP-INJUI 9 0 NP-INJUI 9 0 NP-INJUI 9 0	ICS (CC D R R R R R R R R R R R R R R R R R R	DNT'D) LG 16 24 18 24 24 24 24 24 24	6	4
LEWERKE'S GA 2016 RUSHING Furman Notre Dame Wisconsin Indiana BYU Northwestern Maryland Michigan Illinois Rutgers Ohio State Penn State Totals 2017	ME-BY-4 ATT 1 7 10 3 21 ATT	GAME : -D -D 16 -D -D 30 79 24 -D -D -D -D 14 YE	STATIST NP- NP- 0 NP- NP- 0 0 NP-INJUI NP-INJUI NP-INJUI NP-INJUI NP-INJUI NP-INJUI NP-INJUI NP-INJUI	ICS (CC D RY- RY- RY- RY- RY- RY- D	DNT'D) LG 16 24 18 24 24 24 24	6	4(

Totals

26

206

2

61



CAREER NOTES: Fourth-year player has 712 rushing yards and six rushing touchdowns on 169 carries in 24 career games, including six starts . . . will compete for carries in Michigan State's backfield.

**2017 SEASON (JUNIOR):** Had four carries for 10 yards to go with two catches for 7 yards against Notre Dame . . . rushed eight times for 28 yards vs. Western Michigan and added a 3-yard catch . . . scored MSU's first rushing TD of the Bowling Green game, giving the Spartans the lead that they would not relinquish on a 7-yard scamper up the middle, finishing with 10 carries for 54 yards (5.4 avg.) . . also had tackle on special teams.

#### LONDON'S CAREER HIGHS

Carries: 18, vs. Oregon (9/12/15) Rushing Yards: 103, vs. Oregon (9/12/15) Rushing Touchdowns: 2, twice, (last vs. Rutgers, 11/12/16)

#### LONDON'S STATISTICS

	00					
G/GS	ATT	YDS.	AVG.	TD	LG	YPG
11/6	119	500	4.2	3	62	45.5
10/0	28	120	4.3	2	24	12.0
3/0	22	92	4.2	1	11	30.7
24/6	169	712	4.2	6	62	29.7
	G/GS 11/6 10/0 3/0	G/GS         ATT           11/6         119           10/0         28           3/0         22	G/GSATTYDS.11/611950010/0281203/02292	G/GS         ATT         YDS.         AVG.           11/6         119         500         4.2           10/0         28         120         4.3           3/0         22         92         4.2	G/GS         ATT         YDS.         AVG.         TD           11/6         119         500         4.2         3           10/0         28         120         4.3         2           3/0         22         92         4.2         1	G/GS         ATT         YDS.         AVG.         TD         LG           11/6         119         500         4.2         3         62           10/0         28         120         4.3         2         24           3/0         22         92         4.2         1         11

#### LONDON'S GAME-BY-GAME STATISTICS

2015				
RUSHING	ATT	YDS	TD	LG
Western Michigan	13	59	2	24
Oregon	18	103	0	62
Air Force	17	40	0	11
Central Michigan	15	73	1	12
Purdue	17	97	0	18
Rutgers	15	27	0	8
Michigan		-DNP-INJ	URED-	
Indiana		-DNP-INJ		
Nebraska		-DNP-INJ		
Maryland	4	6	0	4
Ohio State	2	4	0	3
Penn State	1	20	0	20
lowa	12	60	0	12
Alabama	5	11	0	8
Totals	119	500	3	62
2016				
RUSHING	ATT	YDS	TD	LG
Furman	5	14	0	5
Notre Dame	0	0	0	0
Wisconsin	1	6	0	6
Indiana	7	39	0	24
BYU	1	4	0	4
Northwestern	3	6	0	2
Maryland	•	-DNP-	•	•
Michigan	0	0	0	0
Illinois	2	-1	0	0
Rutgers	9	52	2	14
Ohio State	0	0	0	0
Penn State		-DNP-		~ .
Totals	28	120	2	24
2017				
RUSHING	ATT	YDS	TD	LG
Bowling Green	10	54	1	11
Western Michigan	8	28	0	8
Notre Dame	4	10	0	3
Totals	22	92	1	11





CAREER NOTES: Fourth-year player was awarded a scholarship in the spring . . . will compete for playing time at fullback.

**2017 SEASON (JUNIOR):** Has played in all three games . . . made first career start in Western Michigan game, helping block for offense that totaled 296 rushing yards.



**CAREER NOTES:** Third-year player and two-year letterwinner will compete for a starting role at safety... member of the team's Eagles leadership council... has 46 tackles, two pass break-ups and one interception in 24 career games, including six starts... father John was a four-year letterwinner at Michigan State (1985-88) and earned first-team All-Big Ten honors as a safety twice (1987-88).

**2016 SEASON (JUNIOR):** Posted two tackles against Western Michigan . . . played in Bowling Green game.

#### MILLER'S CAREER HIGHS

Tackles: 7, vs. Michigan (10/29/16) Tackles for loss: 1, vs. Michigan (10/17/15) Interceptions: 1, vs. Indiana (10/24/15) Pass Break-Ups: 2, vs. Michigan (10/29/16)

#### MILLER'S STATISTICS

	S STATIS									
	G/GS	UT	AT	TM	TFL	SACKS	5 INT	PBU	FR	FF
2015	12/4	16	8	24	1-1	0-0	1-0	0	0	0
2016	10/2	12	8	20	0-0	0-0	0-0	2	0	0
2017	2/0	2	0	2	0-0	0-0	0-0	0	0	0
Career	24/6	30	16	46	1-1	0-0	1-0	2	0	0
<u>MILLER'S</u> 2015	S GAME	-BY-G	AME	STATIS	STICS					
DEFENSE Western M Oregon	ichigan	UT	AT	ТМ	TFL -DNP- -DNP-	SACKS	INT	PBU	FR	FF
Air Force		0	0	0	0-0	0-0	0-0	0	0-0	0
Central Mic	chigan	1	1	2	0-0	0-0	0-0	0	0-0	0
Purdue	Jingun	0	0	0	0-0	0-0	0-0	0	0-0	0
Rutgers		1	0	1	0-0	0-0	0-0	0	0-0	0
Michigan		5	1	6	1-1	0-0	0-0	0	0-0	0
Indiana		3	3	6	0-0	0-0	1-0	0	0-0	0
Nebraska		3	1	4	0-0	0-0	0-0	0	0-0	Õ
Maryland		2	2	4	0-0	0-0	0-0	0	0-0	Õ
Ohio State		0	0	0	0-0	0-0	0-0	0	0-0	Õ
Penn State	<u>,</u>	1	Õ	1	0-0	0-0	0-0	0	0-0	Õ
lowa		0	0	0	0-0	0-0	0-0	0	0-0	0
Alabama		0	0	0	0-0	0-0	0-0	0	0-0	0
Totals		16	8	24	1-1	0-0	1-0	Ő	0-0	Ő
2016										
DEFENSE		UT	AT	ТМ	TFL	SACKS	INT	PBU	FR	FF
DEFENSE Furman		0	0	0	0-0	0-0	0-0	0	0-0	0
DEFENSE Furman Notre Dam	e	0 0	0 1	0 1	0-0 0-0	0-0 0-0	0-0 0-0	0 0	0-0 0-0	0 0
DEFENSE Furman Notre Dam Wisconsin	е	0 0 0	0 1 1	0 1 1	0-0 0-0 0-0	0-0 0-0 0-0	0-0 0-0 0-0	0 0 0	0-0 0-0 0-0	0 0 0
DEFENSE Furman Notre Dam Wisconsin Indiana	е	0 0 0 1	0 1 1 0	0 1 1 1	0-0 0-0 0-0 0-0	0-0 0-0 0-0 0-0	0-0 0-0 0-0 0-0	0 0 0 0	0-0 0-0 0-0 0-0	0 0 0 0
DEFENSE Furman Notre Dam Wisconsin Indiana BYU		0 0 0	0 1 1	0 1 1	0-0 0-0 0-0 0-0 0-0	0-0 0-0 0-0 0-0 0-0	0-0 0-0 0-0	0 0 0	0-0 0-0 0-0	0 0 0
DEFENSE Furman Notre Dam Wisconsin Indiana BYU Northweste		0 0 0 1	0 1 1 0	0 1 1 1	0-0 0-0 0-0 0-0 0-0 -DNP-IN	0-0 0-0 0-0 0-0 0-0 NJURED-	0-0 0-0 0-0 0-0	0 0 0 0	0-0 0-0 0-0 0-0	0 0 0 0
DEFENSE Furman Notre Dam Wisconsin Indiana BYU Northweste Maryland		0 0 0 1 1	0 1 1 0 1	0 1 1 2	0-0 0-0 0-0 0-0 -DNP-IN -DNP-IN	0-0 0-0 0-0 0-0 0-0 JJURED- JJURED-	0-0 0-0 0-0 0-0 0-0	0 0 0 0	0-0 0-0 0-0 0-0 0-0	0 0 0 0
DEFENSE Furman Notre Dam Wisconsin Indiana BYU Northweste Maryland Michigan		0 0 1 1	0 1 1 0 1	0 1 1 2 7	0-0 0-0 0-0 0-0 -DNP-IN -DNP-IN 0-0	0-0 0-0 0-0 0-0 0-0 JJURED- JJURED- 0-0	0-0 0-0 0-0 0-0 0-0	0 0 0 0 0	0-0 0-0 0-0 0-0 0-0	0 0 0 0
DEFENSE Furman Notre Dam Wisconsin Indiana BYU Northweste Maryland Michigan Illinois		0 0 1 1 4 0	0 1 1 0 1 3 0	0 1 1 2 7 0	0-0 0-0 0-0 0-0 -DNP-IN -DNP-IN 0-0 0-0	0-0 0-0 0-0 0-0 0-0 JJURED- JJURED- 0-0 0-0	0-0 0-0 0-0 0-0 0-0 0-0	0 0 0 0 0 2 0	0-0 0-0 0-0 0-0 0-0 0-0	0 0 0 0 0
DEFENSE Furman Notre Dam Wisconsin Indiana BYU Northweste Maryland Michigan Illinois Rutgers		0 0 1 1 1 4 0 2	0 1 1 0 1 3 0 0	0 1 1 2 7 0 2	0-0 0-0 0-0 0-0 -DNP-IN -DNP-IN 0-0 0-0 0-0	0-0 0-0 0-0 0-0 JJURED- JJURED- 0-0 0-0 0-0 0-0	0-0 0-0 0-0 0-0 0-0 0-0 0-0 0-0	0 0 0 0 0 2 0 0	0-0 0-0 0-0 0-0 0-0 0-0 0-0 0-0	0 0 0 0 0
DEFENSE Furman Notre Dam Wisconsin Indiana BYU Northweste Maryland Michigan Illinois Rutgers Ohio State	ern	0 0 1 1 1 4 0 2 1	0 1 1 0 1 3 0 0 0	0 1 1 2 7 0 2 1	0-0 0-0 0-0 0-0 -DNP-IN -DNP-IN 0-0 0-0 0-0 0-0 0-0	0-0 0-0 0-0 0-0 0-0 JJURED- JJURED- 0-0 0-0 0-0 0-0 0-0 0-0	0-0 0-0 0-0 0-0 0-0 0-0 0-0 0-0 0-0 0-0	0 0 0 0 0 0 0 0 0 0	0-0 0-0 0-0 0-0 0-0 0-0 0-0 0-0 0-0	0 0 0 0 0 0 0 0 0
DEFENSE Furman Notre Dam Wisconsin Indiana BYU Northweste Maryland Michigan Illinois Rutgers Ohio State Penn State	ern	0 0 1 1 4 0 2 1 3	0 1 1 0 1 3 0 0 0 2	0 1 1 2 7 0 2 1 5	0-0 0-0 0-0 -DNP-IN -DNP-IN 0-0 0-0 0-0 0-0 0-0 0-0	0-0 0-0 0-0 0-0 0-0 JJURED- JJURED- 0-0 0-0 0-0 0-0 0-0 0-0 0-0 0-0	0-0 0-0 0-0 0-0 0-0 0-0 0-0 0-0 0-0 0-0	0 0 0 0 0 0 0 0 0 0 0 0 0	0-0 0-0 0-0 0-0 0-0 0-0 0-0 0-0 0-0 0-0	0 0 0 0 0 0 0 0 0 0
DEFENSE Furman Notre Dam Wisconsin Indiana BYU Northweste Maryland Michigan Illinois Rutgers Ohio State	ern	0 0 1 1 1 4 0 2 1	0 1 1 0 1 3 0 0 0	0 1 1 2 7 0 2 1	0-0 0-0 0-0 0-0 -DNP-IN -DNP-IN 0-0 0-0 0-0 0-0 0-0	0-0 0-0 0-0 0-0 0-0 JJURED- JJURED- 0-0 0-0 0-0 0-0 0-0 0-0	0-0 0-0 0-0 0-0 0-0 0-0 0-0 0-0 0-0 0-0	0 0 0 0 0 0 0 0 0 0	0-0 0-0 0-0 0-0 0-0 0-0 0-0 0-0 0-0	0 0 0 0 0 0 0 0 0
DEFENSE Furman Notre Dam Wisconsin Indiana BYU Northweste Maryland Michigan Illinois Rutgers Ohio State Penn State	ern	0 0 1 1 4 0 2 1 3	0 1 1 0 1 3 0 0 0 2	0 1 1 2 7 0 2 1 5	0-0 0-0 0-0 -DNP-IN -DNP-IN 0-0 0-0 0-0 0-0 0-0 0-0	0-0 0-0 0-0 0-0 0-0 JJURED- JJURED- 0-0 0-0 0-0 0-0 0-0 0-0 0-0 0-0	0-0 0-0 0-0 0-0 0-0 0-0 0-0 0-0 0-0 0-0	0 0 0 0 0 0 0 0 0 0 0 0 0	0-0 0-0 0-0 0-0 0-0 0-0 0-0 0-0 0-0 0-0	0 0 0 0 0 0 0 0 0 0
DEFENSE Furman Notre Dam Wisconsin Indiana BYU Northweste Maryland Michigan Illinois Rutgers Ohio State Penn State Totals	ern	0 0 1 1 4 0 2 1 3	0 1 1 0 1 3 0 0 0 2	0 1 1 2 7 0 2 1 5	0-0 0-0 0-0 -DNP-IN -DNP-IN 0-0 0-0 0-0 0-0 0-0 0-0	0-0 0-0 0-0 0-0 0-0 JJURED- JJURED- 0-0 0-0 0-0 0-0 0-0 0-0 0-0 0-0	0-0 0-0 0-0 0-0 0-0 0-0 0-0 0-0 0-0 0-0	0 0 0 0 0 0 0 0 0 0 0 0 0	0-0 0-0 0-0 0-0 0-0 0-0 0-0 0-0 0-0 0-0	0 0 0 0 0 0 0 0 0 0
DEFENSE Furman Notre Dam Wisconsin Indiana BYU Northweste Maryland Michigan Illinois Rutgers Ohio State Penn State Totals 2017 DEFENSE	ern e	0 0 1 1 1 4 0 2 1 3 12	0 1 1 0 1 3 0 0 0 2 <b>8</b>	0 1 1 2 7 0 2 1 5 <b>20</b>	0-0 0-0 0-0 -DNP-IN -DNP-IN 0-0 0-0 0-0 0-0 0-0 0-0 0-0 0-0 0-0	0-0 0-0 0-0 0-0 0-0 JJURED- JJURED- 0-0 0-0 0-0 0-0 0-0 0-0 0-0 0-0 0-0 0	0-0 0-0 0-0 0-0 0-0 0-0 0-0 0-0 0-0 0-0	0 0 0 0 0 2 0 0 0 0 0 2	0-0 0-0 0-0 0-0 0-0 0-0 0-0 0-0 0-0 0-0	0 0 0 0 0 0 0 0 0 0 0 0 0
DEFENSE Furman Notre Dam Wisconsin Indiana BYU Northweste Maryland Michigan Illinois Rutgers Ohio State Penn State Totals 2017	em	0 0 1 1 4 0 2 1 3 12 UT	0 1 1 0 1 3 0 0 0 2 8 8	0 1 1 2 7 0 2 1 5 <b>20</b> TM	0-0 0-0 0-0 -DNP-IN -DNP-IN 0-0 0-0 0-0 0-0 0-0 0-0 0-0 0-0 0-0 0-	0-0 0-0 0-0 0-0 0-0 JJURED- JJURED- 0-0 0-0 0-0 0-0 0-0 0-0 0-0 0-0 0-0 0	0-0 0-0 0-0 0-0 0-0 0-0 0-0 0-0 0-0 0-0	0 0 0 0 0 0 0 0 0 2 PBU	0-0 0-0 0-0 0-0 0-0 0-0 0-0 0-0 0-0 0-0	0 0 0 0 0 0 0 0 0 0 0 0 0 0 0
DEFENSE Furman Notre Dam Wisconsin Indiana BYU Northweste Maryland Michigan Illinois Rutgers Ohio State Penn State Totals 2017 DEFENSE Bowling Gr	ern een ichigan	0 0 1 1 4 0 2 1 3 12 UT 0	0 1 1 0 1 3 0 0 0 2 8 8 AT 0	0 1 1 2 7 0 2 1 5 <b>20</b> <b>TM</b> 0	0-0 0-0 0-0 -DNP-IN -DNP-IN 0-0 0-0 0-0 0-0 0-0 0-0 0-0 0-0 0-0 0-	0-0 0-0 0-0 0-0 0-0 JJURED- JJURED- 0-0 0-0 0-0 0-0 0-0 0-0 0-0 0	0-0 0-0 0-0 0-0 0-0 0-0 0-0 0-0 0-0 0-0	0 0 0 0 0 0 0 0 0 2 <b>PBU</b> 0	0-0 0-0 0-0 0-0 0-0 0-0 0-0 0-0 0-0 0-0	0 0 0 0 0 0 0 0 0 0 0 0 0 0 0
DEFENSE Furman Notre Dam Wisconsin Indiana BYU Northweste Maryland Michigan Illinois Rutgers Ohio State Penn State Totals 2017 DEFENSE Bowling Gr Western M	ern een ichigan	0 0 1 1 4 0 2 1 3 12 UT 0	0 1 1 0 1 3 0 0 0 2 8 8 AT 0	0 1 1 2 7 0 2 1 5 <b>20</b> <b>TM</b> 0	0-0 0-0 0-0 -DNP-IN -DNP-IN 0-0 0-0 0-0 0-0 0-0 0-0 0-0 0-0 0-0 0-	0-0 0-0 0-0 0-0 0-0 JJURED- JJURED- 0-0 0-0 0-0 0-0 0-0 0-0 0-0 0	0-0 0-0 0-0 0-0 0-0 0-0 0-0 0-0 0-0 0-0	0 0 0 0 0 0 0 0 0 2 <b>PBU</b> 0	0-0 0-0 0-0 0-0 0-0 0-0 0-0 0-0 0-0 0-0	0 0 0 0 0 0 0 0 0 0 0 0 0 0 0





**CAREER NOTES:** Fourth-year player and two-year letterwinner is listed as one of the starting safeties on the depth chart . . . has 43 tackles in 25 career games with four starts . . . member of the team's Eagles leadership council . . . two-time Academic All-Big Ten selection . . . father Jim was a four-year letterman at Michigan State (1981-84), earning first-team All-Big Ten honors as a linebacker as a senior, and spent nine years in the National Football League with the Chicago Bears (1985-93; Super Bowl XX Champions in 1986) and Green Bay Packers (1993) . . . brother Mike played linebacker at Boston College (three-year letterman; 2007, 2009-10) . . . sister Anna was a three-year letterwinner on the Spartan women's basketball team (2012-14).

2017 SEASON (JUNIOR): Started at field safety in all three games...recorded careerhigh and game-best 11 tackles against Notre Dame, his first double-digit tackle outing of career...logged seven stops in WMU game, adding 1.5 tackles for loss and one pass break-up, finishing with 18 production points to rank second among defensive backs and fourth on the defense.

#### MORRISSEY'S CAREER HIGHS

Tackles: 11, vs. Notre Dame (9/23/17) Pass Break-Ups: 1, twice, (last vs. Western Michigan, 9/9/17)

#### MORRISSEY'S STATISTICS

	G/GS	UT	AT	ТМ	TFL	SACKS	INT	PBU	FR	FF
2015	12/0	3	2	5	0-0	0-0	0-0	0	0	0
2016	10/1	12	8	20	0-0	0-0	0-0	1	0	0
2017	3/3	9	9	18	1.5-4	0-0	0-0	1	0	0
Career	25/4	24	19	43	1.5-4	0-0	0-0	2	0	0

#### MORRISSEY'S GAME-BY-GAME STATISTICS

2016										
DEFENSE	UT	AT	ТΜ	TFL	SACKS	INT	PBU	FR	FF	
Furman	0	0	0	0-0	0-0	0-0	0	0-0	0	
Notre Dame	2	0	2	0-0	0-0	0-0	0	0-0	0	
Wisconsin	1	0	1	0-0	0-0	0-0	0	0-0	0	
Indiana	0	0	0	0-0	0-0	0-0	0	0-0	0	
BYU	0	1	1	0-0	0-0	0-0	0	0-0	0	
Northwestern	3	2	5	0-0	0-0	0-0	0	0-0	0	
Maryland	0	0	0	0-0	0-0	0-0	0	0-0	0	
Michigan	2	0	0	0-0	0-0	0-0	0	0-0	0	
Illinois	3	5	8	0-0	0-0	0-0	1	0-0	0	
Rutgers	1	0	0	0-0	0-0	0-0	0	0-0	0	
Ohio State				-DNP-I	NJURED-					
Penn State				-DNP-I	NJURED-					
Totals	12	8	20	0-0	0-0	0-0	1	0-0	0	
2017										
DEFENSE	UT	AT	ТМ	TFL	SACKS	INT	PBU	FR	FF	
Bowling Green	0	0	0	0-0	0-0	0-0	0	0-0	0	
Western Michigan	4	3	7	1.5-4	0-0	0-0	1	0-0	0	
Notre Dame	5	6	11	0-0	0-0	0-0	0	0-0	0	
Totals	9	9	18	1.5-4	0-0	0-0	1	0-0	0	



CAREER NOTES: First-year player expected to contribute immediately at wide receiver as well as punt and kick returner.

**2017 (FRESHMAN):** Has played in all three games so far this season, making Spartan debut in Bowling Green game, one of 18 true freshmen and redshirt freshmen saw action in their first collegiate game. . . . had two punt returns for 18 yards with a long of 15 yards vs. Western Michigan . . . had a 5-yard catch for his first reception as a Spartan in BGSU game.

#### **NELSON'S CAREER HIGHS**

Receptions: 1, vs. Bowling Green (9/2/17) Receiving yards: 5, vs. Bowling Green (9/2/17) Punt returns: 2, vs. Western Michigan (9/9/17) Punt return yards: 15, vs. Western Michigan (9/9/17)

#### NELSON'S STATISTICS

RECEIVING 2017	G/GS 3/0	REC.	<b>YDS</b> . 5	<b>AVG</b> . 5.0	<b>TD</b> 0	<b>LG</b> 5	<b>YPG</b> 1.7
PUNT RETURN 2017	S	ATT 2	<b>YDS</b> . 18	<b>AVG</b> . 9.0	TD 0	<b>LG</b> 15	
ALL PURPOSE 2017	RUSH 0	REC 5	<b>PR</b> 18	<b>KR</b> 0	TOTAL 23	<b>YPG</b> 11.5	
<u>NELSON'S GA</u> 2017	AME-BY	GAME	STATIST	<u>ICS</u>			
RECEIVING	N	0.	YDS	TD	LG		
Bowling Green	1		5	0	5		
Western Michiga	an O		0	0	0		
Totals	1		5	0	5		
ALL-PURPOSE	R	USH	REC	KR	PR	тот	
Bowling Green	0		5	0	0	5	
Western Michie	5		0	0	18	18	
Notre Dame	0		0	0	0	0	
Totals	0		5	0	18	23/7.7	ypg





**CAREER NOTES:** Fourth-year player expects to see time in the playing rotation along the interior of the defensive line . . . has seven tackles in nine career games . . . earned his first letter after playing in six games as a sophomore in 2016 . . . converted from fullback to defensive line during redshirt season and as redshirt freshman.

**2017 SEASON (JUNIOR):** Has five tackles in three games . . . registered one tackle against Notre Dame . . . doubled his career tackles total by posted career-high three tackles against Western Michigan . . . saw action in Bowling Green game, logging one tackle.

#### OWENS' CAREER HIGHS

Tackles: 3, vs. Western Michigan (9/9/17)

1

#### **OWENS' STATISTICS**

Totals

OWLIND	51/115	1105								
	G/GS	UT	AT	TM	TFL	SACKS	INT	PBU	FR	FF
2016	6/0	2	0	2	0-0	0-0	0-0	0	0	0
2017	3/0	1	4	5	0-0	0-0	0-0	0	0	0
Career	9/0	3	4	7	0-0	0-0	0-0	0	0	0
<b>OWENS</b>	GAME-E	3Y-GA	ME ST	ATIST	ICS					
2017										
DEFENSE	-	UT	AT	ΤM	TFL	SACKS	INT	PBU	FR	FF
Bowling G	ireen	1	0	1	0-0	0-0	0-0	0	0-0	0
Western N	/lichigan	0	3	3	0-0	0-0	0-0	0	0-0	0
Notre Dan	00	0	1	1	0-0	0-0	0-0	0	0-0	0
Noti o Dun	IC	0		1	0-0	0-0	0-0	0	0-0	0

0-0

0-0 0

0-0 0

4 5 0-0



**CAREER NOTES:** First-year player adds talent and depth along the defensive line . . . brother, Mike, is a sophomore defensive tackle on the Spartans.

**2017 SEASON (FRESHMAN):** Has played in all three games, making Spartan debut against Bowling Green, one of combined 18 true freshmen and redshirt freshmen who saw action in their first collegiate game . . . played 11 snaps against Notre Dame . . . tallied two stops, including one tackle for loss against Western Michigan . . . posted three tackles in BGSU game.


#### J. PANASIUK'S CAREER HIGHS

Tackles: 3, vs. Bowling Green (9/2/17) Tackles for loss: 1, vs. Western Michigan (9/9/17)

J. PANASIUK'S STATISTICS

	G/GS	UT	AT	TM	TFL	SACKS	S INT	PBU	FR	FF
2017	3/0	3	2	5	1-7	0-0	0-0	0	0-0	0
J. PANISIL	JK'S G	AMF-I	BY-GA	MF S	TATISTI	CS				
2017						<u></u>				
DEFENSE		UT	AT	ΤМ	TFL	SACKS	INT	PBU	FR	FF
Bowling Gre	een	1	2	3	0-0	0-0	0-0	0	0-0	0
Western Mid	chigan	2	0	2	1-7	0-0	0-0	0	0-0	0
Notre Dame	;	0	0	0	0-0	0-0	0-0	0	0-0	0
Totals		3	2	5	1-7	0-0	0-0	0	0-0	0





**CAREER NOTES:** Promising second-year player listed as the starting defensive tackle on the depth chart . . . his brother, Jacub, is a freshman defensive end for the Spartans.

2017 SEASON (SOPHOMORE): Started at defensive tackle in all three games . . . has seven tackles, including 1.5 for loss, on the season . . . registered four tackles, including first career solo sack of career, against Notre Dame . . . logged three stops with half a tackle for loss against WMU.

## M. PANASIUK'S CAREER HIGHS

Tackles: 7, vs. Ohio State (11/29/16) Tackles for loss: 1, vs. Notre Dame (9/23/17) Sacks: 1, vs. Notre Dame (9/23/17)

#### M. PANASIUK'S STATISTICS

	G/GS	UT	AT	TM	TFL	SACKS	INT	PBU	FR	FF
2016	12/3	8	6	14	0.5-3	0.5-3	0-0	0	0	0
2017	3/3	2	5	7	1.5-2	1.0-1	0-0	0	0	0
Career	15/6	10	11	21	2-5	1.5-4	0-0	0	0	0

#### M. PANISIUK'S GAME-BY-GAME STATISTICS

2016									
DEFENSE	UT	AT	TM	TFL	SACKS	INT	PBU	FR	FF
Furman	0	0	0	0-0	0-0	0-0	0	0-0	0
Notre Dame	0	0	0	0-0	0-0	0-0	0	0-0	0
Wisconsin	1	0	1	0-0	0-0	0-0	0	0-0	0
Indiana	2	0	2	0-0	0-0	0-0	0	0-0	0
BYU	0	0	0	0-0	0-0	0-0	0	0-0	0
Northwestern	1	0	1	0-0	0-0	0-0	0	0-0	0
Maryland	0	0	0	0-0	0-0	0-0	0	0-0	0
Michigan	0	0	0	0-0	0-0	0-0	0	0-0	0
Illinois	0	0	0	0-0	0-0	0-0	0	0-0	0
Rutgers	0	0	0	0-0	0-0	0-0	0	0-0	0
Ohio State	3	4	7	0.5-3	0.5-3	0-0	0	0-0	0
Penn State	1	2	3	0-0	0-0	0-0	0	0-0	0
Totals	8	6	14	0.5-3	0.5-3	0-0	0	0-0	0
2017									
DEFENSE	UT	AT	TM	TFL	SACKS	INT	PBU	FR	FF
Bowling Green	0	0	0	0-0	0-0	0-0	0	0-0	0
Western Michigan	1	2	3	0.5-1	0-0	0-0	0	0-0	0
Notre Dame	1	3	4	1.0-1	1.0-1	0-0	0	0-0	0
Totals	2	5	7	1.5-2	1.0-1	0-0	0	0-0	0



CAREER NOTES: Second-year player can play both linebacker and defensive end.

**2017 SEASON (REDSHIRT FRESHMAN):** Played in all three games, making Spartan debut against Bowling Green, one of a combined 18 true freshmen and redshirt freshmen who saw action in their first collegiate game . . . registered one QB hurry vs. Notre Dame . . . logged two tackles, including one sack in WMU game . . . tallied one QB hurry against BGSU.

### RANDLE'S CAREER HIGHS

Tackles: 2, vs. Western Michigan (9/9/17) Tackles for loss: 1, vs. Western Michigan (9/9/17) Sacks: 1, vs. Western Michigan (9/9/17)

#### RANDLE'S STATISTICS

2017 3/0 1 1 2 1-4 1-4 0-0 0 0-0 0		G/GS	UT	AT	TM	TFL	SACKS	INT	PBU	FR	FF
	2017	3/0	1	1	2	1-4	1-4	0-0	0	0-0	0

#### RANDLE'S GAME-BY-GAME STATISTICS

2017									
DEFENSE	UT	AT	TM	TFL	SACKS	INT	PBU	FR	FF
Bowling Green	0	0	0	0-0	0-0	0-0	0	0-0	0
Western Michigan	1	1	2	1-4	1-4	0-0	0	0-0	0
Notre Dame	0	0	0	0-0	0-0	0-0	0	0-0	0
Totals	1	1	2	1-4	1-4	0-0	0	0-0	0



CAREER NOTES: Promising first-year player who is expected to make immediate contribution on offensive line.

**2017 SEASON (FRESHMAN):** Has seen action in all three games, making Spartan debut against Bowling Green with 22 snaps . . . played 36 snaps vs. Notre Dame.





**CAREER NOTES:** Enrolled at Michigan State on Jan. 9, 2017, and participated in spring practice . . . his father, Andre, was a four-year letterwinner (1985-88) at Michigan State under Coach George Perles as a wide receiver and is in the MSU Athletics Hall of Fame . . . Andre ranks second in MSU history in receiving yards (2,992), third in yards per catch (20.49 avg.) and fifth in receptions (146); he was a two-time first-team All-Big Ten selection (1986, 1988) and earned first-team All-America honors as a senior in 1988 . . . Andre was selected in the first round (No. 22 overall) of the 1989 NFL Draft by the Indianapolis Colts and played 12 seasons in the NFL (1989-98; 2000) with seven different teams.

**2017 SEASON (FRESHMAN):** Has played in all three games, making Spartan debut against Bowling Green, one of a combined 18 true freshmen and redshirt freshmen who saw action in their first collegiate game . . . snared season-high four receptions for 73 yards, including long of 24 yards, against Notre Dame . . . had one catch for 14 yards against BGSU, adding one rush . . . snared first catch of MSU career with a 5-yard reception against BGSU.

#### **RISON'S CAREER HIGHS**

Receptions: 4, vs. Notre Dame (9/23/17) Receiving yards: 73, vs. Notre Dame (9/23/17)

RISON'S ST	ATISTICS						
RECEIVING	G/GS	REC.	YDS.	AVG.	TD	LG	YPG
2017	3/0	6	92	15.3	0	24	30.7
DISON'S CA		AME CT	ΛΤΙςΤΙΟ	-			

#### RISON'S GAME-BY-GAME STATISTICS

2017				
RECEIVING	NO.	YDS	TD	LG
Bowling Green	1	5	0	5
Western Michigan	1	14	0	14
Notre Dame	4	73	0	24
Totals	6	92	0	24



**CAREER NOTES:** Fifth-year senior walk-on will handle kickoff duties and be the backup placekicker for the Spartans in 2017 . . . played two seasons at Western Michigan (2013-14) before transferring to Michigan State in 2015.

**2017 SEASON (SENIOR):** Has handled kickoff duties in all three games, making Spartan debut in Bowling Green game . . . registered a season-high 63.0 ypk average on three kickoffs in Notre Game game, logging season-best two touchbacks . . . recorded five kickoffs for a 61.8 ypk average with one touchback against Western Michigan . . . booted six kickoffs for a 61.2 ypk average with one touchback in the BGSU game.



**CAREER NOTES:** Enrolled at Michigan State on Jan. 9, 2017, and participated in spring practice . . . becomes the fourth member of his family to play college football; his brothers Isaiah and Joshua helped Mount Union win a Division III National Championship in 2012; his brother Elijah is currently a sophomore at Mount Union and helped the Purple Raiders to the 2016 Division III semifinals.

**2017 SEASON (FRESHMAN):** Has started at boundary cornerback the first three games . . . ranks fifth in the B1G and 29th in FBS in passes defended (1.3 pg) with team-leading three pass break-ups and one interception . . . was co-winner of Spartans' "Unsung Hero" team award in both wins . . . was starting boundary cornerback against Notre Dame and logged season-high two tackles . . . snared first interception of MSU career in WMU game, adding one pass break-up to finish with 10 production points . . . made Spartan debut against Bowling Green, one of a combined 18 true freshmen and redshirt freshmen who saw action in their first collegiate game . . . had the top true freshman performance in the country for Week 1, according to Pro Football Focus, with a 85.6 rating vs. Bowling Green . . . shared the team lead with two pass break-ups against the Falcons, adding one tackle with half a tackle for loss, ending his first collegiate game with 11 production points.

#### J. SCOTT'S CAREER HIGHS

Tackles: 2, vs. Notre Dame (9/23/17) Interceptions: 1, vs. Western Michigan (9/9/17) Pass Break-Ups: 2, vs. Bowling Green (9/2/17)

				0	•	,					
J. SCOTT'S STATISTICS											
	G/GS	UT	AT	TM	TFL	SACK	S INT	PBU	FR	FF	
2017	3/3	1	2	3	0-0	0-0	1-0	3	0	0	
J. SCOT	T'S GAN	IE-BY-	GAM	e sta	TISTICS						
2017											
DEFENSE		UT	AT	TM	TFL	SACKS	INT	PBU	FR	FF	
Bowling G	ireen	0	1	1	0-0	0-0	0-0	2	0	0	
Western N	/lichigan	0	0	0	0-0	0-0	1-0	1	0	0	
Notre Dar	ne	1	1	2	0-0	0-0	0-0	0	0	0	
Totals		1	2	3	0-0	0-0	1-0	3	0	0	





**CAREER NOTES:** Third-year player and two-year letterwinner has rushed for 1,879 yards and 18 touchdowns on 374 carries in 29 career games, including 13 starts . . . has six career 100-yard rushing games . . . entered junior season with 1,693 career rushing yards, which is the fifth most by a Spartan through their sophomore season . . . named to preseason watch lists for the Maxwell Award (college player of the year) and the Doak Walker Award (nation's premier running back) . . . preseason All-Big Ten selection by Athlon Sports (second team) . . . named one of the top 30 players in the Big Ten by CollegeFootballNews.com.

**2017 SEASON (JUNIOR):** Has 44 carries for 186 yards with one TD this season, adding five catches for 28 yards and one score . . . had 11 carries for 61 yards (5.5 ypc) with a long of 14 yards vs. Notre Dame, adding a 4-yard catch . . . registered game-high 86 yards on 18 carries (4.8 ypc) against Western Michigan, including a season-long 44yard scamper on a fourth-and-1 from the MSU 45-yard line early in the fourth quarter, and later scored on a 2-yard plunge to give MSU a 14-0 lead . . . added three catches for 25 yards including a 15-yard score, finishing game with 111 all-purpose yards . . . logged 15 carries for 39 yards (2.6 ypc) in season opener against Bowling Green

#### LJ SCOTT'S CAREER HIGHS

Carries: 22, three times (last vs. Michigan 10/29/16) Rushing Yards: 160, vs. Ohio State (11/19/16) Rushing Touchdowns: 2, four times (last vs. Michigan, 10/17/15)

1.1	SCOTT'S	STATISTICS
LJ	300113	JIANJICJ

RUSHING	G/GS	ATT	YDS.	AVG.	TD	LG	YPG
2015	14/1	146	699	4.8	11	38	49.9
2016	12/10	184	994	5.4	6	61	82.8
2017	3/2	44	186	4.2	1	44	62.0
Career	29/13	374	1,879	5.0	18	61	64.8
RECEIVING	REC.	YDS.	AVG.	TD	LG	YPG	
2015	3	15	5.0	0	9	1.2	
2016	10	147	14.7	1	64	12.2	
2016 2017	10 5	147 28	14.7 5.6	1 1	64 15	12.2 9.3	

2015 Rushing	ATT	YDS	TD	LG
Western Michigan	13	77	0	17
Oregon	10	76	2	38
Air Force	11	23	0	6
Central Michigan	8	54	0	29
Purdue	18	146	2	30
Rutgers	9	42	2	16
Michigan	8	16	2	11
Indiana	11	68	1	26
Nebraska	3	5	0	5
Maryland	2	12	0	15
Ohio State	13	58	0	20
Penn State	11	41	1	7
lowa	22	73	1	10
Alabama	6	8	0	3
Totals	146	699	11	38
2016				
RUSHING	ATT	YDS	TD	LG
Furman	20	105	1	21
Notre Dame	22	98	1	23
Wisconsin	14	61	0	19
ndiana	11	38	0	13
BYU	3	9	0	5
Northwestern	3	25	0	23
Varyland	20	128	1	48
Vichigan	22	139	1	40
llinois	14	50	0	15
Rutgers	20	122	1	22
Ohio State	19	160	1	61
Penn State	16	59	0	11
Totals	184	994	6	61
2017				
RUSHING	ATT	YDS	TD	LG
Bowling Green	15	39	0	6
Western Michigan	18	86	1	44
Notre Dame	11	61	0	14
Totals	44	186	1	44





**CAREER NOTES:** Second-year walk-on provides depth at tight end . . . . per NCAA rules, had to sit out the entire 2016 season after transferring from the University of Buffalo . . . former high school teammate with junior linebacker Byron Bullough.

2017 SEASON (SOPHOMORE): Has seen action in two games this season, making Spartan debut against Bowling Green, seeing action on both offense and special teams.



CAREER NOTES: Talented first-year player expected to see action immediately to provide depth and talent to linebacking corps.

**2017 SEASON (FRESHMAN):** Has played in all three games, making Spartan debut against Bowling Green . . . recorded season-high five tackles against Notre Dame . . . posted one tackle in Western Michigan game . . . logged three tackles vs. BGSU.

#### SIMMONS' CAREER HIGHS

Tackles: 5, vs. Notre Dame (9/23/17)

5 4 9

#### SIMMONS' STATISTICS

Totals

	G/GS	UT	AT	TM	TFL	SACKS	S INT	PBU	FR	FF
2017	3/0	5	4	9	0-0	0-0	0-0	0	0	0
0.000										
SIMMON	S' GAMI	-BA-0	JAME	STAL	ISTICS					
2017										
DEFENSE		UT	AT	ΤM	TFL	SACKS	INT	PBU	FR	FF
Bowling G	reen	2	1	3	0-0	0-0	0-0	0	0	0
Western M	lichigan	1	0	1	0-0	0-0	0-0	0	0	0
Notre Dam	ie	2	3	5	0-0	0-0	0-0	0	0	0

0-0

0-0

0-0

0

0 0





**CAREER NOTES:** Third-year player has 20 tackles, five pass break-ups and one interception in 18 career games, including five starts . . . provides depth and talent in the rotation at cornerback . . . his uncle Bobby Williams spent 13 years on the football coaching staff at Michigan State, including three seasons as head coach from 1999-2002 . . . suffered a stroke last November and wasn't medically cleared to play football until late June . . . has been nominated for the Orange Bowl Courage Award, which honors players in college football who show great courage in the face of adversity.

**2016 SEASON (JUNIOR):** Has played in all three games this season . . . logged two tackles, including career-high 1.5 tackles for loss, against Notre Dame . . . made smashing return to action in Bowling Green game in his first game back since suffering an offseason stroke, returning an interception 38 yards for a touchdown in the third quarter . . . it was his first career interception and first career touchdown . . . co-winner of the team's "Unsung Hero" award after tallying 15 total production points, ranking tied for second on the defense.

#### SMITH'S CAREER HIGHS

Tackles: 6, vs. Michigan (10/29/16) Tackles For Loss: 1.5, vs. Notre Dame (9/23/17) Pass Break-ups: 1, five times (last vs. Illinois, 11/5/16) Interceptions: 1, vs. Bowling Green (9/2/17)

#### SMITH'S STATISTICS

	G/GS	UT	AT	ΤM	TFL	SACKS	INT	PBU	FR	FF
2015	7/1	2	3	5	0-0	0-0	0-0	1	0-0	0
2016	8/4	10	3	13	1.5-7	0-0	0-0	4	0-0	0
2017	3/0	1	1	2	1.5-3	0-0	1-38	0	0-0	0
Career	18/5	13	7	20	3.0-10	0-0	1-38	5	0-0	0

#### SMITH'S GAME-BY-GAME STATISTICS

2017									
DEFENSE	UT	AT	TM	TFL	SACKS	INT	PBU	FR	FF
Bowling Green	0	0	0	0-0	0-0	1-38	0	0-0	0
Western Michigan	0	0	0	0-0	0-0	0-0	0	0-0	0
Notre Dame	1	1	2	1.5-3	0-0	0-0	0	0-0	0
Totals	1	1	2	1.5-3	0-0	1-38	0	0-0	0



**CAREER NOTES:** Fourth-year player will likely see an expanded role in the offense as a junior in 2017 . . . two-year letterwinner has played in 29 career games, mostly on special teams . . . member of the team's Eagles leadership council . . . both of his parents were athletes at West Point . . . his brother, Mitchell, is a freshman walk-on linebacker for the Spartans.

**2017 SEASON (JUNIOR):** Has seen action in all three games, including two starts ... has six receptions for 83 yards ... has snared career-high receiving yards in two of the three games as well as career-long reception in last two games ... snared two receptions for a career-best 35 yards with a career-long 18-yard catch against Notre Dame, marking second straight game logging his career high ... had one catch for 17-yards against Western Michigan ... registered career highs with three catches for 31 yards, and also caught his first career touchdown pass on a 13-yard reception in the third quarter, vs. Bowling Green ... additionally posted two tackles on special teams against the Falcons, earning special units player of the week team award.

#### SOKOL'S CAREER HIGHS

Receptions: 3, vs. Bowling Green (9/2/17) Receiving yards: 35, vs. Notre Dame (9/23/17) Touchdowns: 1, vs. Bowling Green (9/2/17)

#### SOKOL'S STATISTICS

001102001		<u> </u>					
RECEIVING	G/GS	REC.	YDS.	AVG.	TD	LG	YPG
2015	14/0	0	0	0.0	0	0	0.0
2016	12/0	2	26	13.0	0	16	2.2
2017	3/3	6	83	13.8	1	18	27.7
Career	29/3	8	109	13.6	1	18	3.8

#### SOKOL'S GAME-BY-GAME STATISTICS

NO.	YDS	TD	LG
3	31	1	13
1	17	0	17
2	35	0	18
6	83	1	18
	3 1 2	3 31 1 17 2 35	3 31 1 1 17 0 2 35 0





CAREER NOTES: Third-year player provides depth along the interior of the defensive line . . . has four tackles in three career games.

2017 SEASON (SOPHOMORE): Saw action in the Bowling Green game and posted three tackles.

#### STALLWORTH'S CAREER HIGHS

Tackles: 3, vs. Bowling Green (9/2/17)

#### STALLWORTH'S STATISTICS

	G/GS	UT	AT	TM	TFL	SACKS	INT	PBU	FR	FF
2016	2/0	0	1	1	0-0	0-0	0-0	0	0	0
2017	1/0	0	3	3	0-0	0-0	0-0	0	0	0
Career	3/0	0	4	4	0-0	0-0	0-0	0	0	0



CAREER NOTES: Third-year player will see action in the playing rotation at wide receiver . . . can also return kicks and punts . . . attended the same high school of current Spartan wide receivers coach Terrence Samuel.

**2017 SEASON (SOPHOMORE):** Emerging playmaker ranks seventh in the Big Ten and 26th in FBS in all-purpose yards (143.7 ypg.) . . . has led MSU in all-purpose yards in all three games, topping career high the first two games . . . scored first career touchdown against Notre Dame on an acrobatic 4-yard catch, pulling ball away from the ND defender . . . tied career high with six catches for 41 yards against Notre Dame; added career-best 79 yards on kick returns, highlighted by career-long 32-yard return, along with 2 yards rushing, to finish with game-best 122 all-purpose yards . . . tallied 159 all-purpose yards (career-high 70 rushing, 33 receiving, 51 kick return, 5 punt return) against Western Michigan . . . posted career highs of six receptions for 85 yards and finished with 150 all-purpose yards (85 receiving, 28 rush, 22 kick return, 15 punt return) in season-opener against Bowling Green . . . named recipient of the Spartan "The One" and Offensive Player of the Week team awards.

#### STEWART'S CAREER HIGHS

Receptions: 6, twice (last vs. Notre Dame, 9/23/17) Receiving Yards: 85, vs. Bowling Green (9/2/17) Carries: 3, twice (last vs. Western Michigan, 9/9/17) Rushing Yards: 70, vs. Western Michigan (9/9/17) Kick Return Yards: 79, vs. Notre Dame (9/23/17) Kick Return: 32, vs. Notre Dame (9/23/17) Punt Return Yards: 15, vs. Bowling Green (9/2/17) All-Purpose Yards: 159, vs. Western Michigan (9/9/17)

STEWART'S	STATIST	ICS					
RUSHING 2016 2017 Career	G/GS 10/1 3/1 13/2	ATT 2 8 10	<b>YDS</b> . 3 100 <b>103</b>	<b>AVG</b> . 1.5 12.5 <b>10.3</b>	TD 0 0 0	LG 1 46 <b>46</b>	YPG 0.3 33.3 <b>7.9</b>
RECEIVING 2016 2017 Career	<b>REC</b> . 3 15 <b>18</b>	YDS. 29 159 188	AVG. 9.7 10.6 <b>10.4</b>	TD 0 1 1	LG 16 40 <b>40</b>	YPG 2.9 53.0 14.5	
PUNT RETURN 2016 2017 Career	IS	<b>ATT</b> 0 5 <b>5</b>	<b>YDS</b> . 0 20 <b>20</b>	AVG. 0.0 4.0 4.0	TD 0 0 0	<b>LG</b> 0 10 <b>10</b>	
KICKOFF RETU 2016 2017 Career	JRNS	ATT 5 6 11	<b>YDS</b> . 107 152 <b>259</b>	AVG. 21.4 25.3 23.5	TD 0 0 0	LG 27 32 32	
ALL PURPOSE 2016 2017 TOTAL	RUSH 3 100 <b>103</b>	REC 29 159 188	PR 0 20 <b>20</b>	KR 107 152 <b>259</b>	TOTAL 139 431 570	YPG 13.9 143.7 <b>43.8</b>	
STEWART'S	GAME-B	Y-GAM	ie stati:	<u>STICS</u>			
2017 RECEIVING Bowling Green Western Michig Notre Dame Totals	6 an 3 6		<b>YDS</b> 85 33 41 <b>169</b>	TD 0 0 1 1	LG 40 16 9 <b>40</b>		
ALL-PURPOSE Bowling Green	2	USH 8	<b>REC</b> 85	KR 22	<b>PR</b> 15	<b>TOT</b> 150	

Western Michigan

Notre Dame

Totals

70

100

2

33

41

159

51

79

152

5

0

20

159

122

431 / 143.7 ypg





**CAREER NOTES:** Fifth-year senior and three-year letterwinner will compete for playing time at quarterback . . . has completed 36-of-75 passes (.480) for 356 yards in 23 career games, with one start . . . has 215 rushing yards on 59 carries (3.6 avg.) . . . member of the team's Eagles leadership council.

2017 SEASON (SENIOR): Saw action in Bowling Green game.

#### TERRY'S CAREER HIGHS

Pass Attempts: 12, vs. Illinois (11/5/16 Pass Completions: 7, vs. Penn State (11/26/16) Passing TDs: 1, vs. Illinois (11/5/16) Passing Yards: 101, vs. Penn State (11/26/16) Rushing Yards: 29, vs. BYU (10/8/16) Carries: 8, twice (last vs. BYU 10/8/16)

#### TERRY'S STATISTICS

PASSING	G/GS	COMP	ATT	IN	IT	PCT	YDS	YPG	TD	LG
2014	5/0	12	19	0		.632	88	17.6	0	17
2015	10/0	2	7	0		.286	15	1.5	0	13
2016	7/1	22	46	1		.478	253	36.1	1	39
2017	1/0	0	3	0		.000	0	0.0	0	0
Career	23/1	36	75	1		.480	356	16.2	1	39
RUSHING	AT	ГΥ	DS.	AVG.	TD	LG	YPG			
2014	12	6	2	5.2	0	15	12.4			
2015	21	6	8	3.2	0	14	6.8			
2016	26	8	5	3.3	1	13	12.1			
2017	0	0		0.0	0	0	0.0			
Career	59	2	15	3.6	1	15	9.8			

#### TERRY'S GAME-BY-GAME STATISTICS

2016							
PASSING	COMP	ATT	INT	PCT	YDS	TD	LG
Furman			-DNP-				
Notre Dame	0	0	0	.000	0	0	0
Wisconsin			-DNP-				
Indiana			-DNP-				
BYU	6	10	1	.600	63	0	28
Northwestern			-DNP-				
Maryland	0	4	-DNP- 0	.000	0	0	0
Michigan Illinois	6	4 12	0	.500	50	1	13
Rutgers	1	3	0	.333	17	0	17
Ohio State	2	5	0	.400	22	0	12
Penn State	7	12	0	.583	101	0	39
Totals	22	46	1	.478	253	1	39
RUSHING	ATT	YDS	S ТС	<b>`</b>	LG		
Furman	ALL	-DN		)	LG		
Notre Dame	2	2	0		2		
Wisconsin	2	-DN			2		
Indiana		-DN					
BYU	8	29	1		13		
Northwestern		-DN	P-				
Maryland		-DN	P-				
Michigan	4	11	0		9		
Illinois	3	14	0		8		
Rutgers	1	1	0		1		
Ohio State	4	15	0		8		
Penn State	4	13	0		9		
Totals	26	85	1		13		



CAREER NOTES: Talented first-year player expected to make immediate contribution to wide receiver corps . . . his father, Sheldon, is the executive director of player personnel and recruiting for the Spartans and previously worked 19 seasons in the front office with the Detroit Lions; he played defensive back in the NFL for six seasons (1988-93).

**2017 SEASON (FRESHMAN):** Has played in all three games . . . has three catches for 33 yards . . . had two catches for 21 yards against Notre Dame, and also caught a 2-point conversion pass in the fourth quarter . . . made Spartan debut against Bowling Green and had one catch for 12 yards in the game.

#### WHITE'S CAREER HIGHS

Receptions: 2, vs. Notre Dame (9/23/17) Receiving yards: 12, twice (last vs. Notre Dame, 9/23/17)

#### WHITE'S STATISTICS

RECEIVING	G/GS	REC.	YDS.	AVG.	TD	LG	YPG
2017	3/0	3	33	11.0	0	21	11.0
WHITE'S GAI	ME-BY-GA	ME STA	TISTICS	<u>.</u>			
2017							
RECEIVING	NC	). Y	'DS '	TD	LG		
2017					LG		

RECEIVING	NO.	YDS	TD	LG
Bowling Green	1	12	0	12
Western Michigan	0	0	0	0
Notre Dame	2	21	0	12
Totals	3	33	0	12





CAREER NOTES: Third-year player earned a scholarship in the spring . . . slated as the Spartans' starting defensive end.

2017 SEASON (SOPHOMORE): Has started all three games this season, making first start of his Spartan career in Bowling Green game, one of nine Spartans to register their first starts . . . has recorded 15 tackles . . . posted career-high 10 tackles, doubling his previous career total, against Notre Dame, adding half a tackle for loss . . . earned the Spartans' Defensive Attack Force Player of the Week team award after he recorded three tackles including one tackle for loss against Western Michigan . . . logged two tackles, including one for loss and added one pass break-up and a QB hurry against BGSU.

#### WILLEKES' CAREER HIGHS

Tackles: 10, vs. Notre Dame (9/23/17) Tackles for Loss: 1, twice (last vs. Western Michigan, 9/9/17) Pass Break-Up: 1, vs. Bowling Green (9/2/17)

#### WILLEKES' STATISTICS

5

Totals

2017	G/GS 3/3	UT 5	AT 10	<b>TM</b> 15	TFL 2.5-4	SACKS 0-0	S INT	PBU 1	<b>FR</b> 0	FF 0	
WILLEKES' GAME-BY-GAME STATISTICS									0		
2017	ES GAIV	IE-DI-	GAIVII	L SIA	1131163						
DEFENSE		UT	AT	ТМ	TFL	SACKS	INT	PBU	FR	FF	
Bowling G	ireen	1	1	2	1-1	0-0	0	1	0	0	
Western N	/lichigan	1	2	3	1-2	0-0	0	0	0	0	
Notre Dan	ne	3	7	10	0.5-1	0-0	0	0	0	0	

0

1

0 0

10 15 2.5-4 0-0



CAREER NOTES: Third-year player expects to be a major contributor on the defensive line as a sophomore in 2017 . . . slated as the Spartans' starter at nose tackle . . . member of the team's Eagles leadership council.

**2016 SEASON (SOPHOMORE)**: Started all three games this season . . . has five tackles, including two tackles for loss (15 yards) . . . logged two tackles, including one tackle for loss, vs. Notre Dame . . . posted three stops against Western Michigan, including one sack . . . logged one QB hurry against Bowling Green.

#### WILLIAMS' CAREER HIGHS

Tackles: 4, three times (last vs. Penn State, 11/26/16) Tackle For Loss: 1, four times (last vs. Notre Dame, 9/23/17) Sacks: 1, three times (last vs. Western Michigan, 9/9/17) Forced Fumble: 1, vs. Wisconsin (9/24/16)

#### WILLIAMS' STATISTICS

			AT	TM	TFL	SACKS	INT	PBU	FR	FF
2016	11/3	11	17	28	5.0-14	2.0-10	0	1	0	1
2017	3/3	2	3	5	2.0-15	1.0-11	0	0	0	0
Career	14/6	13	20	33	7.0-29	3.0-21	0	1	0	1

#### WILLIAMS' GAME-BY-GAME STATISTICS

2016										
DEFENSE	UT	AT	ΤM	TFL	SACKS	INT	PBU	FR	FF	
Furman	0	3	3	0-0	0-0	0	0	0	0	
Notre Dame	2	0	2	1-5	1-5	0	0	0	0	
Wisconsin	3	1	4	1-5	1-5	0	0	0	1	
Indiana	1	2	3	1-1	0-0	0	0	0	0	
BYU				-DNP-II	NJURED-					
Northwestern	2	2	4	1.5-2	0-0	0	0	0	0	
Maryland	1	0	1	0-0	0-0	0	0	0	0	
Michigan	0	2	2	0-0	0-0	0	0	0	0	
Illinois	0	0	0	0-0	0-0	0	0	0	0	
Rutgers	0	2	2	0.5-1	0-0	0	0	0	0	
Ohio State	1	2	3	0-0	0-0	0	1	0	0	
Penn State	1	3	4	0-0	0-0	0	0	0	0	
Totals	11	17	28	5-14	2-10	0	1	0	1	
2017										
DEFENSE	UT	AT	TM	TFL	SACKS	INT	PBU	FR	FF	
Bowling Green	0	0	0	0-0	0-0	0	0	0	0	
Western Michigan	1	2	3	1-11	1-11	0	0	0	0	
Notre Dame	1	1	2	1-4	0-0	0	0	0	0	
Totals	2	3	5	2-15	1-11	0	0	0	0	

WILLIS' GAME-BY-GAME STATISTICS





**CAREER NOTES:** Third-year player slated as starting safety . . . has 59 tackles and four pass break-ups in 22 career games, including seven starts . . . member of the team's Eagles leadership council . . . presented the Harold & Raynor Shnider Office of the Provost Award (male recipient) at the Student-Athlete Support Services Academic Excellence Gala; the honor is given to a freshman or sophomore student-athlete who embodies the characteristics promoted by SASS, with emphasis on academic performance, community involvement and leadership ability.

**2017 SEASON (JUNIOR):** Has started all three games at boundary safety . . . logged season-high seven stops, including first career half a tackle for loss, vs. Notre Dame . . . named Spartan Defensive Player of the Week against Western Michigan after he led defensive backs and second on defense with eight stops against Western Michigan, adding one pass break-up, ending with 21 production points, leading the secondary and ranking third on the defense . . . posted three tackles in Bowling Green game.

#### WILLIS' CAREER HIGHS

Tackles: 11, vs. Maryland (10/22/16) Tackle For Loss: 0.5, vs. Notre Dame (9/23/17) Pass break-ups: 1, four times (last vs. Western Michigan, 9/9/17)

WILLIS' STATISTICS												
	G/GS	UT	AT	ΤM	TFL	SACKS	INT	PBU	FR	FF		
2015	9/3	2	9	11	0-0	0-0	0-0	1	0	0		
2016	11/1	16	14	30	0-0	0-0	0-0	2	0	1		
2017	3/3	7	11	18	0.5-1	0-0	0-0	1	0	0		
Career	23/7	25	34	59	0.5-1	0-0	0-0	4	0	1		

2015 DEFENSE	UT	AT	ТМ	TFL	SACKS	INT	PBU	FR	FF
Western Michigan	01	Л	1 101	-DNP-	JACINJ	INT	100	T IX	
Oregon				-DNP-					
Air Force				-DNP-					
Central Michigan	0	0	0	0-0	0-0	0	1	0	0
Purdue	0	0	0	0-0	0-0	0	0	0	0
Rutgers	0	0	0	0-0	0-0	0	0	0	0
Michigan	1	2	3	0-0	0-0	0	0	0	0
Indiana	0	4	4	0-0	0-0	0	0	0	0
Nebraska	0	0	0	0-0	0-0	0	0	0	0
Maryland	0	1	1	0-0	0-0	0	0	0	0
Ohio State	1	1	2	0-0	0-0	0	0	0	0
Penn State	0	1	1	0-0	0-0	0	0	0	0
Iowa				-DNP-I	NJURED-				
Alabama				-DNP-I	NJURED-				
Totals	2	9	11	0-0	0-0	0	1	0	0
2016									
DEFENSE	UT	AT	TM	TFL	SACKS	INT	PBU	FR	FF
Furman	2	2	4	0-0	0-0	0-0	0	0	0
Notre Dame	1	0	1	0-0	0-0	0-0	0	0	1
Wisconsin	0	1	1	0-0	0-0	0-0	0	0	0
Indiana	1	0	1	0-0	0-0	0-0	0	0	0
BYU	2	0	2	0-0	0-0	0-0	0	0	0
Northwestern	2	4	6	0-0	0-0	0-0	0	0	0
Maryland	6	5	11	0-0	0-0	0-0	1	0	0
Michigan	0	1	1	0-0	0-0	0-0	1	0	0
Illinois					NJURED-				
Rutgers	2	1	3	0-0	0-0	0-0	0	0	0
Ohio State	0	0	0	0-0	0-0	0-0	0	0	0
Penn State	0	0	0	0-0	0-0	0-0	0	0	0
Totals	16	14	30	0-0	0-0	0-0	2	0	1
2017		<b>AT</b>	<b>T</b> 14	TEI	CAOVO	INIT	DDU	50	
DEFENSE	UT	AT	TM	TFL	SACKS	INT	PBU	FR	FF
Bowling Green	2	1	3	0-0	0-0	0-0	0	0	0
Western Michigan	2	6	8	0-0	0-0	0-0	1	0	0
Notre Dame	3 7	4	7	0.5-1	0-0	0-0	0	0	0
Totals	1	11	18	0.5-1	0-0	0-0	1	0	0

# 2017 Michigan State Football Michigan State Combined Team Statistics (as of Sep 24, 2017) All games

<b>Date</b> Sep 02, 2017 Sep 09, 2017 Sep 23, 2017		I MICHI	I GAN		W W L	3! 28	core 5-10 8-14 8-38	7	<b>At</b> 7120 7291 7402	2 0
Rushing Lewerke, Brian Scott, LJ Stewart, D. Holmes, Gerald London, Madre Total Opponents		26 44 23 22 127	yain 231 195 108 99 95 728 432	loss 25 9 8 2 3 66 67	net 206 186 100 97 92 662 365	avg 7.9 4.2 12.5 4.2 4.2 5.2 3.7	td 2 1 0 0 1 4 3	lg 61 44 46 16 11 61 32	avg 68 62 33 32 30 220 121	.7 .0 .3 .3 .7 .7
Passing Lewerke, Brian Terry, Damion Jackson, T. TEAM Total Opponents	1 3 3	effic 137.98 0.00 142.00 0.00 133.00 88.01	66- 0 1 0 67-	p-att-int 105-2 -3-0 -1-0 -1-0 110-2 -78-2	62 0 100	.9 .0 .0 .0	yds 751 0 5 0 756 397	td 6 0 0 0 6 1	<b>Ig</b> 40 0 5 0 40 45	avg/g 250.3 0.0 1.7 0.0 252.0 132.3
Receiving Stewart, D. Davis, Felton Jackson, T. Rison, Hunter Sokol, Matt Scott, LJ Chambers, Cam Holmes, Gerald White, Cody London, Madre Dotson, Matt Nelson, Laress Lewerke, Brian Total Opponents	<b>gp</b> 3 3 3 3 3 3 3 3 3 3 3 3 3 3 3 3 3 3 3	15 12 8 6 5 3 3 3 1 1 1 67	yds 159 142 110 92 83 28 44 38 33 10 7 5 5 756 397	avg 10.6 11.8 13.8 15.3 13.8 5.6 14.7 12.7 11.0 3.3 7.0 5.0 5.0 11.3 11.0	td 1 2 0 0 1 1 0 1 0 0 0 0 0 0 0 1	lg 40 25 22 4 18 15 29 25 12 7 7 5 5 40 45	avg/c 53.0 47 36. 30. 27. 9 14. 12. 11.0 3 252.0 132	0 3 7 7 7 7 7 7 7 7 7 3 3 7 7 7 0 3 7 7 0		
Field Goals Coghlin, Matt	fg 1-1		:. 01-1 ) 0-(			)-39 )-()	40-49 1-1	50- 0-	-	<b>lg blk</b> 40 0
Scoring Coghlin, Matt Davis, Felton Scott, LJ Lewerke, Brian Sokol, Matt Stewart, D. Holmes, Gerald Smith, Tyson London, Madre White, Cody Total Opponents	td 2 2 2 1 1 1 1 1 1 1 1 1 1 8	fg 1-1 - - - - 1-1 2-2	kia 10- - - - - - - - - - - - - - - - - - -	10	PAT ish - - - - - - - - - - - - -	- - - 1	bass - - 1-1 - - - - - 1-1 - 1-1	dxp - - - - - - - - - - - - - - - - - - -	saf - - - - - - - - - - - - - -	pts 13 12 12 12 6 6 6 6 6 6 8 1 62
Score by Quarter Michigan State Opponents	rs	1st 14 17	<u>2nd</u> 21 14	3rd 31 14	4th 15 17	0 0 0		<b>tal</b> 81 62		

Record: All games Conference Non-Conference	<b>Overall</b> 2-1 0-0 2-1	2 0	me -1 -0 -1	Awa 0-( 0-( 0-(	ວ້ ວ	Neutral 0-0 0-0 0-0
Team Statistics FIRST DOWNS Rushing Passing Penalty				MSU 72 31 37 4		OPP 41 17 20 4
RUSHING YARDAGE Rushing Attempts Average Per Rush Average Per Game TDs Rushing PASSING YARDAGE				662 127 5.2 220.7 4 756		365 100 3.7 121.7 3 397
Comp-Att-Int Average Per Pass Average Per Catch Average Per Game TDs Passing			67	-110-2 6.9 11.3 252.0 6		36-78-2 5.1 11.0 132.3 1
TOTAL OFFENSE Average Per Play Average Per Game KICK RETURNS: #-Y PUNT RETURNS: #-Ya	Yards			1418 6.0 472.7 8-191 7-38 2-38		762 4.3 254.0 12-357 2-10 2-59
FUMBLES-LOST PENALTIES-Yards PUNTS-AVG TIME OF POSSESSI 3RD-DOWN Convers 4TH-DOWN Convers	ions			9-6 16-152 5-44.9 34:58 26/49 2/3		0-0 13-105 20-44.8 25:02 11/42 3/7
Interceptions Smith, Tyson Scott, Josiah	no. 1 1	<b>yds</b> 38 0		1 3	<b>lg</b> 38 0	
<b>Punting</b> Hartbarger, J.		<b>yds a</b> 673 44	<b>vg lg</b> 1.9 57		f <b>c i20</b> 4 5	50+ blk 4 0
Punt Returns Stewart, D. Nelson, Laress Total Opponents	no. 5 2 7 2	yds 20 18 38 10	avg 4.0 9.0 5.4 5.0	0 1 0 1 0 1	<b>Ig</b> 0 5 5 0	
Kick Returns Stewart, D. Welch, Andre Davis, Noah Total Opponents	no. 6 1 1 8 12	yds 152 27 12 191 357	avg 25.3 27.0 12.0 23.9 29.8	0 3 0 2 0 1	lg 227 2232 32	
All PurposegStewart, D.3Scott, LJ3Lewerke, Brian3Davis, Felton3Holmes, Gerald3Total3Opponents3	rush 100 186 206 0 97 662 365	rcv 159 28 5 142 38 756 397	0 0 0 38 1	0 191 3		31       143.7         14       71.3         11       70.3         12       47.3         35       45.0         35       561.7
Total Offense Lewerke, Brian Scott, LJ Stewart, D. Holmes, Gerald London, Madre Total Opponents	<b>g</b> 3 3 3 3 3 3 3 3 3 3 3	plays 131 44 23 22 237 178	rush 206 186 100 97 92 662 365	pass 751 0 0 0 0 756 397	total 957 186 100 97 92 1418 762	avg/g 319.0 62.0 33.3 32.3 30.7 472.7 254.0
Sacks Pass defer o-yds int-yds br			Fumble :v-yds	es ff	blko kicł	

				Ta	ackles		Sacks	Pass defense			Fumbles		blkd	
##	Defensive Leaders	gp	ua	а	tot	tfl/yds	no-yds	int-yds	brup	qbh	rcv-yds	ff	kick	saf
35	Bachie, Joe	3	7	18	25	0.5-3								
27	Willis, Khari	3	7	11	18	0.5-0			1					
10	Morrissey, Matt	3	9	9	18	1.5-4			1					
5D	Dowell, Ándrew	3	6	11	17	1.0-11	1.0-11							
48	Willekes, Kenny	3	5	10	15	2.5-4			1	3				
	Total	2	77	12/	201	10 75	6 12	2 20	10	15				

## 2017 Michigan State Football Michigan State Overall Team Statistics (as of Sep 24, 2017) All games

Team Statistics							MSU	OPI
SCORING							81	6
Points Per Game							27.0	20.
Points Off Turnovers							7	3
FIRST DOWNS							72	4
Rushing							31	1
Passing							37	2
Penalty							4	
RUSHING YARDAGE							662	36
Yards gained rushing							728	43
Yards lost rushing							66	6
Rushing Attempts							127	10
Average Per Rush							5.2	3.
Average Per Game							220.7	121
TDs Rushing							4	
PASSING YARDAGE							756	39
Comp-Att-Int							67-110-2	36-78-
Average Per Pass							6.9	5
Average Per Catch							11.3	11
Average Per Game							252.0	132
TDs Passing							6	152
TOTAL OFFENSE							1418	76
Total Plays							237	17
5							6.0	4
Average Per Play Average Per Game							472.7	254
								12-35
KICK RETURNS: #-Yards							8-191	
PUNT RETURNS: #-Yards							7-38	2-1
INT RETURNS: #-Yards							2-38	2-5
KICK RETURN AVERAGE							23.9	29
PUNT RETURN AVERAGE							5.4	5
INT RETURN AVERAGE							19.0	29
FUMBLES-LOST							9-6	0.
PENALTIES-Yards							16-152	13-10
Average Per Game							50.7	35
PUNTS-Yards							15-673	20-89
Average Per Punt							44.9	44
Net punt average							38.9	40
KICKOFFS-Yards							14-865	13-79
Average Per Kick							61.8	61
Net kick average							32.7	38
TIME OF POSSESSION/Game	ò						34:58	25:0
3RD-DOWN Conversions							26/49	11/4
3rd-Down Pct							53%	26
4TH-DOWN Conversions							2/3	3
4th-Down Pct							67%	43
SACKS BY-Yards							6-42	4-2
MISC YARDS							0	
TOUCHDOWNS SCORED							11	
FIELD GOALS-ATTEMPTS							1-1	2
ON-SIDE KICKS							0-1	0
RED-ZONE SCORES							(9-13) 69%	(5-6) 83
RED-ZONE TOUCHDOWNS							(8-13) 62%	(4-6) 67
PAT-ATTEMPTS							(10-10) 100%	(8-8) 100
ATTENDANCE							218135	(0-0) 100
Games/Avg Per Game								0
							3/72712	
Neutral Site Games								0
Score by Quarters	1st	2nd	3rd	4th	OT	Total		
Vichigan State	14	21	31	15	0	81		
Opponents	17	14	14	17	0	62		

# 2017 Michigan State Football Michigan State Overall Individual Statistics (as of Sep 24, 2017) All games

Rushing	gp	att	gain	loss	net	avg	td	lg	avg	/g
Lewerke, Brian	3	26	231	25	206	7.9	2	61	68	.7
Scott, LJ	3	44	195	9	186	4.2	1	44	62	.0
Stewart, D.	3	8	108	8	100	12.5	0	46	33	.3
Holmes, Gerald	3	23	99	2	97	4.2	0	16	32	.3
London, Madre	3	22	95	3	92	4.2	1	11	30	.7
Rison, Hunter	3	1	0	2	-2	-2.0	0	0	-0	.7
TEAM	3	3	0	17	-17	-5.7	0	0	-5	.7
Total	3	127	728	66	662	5.2	4	61	220	.7
Opponents	3	100	432	67	365	3.7	3	32	121	.7
Passing	gp	effi	c com	p-att-in	t p	ct	yds	td	lg	avg/g
Lewerke, Brian	3	137.98		-105-2	62	.9	751	6	40	250.3
Terry, Damion	1	0.00	) (	)-3-0	0	.0	0	0	0	0.0
Jackson, T.	3	142.00	) ^	I-1-0	100	.0	5	0	5	1.7
TEAM	3	0.00	) (	)-1-0	0	.0	0	0	0	0.0
Total	3	133.00	) 67	-110-2	60	.9	756	6	40	252.0
Ownersha	3	88.0	1 2/	5-78-2	46	C	397	1	45	132.3
Opponents	3	88.0	1 30	)-/o-Z	40	.Z	371	I	40	132.3
Opponents	3	88.0	1 30	)-70-2	40	.Ζ	371	I	40	132.3
Receiving	gp	no.	yds	avg	td	.z Ig	avg	/g	40	102.0
Receiving Stewart, D.	<b>gp</b> 3	<b>no</b> . 15	<b>yds</b> 159	avg 10.6	td 1	<b>Ig</b> 40	avg 53	<u>/g</u> .0	40	152.5
Receiving	<b>gp</b> 3 3	no. 15 12	<b>yds</b> 159 142	<b>avg</b> 10.6 11.8	td 1 2	<b>lg</b> 40 25	avg 53 47	<u>/g</u> .0 .3	40	132.3
Receiving Stewart, D.	<b>gp</b> 3 3 3	no. 15 12 8	<b>yds</b> 159 142 110	<b>avg</b> 10.6 11.8 13.8	td 1	<b>lg</b> 40 25 22	avg 53 47 36	<u>/g</u> .0 .3	40	132.3
<u>Receiving</u> Stewart, D. Davis, Felton	gp 3 3 3 3 3	no. 15 12	<b>yds</b> 159 142	avg 10.6 11.8 13.8 15.3	td 1 2	<b>lg</b> 40 25	avg 53 47 36 30	<u>/g</u> .0 .3 .7 .7	40	132.3
Receiving Stewart, D. Davis, Felton Jackson, T.	<b>gp</b> 3 3 3 3 3 3	no. 15 12 8 6 6	<b>yds</b> 159 142 110	<b>avg</b> 10.6 11.8 13.8	td 1 2 0	<b>lg</b> 40 25 22	avg 53 47 36 30	<u>/g</u> .0 .3 .7 .7	40	132.3
Receiving Stewart, D. Davis, Felton Jackson, T. Rison, Hunter Sokol, Matt Scott, LJ	gp 3 3 3 3 3 3 3 3	no. 15 12 8 6 6 5	yds 159 142 110 92	avg 10.6 11.8 13.8 15.3	td 1 2 0 0	lg 40 25 22 24 18 15	avg 53 47 36 30 27 9	<u>/g</u> .0 .3 .7 .7	40	132.3
Receiving Stewart, D. Davis, Felton Jackson, T. Rison, Hunter Sokol, Matt	gp 3 3 3 3 3 3 3 3 3 3	no. 15 12 8 6 6	yds 159 142 110 92 83	avg 10.6 11.8 13.8 15.3 13.8	td 1 2 0 0 1	lg 40 25 22 24 18	avg 53 47 36 30 27 9	<u>/g</u> .0 .3 .7 .7 .3	40	132.3
Receiving Stewart, D. Davis, Felton Jackson, T. Rison, Hunter Sokol, Matt Scott, LJ	<b>gp</b> 3 3 3 3 3 3 3 3 3 3 3 3	no. 15 12 8 6 6 5 3 3 3	yds 159 142 110 92 83 28	avg 10.6 11.8 13.8 15.3 13.8 5.6	td 1 2 0 0 1 1	lg 40 25 22 24 18 15	avg 53 47 36 30 27 9 14	<u>/g</u> .0 .3 .7 .7 .7 .3	43	132.3
Receiving Stewart, D. Davis, Felton Jackson, T. Rison, Hunter Sokol, Matt Scott, LJ Chambers, Cam	gp 3 3 3 3 3 3 3 3 3 3 3 3 3 3 3	no. 15 12 8 6 6 5 3	yds 159 142 110 92 83 28 44	avg 10.6 11.8 13.8 15.3 13.8 5.6 14.7	td 1 2 0 0 1 1 0	lg 40 25 22 24 18 15 29	avg 53 47 36 30 27 9 14 12	<u>/g</u> .0 .3 .7 .7 .7 .7 .7	43	132.3
Receiving Stewart, D. Davis, Felton Jackson, T. Rison, Hunter Sokol, Matt Scott, LJ Chambers, Cam Holmes, Gerald	<b>gp</b> 3 3 3 3 3 3 3 3 3 3 3 3 3 3 3 3	no. 15 12 8 6 6 5 3 3 3	yds 159 142 110 92 83 28 44 38	avg 10.6 11.8 13.8 15.3 13.8 5.6 14.7 12.7	td 1 2 0 0 1 1 1 0 1	lg 40 25 22 24 18 15 29 25 12 7	avg 53 47 36 30 27 9 14 12 11 3	<u>/g</u> .0 .3 .7 .7 .7 .7 .7	45	132.3
Receiving Stewart, D. Davis, Felton Jackson, T. Rison, Hunter Sokol, Matt Scott, LJ Chambers, Cam Holmes, Gerald White, Cody	<b>gp</b> 3 3 3 3 3 3 3 3 3 3 3 3 3 3 3 3 3 3 3	no. 15 12 8 6 6 5 3 3 3 3 3	yds 159 142 110 92 83 28 44 38 33	avg 10.6 11.8 13.8 15.3 13.8 5.6 14.7 12.7 11.0	td 1 2 0 1 1 0 1 0 1 0	lg 40 25 22 24 18 15 29 25 12	avg 53 47 36 30 27 9 14 12 11 3	<u>/g</u> .0 .3 .7 .7 .7 .7 .7 .0	45	152.5
Receiving Stewart, D. Davis, Felton Jackson, T. Rison, Hunter Sokol, Matt Scott, LJ Chambers, Cam Holmes, Gerald White, Cody London, Madre	gp 3 3 3 3 3 3 3 3 3 3 3 3 3 3 3 3 3 3 3	no. 15 12 8 6 5 3 3 3 3 3 3	yds 159 142 110 92 83 28 44 38 44 38 33 10	avg 10.6 11.8 13.8 15.3 13.8 5.6 14.7 12.7 11.0 3.3	td 1 2 0 1 1 0 1 0 1 0 0	lg 40 25 22 24 18 15 29 25 12 7 7 7 5	avg 53 47 36 30 27 9 14 12 11 3 2 11	<u>/g</u> .0 .3 .7 .7 .7 .3 .7 .0 .3	45	152.5
Receiving Stewart, D. Davis, Felton Jackson, T. Rison, Hunter Sokol, Matt Scott, LJ Chambers, Cam Holmes, Gerald White, Cody London, Madre Dotson, Matt	<b>gp</b> 3 3 3 3 3 3 3 3 3 3 3 3 3 3 3 3 3 3 3	no. 15 12 8 6 5 3 3 3 3 3 1	yds 159 142 110 92 83 28 44 38 33 10 7	avg 10.6 11.8 13.8 15.3 13.8 5.6 14.7 12.7 11.0 3.3 7.0	td 1 2 0 0 1 1 0 1 0 0 0 0	lg 40 25 22 24 18 15 29 25 12 7 7	avg 53 47 36 30 27 9 14 12 11 3 2 11	/g .0 .3 .7 .7 .7 .7 .7 .7 .0 .3 .3	45	152.5
Receiving Stewart, D. Davis, Felton Jackson, T. Rison, Hunter Sokol, Matt Scott, LJ Chambers, Cam Holmes, Gerald White, Cody London, Madre Dotson, Matt Nelson, Laress	gp 3 3 3 3 3 3 3 3 3 3 3 3 3 3 3 3 3 3 3	no. 15 12 8 6 6 5 3 3 3 3 3 1 1	yds 159 142 110 92 83 28 44 38 33 10 7 5	avg 10.6 11.8 13.8 15.3 13.8 5.6 14.7 12.7 11.0 3.3 7.0 5.0	td 1 2 0 1 1 0 1 0 0 0 0 0	lg 40 25 22 24 18 15 29 25 12 7 7 7 5	avg 53 47 36 30 27 9 14 12 11 3 2 11 3 2 1 1	/g .0 .3 .7 .7 .7 .7 .7 .0 .3 .7 .7 .7 .7 .7 .7	45	152.5
Receiving Stewart, D. Davis, Felton Jackson, T. Rison, Hunter Sokol, Matt Scott, LJ Chambers, Cam Holmes, Gerald White, Cody London, Madre Dotson, Matt Nelson, Laress Lewerke, Brian	<b>gp</b> 3 3 3 3 3 3 3 3 3 3 3 3 3 3 3 3 3 3 3	no. 15 12 8 6 5 3 3 3 3 1 1 1	yds 159 142 110 92 83 28 44 38 33 10 7 5 5	avg 10.6 11.8 13.8 15.3 13.8 5.6 14.7 12.7 11.0 3.3 7.0 5.0 5.0	td 1 2 0 0 1 1 1 0 0 1 0 0 0 0 0 0 0	lg 40 25 22 24 18 15 29 25 12 7 7 5 5 5	avg 53 47 36 30 27 9 14 12 11 3 2 11 1 1 252	<u>/q</u> .0 .3 .7 .7 .7 .7 .3 .7 .7 .0 .3 .3 .7 .7 .0	45	152.5

Punt Returns	no.	yds	avg	td	lg
Stewart, D.	5	20	4.0	0	10
Nelson, Laress	2	18	9.0	0	15
Total	7	38	5.4	0	15
Opponents	2	10	5.0	0	10
Interceptions	no.	yds	avg	td	lg
Scott, Josiah	1	0	0.0	0	0
Smith, Tyson	1	38	38.0	1	38
Total	2	38	19.0	1	38
Opponents	2	59	29.5	1	59
- FT					
Kick Returns	no.	yds	avg	td	lg
	<u>no.</u> 6		<b>avg</b> 25.3	td 0	<u>lg</u> 32
Kick Returns	-	152			
Kick Returns Stewart, D.	6	152	25.3	0	32
<u>Kick Returns</u> Stewart, D. Davis, Noah	6 1	152 12 27	25.3 12.0	0 0	32 12
Kick Returns Stewart, D. Davis, Noah Welch, Andre	6 1 1	152 12 27 191	25.3 12.0 27.0	0 0 0	32 12 27
Kick Returns Stewart, D. Davis, Noah Welch, Andre Total	6 1 1 8	152 12 27 191	25.3 12.0 27.0 23.9	0 0 0 0	32 12 27 32
Kick Returns Stewart, D. Davis, Noah Welch, Andre Total	6 1 1 8	152 12 27 191	25.3 12.0 27.0 23.9	0 0 0 0	32 12 27 32
<u>Kick Returns</u> Stewart, D. Davis, Noah <u>Welch, Andre</u> Total Opponents	6 1 1 8 12	152 12 27 191 357	25.3 12.0 27.0 23.9 29.8	0 0 0 1	32 12 27 32 100
Kick Returns Stewart, D. Davis, Noah Welch, Andre Total Opponents Fumble Returns	6 1 8 12 <b>no</b> .	152 12 27 191 357 <b>yds</b> 0	25.3 12.0 27.0 23.9 29.8 avg	0 0 0 1 td	32 12 27 32 100 <b>Ig</b>

# 2017 Michigan State Football Michigan State Overall Individual Statistics (as of Sep 24, 2017) All games

				PAT			
Scoring	td	fg	kick	rush	rcv pass	dxp sa	f pts
Coghlin, Matt	-	1-1	10-10	-		-	- 13
Lewerke, Brian	2	-	-	-	- 1-1	-	- 12
Scott, LJ	2	-	-	-		-	- 12
Davis, Felton	2	-	-	-		-	- 12
Holmes, Gerald	1	-	-	-		-	- 6
London, Madre	1	-	-	-		-	- 6
Stewart, D.	1	-	-	-		-	- 6
Smith, Tyson	1	-	-	-		-	- 6
Sokol, Matt	1	-	-	-		-	- 6
White, Cody	-	-	-	-	1 -	-	- 2
Total	11	1-1	10-10	-	1 1-1	-	- 81
Opponents	8	2-2	8-8	-		-	- 62

Total Offense	g	plays	rush	pass	total	avg/g
Lewerke, Brian	3	131	206	751	957	319.0
Scott, LJ	3	44	186	0	186	62.0
Stewart, D.	3	8	100	0	100	33.3
Holmes, Gerald	3	23	97	0	97	32.3
London, Madre	3	22	92	0	92	30.7
Jackson, T.	3	1	0	5	5	1.7
Rison, Hunter	3	1	-2	0	-2	-0.7
TEAM	3	4	-17	0	-17	-5.7
Total	3	237	662	756	1418	472.7
Opponents	3	178	365	397	762	254.0

Field Goals	fg pct. 01-19	20-29	30-39	40-49	50-99	lg blk	Punting	no.	yds	avg	lg	tb	fc i	20 50	⊦ blk
Coghlin, Matt	1-1 100.0 0-0	0-0	0-0	1-1	0-0	40 0	Hartbarger, J.	15	673	44.9	57	4	4	5 4	4 0
							Total	15	673	44.9	57	4	4	5 4	4 0
FG Sequence	Michigan State		Орро	nents			Opponents	20	895	44.8	64	2	4	8 (	50
Bowling Green	-		(36)												
Western Michigan	-		-				Kickoffs	no.	yds	avg	tb	ob	retn	net	ydln
Notre Dame	(40)		(46)				Scanlon, Brett	14	865	61.8	2	0			
							Total	14	865	61.8	2	0	29.8	32.7	32
No	· · · · · · · · · · · · · · · · · · ·		I				0	10	705	(10		1	<u> </u>	20.0	21

Numbers in (parentheses) indicate field goal was made.

Kickoffs	no.	yds	avg	tb	ob	retn	net	ydln
Scanlon, Brett	14	865	61.8	2	0			
Total	14	865	61.8	2	0	29.8	32.7	32
Opponents	13	795	61.2	4	1	23.9	38.8	26

## 2017 Michigan State Football Michigan State Overall Defensive Statistics (as of Sep 24, 2017) All games

			Tackles			Sacks	1 1			Fumbles		blkd		
##	Defensive Leaders	gp	ua	а	tot	tfl/yds	no-yds	int-yds	brup	qbh	rcv-yds	ff	kick	saf
35	Bachie, Joe	3	7	18	25	0.5-3								
27	Willis, Khari	3	7	11	18	0.5-0			1					
10	Morrissey, Matt	3	9	9	18	1.5-4			1					
5D	Dowell, Andrew	3	6	11	17	1.0-11	1.0-11							
23	Frey, Chris	3	6	9	15	2.5-17	2.5-17			3				
48	Willekes, Kenny	3	5	10	15	2.5-4			1	3				
34	Simmons, A.	3	5	4	9									
72	Panasiuk, Mike	3	2	5	7	1.5-2								
49	Jones, Shane	2	3	4	7									
2	Layne, Justin	3	3	3	6	0.5-2				1				
19	Butler, Josh	3	3	3	6	0.5-2	0.5-2		2					
38	Bullough, Byron	3	1	5	6	1.0-2								
99	Williams, R.	3	2	3	5	2.0-12	1.0-8			2				
96	Panasiuk, Jacub	3	3	2	5	1.0-7								
41	Owens, Gerald	3	1	4	5									
6D	Dowell, David	3	1	3	4				2					
93	Jones, Naquan	3		3	3					1				
52	Alexander, D.	3		3	3									
22	Scott, Josiah	3	1	2	3	0.5-2		1-0	3					
51	Stallworth, K.	1		3	3									
98	Cooper, D.	3		2	2					2				
97	Alexander, J.	1	1	1	2									
26	Randle, Brandon	3	1	1	2	1.0-4	1.0-4			2				
28	London, Madre	3	1	1	2									
81	Sokol, Matt	3	2		2									
15	Smith, Tyson	3	1	1	2	1.5-3		1-38						
44	Miller, Grayson	2	2		2									
9	Long, Dominique	1		1	1									
17	Thompson, Tyriq	3		1	1									
16	Andrews, Austin	1	1		1									
50	Harrington, S.	3	1		1									
14	Lewerke, Brian	3	1		1									
8	Scanlon, Brett	3		1	1									
ТМ	TEAM	3	1		1									
91	Bowers, Robert	2								1				
	Total	3	77	124	201	18-75	6-42	2-38	10	15				
	Opponents	3	109	140	249	18-54	4-22	2-59	10	11	6-143	7		

## 2017 Michigan State Football Michigan State Team Game-by-Game (as of Sep 24, 2017) All games

## TEAM STATISTICS

			Rushing	shing Receiving			ng	Pas	Ki	ck Ret	Pu		tot					
Date	Opponent	no.	yds	td lo	no	yds	td I	cmp-att-int	yds	td l	no.	yds	td lo	no.	yds	td	Ig	off
Sep 02	BOWLING GREEN	46	215	1 28	3 22	250	34	) 22-36-0	250	3 40	) 2	34	0 22	2 3	15	0	10	465
Sep 09	WESTERN MICHIGAN	49	296	3 6	13	161	1 2	5 13-21-1	161	1 2	5 2	51	0 29	4	23	0	15	457
Sep 23	NOTRE DAME	32	151	0 52	2 32	345	22	5 32-53-1	345	2 2	5 4	106	0 32	0	0	0	0	496
		127	662	4 6	67	756	64	0 67-110-2	756	6 4	) 8	191	0 32	2 7	38	0	15	1418
Opponent	S	100	365	3 32	36	397	14	5 36-78-2	397	1 4	5 12	357	1 100	2	10	0	10	762

Games: 3 • Avg/rush: 5.2 • Avg/catch: 11.3 • Pass effic: 133.00 • KR avg: 23.9 • PR avg: 5.4 • All purpose avg/game: 561.7 • Total offense avg/gm: 472.7

	Tackles			Sacks	Fur	nble	Pass Defense			blkd	PAT Attempts			off			
Date Opponent	ua	а	total	tfl-yds	no-yds	ff	fr-yds	int-yds	qbh	brup	kick	kick	rush	rcv	saf	t/o	pts
Sep 02 BOWLING GREEN	25	32	57	3.0-16	1.0-10	0	0-0	1-38	8	6	0	5-5	0	0	0	7	35
Sep 09 WESTERN MICHIGAN	24	48	72	8.0-41	4.0-27	0	0-0	1-0	4	3	0	4-4	0	0	0	0	28
Sep 23 NOTRE DAME	28	44	72	7.0-18	1.0-5	0	0-0	0-0	3	1	0	1-1	0	1	0	0	18
	77	124	201	18.0-75	6.0-42	0	0-0	2-38	15	10	0	10-10	0	1	0	7	81
Opponents	109	140	249	18.0-54	4.0-22	7	6-143	2-59	11	10	0	8-8	0	0	0	38	62

				Pun	iting					Field	Goals		Ki	ckoffs		
Date Opponent	no.	yds	avg	long	blkd	tb	fc	50+	i20	md-att	long blkd	no.	yds	avg	tb	ob
Sep 02 BOWLING GREEN	6	294	49.0	57	0	2	3	3	3	0-0	0 0	6	367	61.2	1	0
Sep 09 WESTERN MICHIGAN	6	232	38.7	47	0	0	1	0	2	0-0	0 0	5	309	61.8	1	0
Sep 23 NOTRE DAME	3	147	49.0	57	0	2	0	1	0	1-1	40 0	3	189	63.0	0	0
	15	673	44.9	57	0	4	4	4	5	1-1	40 0	14	865	61.8	2	0
Opponents	20	895	44.8	64	0	2	4	6	8	2-2	46 0	13	795	61.2	4	1

## 2017 Michigan State Football Michigan State Opponent Game-by-Game (as of Sep 24, 2017) All games

## **OPPONENT STATISTICS**

			5			Receivir	ıg	Pas	sing		Ki	ck Reti	urns	Pu	nt Retu	urns		tot
Date	Opponent	no.	yds	td Ig	no.	yds	td Ig	cmp-att-int	yds	td lo	no.	yds	td Ig	no.	yds	td	Ig	off
Sep 02	BOWLING GREEN	24	67	0 15	10	145	0 45	10-31-1	145	0 45	5	93	0 32	1	10	0	10	212
Sep 09	WESTERN MICHIGAN	36	116	0 16	12	79	0 15	12-27-1	79	0 15	4	181	1 100	0	0	0	0	195
Sep 23	NOTRE DAME	40	182	3 32	14	173	1 40	14-20-0	173	1 40	3	83	0 38	1	0	0	0	355
		100	365	3 32	36	397	1 45	36-78-2	397	1 45	12	357	1 100	2	10	0	10	762
Michigan	State	127	662	4 61	67	756	6 40	67-110-2	756	6 40	8	191	0 32	7	38	0	15	1418

Games: 3 • Avg/rush: 3.7 • Avg/catch: 11.0 • Pass effic: 88.01 • KR avg: 29.8 • PR avg: 5.0 • All purpose avg/game: 396.0 • Total offense avg/gm: 254.0

		Та	ckles		Sacks	Fun	nble	Pass I	Defens	e	blkd	PAT A	Attempt	S		off	
Date Opponent	ua	а	total	tfl-yds	no-yds	ff	fr-yds	int-yds	qbh	brup	kick	kick	rush	rcv	saf	t/o	pts
Sep 02 BOWLING GREEN	37	46	83	8.0-19	0.0-0	3	3-76	0-0	4	4	0	1-1	0	0	0	10	10
Sep 09 WESTERN MICHIGAN	37	48	85	6.0-19	2.0-10	2	1-67	1-0	2	3	0	2-2	0	0	0	7	14
Sep 23 NOTRE DAME	35	46	81	4.0-16	2.0-12	2	2-0	1-59	5	3	0	5-5	0	0	0	21	38
	109	140	249	18.0-54	4.0-22	7	6-143	2-59	11	10	0	8-8	0	0	0	38	62
Michigan State	77	124	201	18.0-75	6.0-42	0	0-0	2-38	15	10	0	10-10	0	1	0	7	81

				Pun	iting				- 1	Field	Goals	- 1		Ki	ckoffs		
Date Opponent	no.	yds	avg	long	blkd	tb	fc	50+	i20	md-att	long	blkd	no.	yds	avg	tb	ob
Sep 02 BOWLING GREEN	8	369	46.1	64	0	0	1	2	3	1-1	36	0	3	161	53.7	1	0
Sep 09 WESTERN MICHIGAN	8	373	46.6	52	0	1	1	3	2	0-0	0	0	3	193	64.3	1	0
Sep 23 NOTRE DAME	4	153	38.2	56	0	1	2	1	3	1-1	46	0	7	441	63.0	2	1
	20	895	44.8	64	0	2	4	6	8	2-2	46	0	13	795	61.2	4	1
Michigan State	15	673	44.9	57	0	4	4	4	5	1-1	40	0	14	865	61.8	2	0

## 2017 Michigan State Football Michigan State Individual Season/Career Statistics (as of Sep 24, 2017) All games

		SEA	SON									CA	REER						
Rushing	gp	att	gain	loss	net av	vg td	lg	avo	n/n		gp	att	gain	loss	net	avg	td	lg	avg/g
Lewerke, Brian	<u>90</u> 3	26	231	25	206 7		61		<u>3.7</u>		<u>9</u> P 7	47	401	46	355	7.6	2	61	50.7
Scott, LJ	3	44	195	9	186 4		44		2.0		29	374	1949	70	1879	5.0	18	61	64.8
Stewart, Darrell	3	8	108	8	100 12		46		3.3		13	10	111	8	103	10.3	0	46	7.9
Holmes, Gerald	3	23	99	2	97 4		16		2.3		31	239	1154	42	1112	4.7	13	73	35.9
London, Madre	3	22	95	3	92 4		11		).7		24	169	751	39	712	4.2	6	62	29.7
Rison, Hunter	3	1	0	2	-2 -2		0		).7		3	1	0	2	-2	-2.0	0	0	-0.7
TEAM	3	3	0	17	-17 -5		0		5.7										
Total	3	127	728	66	662 5		61												
Opponents	3	100	432	67	365 3	.7 3	32	12	1.7										
Passing	gp	eff	c com	o-att-int	pct	yds	td	lg	avg/g		gp	effic	comr	o-att-int	pct	yds	s td	I	g avg/g
Lewerke, Brian	<u>90</u> 3			105-2	62.9	751	6	40			7	131.17		162-3	59.9	1132		4	
Terry, Damion	1	0.0		-3-0	0.0	0	0	0			23	89.61		-75-1	48.0	356		3	
Jackson, Trishton	3	142.0		-1-0	100.0	5	0	5			12	142.00		-1-0	100.0	5			5 0.4
TEAM	3	0.0		-1-0	0.0	0	0	0				112100	•						
Total	3			110-2	60.9	756	6	40											
Opponents	3			-78-2	46.2	397	1	45											
Receiving	gp	no.	yds	avg		lg avo					gp	no.	yds	avg	td	lg	avg/g		
Stewart, Darrell	3	15	159	10.6			3.0				13	18	188	10.4	1	40	14.5		
Davis, Felton	3	12	142	11.8			7.3				22	26	342	13.2	3	28	15.5		
Jackson, Trishton	3	8	110	13.8			5.7				12	13	199	15.3	1	50	16.6		
Rison, Hunter	3	6	92	15.3		4 30					3	6	92	15.3	0	24	30.7		
Sokol, Matt	3	6	83	13.8			7.7				29	8	109	13.6	1	18	3.8		
Scott, LJ Chambers, Cam	3	5 3	28 44	5.6 14.7		5 9 9 14	9.3				29	18 3	190 44	10.6 14.7	2 0	64 29	6.6 14.7		
Holmes, Gerald	3	3	38	14.7		25 12					3 31	24	178	7.4	1	29	5.7		
White, Cody	3	3	33	12.7			1.0				31	3	33	11.0	0	12	11.0		
London, Madre	3	3	10	3.3			3.3				24	7	48	6.9	0	12	2.0		
Dotson, Matt	3	1	7	7.0			2.3				3	1	7	7.0	0	7	2.3		
Nelson, Laress	3	1	5	5.0	0		1.7				3	1	5	5.0	0	5	1.7		
Lewerke, Brian	3		5	5.0			1.7				7	1	5	5.0		5	0.7		
Total	3	67	756	11.3		0 252					,	•	Ū	0.0	Ũ	0	0.7		
Opponents	3	36	397	11.0		5 132													
Total Offense	q	plays	rush	pass	total a	ivg/g				g	pla	ays ru	ısh	pass	total	avg/g	1		
Lewerke, Brian	3	131	206	751		19.0				7				1132	1487	212.4			
Scott, LJ	3	44	186	0		62.0				29			379	0	1879	64.8			
Stewart, Darrell	3	8	100	0		33.3				13			03	0	103	7.9			
Holmes, Gerald	3	23	97	0	97	32.3				31	2	39 11	12	0	1112	35.9	)		
London, Madre	3	22	92	0	92	30.7				24	1		'12	0	712	29.7			
Jackson, Trishton	3	1	0	5	5	1.7				12		2	-1	5	4	0.3			
Rison, Hunter	3	1	-2	0	-2	-0.7				3		1	-2	0	-2	-0.7	'		
TEAM	3	4	-17	0		-5.7													
Total	3	237	662	756		72.7													
Opponents	3	178	365	397	762 2	54.0													
		1		PA	т	1								PAT					
Scoring	td	fg	kick	rush		ass d	xp sa	af i	ots	td	fg	ki	ick		rcv pass	dxp s	af r	ots	
Coghlin, Matt	-	1-1	10-10	-		-	-		13	-	1-1		-10	-		-		13	
Lewerke, Brian	2	-	-	-	- 1	-1	-	-	12	2	-		-	-	- 1-1	-		12	
Davis, Felton	2			-	-	-			12	3	-		-	-		-		18	
Scott, LJ	2	-	-	-	-	-	-		12	20	-		-	-		-	- 1	20	
Holmes, Gerald	1	-	-	-	-	-	-	-	6	14	-		-	-		-		84	
London, Madre	1	-	-	-	-	-	-	-	6	6	-		-	-		-	-	36	
Stewart, Darrell	1	-	-	-	-	-	-	-	6	1	-		-	-		-	-	6	
Sokol, Matt	1	-	-	-	-	-	-	-	6	1	-		-	-		-	-	6	
Smith, Tyson	1	-	-	-	-	-	-	-	6	1	-		-	-		-	-	6	
White, Cody	-	-	-	-	1	-	-	-	2	-	-		-	-	1 -	-	-	2	
Total	11	1-1	10-10	-	1 1	-1	-		81										
Opponents	8	2-2	8-8	-	-	-	-	-	62										

## 2017 Michigan State Football Michigan State Individual Season/Career Statistics (as of Sep 24, 2017) All games

			SEAS	SON							CARE	ER					
Punt Returns		no.	yds	avg	td lo	r			no.	yds	avg	td	la				
Stewart, Darrell		5	20	4.0	0 10	<u>)</u>			5	20	4.0	0	<u>lg</u> 10				
Nelson, Laress		2		9.0	0 15				2	18	9.0	0	15				
Total		7		5.4	0 15	5			-	10	7.0	Ŭ	10				
Opponents		2		5.0	0 10												
		_															
Kick Returns		no.	yds	avg	td lo	]			no.	yds	avg	td	lg				
Stewart, Darrell		6		25.3	0 32				11	259	23.5	0	<b>lg</b> 32				
Welch, Andre		1		27.0	0 27				1	27	27.0	0	27				
Davis, Noah		1		12.0	0 12	2			1	12	12.0	0	12				
Total		8		23.9	0 32												
Opponents		12	357	29.8	1 100	)											
Interceptions		no.	yds	avg	td lo	1			no.	yds	avg	td	lg				
Scott, Josiah		1	0	0.0	0 0				1	0	0.0	0	<u>lg</u> 0				
Smith, Tyson		1		38.0	1 38	3			1	38	38.0	1	38				
Total		2		19.0	1 38												
Opponents		2	59	29.5	1 59	9											
Fumble Returns		no.	yds	avg	td lo	a a			no.	yds	avg	td	lg				
Total		0	0	0.0	0 (				-	<b>,</b>	J						
Opponents		3	143	47.7	2 6	7											
All Purpose	<u>g</u>	<u>rush</u> 100	rcv 159	<u>pr</u> 20	<u>kr</u> 152	ir	total 431	avg/g	<u>g</u> 13	<u>rush</u> 103	rcv 188		<b>pr</b> 20	<u>kr</u> 259	ir	total	avg/g
Stewart, Darrell	3		28		152	0		143.7 71.3	29	1879			20	259	0	570	43.8
Scott, LJ Lewerke, Brian	3 3	186 206	28 5	0 0	0	0 0	214 211	71.3	29 7	355	190 5		0	25	0 0	2094 360	72.2 51.4
Davis, Felton	3	200	142	0	0	0	142	47.3	22	555 14	342		0	0	0	356	16.2
Holmes, Gerald	3	97	38	0	0	0	135	45.0	31	1112	178		0	0	0	1290	41.6
Jackson, Trishto	3	0	110	0	0	0	110	36.7	12	-1	199		0	0	0	1270	16.5
London, Madre	3	92	10	0	0	0	102	34.0	24	712	48		0	0	0	760	31.7
Rison, Hunter	3	-2	92	0	0	0	90	30.0	3	-2	92		0	0	0	90	30.0
Sokol, Matt	3	0	83	0	0	0	83	27.7	29	0	109		0	0	0	109	3.8
Chambers, Cam	3	0	44	0	0	0	44	14.7	3	0	44		0	0	0	44	14.7
Smith, Tyson	3	0	0	0	0	38	38	12.7	18	0	0		0	0	38	38	2.1
White, Cody	3	0	33	0	0	0	33	11.0	3	0	33		0	0	0	33	11.0
Welch, Andre	1	0	0	0	27	0	27	27.0	1	0	0		0	27	0	27	27.0
Nelson, Laress	3	0	5	18	0	0	23	7.7	3	0	5		18	0	0	23	7.7
Davis, Noah	3	0	0	0	12	0	12	4.0	3	0	0		0	12	0	12	4.0
Dotson, Matt	3	0	7	0	0	0	7	2.3	3	0	7		0	0	0	7	2.3
TEAM	3	-17	0	0	0	0	-17	-5.7									
Total	3 3	662 365	756 397	38 10	191 357	38 59		561.7 396.0									
Opponents	3	200	241	10	201	09	1100	390.0									
Field Goals		a	tt good	l Ion	g blko	ł			att	good	long	bl	kd				
Coghlin, Matt			1 1	4	0 (	)			1	1	40		0				
Total			1 1	4	0 (	)											
Opponents			2 2	2 4	6 (	)											
Punting				no.	yds a	vg Ig	blk		no	vde	avo	lg k	olk				
Hartbarger, Jake					<u>yus</u> a 673 44				no. 126	yds 5318		<u>19</u> 1 61	0				
Total					673 44		-		120	0010	12.2	01	Ū				
Opponents					895 44												
Kickoffs			yds a		ob				<u>no.</u>	yds	avg		ob				
Scanlon, Brett			865 61						14	865	61.8	2	0				
Total			865 61														
Opponents		13	795 61	.2 4	1												

## 2017 Michigan State Football Michigan State Individual Season/Career Statistics (as of Sep 24, 2017) All games

## SEASON

CAREER

##	Defensive Leaders	gp	ua		total		sack	int p	bu	fr	ff l	blk	gp	ua	а	total	tfl	sack	int p	bu	fr	ff k	olk
35	Bachie, Joe	3	7	18	25	0.5							9	10	27	37	2.5						
10	Morrissey, Matt	3	9	9	18	1.5			1				25	24	19	43	1.5			2			
27	Willis, Khari	3	7	11	18	0.5			1				23	25	34	59	0.5			4			
5D	Dowell, Andrew	3	6	11	17	1.0	1.0						28	38	68	106	5.0	2.0	1	3	1		
48	Willekes, Kenny	3	5	10	15	2.5			1				4	5	10	15	2.5			2			
23	Frey, Chris	3	6	9	15	2.5	2.5						42	66	87	153	11.5	5.5			2	1	
34	Simmons, Antjuan	3	5	4	9	0.0							3	5	4	9	0.0						
72	Panasiuk, Mike	3	2	5	7	1.5							3	2	5	7	1.5						
49	Jones, Shane	2	3	4	7	0.0							35	26	36	62	5.0	1.0				3	
2	Layne, Justin	3	3	3	6	0.5							12	14	10	24	2.0		1	1			
19	Butler, Josh	3	3	3	6	0.5	0.5		2				14	6	7	13	2.0	1.0		2			
38	Bullough, Byron	3	1	5	6	1.0							19	2	9	11	1.0						
99	Williams, Raequan	3	2	3	5	2.0	1.0						14	13	20	33	7.0	3.0		1		1	
41	Owens, Gerald	3	1	4	5	0.0							9	1	6	7	0.0						
96	Panasiuk, Jacub	3	3	2	5	1.0							3	3	2	5	1.0						
6D	Dowell, David	3	1	3	4	0.0			2				13	5	9	14	0.0			2	1		
22	Scott, Josiah	3	1	2	3	0.5		1	3				3	1	2	3	0.5		1	3			
51	Stallworth, Kyonta	2		3	3	0.0							4		4	4	0.0						
52	Alexander, Dillon	3		3	3	0.0							6	2	6	8	1.0				1		
93	Jones, Naquan	3		3	3	0.0							3		3	3	0.0						
28	London, Madre	3	1	1	2	0.0							24	1	2	3	0.0						
26	Randle, Brandon	3	1	1	2	1.0	1.0						3	1	1	2	1.0	1.0					
44	Miller, Grayson	2	2		2	0.0							24	30	16	46	1.0		1	2			
15	Smith, Tyson	3	1	1	2	1.5		1					18	12	8	20	3.0		1	5			
81	Sokol, Matt	3	2		2	0.0							29	4	1	5	0.0						
97	Alexander, Justice	1	1	1	2	0.0							2	2	2	4	0.0						
98	Cooper, Demetrius	3		2	2	0.0							41	30	27	57	14.5	8.5		1	2	2	1
9	Long, Dominique	1		1	1	0.0							1		1	1	0.0						
17	Thompson, Tyriq	3		1	1	0.0							14	2	5	7	0.0						
16	Andrews, Austin	1	1		1	0.0							1	1		1	0.0						
50	Harrington, Sean	3	1		1	0.0							14	2		2	0.0				1		
14	Lewerke, Brian	3	1		1	0.0							7	1		1	0.0						
ΤM	TEAM	3	1		1	0.0																	
8	Scanlon, Brett	3		1	1	0.0							3		1	1	0.0						
91	Bowers, Robert	2				0.0							9	2	10	12	1.5	0.5					
	Total	3	77	124	201	18	6	2	10														
	Opponents	3	110	138	248	18	4	2	10	6	7												



## SCORING DRIVES BREAKDOWN

## MSU SCORING DRIVES (Game-by-Game)

Opp.	Plays	Yards	Time	Result	Qtr '
BG	12	67	6:19	TD	2
BG	7	85	1:26	TD	2
BG	10	69	4:35	TD	3
BG	8	45	3:36	TD	3
WMU	4	79	1:37	TD	1
WMU	9	51	2:57	TD	2
WMU	6	75	2:36	TD	3
WMU	9	76	4:59	TD	4
UND	7	75	4:00	TD	1
UND	9	53	3:38	FG	3
UND	7	71	1:35	TD	4

r J	Scoring Play
	London 7-yd. run
	F. Davis 4-yd. pass; Lewerke
	F. Davis 8-yd. pass; Lewerke
	Sokol 13-yd. pass; Lewerke
	Lewerke 61-yd. run
	Scott 15-yd. pass; Lewerke
	Lewerke 1-yd. run
	Scott 2-yd. run
	Stewart 4-yd. pass; Lewerke
	Coghlin 40-yd. FG
	Holmes 25-yd. pass; Lewerke

#### **Quick Strike Breakdown**

Fewest Plays: 4, vs. Western Michigan Fewest Yards: 45, vs. Bowling Green Time of Possession: 1:26, vs. Bowling Green

Longest Drives Breakdown by No. of Plays: 12, vs. Bowling Green by No. of Yards: 85, vs. Bowling Green Time of Possession: 6:19 Longest Scoring Play (run): Lewerke 61-yard run vs. Western Michigan Longest Scoring Play (pass): Holmes 25-yard pass from Lewerke vs. Notre Dame

TD Drive Breakdown No. of TD Scoring Drives: 11 1-9 yards: 0 20-29 yards: 0 30-39 yards: 0 40-49 yards: 1 50-59 yards: 1 60-69 yards: 2 70-79 yards: 5 80-89 yards: 1 90-99 yards: 0

1st Quarter: 2 2nd Quarter: 3 3rd Quarter: 4 4th Quarter: 2

Most Points in a Quarter: 21, 3rd vs. Bowling Green Most Points in 1st Half: 14, twice, last vs. Western Michigan Most Points in 2nd Half: 21, vs. Bowling Green

## **OPPONENT SCORING DRIVES (Game-by-Game)**

<b>Opp.</b> BG	Plays	Yards	Time	Result	Qtr`	Scoring Play '
ВĠ	6	50	2:12	FG	1	Suder 36-yd. FG
UND	7	78	1:55	TD	1	Wimbush 16-yd. run
UND	6	24	2:23	TD	2	Williams 8-yd, pass; Wimbush
UND	5	80	1:34	TD	2	Williams 14-yd, run
UND	8	62	3:19	TD	3	McIntosh 9-yd. run
UND	10	66	5:01	FG	4	46-yd FG

Quick Strike Breakdown Fewest Plays: 5, Notre Dame Fewest Yards: 24, Notre Dame Time of Possession: 1:34, Notre Dame

Longest Drives Breakdown by No. of Plays: 10, Notre Dame by No. of Yards: 80, Notre Dame Time of Possession: 5:01, Notre Dame Longest Scoring Play (run): Williams (Notre Dame) 16-yards Longest Scoring Play (pass): Williams (Notre Dame) 8-yard pass from Wimbush

**TD Drive Breakdown** No. of TD Scoring Drives: 4 **1-9 yards:** 0 **10-19 yards:** 0 **20-29 yards:** 1 **30-39 yards:** 0 **40-49 yards:** 0 **50-59 yards:** 0 **60-69 yards:** 1 70-79 yards: 1 80-89 yards: 1 90-99 yards: 0

1st Quarter: 1 2nd Quarter: 2 3rd Quarter: 1 4th Quarter: 0

Most Points in a Quarter: 14, 1st and 2nd, Notre Dame Most Points in 1st Half: 28, Notre Dame Most Points in 2nd Half: 10, Notre Dame