# Rutgers at Iowa Nov. 11, 2023 | Iowa City, Iowa | Kinnick Stadium

# **POSTGAME NOTES**

Iowa (8-2, 5-2) defeated Rutgers (6-4, 3-4) on Saturday afternoon at Kinnick Stadium.

- With the victory (and Nebraska, Minnesota and Wisconsin losses), Iowa clinches a share of the Big Ten West Division title.
  - It is the third Big Ten West Division title in program history (2015, 2021, 2023).
- The win is Iowa's eighth victory of the season. It is the 15th time the Hawkeyes have reached the eight-win mark under Ferentz. Iowa has won eight or more games in eight of the last nine years (the team was 6-2 during COVID year in 2020).
- The victory is the 194th of head coach Kirk Ferentz's career, moving him into a tie with Michigan's Bo Schembechler for third place in career wins as a member of the Big Ten Conference.
- Iowa improves to 4-0 all-time against Rutgers.

# **INDIVIDUAL NOTES**

- QB Deacon Hill completed 20-of-31 attempts for a career-high 223 yards with two touchdowns and one interception.
  - Had a career-long 54-yard completion to TE Zach Ortwerth in the third quarter. It was Ortwerth's first career reception.
  - Hill had a 10-yard touchdown pass to Kaleb Brown in the fourth quarter his fourth TD pass of the season.
  - The 223 yards are the most passing yards for the team this season.
  - The 20 completions and attempts were both career-highs for Hill.
- TE Addison Ostrenga had a career high eight receptions for a career-best 47 yards.
  - Iowa's tight ends accounted for 101 of the team's 223 receiving yards.
- WR Kaleb Brown had a career-high three receptions for 27 yards, including his first career touchdown in the fourth quarter (10 yarder). Brown also had two rushes for 20 yards.
- RB Leshon Williams rushed for 63 yards on 13 attempts and RB Jaziun Patterson had 14 attempts for 53 yards, including his second touchdown of the season (and career) -- a 4-yard score in the fourth quarter.
- RB Kaleb Johnson rushed for 54 yards on 10 carries he had the longest rush of the day for 27 yards.
- DB Quinn Schulte had a interception in the fourth quarter and returned it 39 yards to the Iowa 9. It Schulte's first interception of the season and third of his career.
- K Drew Stevens went 3-for-4 in field goal attempts, connecting from 32, 43 and 24 yards.
  - Stevens is 17-of-22 in field goal attempts this season and leads lowa with 69 points.

• It is Stevens' third career game with three or more field goals.

# MISCELLANEOUS

- Iowa's defense shut out Rutgers its first shutout of the season and the first since last season's Music City Bowl against Kentucky.
  - It is the team's first shutout in Big Ten play since 2019 (Northwestern)
  - It is the 16th shutout of the Ferentz era.
  - The Rutgers offense didn't cross the 50-yard line.
- Iowa's run defense limited Rutgers to 34 yards, 150 yards below its season average of 184.7.
  - Rutgers' Kyle Monangai the Big Ten's leading rusher was limited to 39 yards on 13 attempts.
- The Hawkeye defense limited Rutgers to 127 yards, its 24th consecutive game allowing 400 or fewer yards. It is the longest active streak nationally.
- The 127 total yards allowed is the fewest yards allowed since September 3, 2022 against South Dakota State (120 yards).
- Iowa's defense has allowed one touchdown or less in eight of the first 10 games of 2023 and 17 of the last 23 games.
- Iowa has allowed 14 or fewer points in 16 of its last 23 games.
- Iowa's defense has allowed just one touchdown in the last four games.
- Since the start of the 2015 season, Iowa is 70-2 when leading by eight points at any point in a game.
- Iowa's offense put up 200+ yards passing and 100+ yards rushing for the first time since Northwestern in 2022 (220 passing/173 rushing).
- Iowa's offense eclipsed 400 yards for the first time in the last 32 games.
- Rutgers won the toss and deferred to the second half; Iowa will receive. The Hawkeyes have played 311 games under head coach Kirk Ferentz. Iowa has opened the game on offense 228 times (147-81). The Hawkeyes have opened the game on defense 83 times (47-36).

# **INSTANT REPLAY**

- 1) Jaziun Patterson touchdown (ruled a TD) confirmed
- 2) Kaleb Brown two-point conversion (ruled good) overturned

# **UP NEXT**

Iowa closes out its home slate Nov. 18, hosting Illinois at 2:30 p.m. (CT) inside Kinnick Stadium. The Senior Day contest will be televised on FS1.



### SCORE BY QUARTERS

Team	1st	2nd	3rd	4th	Total
Rutgers	0	0	0	0	0
Iowa	0	3	3	16	22

### SCORING SUMMARY

Qtr	Time	Scoring Play	V-H
2nd	02:50	IOWA - #18 D.Stevens 32 yd FG, 10-37, 06:06	0-3
3rd	04:18	IOWA - #18 D.Stevens 43 yd FG, 5-54, 02:04	0-6
4th	13:38	IOWA - #9 J.Patterson 4 yd rush (#3 K.Brown pass from #10 D.Hill failed), 9-54, 04:39	0-12
4th	05:43	IOWA - #18 D.Stevens 24 yd FG, 12-44, 06:30	0-15
4th	04:39	IOWA - #3 K.Brown 10 yd pass from #10 D.Hill (#18 D.Stevens kick), 3-9, 00:49	0-22

#### TIME DETAILS

Kickoff time: 02:46 PM End of Game: 05:50 PM Total elapsed: 03:04

#### OFFICIALS

Referee: Larry Smith Umpire: Tim Gover Linesman: Michael Dolce Line judge: Marcus Allen Back judge: Kevin Schwarzel Field judge: Timothy Maguire Side judge: Monte Tilgner Center judge: Thomas Riepenhoff Replay Official: Robert Lu

#### WEATHER

Weather: Sunny 50 F Wind: South East 11 mph





### FULL GAME

### RUTGERS

RUSHING	No.	Gain	Loss	Net	TD	Lg	Avg
Kyle Monangai	13	41	2	39	0	8	3.0
Samuel Brown V	4	11	0	11	0	5	2.8
Aaron Young	1	4	0	4	0	4	4.0
Gavin Wimsatt	3	5	7	-2	0	3	-0.7
ТЕАМ	2	0	18	-18	0	0	-9.0
Totals:	23	61	27	34	0	8	1.5

PASSING			C-A	-l `	Yds	T	כ	Lo	ng	Sa	ack
Gavin Wimsatt			7-18	-1	93	0	1	2	9		1
	Tot	als:	7-18	-1	93	0	1	2	9		1
RECEIVING			TAR	No.	Yard	st	Y	٩C	TD	L	ong
lan Strong			6	3	47		2	7	0		29
Christian Dremel			4	2	27		(	C	0		15
Johnny Langan			2	1	12		8	3	0		12
Kyle Monangai			1	1	7		(	3	0		7
JaQuae Jackson			1	0	0		(	C	0		0
Shawn Bowman			1	0	0		(	C	0		0
Isaiah Washington			2	0	0		(	C	0		0
Samuel Brown V			1	0	0		(	C	0		0
	Tot	als:	18	7	93		3	8	0		29
PUNTING			No.	Yds	Avç	1	Lo	ng	In20	D	ΤВ
Flynn Appleby			9	319	35.4	4	4	6	3		0
	Tot	als:	9	319	35.4	1	4	6	3		0
RETURNS		Pun	t		Kicko	ff			Inter	cep	ot
	No	Yds	s Lg	No	Yds	L	.g	No	) Yo	ls	Lg
Christian Dremel	1	-9	0	0	0		0	0	C	)	0
Max Melton	0	0	0	0	0		0	1	2	2	2
Totals:	1	-9	0	0	0	(	0	1	2	2	2
FIELD GOALS			Qtr	Т	ime	·	Di	st	R	esu	ılt

#### **IOWA**

RUSHING	No.	Ga	in	Loss	Ne	t Ti	ΣL	.g	Avg
Leshon Williams	13	6	5	2	63	3 0	1 2	24	4.8
Kaleb Johnson	10	5	4	0	54	1 0	2	27	5.4
Jaziun Patterson	14	5	3	0	53	3 1		9	3.8
Kaleb Brown	2	2	0	0	20	) (	-	13	10.0
TEAM	1	C	)	1	-1	0	)	0	-1.0
Kaden Wetjen	1	0	)	2	-2	. 0	)	0	-2.0
Deacon Hill	4	5	5	9	-4	0	)	2	-1.0
Nico Ragaini	1	0	)	4	-4	0	)	0	-4.0
Totals	: 46	19	97	18	17	9 1	2	27	3.9
PASSING	(	C-A-	l	Yds	Т	) L	ong	1	Sack
Deacon Hill	2	D-31	-1	223	1		54		0
Tota	s: 2	D-31	-1	223	1		54		0
RECEIVING	TA	R	No.	Yard	ls	YAC	TD	)	Long
Addison Ostrenga	8	3	8	47		17	0		13
Nico Ragaini	1	1	4	48		24	0		17
Kaleb Brown	4	1	3	27		17	1		11
Leshon Williams	2	2	2	24		18	0		17
Zach Ortwerth	-	l	1	54		30	0		54
Seth Anderson	3	3	1	21		1	0		21
Jaziun Patterson	2	2	1	2		0	0		2
Tota	s: 3	1	20	223	3	107	1		54

PUNTING			No.	Yds	Avg	Lo	ng	In20	ТВ
Tory Taylor			3	143	47.7	5	0	1	0
	Tot	als:	3	143	47.7	5	0	1	0
RETURNS		Pun	t	ł	(icko	ff		Inter	cept
	No	Yds	5 Lg	No	Yds	Lg	No	b Yd	s Lg
Cooper DeJean	1	3	3	0	0	0	0	0	0
Quinn Schulte	0	0	0	0	0	0	1	39	39
Totals:	1	3	3	0	0	0	1	39	39
FIELD GOALS	•		Qtr	Ti	me	Dis	t	Re	sult
Drew Stevens			1st	10	:58	47		MIS	SED
Drew Stevens			2nd	02	:50	32		GC	OD
Drew Stevens			3rd	04	:18	43		GC	OD
Drew Stevens			4th	05	:43	24		GC	OD
KICKOFFS		-	No.	Ya	rds	Avg	J	тв	OB
Drew Stevens			6	38	38	64.7	7	5	0
ALL-PURPOSE		-	Rush	Rc	v K	R P	R	IR	Total
Leshon Williams			63	24	0	(	)	0	87
Jaziun Patterson			53	2	0	(	)	0	55
Kaleb Johnson			54	0	0	(	)	0	54
Zach Ortwerth			0	54	0	(	)	0	54

KICKOFFS	No.	Yard	S .	Avg	тв	OB
Jude McAtamney	1	65		65.0	1	0
ALL-PURPOSE	Rush	Rcv	KR	PR	IR	Total
Ian Strong	0	47	0	0	0	47
Kyle Monangai	39	7	0	0	0	46
Christian Dremel	0	27	0	-9	0	18
Johnny Langan	0	12	0	0	0	12
FUMBLES						

Rutgers - Christian Dremel 1-0 Iowa - Deacon Hill 1-0





FIRST DOWNS721Pashing211Pashing59Parally01NET VARDS RUSHING34179Rushing Double Rushing2346Arenge Per Rush1.53.9Rushing Toochdoms01Yards Gared Rushing61197Yards Gared Rushing2718Rushing Toochdoms93223Compeliorier Altemple Int7.1812031-1Avenage Per Antemple5.27.2Avenage Per Antemple3.311.2Passing Toochdoms01Total defense pays4177Avenage Per Antemple5.27.2Avenage Per Antemple3.311.2Passing Toochdoms01Total defense pays4177Avenage Gar Par Play3.15.2Formles: Number-Arat1010Partial defense pays3.15.2Avenage Vards Per Plant35.44.7Avenage Vards Per Plant35.44.7Net Yards Per Plant35.44.7Net Yards Per Plant5.6538Avenage Vards Per Koloff6.53.8Avenage Vards Per Koloff6.53.8Avenage Vards Per Koloff6.53.8Avenage Vards Per Koloff6.53.8Avenage Vards Per Koloff6.93.0Avenage Vards Per Koloff6.93.0Avenage Per Rubum0.00.0<	FULL GAME	RUT	IOWA
Passing\$9Peadity01NET VARDS RUSHING34173Rushing Attempts2346Average Per Rush1.53.9Rushing Touchdowns01Yards Gand Rushing2718Ty Ards Gand Rushing2718NET VARDS PASSING93223Completions Attempts Int718-12031-1Yards Gand Rushing5.27.2Average Per Kompletion13.311.2Passing Touchdowns01TOTAL OFFENSE YARDS127402Total Offense Pays4177Average Per Kompletion13.36.2Fumities: Number Lost1.00Purts YARDS Par Per Lost3.16.2Fundise: Number Lost9.3193.14.3Average Gain Per Bay3.44.7Ner Yards Per Purt35.44.7Ner Yards Per Purt55.150.7Touchaads00Far Catch Par Purt55.36.388Average Vards Per Purt50.06.7Ner Yards Per Kelchil4040Touchaads00Par Lost Per Vards1.45Stards Per Kelchil40.9Ner Yards Per Kelchil50.06.7Ner Yards Per Kelchil50.06.7Ner Yards Per Kelchil50.06.3Stards Per Kelchil50.06.3Stards Per Kelchil50.06.3Stards Per Kelchil <t< th=""><th>FIRST DOWNS</th><th>7</th><th>21</th></t<>	FIRST DOWNS	7	21
Paship59Pendity01NET VARDS RUSHING34179Rushing Attempts29486Average Per Rush1.53.9Rushing Touchdowns01Yards Ganed Rushing2718Yards Ganed Rushing2718Yards Ganed Rushing718-122.3Completions Attempts inti7.18-122.3Yards Ganed Rushing13.311.2Yards Ganed Rushing13.311.2Yards Ganed Rushing12.7400Yards Ganed Rushing13.15.2Yards Ganed Rushing14.177Yards Ganed Rushing14.177Yards Ganed Rushing3.15.2Yards Ganed Rushing3.15.2Pasing Touchdowns1.477Yards Gane Rushing3.15.2Punter Yards7.400.0Punter Yards3.515.3Yards Gane Rushing3.15.2Punter Yards3.44.7Yards Gane Rushing3.15.2Punter Yards3.44.7Yards Gane Rushing3.15.2Yards Gane Rushing3.15.2Yards Gane Rushing3.15.2Punter Yards3.64.1Yards Gane Rushing3.15.2Yards Gane Rushing3.15.2Yards Gane Rushing3.15.2Yards Gane Rushing3.15.2Yards Gane Rushing3.1	Rushing	2	11
NET YARDS PURIHING34179Bushing Altempts2366Average Per Rush1.53.3Rushing Touchdowns01Yands Gaind Rushing2718Yands Gaind Rushing2718Yands Gaind Rushing2718Warns Gaind Rushing527.2Average Per Attempt5.27.2Average Per Attempt1.31.12Yands Gaind Rushing101.1Total offense plays117.1Average Per Completion13.35.2Total offense plays1.15.2Total offense plays1.15.2Purities: Number Lost1.01.0Purities: Number Valt7.400.0Purities: Number Valt5.15.0Purities: Number Valt5.15.0Purities: Number Valt00Purities: Number Valt5.15.0Purities: Number Valt62Varads Per Puriti5.15.3Stack Per Purities: Number Valt62Nat Wards Per Klochf6.56.3Nat Wards Per Klochf6.56.4Nat Wards Per Klochf9.00.0Fair Catch Yards00Purities: Number Yards TD0.400.0Purities: Number Yards TD0.400.0Purities: Number Yards TD0.400.0Purities: Rusher Yards TD0.400.0Purities: Rusher Yards TD0.400.0	Passing	5	9
Pushing Attempts2346Average Per Rush1.53.9Rushing Tourbowns01Yards Gained Rushing61197Yards Lost Rushing Attempts2718NET YARDS PASSING93223Completions Attempts718-1203-11Average Per Attempt5.27.2Average Per Attempt13.311.2Passing Tourbohowns01TOTAL OFFENSE YARDS127400Total offerse plays4177Average Per Completion1.01-0Penaltics: Number-Lost1.01-0Penaltics: Number-Lost7400.0PUNTS'ARDS9-3193-14.3Average Per Completion35.447.7Inside 203150.7Inside 2031 <td>Penalty</td> <td>0</td> <td>1</td>	Penalty	0	1
Average Per Fush1.53.9Rushing Touchdowns01Yards Gaired Rushing61137Yards Caired Rushing2718EVT ANDS PASSINC93223Completions Attempts Int7.16120.311Average Per Attempt5.27.2Average Per Attempt13.311.2Passing Touchdowns01Ortal Offense pisys4177Average Per Attempt3.15.2Total Offense pisys1.01.0Pantles: Number-Lost1-01-0Pentles: Number-Lost1-00.0Punters: Number-Lost3.15.2Fundes: Number-Lost3.15.2Punters: Number-Lost3.15.2Punters: Number-Lost3.15.1Navago Gain Per Punt35.150.7Inside 20315Su'Yards001Touchdoaks001Touchdoaks155Average Yards Per Ruth5.66.388Average Yards Per Kickoff656.388Average Yards Per Kickoff6.00.0Navards Per Pertur9.00.0Touchdoaks15Pair Catch Yards00.0Navards Per Ruturs: Number YdarDD0.00.0Navards Per Ruturs: Number YdarDD0.00.0Navards Per Ruturs: Number YdarDD0.00.0Navards Per Rutur0.00.0<	NET YARDS RUSHING	34	179
Rushing Touchdowns01Yards Calned Rushing2718Yards Lost Rushing2718NET YARDS PASSING93223Completions Attompts Int718-120-31-1Average PC Rompletion15.311.2Passing Touchdowns01Completions Attompts Attompt5.27.2Average PC Rompletion13.311.2Passing Touchdowns01TOTAL OFFENSE YANDS12740-2Total offense plays4177Average PC Romber Lost1010Penaties: Number-Yards7400-0PUNTS-YANDS9-3133-143Average Yards PC Punt35.447.7Inside 2031S0 - Yards01Touchbacks01S1 - Touchbacks15Average PC Rottom65.96-388Average PC Rottom0.00Fair Catch Yards00CircCovF-YADDS1-9-01-30Average PC Rottom0.00.0Touchbacks15Fair Catch Yards00Net Yards PC Rottom0.00.0Punt returns: Namber Yards-TD1-9-01-30Average PC Rottom0.00.0Incereptions: Number Yards-TD0.00.0Post Statis Time Yards0.00.0Post Statis Time Yards0.00.0Post Statis Time Yards0.00.0 <td< td=""><td>Rushing Attempts</td><td>23</td><td>46</td></td<>	Rushing Attempts	23	46
Yards Cash Rushing         61         197           Yards Lost Rushing         27         18           TV ARDS PASING         33         223           Completions Attempts-Int         7.19.1         20.31-1           Average Par Completion         13.3         11.2           Passing Touchdowns         0         1           Total Offense plays         41         77           Average Gain Per Play         3.1         5.2           Average Gain Per Play         3.1         5.2           Fundies: Number-Lost         1-0         -00           Puntis: Number-Lost         9.319         3.143           Average Varia SP Punt         35.1         50.7           Inside S0         3         1           S0- Yards         0         1           Touchbacks         0         1           S1ar Catch         6         2           KICKOFF-VARDS         1-65         6.388           Average Yards Per Kickoff         40         40           Touchbacks         1         5           S1ar Catch         6         2           KICKOFF-VARDS         1-9-0         3.0           Average Yards Per Kickoff	Average Per Rush	1.5	3.9
Yards Losi Rushing2718NET VARDS PASSING36223Completions-Altempts-Int7.18-122.31-1Average PE rattempt5.27.2Average PE rot Completions13.311.2Passing Touchdowns01Total Of EPRE VARDS127402Total of Itense plays4.177Average PE rot Dev Nations1-01-0Penalties: Number-Yards7-400-0PUNTS-YARDS9-3193-143Average Yards Per Punt35.447.7Net Yards Per Punt35.447.7Net Yards Per Punt35.150.7Inside 203150- Yards00Fair Catch62KICKOFF-VARDS1656388Average Yards Per Kuckoff6.04.7Net Yards Per Kuckoff6.04.7Touchbacks00Fair Catch Yards00Average Per Retur-9.03.0Net Yards Per Kuckoff0.00.0Average Per Retur-9.03.0Average Per Retur0.00.0Average Per Retur0.00.0Averag	Rushing Touchdowns	0	1
NET VARDS PASSING93223Completions Attempts-Int7.18.120.31-1Average Per Completion13.311.2Average Per Completion13.311.2Passing Touchdowns01TOTAL OFFENSE VARDS12.7402Total offense plays4177Average Gain Per Play3.15.2Fumbers: Number-Lost1-01-0Penthies: Number-Lost0.00.0PURTS-VARDS9.3193.143Average Gain Per Play3.5.447.7Inside 203.43.1Sol- Yards0.00Fair Catch62.3Touchbacks00Fair Catch6.5.064.7Net Yards Per Nut3.6.15.5Conchbacks15Fair Catch6.02.3Touchbacks15Fair Catch0.00.0Touchbacks15Fair Catch Yards0.00.0Touchbacks15Fair Catch Yards0.00.0Average Per Return0.0.00.0Average Per Return0.0.00.0 <t< td=""><td>Yards Gained Rushing</td><td>61</td><td>197</td></t<>	Yards Gained Rushing	61	197
Completions Attempts Int7.18.120.91.1Average Pr Completion13.311.2Passing Touchtowns01Total OFERSE VARDS127402Total offense plays4177Average Br Completion3.15.2Embles: Number-Yards7400.0Penalties: Number-Yards7400.0PurtTS*VARDS9.3193.14Average Qain Per Play3.15.2Embles: Number-Yards7.400.0PurtTS*VARDS9.3193.14Average Yards Per Punt35.447.7Net Yards Per Punt35.150.7Inside 203150 * Yards00Touchbacks00Fair catch62Average Yards Per Kickoff65.064.7Net Yards Per Kickoff0.00Average Per Return0.00.0Average Per Return0.0 <td>Yards Lost Rushing</td> <td>27</td> <td>18</td>	Yards Lost Rushing	27	18
Average Per Attempt5.27.2Average Per Completion13.311.2Passing Touchdowns01TOTA OFFENSE YARDS127402Total offense plays4177Average Gain Per Play3.15.2Fundies: Number-Lost1-01-0Pontlis: Number Yards9.3193-14.3Average Vards Per Punt35.150.7Inside 2031Sol- Yards00Touchbacks01Touchbacks00Fair catch65.06.388Average Vards Per Kickoff65.06.47Net Yards Per Kickoff65.06.388Average Vards Per Kickoff00Touchbacks15Fair catch65.06.388Average Yards Per Kickoff0.00.0Touchbacks15Fair Catch65.06.388Average Yards Per Kickoff0.00.0Touchbacks15Fair Catch Yards00.0Average Per Return0.00.0Average Per Return0.00.	NET YARDS PASSING	93	223
Average Per Completion         13.3         11.2           Passing Touchdowns         0         1           Total OFFENE VARDS         127         402           Total Offense plays         41         77           Average Gain Per Play         3.1         5.2           Fumbles: Number-Yards         7-40         0-0           PUNTS-YARDS         9319         3.143           Average Vards Per Punt         35.4         47.7           Net Yards Per Punt         35.1         50.7           Inside 20         3         1           50- Yards Per Vicks         0         0           Fouchbacks         0         0           Touchbacks         0         0           Fair Catch Yards         1.65         6.388           Average Yards Per Kickoff         6.0         6.7           Touchbacks         1         5           Fair Catch Yards         0         23           Punt returns: Number-YardsTD         1-9-0         1-3-0           Average Yards Per Kickoff         0.0         0           Touchbacks         1         5         5           Fair Catch Yards         0.0         0         0	Completions-Attempts-Int	7-18-1	20-31-1
Passing Tuckbows01TOTA I OFFENSE YARDS127402Total offense plays1177Average Gain Par Play3.15.2Fumbles: Number-Loat7.400.0Punts: Number-Yards7.400.0Punts: Number-Yards9.3193.143Average Yards Par Punt35.447.7Nards Par Punt35.150.7Insida 2031Sur-Yards Par Punt35.150.7Insida 2031Sur-Yards Par Punt65.06.388Touchbacks00Fair catch65.06.388Average Yards Per Kickoff602KICKOFF-YARDS1.656.388Average Yards Per Kickoff602Verage Yards Per Kickoff00Touchbacks15Sair Catch Nards00Net Yards Per Kickoff0.00.0Verage Per Kickoff0.00.0Verage Per Kickoff0.00.0Net Yards Per Kickoff0.00.0Net Yards Der Kickoff0.00.0Net Yards Der Kickoff0.00.0Pair Catch Nards00.0Net Yards Der Kickoff0.00.0Number-Yards-TD0.200.30Punt eturns: Number-Yards-TD0.200.30Fair Catch Nards0.00.0Punt eturns: Number-Yds-TD0.00.0Nut eturns: Number-Yds-TD0.000.0 <td>Average Per Attempt</td> <td>5.2</td> <td>7.2</td>	Average Per Attempt	5.2	7.2
TOTAL OFFENSE YARDS         127         402           Total offense plays         41         77           Average Gain Per Play         3.1         5.2           Fumbles: Number-Lot         1-0         1-0           Penalties: Number-Lot         1-0         0-0           PUNTS-YARDS         9-319         3-143           Average Yards Per Punt         35.4         47.7           Inside 20         3         1           S0+ Yards         0         1           Touchbacks         0         1           Touchbacks         0         0           KICKOFF-YARDS         1-65         6-388           Average Yards Per Kickoff         50         64.7           Net Yards Per Kickoff         50         64.7           Nat Yards Per Kickoff         50         6.3           Varcage Yards Per Kickoff         50         6.3           Nat Yards Per Kickoff         0         23           Punt returms: Number-Yards-TD         1-9-0         1.30           Varcage Per Retur         0.0         0           Interceptions: Number Yds-TD         1-2-0         1.390           Fund Returms: Number Yds-TD         0.40         0 <td>Average Per Completion</td> <td>13.3</td> <td>11.2</td>	Average Per Completion	13.3	11.2
Total offense plays         41         77           Average Gain Per Play         3.1         5.2           Fumbles: Number-Vards         7-40         0-0           PuNTS-YARDS         9-319         3-143           Average Vards Per Punt         55.4         4.7.7           Net Yards Per Punt         55.1         50.7           Inside 20         3         1           50+ Yards         0         1           Touchbacks         0         0           Fair catch         6         2           KICKOFF-YARDS         1-85         6-388           Average Yards Per Klickoff         40         40           Touchbacks         1         5           Fair catch         6         2           KICKOFF-YARDS         1-8-6         6-388           Average Yards Per Klickoff         40         40           Touchbacks         1         5           Fair Catch Yards         0         23           Punt returns: Number-Yards-TD         1-8-0         1-3-0           Average Per Return         9.0         3.0           Kickoff returns: Number-Yards-TD         1-20         1-39-0           Funt returs: Number-Yar	Passing Touchdowns	0	1
Average Gain Per Play         3.1         5.2           Fundbies: Number-Lots         1.0         1.0           Pontlies: Number-Yards         740         0.0           PUNTS-YARDS         9.319         3.143           Average Yards Per Punt         35.4         47.7           Inside 20         3         1           50- Yards         0         1           Touchbacks         0         0           Fair catch         6         2           KCKOFF-YARDS         165         6-5388           Average Yards Per Kickoff         65.0         64.7           Net Yards Per Kickoff         65.0         64.7           Net Yards Per Kickoff         65.0         64.7           Net Yards Per Kickoff         0         23           Punt returns: Number-Yards-TD         1-9-0         1-3-0           Average Per Return         0.0         0.0           Nort returns: Number-Yds-TD         1-2-0         1-3-0           Average Per Return         0.0         0.0           Notestacts         0         0         0           Riscalin returns: Number-Yds-TD         1-2-0         1-3-0           Average Per Return         0.0-0	TOTAL OFFENSE YARDS	127	402
Fundbles: Number-Yards         1-0         1-0           Penaltise: Number-Yards         7-40         0-0           PUNTS-YArds         9-319         3-143           Average Yards Per Punt         35.4         47.7           Net Yards Per Punt         35.1         50.7           Inside 20         3         1           50- Yards         0         1           Touchbacks         0         0           Fair catch         6         2           KICKOFF-YARDS         1-65         6-6388           Average Yards Per Kickoff         40         40           Touchbacks         1         5           Average Yards Per Kickoff         40         40           Touchbacks         1         5           Fair Catch Yards         0         23           Punt returns: Number-Yards-TD         1-9-0         1-3-0           Average Per Return         9-0         0         0           Average Per Return         0-0         0         0           Istouarer         00         0         0           Possesion Time         21.38         38:22         139:0           Istouarer         00         0	Total offense plays	41	77
Penalties: Number-Yards         7-40         0-0           PUNTS-YARDS         9-319         3-143           Average Yards Per Punt         35.1         50.7           Inside 20         3         1           50- Yards         0         1           Touchbacks         0         0           Fair catch         6         2           Average Yards Per Kickoff         65.0         64.7           KICKOFF-YARDS         165         6388           Average Yards Per Kickoff         40         40           Touchbacks         1         5           Fair Catch Yards Per Kickoff         0         23           Average Park Kickoff         40         40           Average Park Kickoff         9.0         3.0           Kickoff-returms: Number-Yards-TD         1-9-0         1.3-0           Average Per Return         9.0         0.0           Kickoff returms: Number-Yds-TD         0-0-0         0           Interceptions: Number-Yds-TD         0-0-0         0           Inscellaneous Yards         0         0         0           Stouter         21:38         38:622         13:00           Interceptions: Number-Yds-TD <t< td=""><td>Average Gain Per Play</td><td>3.1</td><td>5.2</td></t<>	Average Gain Per Play	3.1	5.2
PURTS-YARDS9.3193.143Average Yards Per Punt35.447.7Net Yards Per Punt35.150.7Inside 203150+ Yards01Touchbacks00Fair catch62KICKOFF-YARDS1656.388Average Yards Per Kickoff65.064.7Netr Yards Per Kickoff023Punt returns: Number-Yards-TD1-9-01.3-0Average Yards0.023Punt returns: Number-Yards-TD1-9-03.0Average Per Return0.00.0Average Per Return0.00.0Average Per Return0.00.0Average Per Return0.00.0Interceptions: Number-Yds-TD1.201.39.0Insteamers: Number-Yds-TD1.200.0Average Per Return0.00.0Insteamers: Number-Yds-TD1.200.0Insteamers: Number-Yds-TD1.200.0Insteamers: Number-Yds-TD1.200.0Insteamers: Number-Yds-TD0.00.0Insteamers: Number-Yds-TD1.200.0Is Quarter0.00.0Is Quarter0.00.0Is Quarter0.00.0Is Quarter0.00.0Put Per Neturn0.00.0Is Quarter0.00.0Is Quarter0.00.0Put Per Neture0.00.0Put Per Neture0.02.2Red-Z	Fumbles: Number-Lost	1-0	1-0
Average Yards Per Punt         35.4         47.7           Net Yards Per Punt         35.1         50.7           Inside 20         3         1           50+ Yards         0         1           Touchbacks         0         0           Fair catch         6         2           KCKOFF YARDS         1.455         6.388           Average Yards Per Kickoff         60         40           Net Yards Per Kickoff         0         40           Touchbacks         1         5           Fair Catch Yards         0         40           Touchbacks         1         5           Fair Catch Yards         0         40           Variage Per Kickoff         40         40           Yards Per Kickoff         0         23           Punt returns: Number-Yards-TD         1-9-0         1-30           Average Per Return         9.0         0           Interceptions: Number-Yds-TD         0-0-0         0           Interceptions: Number-Yds-TD         0-00         0           Fumble Returns: Number-Yds-TD         0-00         0           Possession Time         1238         38:22           1st Quarter	Penalties: Number-Yards	7-40	0-0
Net Yards Per Punt         35.1         50.7           Inside 20         3         1           50- Yards         0         1           Touchbacks         0         0           Fair catch         6         2           KCKOFF-YARDS         65.0         64.7           Net Yards Per Kickoff         40         40           Touchbacks         1         5           Average Yards Per Kickoff         0         23           Punt returns: Number-Yards-TD         1-9-0         1:3-0           Average Per Return         9.0         0.0           Average Per Return         0.0         0.0           Inside Returns: Number-Yds-TD         1-2-0         1.39-0           Kickoff returns: Number-Yds-TD         1-2-0         1.39-0           Fumble Returns: Number-Yds-TD         0.0         0           Kickoff returns: Number-Yds-TD         12-20         1.39-0           Fumble Returns: Number-Yds-TD         0.0         0           Norage Per Return         0.0         0           Social Courter         0.36         11.04           Social Courter         0.36         11.04           Social Courter         0.36         11.04	PUNTS-YARDS	9-319	3-143
Inside 20         3         1           50-Yards         0         1           50-Yards         0         0           Fair catch         6         2           KICKOFF-YARDS         1-85         6-388           Average Yards Per Kickoff         65.0         64.7           Net Yards Per Kickoff         40         40           Touchbacks         1         5           Fair Catch Yards         0         23           Purt returns: Number-Yards-TD         1-9-0         1-3-0           Average Per Return         -9.0         3.0           Kickoff returns: Number-Yds-TD         0-0         0           Average Per Return         -9.0         3.0           Kickoff returns: Number-Yds-TD         0-0         0           Interceptions: Number-Yds-TD         0-0         0           Interceptions: Number-Yds-TD         0-0         0           Fumble Returns: Number-Yds-TD         0-0         0           Possession Time         1:2:0         1:3:90           St Quarter         0:16:6         11:04           3rd Quarter         0:3:6         11:04           3rd Quarter         0:2:0         1:3:00	Average Yards Per Punt	35.4	47.7
50+ Yards         0         1           Touchbacks         0         0           Fair catch         6         2           KCKOFF-YARDS         1-65         6-338           Average Yards Per Kickoff         65.0         64.7           Net Yards Per Kickoff         65.0         64.7           Net Yards Per Kickoff         65.0         64.7           Touchbacks         1         5           Fair Catch Yards         0         23           Purt returms: Number-Yds-TD         1-9-0         1-3-0           Average Per Returm         0.0         0.0           Kickoff returms: Number-Yds-TD         0.0         0.0           Interceptions: Number-Yds-TD         0.0         0.0           Inscelaneous Yards         0         0         0           Possession Time         21:38         38:22         11:04           Sid Quarter         03:36         11:04         37           Yard Quarter         03:36         11:04         37           Yard Quarter         07:36         11:04         31           Stort Carters         0.0         0         15           Yard Quarter         07:36         11:04         32	Net Yards Per Punt	35.1	50.7
Touchbacks         0         0           Fair catch         6         2           KICKOFF-YARDS         1-65         6-388           Average Yards Per Kickoff         65.0         64.7           Net Yards Per Kickoff         40         40           Touchbacks         1         5           Fair Catch Yards         0         23           Punt returns: NumberYadrs.TD         1-9-0         1.3-0           Average Per Return         -9.0         3.0           Kickoff returns: NumberYds.TD         0-0-0         0           Average Per Return         0.0         0.0           Interceptions: NumberYds.TD         0-0-0         0           Average Per Return         0.0         0.0           Interceptions: NumberYds.TD         0-0-0         0           Funble Returns: NumberYds.TD         0-00         0           Stoctare         0         0         0           Jis Quarter         03:56         11:04           Jid Quarter         0-	Inside 20	3	1
Fair catch         6         2           KICKOFF-VARDS         1-65         6-388           Average Yards Per Kickoff         40         40           Net Yards Per Kickoff         40         40           Touchbacks         1         5           Fair Catch Yards         0         23           Punt returns: Number-Yards-TD         9-0         3.0           Kickoff returns: Number-Yds-TD         0-0-0         0-0-0           Average Per Return         9.0         3.0           Kickoff returns: Number-Yds-TD         0-0-0         0.0           Interceptions: Number-Yds-TD         0-0.0         0.0           Interceptions: Number-Yds-TD         0-0.0         0.0           Intoutorn         0818         06:42 </td <td>50+ Yards</td> <td>0</td> <td>1</td>	50+ Yards	0	1
KCKOFF-YARDS         1-65         6-388           Average Yards Per Kickoff         65.0         64.7           Net Yards Per Kickoff         40         40           Touchbacks         1         5           Fair Catch Yards         0         23           Punt returns: Number-Yards-TD         19-0         1-3-0           Average Per Return         9-0         0-0-0           Average Per Return         0.0         0.0           Interceptions: Number-Yds-TD         1-2-0         1-39-0           Fumble Returns: Number-Yds-TD         0.0         0.0           Interceptions: Number-Yds-TD         1-2-0         1-39-0           Fumble Returns: Number-Yds-TD         0.0         0.0           Ned Quarter         0.0         0           Possession Time         21:38         38:22           1 st Quarter         02:00         13:00           Third-Down Conversions         2-11         9-18           Fourth-Down Conversions         0-0         2-2           Red-Zone Scores-Chances         0-0         2-6           Field goals         0-0         2-6           Field goals         0-0         2-6           Field goals         0-	Touchbacks	0	0
Average Yards Per Kickoff         65.0         64.7           Net Yards Per Kickoff         40         40           Touchbacks         1         5           Fair Catch Yards         0         23           Punt returns: Number-Yards-TD         1-9-0         1-3-0           Average Per Return         9.0         3.0           Kickoff returns: Number-Yds-TD         0-0-0         0-0-0           Average Per Return         0.0         0.0           Interceptions: Number-Yds-TD         0-0-0         0-0-0           Functers: Number-Yds-TD         0-0-0         0-0-0           Fundle Returns: Number-Yds-TD         0-0-0         0-0-0           Fundle Returns: Number-Yds-TD         0-0-0         0           Fundle Returns: Number-Yds-TD         0-0-0         0           Stocater         0         0         0           Possession Time         21:38         38:22         15           1st Quarter         02:00         13:00         11:04           3rd Quarter         07:24         07:36         14           Fourth-Down Conversions         2-11         9-18         15           Fourth-Down Conversions         0-0         2-6         16	Fair catch	6	2
Net Yards Per Kickoff         40         40           Touchbacks         1         5           Fair Catch Yards         0         23           Punt returms: Number-Yards-TD         1-9-0         1-3-0           Average Per Return         -9.0         3.0           Kickoff returns: Number-Yds-TD         0-0-0         0-0-0           Average Per Return         0.0         0.0           Interceptions: Number-Yds-TD         1-2-0         1-39-0           Fumble Returns: Number-Yds-TD         0-0-0         0           Fumble Returns: Number-Yds-TD         0-0-0         0           Miscellaneous Yards         0         0         0           Possession Time         21:38         38:22         1           St Quarter         03:56         11:04         37           Yard Quarter         03:56         11:04         37           Yard Quarter         02:00         13:00         1           Fuel-Down Conversions         2-11         9-18         1           Fourth-Down Conversions         0-0         2-2         2           Red-Zone Scores-Chances         0-0         2-6         1         3           Field goals         0-0	KICKOFF-YARDS	1-65	6-388
Touchbacks         1         5           Fair Catch Yards         0         23           Punt returns: Number-Yards-TD         1-9-0         1-3-0           Average Per Return         -9.0         -0.0           Kickoff returns: Number-Yds-TD         0-0-0         0.0           Number-Yds-TD         1-2-0         1-39-0           Interceptions: Number-Yds-TD         0-0-0         0.0           Fumble Returns: Number-Yds-TD         0-0-0         0-0-0           Miscellaneous Yards         0         0         0           Possession Time         21:38         38:22         38:22           1st Quarter         03:56         11:04         300           Yard Quarter         07:24         07:36         410           Yard Quarter         0:200         13:00         11:04           Yard Quarter         0:210         300         11:04           Yard Quarter         0:200         13:00         11:04           Yard Quarter         0:200         13:00         11:04           Yard Quarter         0:0         2:2         12:0         12:0           Fourth-Down Conversions         0:0         2:4         12:0         12:0	Average Yards Per Kickoff	65.0	64.7
Fair Catch Yards         0         23           Punt returns: Number-Yards-TD         1-9-0         1-3-0           Average Per Return         9.0         3.0           Kickoff returns: Number-Yds-TD         0-0-0         0-0-0           Average Per Return         0.0         0.0           Interceptions: Number-Yds-TD         0-0         0.0           Fumble Returns: Number-Yds-TD         0-0-0         0-0-0           Miscellaneous Yards         0         0         0           Possession Time         21:38         38:22         38:22           1st Quarter         03:56         11:04         3rd Quarter         07:36         31:00           Third-Down Conversions         2-11         9-18         9-18         36:0         31:00         31:	Net Yards Per Kickoff	40	40
Punt returns: Number-Yards-TD         1-9-0         1-3-0           Average Per Return         -9.0         3.0           Kickoff returns: Number-Yds-TD         0-0-0         0-0-0           Average Per Return         0.0         0.0           Interceptions: Number-Yds-TD         1-2-0         1-39-0           Fumble Returns: Number-Yds-TD         0-0         0-0           Miscellaneous Yards         0         0           Possession Time         21:38         38:22           1st Quarter         03:56         11:04           3rd Quarter         02:00         13:00           Third-Down Conversions         21:1         9-18           Fourth-Down Conversions         21:1         9-18           Fourth-Down Conversions         0-0         2-2           Red-Zone Scores-Chances         0-0         2-6           Field goals         0-0         2-6           Sacks By: Number-Yards         0-0         2-6           Field Goals         0-0         1-7           PAT Kicks         0-0         1-1	Touchbacks	1	5
Average Per Return         9.0         3.0           Kickoff returns: Number-Yds-TD         0.0         0.0           Average Per Return         0.0         0.0           Interceptions: Number-Yds-TD         1-2.0         1-39.0           Fumble Returns: Number-Yds-TD         0-0.0         0.0           Miscellaneous Yards         0         0         0           Possession Time         21:38         38:22         38:22           1 st Quarter         08:18         06:42         2           2nd Quarter         03:56         11:04         3rd           3rd Quarter         02:00         13:00         11:04           3rd Quarter         02:00         13:00         11:04           Fourth-Down Conversions         2-11         9-18         11:04           Fourth-Down Conversions         0-0         2-2         2           Red-Zone Scores-Chances         0-0         2-6         11:04           Touchdowns         0-0         2-6         11:04           Field goals         0-0         1-7         2-6           Sacks By: Number-Yards         0-0         1-7         2-6           Field Goals         0-0         1-1         2-7	Fair Catch Yards	0	23
Kickoff returns: Number-Yds-TD         0-00         0-00           Average Per Return         0.0         0.0           Interceptions: Number-Yds-TD         1-20         1-39-0           Fumble Returns: Number-Yds-TD         0-00         0           Miscellaneous Yards         0         0           Possession Time         21:38         38:22           1 st Quarter         08:18         06:42           2nd Quarter         03:56         11:04           3rd Quarter         07:24         07:36           4th Quarter         02:00         13:00           Third-Down Conversions         2-11         9-18           Fourth-Down Conversions         0-0         2-2           Red-Zone Scores-Chances         0-0         4-6           Touchdowns         0-0         2-6           Field goals         0-0         1-7           PAT Kicks         0-0         1-1           2Pts Conversions         0-0         1-1           PAT Kicks         0-0         1-1           PAT Kicks         0-0         1-1           Pield Goals         0-0         3-4	Punt returns: Number-Yards-TD	19-0	1-3-0
Average Per Return         0.0           Interceptions: Number-Yds-TD         1-2-0         1-39-0           Fumble Returns: Number-Yds-TD         0-0-0         0-0-0           Miscellaneous Yards         0         0         0           Possession Time         21:38         38:22         1st Quarter         08:18         06:42           2nd Quarter         03:56         11:04         0         0           3rd Quarter         03:56         11:04         0           4th Quarter         02:00         13:00         1           Fourth-Down Conversions         2-11         9-18         0           Fourth-Down Conversions         0-0         2-2	Average Per Return	-9.0	3.0
Interceptions: Number-Yds-TD         1-2-0         1-39-0           Fumble Returns: Number-Yds-TD         0-0-0         0           Miscellaneous Yards         0         0           Possession Time         21:38         38:22           1st Quarter         08:18         06:42           2nd Quarter         03:56         11:04           3rd Quarter         02:00         13:00           4th Quarter         02:00         13:00           Third-Down Conversions         2-11         9-18           Fourth-Down Conversions         0-0         2-2           Red-Zone Scores-Chances         0-0         2-6           Field goals         0-0         2-6           Sacks By: Number-Yards         0-0         1-7           PAT Kicks         0-0         1-1           2Pts Conversions         0-0         1-7           Field Goals         0-0         1-1	Kickoff returns: Number-Yds-TD	0-0-0	0-0-0
Fumble Returns: Number-Yds-TD         0-0-0         0-0-0           Miscellaneous Yards         0         0           Possession Time         21:38         38:22           1st Quarter         08:18         06:42           2nd Quarter         03:56         11:04           3rd Quarter         07:24         07:36           4th Quarter         02:00         13:00           Third-Down Conversions         2-11         9-18           Fourth-Down Conversions         0-0         2-2           Red-Zone Scores-Chances         0-0         4-6           Touchdowns         0-0         2-6           Field goals         0-0         1-7           PAT Kicks         0-0         1-1           2Pts Conversions         0-0         0-1           Field Goals         0-0         3-4	Average Per Return	0.0	0.0
Miscellaneous Yards         0         0           Possession Time         21:38         38:22           1st Quarter         08:18         06:42           2nd Quarter         03:56         11:04           3rd Quarter         07:24         07:36           4th Quarter         02:00         13:00           Third-Down Conversions         2-11         9-18           Fourth-Down Conversions         0-0         2-2           Red-Zone Scores-Chances         0-0         2-6           Touchdowns         0-0         2-6           Sacks By: Number-Yards         0-0         1-7           PAT Kicks         0-0         1-1           2Pts Conversions         0-0         0-1           Field Goals         0-0         3-4	Interceptions: Number-Yds-TD	1-2-0	1-39-0
Possession Time       21:38       38:22         1st Quarter       08:18       06:42         2nd Quarter       03:56       11:04         3rd Quarter       07:24       07:36         4th Quarter       02:00       13:00         Third-Down Conversions       2-11       9-18         Fourth-Down Conversions       0-0       2-2         Red-Zone Scores-Chances       0-0       4-6         Touchdowns       0-0       2-6         Field goals       0-0       1-7         PAT Kicks       0-0       1-1         2Pts Conversions       0-0       0-1         Field Goals       0-0       3-4	Fumble Returns: Number-Yds-TD	0-0-0	0-0-0
1st Quarter       08:18       06:42         2nd Quarter       03:56       11:04         3rd Quarter       07:24       07:36         4th Quarter       02:00       13:00         Third-Down Conversions       2-11       9-18         Fourth-Down Conversions       0-0       2-2         Red-Zone Scores-Chances       0-0       4-6         Touchdowns       0-0       2-6         Field goals       0-0       2-6         Sacks By: Number-Yards       0-0       1-7         PAT Kicks       0-0       1-1         2Pts Conversions       0-0       0-1         Field Goals       0-0       3-4	Miscellaneous Yards	0	0
2nd Quarter       03:56       11:04         3rd Quarter       07:24       07:36         4th Quarter       02:00       13:00         Third-Down Conversions       2-11       9-18         Fourth-Down Conversions       0-0       2-2         Red-Zone Scores-Chances       0-0       2-2         Touchdowns       0-0       2-6         Field goals       0-0       2-6         Sacks By: Number-Yards       0-0       1-7         PAT Kicks       0-0       1-1         2Pts Conversions       0-0       0-1         Field Goals       0-0       3-4	Possession Time	21:38	38:22
3rd Quarter       07:24       07:36         4th Quarter       02:00       13:00         Third-Down Conversions       2-11       9-18         Fourth-Down Conversions       0-0       2-2         Red-Zone Scores-Chances       0-0       2-6         Touchdowns       0-0       2-6         Field goals       0-0       2-6         Sacks By: Number-Yards       0-0       1-7         PAT Kicks       0-0       1-1         2Pts Conversions       0-0       0-1         Field Goals       0-0       3-4	1st Quarter	08:18	06:42
4th Quarter     02:00     13:00       Third-Down Conversions     2-11     9-18       Fourth-Down Conversions     0-0     2-2       Red-Zone Scores-Chances     0-0     4-6       Touchdowns     0-0     2-6       Field goals     0-0     2-6       Sacks By: Number-Yards     0-0     1-7       PAT Kicks     0-0     1-1       2Pts Conversions     0-0     3-4	2nd Quarter	03:56	11:04
Third-Down Conversions2-119-18Fourth-Down Conversions0-02-2Red-Zone Scores-Chances0-04-6Touchdowns0-02-6Field goals0-02-6Sacks By: Number-Yards0-01-7PAT Kicks0-01-12Pts Conversions0-00-1Field Goals0-03-4	3rd Quarter	07:24	07:36
Fourth-Down Conversions0-02-2Red-Zone Scores-Chances0-04-6Touchdowns0-02-6Field goals0-02-6Sacks By: Number-Yards0-01-7PAT Kicks0-01-12Pts Conversions0-00-1Field Goals0-03-4		02:00	13:00
Red-Zone Scores-Chances         0-0         4-6           Touchdowns         0-0         2-6           Field goals         0-0         2-6           Sacks By: Number-Yards         0-0         1-7           PAT Kicks         0-0         1-1           2Pts Conversions         0-0         0-1           Field Goals         0-0         3-4	Third-Down Conversions	2-11	9-18
Touchdowns0-02-6Field goals0-02-6Sacks By: Number-Yards0-01-7PAT Kicks0-01-12Pts Conversions0-00-1Field Goals0-03-4		0-0	2-2
Field goals         0-0         2-6           Sacks By: Number-Yards         0-0         1-7           PAT Kicks         0-0         1-1           2Pts Conversions         0-0         0-1           Field Goals         0-0         3-4	Red-Zone Scores-Chances	0-0	4-6
Sacks By: Number-Yards         0-0         1-7           PAT Kicks         0-0         1-1           2Pts Conversions         0-0         0-1           Field Goals         0-0         3-4			
PAT Kicks         0-0         1-1           2Pts Conversions         0-0         0-1           Field Goals         0-0         3-4			
2Pts Conversions         0-0         0-1           Field Goals         0-0         3-4	Sacks By: Number-Yards	0-0	1-7
Field Goals 0-0 3-4	PAT Kicks	0-0	1-1
		0-0	0-1
Points off Turnover 0 7	Field Goals	0-0	
	Points off Turnover	0	7





### FULL GAME RUTGERS

#	Name		Solo	Ast	Total	Sacks-Yds	TFL-Yds	FF	FR-Yds	Int-Yds	BrUp	Blks	QBH
17	Deion Jennings		7	3	10	0.0-0	1.0-2	0	0-0	0-0	0	0	0
1	Mohamed Toure		6	4	10	0.0-0	0.0-0	0	0-0	0-0	0	0	0
4	Desmond Igbinosun		6	4	10	0.0-0	0.0-0	0	0-0	0-0	1	0	0
10	Flip Dixon		5	2	7	0.0-0	0.0-0	0	0-0	0-0	0	0	0
6	Shaquan Loyal		4	1	5	0.0-0	0.0-0	0	0-0	0-0	0	0	0
7	Robert Longerbeam		2	2	4	0.0-0	0.0-0	0	0-0	0-0	0	0	0
9	Isaiah Iton		2	2	4	0.0-0	0.0-0	0	0-0	0-0	0	0	0
48	Kyonte Hamilton		2	2	4	0.0-0	0.0-0	0	0-0	0-0	0	0	0
71	Aaron Lewis		3	0	3	0.0-0	0.0-0	0	0-0	0-0	0	0	0
16	Max Melton		3	0	3	0.0-0	1.0-4	0	0-0	1-2	1	0	0
14	Jordan Thompson		2	1	3	0.0-0	0.0-0	0	0-0	0-0	0	0	0
51	Troy Rainey		1	1	2	0.0-0	0.0-0	0	0-0	0-0	0	0	0
28	Dariel Djabome		1	1	2	0.0-0	0.0-0	0	0-0	0-0	0	0	0
24	Thomas Amankwaa		1	0	1	0.0-0	0.0-0	0	0-0	0-0	0	0	0
0	Eric Rogers		1	0	1	0.0-0	0.0-0	0	0-0	0-0	0	0	0
14	Isaiah Washington		1	0	1	0.0-0	0.0-0	0	0-0	0-0	0	0	0
55	Zaire Angoy		0	1	1	0.0-0	0.0-0	0	0-0	0-0	0	0	0
23	Wesley Bailey		0	1	1	0.0-0	0.0-0	0	0-0	0-0	0	0	0
99	Michael O'Connor		0	1	1	0.0-0	0.0-0	0	0-0	0-0	0	0	0
		Totals	47	26	73	0.0-0	2.0-6	0	0-0	1-2	2	0	0

### IOWA

# Na	ame		Solo	Ast	Total	Sacks-Yds	TFL-Yds	FF	FR-Yds	Int-Yds	BrUp	Blks	QBH
34 Ja	ay Higgins		2	6	8	0.0-0	1.0-1	0	0-0	0-0	0	0	0
10 Nie	ick Jackson		2	5	7	1.0-7	1.5-7	0	0-0	0-0	0	0	0
85 Lo	ogan Lee		1	4	5	0.0-0	0.5-1	0	0-0	0-0	0	0	0
27 Je	ermari Harris		3	0	3	0.0-0	0.0-0	0	0-0	0-0	2	0	0
49 Et	than Hurkett		2	1	3	0.0-0	0.0-0	0	0-0	0-0	0	0	1
29 Se	ebastian Castro		1	2	3	0.0-0	0.0-0	0	0-0	0-0	1	0	0
45 De	eontae Craig		0	3	3	0.0-0	0.0-0	0	0-0	0-0	0	0	0
94 Ya	ahya Black		1	1	2	0.0-0	0.0-0	0	0-0	0-0	0	0	0
13 Jo	be Evans		1	0	1	0.0-0	0.0-0	0	0-0	0-0	0	0	0
95 Aa	aron Graves		1	0	1	0.0-0	0.0-0	0	0-0	0-0	0	0	0
1 Xa	avier Nwankpa		0	1	1	0.0-0	0.0-0	0	0-0	0-0	0	0	0
30 Qu	uinn Schulte		0	1	1	0.0-0	0.0-0	0	0-0	1-39	0	0	0
3 Cc	ooper DeJean		0	0	0	0.0-0	0.0-0	0	0-0	0-0	1	0	0
		Totals	14	24	38	1.0-7	3.0-9	0	0-0	1-39	4	0	1





#### RUTGERS

RUIGE	:83		IOWA		
Pos	##	OFFENSE	Pos	##	OFFENSE
WR	13	Dremel, Christian	QB	10	Hill, Deacon
WR	14	Washington, Isaiah	WR	3	Brown, Kaleb
QB	2	Wimsatt, Gavin	RB	4	Williams, Leshon
WR	29	Strong, Ian	OL	56	DeJong, Nick
RB	5	Monangai, Kyle	OL	65	Jones, Logan
OL	51	Dunlap Jr., Curtis	OL	67	Dunker, Gennings
OL	59	Zilinskas, Gus	OL	77	Colby, Connor
OL	65	Felter, Bryan	OL	78	Richman, Mason
OL	70	Sutton, Reggie	TE	82	Pascuzzi, Johnny
OL	72	Pierce, Hollin	TE	87	Ostrenga, Addison
WR	9	Jackson, JaQuae	WR	89	Ragaini, Nico
Pos	##	DEFENSE	Pos	##	DEFENSE
LB	1	Toure, Mohamed	DB	1	Nwankpa, Xavier
DB	10	Dixon, Flip	LB	10	Jackson, Nick
DB	16	Melton, Max	DE	13	Evans, Joe
LB	17	Jennings, Deion	DB	27	Harris, Jermari
DL	23	Bailey, Wesley	DB	29	Castro, Sebastian
DB	4	Igbinosun, Desmond	DB	3	DeJean, Cooper
DL	48	Hamilton, Kyonte	DB	30	Schulte, Quinn
DB	6	Loyal, Shaquan	LB	34	Higgins, Jay
DB	7	Longerbeam, Robert	DL	45	Craig, Deontae
DL	71	Lewis, Aaron	DL	85	Lee, Logan
DL	9	Iton, Isaiah	DL	94	Black, Yahya

IOWΔ

#### Rutgers

0-Rogers, Eric, 12-Fletcher, Kenny, 14-Thompson, Jordan, 15-Williams, Zilan, 2-Walker, Moses, 21-Langan, Johnny, 24-Amankwaa, Thomas, 25-Amankwaa, Charles, 26-Salaam, Al-Shadee, 27-Brown V, Samuel, 28-Djabome, Dariel, 29-Yeboah-Kodie, Trevor, 37-Lusardi, Joe, 4-Young, Aaron, 42-Allen, DJ, 5-Abraham, Kessawn, 51-Rainey, Troy, 55-Angoy, Zaire, 8-Wright-Collins, Jamier, 8-Rochelle, Rashad, 87-Bowman, Shawn, 89-Konopka, Victor, 90-Konga, Rene, 93-McAtamney, Jude, 95-Appleby, Flynn, 99-O'Connor, Michael

#### lowa

12-Rexroth, Jaxon, 16-Heinz, Jamison, 17-Deasfernandes, Brenden, 18-Stevens, Drew, 2-Johnson, Kaleb, 20-Hilson, Deavin, 21-Wetjen, Kaden, 22-White, Max, 26-Kolarik, Kael, 36-Montgomery, Jayden, 37-Fisher, Kyler, 39-Elkin, Luke, 4-Entringer, Koen, 41-Harrell, Jaden, 43-Sharar, Karson, 48-Ortwerth, Zach, 48-Llewellyn, Max, 49-Hurkett, Ethan, 54-Thompson, Anterio, 55-Pittman, Jeremiah, 58-Pieper, Kade, 6-Anderson, Seth, 60-Feth, Rusty, 7-Nestor, John, 7-Bostick, Jacob, 76-Elsbury, Tyler, 8-Lee, Deshaun, 88-Large, Hayden, 9-Taylor, Tory, 9-Patterson, Jaziun, 95-Graves, Aaron





### RUTGERS

			Driv	e Started			Drive Ende	ed	Consi	umed
Team	Qtr	Spot	Time	Ot	otained	Spot	Time	How lost	PI - Yds	TOP
RUT	1st	RUT30	10:58	Field	alMissed	IOWA42	06:57	Punt	6 - 28	04:01
RUT		RUT21	04:17		Punt	IOWA44	14:53	Punt	6 - 35	04:24
RUT	2nd	RUT10	11:09		Punt	RUT21	08:56	Punt	4 - 11	02:13
RUT		RUT25	02:50	ĸ	lickoff	RUT43	01:23	Punt	4 - 18	01:27
RUT		RUT08	00:09	Inte	erception	RUT03	00:00	End of half	15	00:09
RUT	3rd	RUT25	15:00	ĸ	lickoff	IOWA50	10:06	Punt	7 - 25	04:54
RUT		RUT26	07:51		Punt	RUT33	06:22	Punt	3 - 7	01:29
RUT		RUT25	04:18	ĸ	lickoff	RUT18	03:17	Punt	37	01:01
RUT	4th	RUT25	13:38	ĸ	lickoff	RUT15	12:13	Punt	310	01:25
RUT		RUT25	05:43	ĸ	lickoff	RUT25	05:28	Interception	1 - 0	00:15
RUT		RUT25	04:39	k	lickoff	RUT20	04:19	Punt	35	00:20
Rutgers				Q1	Q2	Q3	Q4	H1	H2	Total
Time of po	ossession			08:18	03:56	07:24	02:00	12:14	09:24	21:38
3rd down o	conversions	S		1-3	0-2	1-4	0-2	1-5	1-6	2-11
Average fi	ield positior	า		RUT26	RUT14	RUT25	RUT25	RUT19	RUT25	RUT22
4th down o	conversions	S		0-0	0-0	0-0	0-0	0-0	0-0	0-0

#### IOWA

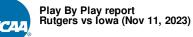
			Drive Started			Drive End	ed	Cons	sumed
Team	Qtr	Spot	Time	Obtained	Spot	Time	How lost	PI - Yds	TOP
IOWA	1st	IOWA25	15:00	Kickoff	RUT30	10:58	Missed FG	10 - 45	04:02
IOWA		IOWA05	06:57	Punt	IOWA24	04:17	Punt	6 - 19	02:40
IOWA	2nd	IOWA09	14:53	Punt	IOWA40	11:09	Punt	6 - 31	03:44
IOWA		IOWA49	08:56	Punt	RUT14	02:50	*FIELD GOAL	10 - 37	06:06
IOWA		IOWA26	01:23	Punt	RUT12	00:09	Interception	8 - 62	01:14
IOWA	3rd	IOWA14	10:06	Punt	IOWA27	07:51	Punt	5 - 13	02:15
IOWA		IOWA21	06:22	Punt	RUT25	04:18	*FIELD GOAL	5 - 54	02:04
IOWA		IOWA46	03:17	Punt	RUT00	13:38	*TOUCHDOWN	9 - 54	04:39
IOWA	4th	RUT50	12:13	Punt	RUT06	05:43	*FIELD GOAL	12 - 44	06:30
IOWA		RUT09	05:28	Interception	RUT00	04:39	*TOUCHDOWN	3 - 9	00:49
IOWA		RUT50	04:19	Punt	RUT06	00:00	End of half	7 - 44	04:19
Iowa			Q1	Q2	Q3	Q4	H1	H2	Total
Time of po	ssession		06:42	11:04	07:36	13:00	17:46	20:36	38:22
3rd down o	conversions		1-4	4-6	1-3	3-5	5-10	4-8	9-18
Average fi	eld position		IOWA15	IOWA28	IOWA27	RUT36	IOWA23	IOWA45	IOWA35
4th down o	conversions		1-1	0-0	0-0	1-1	1-1	1-1	2-2





	Í		Drive S	tarted		Drive E	nded	Consu	med
Team	Qtr	Spot	Time	Obtained	Spot	Time	How lost	PI - Yds	TOP
IOWA	1st	IOWA25	15:00	Kickoff	RUT30	10:58	Missed FG	10 - 45	04:02
RUT		RUT30	10:58	FieldGoalMissed	IOWA42	06:57	Punt	6 - 28	04:01
IOWA		IOWA05	06:57	Punt	IOWA24	04:17	Punt	6 - 19	02:40
RUT		RUT21	04:17	Punt	IOWA44	14:53	Punt	6 - 35	04:24
IOWA	2nd	IOWA09	14:53	Punt	IOWA40	11:09	Punt	6 - 31	03:44
RUT		RUT10	11:09	Punt	RUT21	08:56	Punt	4 - 11	02:13
IOWA		IOWA49	08:56	Punt	RUT14	02:50	*FIELD GOAL	10 - 37	06:06
RUT		RUT25	02:50	Kickoff	RUT43	01:23	Punt	4 - 18	01:27
IOWA		IOWA26	01:23	Punt	RUT12	00:09	Interception	8 - 62	01:14
RUT		RUT08	00:09	Interception	RUT03	00:00	End of half	15	00:09
RUT	3rd	RUT25	15:00	Kickoff	IOWA50	10:06	Punt	7 - 25	04:54
IOWA		IOWA14	10:06	Punt	IOWA27	07:51	Punt	5 - 13	02:15
RUT		RUT26	07:51	Punt	RUT33	06:22	Punt	3 - 7	01:29
IOWA		IOWA21	06:22	Punt	RUT25	04:18	*FIELD GOAL	5 - 54	02:04
RUT		RUT25	04:18	Kickoff	RUT18	03:17	Punt	37	01:01
IOWA		IOWA46	03:17	Punt	RUT00	13:38	<b>*TOUCHDOWN</b>	9 - 54	04:39
RUT	4th	RUT25	13:38	Kickoff	RUT15	12:13	Punt	310	01:25
IOWA		RUT50	12:13	Punt	RUT06	05:43	*FIELD GOAL	12 - 44	06:30
RUT		RUT25	05:43	Kickoff	RUT25	05:28	Interception	1 - 0	00:15
IOWA		RUT09	05:28	Interception	RUT00	04:39	*TOUCHDOWN	3 - 9	00:49
RUT		RUT25	04:39	Kickoff	RUT20	04:19	Punt	35	00:20
IOWA		RUT50	04:19	Punt	RUT06	00:00	End of half	7 - 44	04:19





R1

R2

R1

P2

R3

P3

M	Rut	tgers vs Iowa (Nov 11, 2023) S	Site: Iowa City, Stadium: Ki Attendance: 6
		1st Quarter	
Rutg	gers wins to	oss and defers; UI will receive; RU will defend North end-zone.	
		(15:00) #93 J.McAtamney kickoff 65 yards to the IOWA00, Touchback.	
		arts at 15:00	
		(14:59) #4 L.Williams rush middle for 9 yards gain to the IOWA34 (#6 S.Loyal).	
2-1	RUT42	(14:28) #4 L.Williams rush right for 24 yards gain to the RUT42 (#6 S.Loyal), out of bounds, 1ST DOWN. (14:00) #9 J.Patterson rush middle for 6 yards gain to the RUT36 (#1 M.Toure).	
	RUT36	(13:29) #9 J.Patterson rush right for 2 yards gain to the RUT34 (#1 M.Toure; #17 D.Jennings).	
	RUT34	(12:52) #9 J.Patterson rush middle for 1 yard gain to the RUT33 (#71 A.Lewis).	
	RUT33	(12:21) #10 D.Hill rush middle for 2 yards gain to the RUT31 (#4 D.Igbinosun), 1ST DOWN.	
	RUT31	(11:47) #10 D.Hill pass incomplete short right to #89 N.Ragaini.	
2-10	RUT31	(11:39) Shotgun #10 D.Hill pass incomplete deep left to #89 N.Ragaini.	
	RUT31	(11:36) Shotgun #10 D.Hill pass complete short middle to #87 A.Ostrenga for 1 yard to the RUT30 (#17 D.Jenr	
4-9	RUT30	(11:01) #18 D.Stevens field goal attempt from 47 yards NO GOOD (H: #9 T.Taylor, LS: #39 L.Elkin), clock 10:5	58.
Dut	noro drivo	10 plays, 45 yards, 04:02	
	RUT30	e <b>starts at 10:58</b> (10:57) No Huddle-Shotgun #5 K.Monangai rush left for 7 yards gain to the RUT37 (#34 J.Higgins; #10 N.Jacks	con)
	RUT37		
	RUT40	(09:49) No Huddle-Shotgun #2 G.Wimsatt pass complete short right to #13 C.Dremel for 15 yards to the IOWA	
		Play, 1ST DOWN.	
1-10	IOWA45	i (09:04) No Huddle-Shotgun #2 G.Wimsatt pass incomplete short right to #9 J.Jackson broken up by #3 C.DeJe	ean.
		08:59) No Huddle-Shotgun #5 K.Monangai rush middle for 8 yards gain to the IOWA37 (#85 L.Lee; #10 N.Jac	kson).
		PENALTY RUT False Start (#21 J.Langan) 5 yards from IOWA37 to IOWA42. NO PLAY.	
3-7		PENALTY RUT False Start (#51 C.Dunlap Jr.) 5 yards from IOWA42 to IOWA47. NO PLAY.	
3-12 4-7		(07:47) No Huddle-Shotgun #5 K.Monangai rush middle for 5 yards gain to the IOWA42 (#1 X.Nwankpa; #45 D	D.Craig).
4-7	IOWA42	2 (07:02) #95 F.Appleby punt 37 yards to the IOWA05 fair catch by #3 C.DeJean at IOWA05. 6 plays, 28 yards, 04:01	
lowa	a drive sta	arts at 06:57	
		6 (06:56) #4 L.Williams rush middle for 4 yards gain to the IOWA09 (#4 D.Igbinosun; #55 Z.Angoy).	
		(06:19) #4 L.Williams rush middle for 4 yards gain to the IOWA13 (#1 M.Toure).	
3-2		05:37) #3 K.Brown rush left for 7 yards gain to the IOWA20 (#4 D.Igbinosun; #7 R.Longerbeam), 1ST DOWN.	
	IOWA20		
2-6		(04:37) Shotgun #10 D.Hill pass incomplete short right to #89 N.Ragaini broken up by #4 D.Igbinosun.	
3-6 4-6	IOWA24	(04:32) Shotgun #10 D.Hill pass incomplete short middle to #9 J.Patterson. (04:36) #0 T. Taylor pupt 46 yeards to the PLIT #26 A S	Coloom of
4-0	IOWA24	(04:26) #9 T.Taylor punt 46 yards to the RUT30 muffed by #13 C.Dremel at RUT30 recovered by RUT #26 A.S RUT21, End Of Play.	Salaani al
		6 plays, 19 yards, 02:40	
Rute	aers drive	e starts at 04:17	
	RUT21	(04:17) No Huddle-Shotgun #5 K.Monangai rush middle for 4 yards gain to the RUT25 (#10 N.Jackson; #34 J.I	Higgins).
2-6	RUT25	(03:41) No Huddle-Shotgun #5 K.Monangai rush left for 5 yards gain to the RUT30 (#85 L.Lee; #49 E.Hurkett).	
3-1	RUT30	PENALTY RUT False Start (#59 G.Zilinskas) 5 yards from RUT30 to RUT25. NO PLAY.	
3-6	RUT25	(02:42) No Huddle-Shotgun #2 G.Wimsatt pass complete short left to #29 I.Strong for 29 yards to the IOWA46	(#27
4 4 4		J.Harris), 1ST DOWN.	
1-10 2-9	IOWA46 IOWA45		KSOII).
2-9	10 WA43	(00:38) Timeout by RU.	

(00:38) Timeout by RU. IOWA43 (00:37) No Huddle-Shotgun #5 K.Monangai rush left for 1 yard loss to the IOWA44 (#85 L.Lee; #10 N.Jackson). 3-7

		Time		1st D	owns		Conve	ersions			
Summary	Score	Poss	R	Р	Х	Т	3rd	4td	Rushing	Passing	Penalties
Rutgers	0	08:18	1	2	0	3	1-3	0-0	9-34	2-3-0-44	3-15
Iowa	0	06:42	3	0	0	3	1-4	1-1	10-63	1-5-0-1	0-0





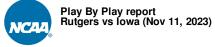
FIRST QUARTER									RUT				IOW	A	
Score									0				0		
FIRST DOWNS									3				3		
RUSHES-YARDS (NE	T)								9-34				10-6	3	
PASSING YDS (NET)									44				1		
Passes Cmp-Att-Int								:	2-3-0				1-5-0	)	
TOTAL OFFENSE PL	AYS-YAF	rds						•	12-78				15-6	4	
Fumble Returns-Yards									0-0				0-0		
Punt Returns-Yards									19				0-0		
Kickoff Returns-Yards									0-0				0-0		
Interception Returns-Y	ards								0-0				0-0		
Punts (Number-Avg)								1	-37.0				1-46.	0	
Fumbles-Lost									1-0				0-0		
Penalties-Yards									3-15				0-0		
Possession Time								(	08:18				06:4	2	
Third-Down Conversion	าร							1	1 of 3				1 of	4	
Fourth-Down Conversion	ons							(	) of 0				1 of	1	
Red-Zone Scores-Char	nces								0-0				0-0		
	F	RUTG	ERS							IOW	/Α				
Rushing	No.	Gain	Loss	Net	TD	Lg	Avg	Rushing	No.	Gain	Loss	Net	TD	Lg	Avg
Kyle Monangai	8	33	1	32	0	8	4.0	Leshon Williams	4	41	0	41	0	24	10.2
Gavin Wimsatt	1	2	0	2	0	2	2.0	Jaziun Patterson	4	13	0	13	0	6	3.2
								Kaleb Brown	1	7	0	7	0	7	7.0
								Deacon Hill	1	2	0	2	0	2	2.0
Passing	C-A-I	Y	ds	TD	Lon	g	Sack	Passing	C-A-I	Ŷ	′ds <sup>′</sup>	TD	Long	g	Sack
Gavin Wimsatt	2-3-0	4	14	0	29		0	Deacon Hill	1-5-0		1	0	1		0
Receiving	TAR	No.	Yard	s Y/	AC	TD	Long	Receiving	TAR	No.	Yards	5 Y/	AC	TD	Long
Ian Strong	1	1	29	2	0	0	29	Addison Ostrenga	1	1	1		1	0	1
Christian Dremel	1	1	15	(	)	0	15	Nico Ragaini	3	0	0	(	0	0	0
JaQuae Jackson	1	0	0	(	)	0	0	Jaziun Patterson	1	0	0	(	0	0	0
Punting	No.	Yds	Avg	Loi	ng	In20	тв	Punting	No.	Yds	Avg	Lo	ng	In20	тв
Flynn Appleby	1	37	37.0	37	7	1	0	Tory Taylor	1	46	46.0	4	6	0	0
Punt Returns	No.		Yards		TD	L	.ong	Punt Returns	No.		Yards		TD	L	.ong
Christian Dremel	1		-9		0		0								
Kick Returns	No.		Yards		TD	L	.ong	Kick Returns	No.		Yards		TD	L	.ong
Tackles	UA-A	۱	Total		Sacks	;	TFL	Tackles	UA-A	4	Total		Sacks		TFL
Mohamed Toure	3-1		4		0.0		0.0	Nick Jackson	0-5		5		0.0		0.5
Desmond Igbinosun	1-2		3		0.0		0.0	Jay Higgins	1-3		4		0.0		0.0
Deion Jennings	1-1		2		0.0		0.0	Logan Lee	0-3		3		0.0		0.5
Shaquan Loyal	2-0		2		0.0		0.0	Deontae Craig	0-1		1		0.0		0.0
Qtr Time Scoring F	Play														V-H



### 2nd Quarter

Iowa drive starts at 14:33         Interval           10         IOWA90         [14:52] #4.LWilliams rush middle for 2 yards gain to the IOWA12 (#14 J.Thompson).           27         IOWA12         [14:52] #4.LWilliams rush middle for 2 yards gain to the IOWA12 (#14 J.Thompson).           27         IOWA12         [14:52] #4.LWilliams rush middle for 2 yards gain to the IOWA33 (#5 S.Loyal; #1 M.Toure).           28         IOWA33         [11:55] #3.LWilliams rush middle for 1 yards gain to the IOWA03 (#1 D.Lenganson).           20         IOWA33         [11:55] #3.LWilliams rush middle for 1 yards gain to the IOWA04 (#17 D.Lennings).           11:11:11:11:11:11:11:11:11:11:11:11:11:	<u>Summ</u> a													
Low drive starts at 14:33           10         IOWA91         [14:21] #41. Williams rush middle for 3 yards gain to the IOWA12 (#14.).Thompson).           27         IOWA12         [14:22] #41. Williams rush middle for 2 yards gain to the IOWA31 (#7 RLongerbeam). IST           30         IOWA14         [14:31] Shotgun 10 D. Hill pass complete short left to #1. Williams tort in the IOWA31 (#7 RLongerbeam).           41         IOWA31         [12:31] Shotgun #10 D. Hill pass complete short left to #1. Williams torts in the IOWA33 (#7 RLongerbeam).           32         IOWA31         [11:51] F9 J. Fadreson rush middle for 1 yard gain to the IOWA40 (#17 D.Jennings).           41         III WM40         [11:61] Timeouth yUI.         Glaps, 31 yards, 03:44           41         RUT22         [11:63] No Huddle-Shotgun #27 S. Brown V rush middle for 3 yards gain to the RUT22 (#3.1 Higgins; #45 D.Craig).           7         RUT25         (94.1) No Huddle-Shotgun #27 S. Brown V rush middle for 3 yards gain to the RUT26 (#3.1 Higgins; #45 D.Craig).           7         RUT25         (94.1) No Huddle-Shotgun #27 S. Brown V rush middle for 1 yards in the RUT26 (#3.1 Higgins; #45 D.Craig).           7         RUT25         (94.1) No Huddle-Shotgun #27 S. Brown V rush middle for 1 yards gain to the RUT26 (#4.1 Higgins; #45 D.Craig).           7         RUT26         (94.1) No Huddle-Shotgun #27 S. Brown V rush middle for 1 yards gain to the RUT26 (#10.1) No PLA           8         RUT26		arv	Score		R			т			Rushina	Passing	Penaltie	es
lows drive starts at 14:33           10         DWAD         [14:21] #4 LWilliams rush middle for 2 yards gain to the IOWA14 (#9 Litor, #48 K Hamilton).           27         IOWA12         [14:22] #4 LWilliams rush middle for 2 yards gain to the IOWA31 (#7 R Longerbeam), IST           30         IOWA13         IOWA13         IOWA13         IOWA31 (#7 R Longerbeam), IST           310         IOWA31         IOWA31         IOWA31         IOWA33         IIOWA33         IOWA33         IIOWA33	I-10 R	(U I 08	Kneel dow	n by Rutge	ers at RL	103 for lo			5 yards, 00	:09				
<ul> <li>lowa drive starts at 14:33</li> <li>low1 (14:22) #4 LWilliams rush middle for 3 yards gain to the IOWA12 (#14 J.Thompson).</li> <li>IOWA12 (14:22) #4 LWilliams rush middle for 2 yards gain to the IOWA14 (#9 Linon; #48 K.Hamilton).</li> <li>IOWA11 (14:34) Shotgun #10 D.Hill pass complete short life to #4 LWilliams for 17 yards to the IOWA31 (#7 R.Longerbeam). IST</li> <li>IOWA31 (13:33) #4 LWilliams rush middle for 2 yards gain to the IOWA33 (#5 S.Loyal. #1 M.Toure).</li> <li>IOWA31 (13:33) #4 LWilliams rush middle for 1 yard gain to the IOWA40 (#17 D.Jennings).</li> <li>I(11:6) Timeout by U.</li> <li>I(11:7) Timeout by Timeo</li></ul>					. =:				52 yards, 01	:14				
<ul> <li>Jowa drive starts at 14:53</li> <li>Jowa JC, Jassen JM, Lindiams rush middle for 3 yards gain to the IOWA12 (#14 J.Thompson).</li> <li>JOWA12 (14:21) #4 L.Williams rush middle for 2 yards gain to the IOWA14 (#9 LInon; #48 K.Hamilton).</li> <li>JOWA14 (14:34) Shotgun #10 D.Hill pass complete short left to #4 L.Williams for 17 yards to the IOWA39 (#4 D.Igbinosun).</li> <li>JOWA15 (14:21) #4 L.Williams rush middle for 2 yards gain to the IOWA32 (#6 S.Loyal; #1 M.Toure).</li> <li>JOWA31 (11:55) #9 J.Paterson rush middle for 1 yard gain to the IOWA40 (#17 D.Jennings).</li> <li>JOWA31 (11:51) #9 J.Taylor punt 50 yards to the RUT10 fair catch by #13 C.Dremel at RUT10.</li> <li><i>6 plays</i>, 31 yards, 03:44</li> <li>Tol WU440 (11:15) #9 T.Taylor punt 50 yards to the RUT10 fair catch by #13 C.Dremel at RUT10.</li> <li><i>6 plays</i>, 31 yards, 03:44</li> <li>Tol WU440 (11:15) #9 T.Taylor punt 50 yards to the RUT10 fair catch by #13 C.Dremel at RUT26 (#3.J.Higgins; #29 S.Castro).</li> <li>RUT26 (10:25) No Huddle-Shotgun #27 S.Brown Y rush middle for 3 yards gain to the RUT26 (#3.J.Higgins; #29 S.Castro).</li> <li>RUT26 (10:30) PINLT Y RUT False Start (#17 D.Jennings) 5 yards the RUT26 (#3.J.Higgins; #29 S.Castro).</li> <li>RUT26 (10:30) PINLT Y RUT False Start (#17 D.Jennings) 5 yards to RUT26 (#3.J.Higgins; #29 S.Castro).</li> <li>RUT27 (10:30) PINLT Y RUT False Start (#17 D.Jennings) 5 yards to RUT26 (#3.J.Higgins; #20 S.Castro).</li> <li>RUT28 (10:30) #95 F.Appleby punt 30 yards to the RUT42 (#10 F.Down).</li> <li>RUT21 (10:30) PINLT Y RUT False Start (#17 D.Jennings) 5 yards torm RUT26 (#3.J.Higgins; #20 S.Castro).</li> <li>RUT31 (10:30) #10 D.Hill pass complete short right to #3 S.Brown for 6 yards to the RUT4 (#10 F.Down).</li> <li>RUT31 (10:30) #10 D.Hill pass complete short right to #3 S.Brown Yush to RUT21. NO PLAY.</li> <li>RUT31 (10:30) #10 D.Hill pass complete short right to #3 S.Brown Yush to RUT23 (#16 M.Melton).</li> <li>R</li></ul>	1-10 R	IUT12		otgun #10	D.Hill pa	ass interce					NI.Melton return	varas to the RU	108, End Of	
<ul> <li>dowa drive starts at 14:33</li> <li>I-10 IOWA05 (14:52) #4 LWilliams rush middle for 3 yards gain to the IOWA12 (#14 J.Thompson).</li> <li>IOWA12 (14:21) #4 LWilliams rush middle for 2 yards gain to the IOWA14 (#9 LIton; #48 K.Hamilton).</li> <li>IOWA14 (14:21) #4 LWilliams rush middle for 2 yards gain to the IOWA23 (#6 S.Loya). #1 M.Toure).</li> <li>IOWA31 (14:21) #4 LWilliams rush middle for 2 yards gain to the IOWA23 (#6 S.Loya). #1 M.Toure).</li> <li>IOWA31 (11:55) #9 J.Patterson rush middle for 1 yard gain to the IOWA23 (#6 S.Loya). #1 M.Toure).</li> <li>IOWA31 (11:16) Time out by U.</li> <li>II:16) Time out by U.</li> <li>II:10 RU10 (11:16) No Huddle-Shotgun #2 G.Wimsatt pass complete short right to #13 C.Dremel at RUT26 (#34 J.Higgins; #29 S.Castro).</li> <li>RUT26 (10:25) No Huddle-Shotgun #2 G.Wimsatt pass incomplete short right to #13 C.Dremel for 12 yards to the RUT22, End Of Ray. IST DOWN.</li> <li>RUT26 (10:29) No Huddle-Shotgun #2 S.Brown Y rush middle for 3 yards gain to the RUT28 (#34 J.Higgins; #29 S.Castro).</li> <li>RUT26 (10:29) No Huddle-Shotgun #2 G.Wimsatt pass incomplete short left to #21 J.Langan boken up by #27 J.Harris.</li> <li>RUT26 (10:29) No Huddle-Shotgun #2 G.Wimsatt pass incomplete short left to #21 J.Langan boken up by #27 J.Harris.</li> <li>RUT26 (10:21) No Huddle-Shotgun #10 D.Hill pass complete short right to #3 K.Brown for 6 yards to the RUT45 (#48 K.Hamilton).</li> <li>RUT26 (10:20) PENALTY RUT False Start (#17 J.Denning) S yards form RUT26 in RUT21. NO PLAY.</li> <li>RUT31 (10:20) No Huddle-Shotgun #10 D.Hill pass complete short right to #3 K.Brown for 6 yards to the RUT45 (#48 K.Hamilton).</li> <li>RUT31 (10:20) PENALTY RUT False Start (#17 J.Canning) S yards form RUT46 in RUT45 (#48 K.Hamilton).</li> <li>RUT45 (10:25) M10 D.Hill pass complete short rig</li></ul>			(00:14) Tin	neout by R	ιU.	•				-		•		P11
<ul> <li>orwa drive starts at 14:33</li> <li>I-10 IOWA09 (14-52) #4 LWilliams rush middle for 3 yards gain to the IOWA12 (#14 J.Thompson).</li> <li>IOWA12 (14-52) #4 LWilliams rush middle for 2 yards gain to the IOWA12 (#14 J.Thompson).</li> <li>IOWA14 (13-31) Shotgum #10 D.Hill gass complete short list to #4 LWilliams for 17 yards to the IOWA39 (#7 R.Longerbeam), IST DOWN.</li> <li>IOWA33 (12:31) Shotgum #10 D.Hill gass complete short middle to 7 #37 A Castronga for 6 yards to the IOWA39 (#4 D.lgbinosun).</li> <li>IOWA33 (12:31) Shotgum #10 D.Hill gass complete short middle to 7 #37 A Castronga for 6 yards to the IOWA39 (#4 D.lgbinosun).</li> <li>IOWA33 (11:55) #9 J.Faylor purt 50 yards to the RUT10 fair catch by #13 C.Dremel at RUT10.</li> <li><i>6 plays</i>, <i>31 yards</i>, <i>03:44</i></li> <li>IOWA40 (11:15) #9 T.Taylor purt 50 yards to the RUT10 fair catch by #13 C.Dremel for 12 yards to the RUT22, End Of Play, 15T DOWN.</li> <li>IOW250 No Huddle-Shotgum #27 S.Brown V rush middle for 1 yard gain to the RUT25 (#34 J.Higgins; #29 S.Castro).</li> <li>RUT26 (09:07) No Huddle-Shotgum #27 S.Brown V rush middle for 1 yard gain to the RUT26 (#34 J.Higgins; #45 D.Craig).</li> <li>RUT26 (09:07) No Huddle-Shotgum #27 S.Brown V rush middle for 1 yard gain to the RUT26 (#34 J.Higgins; #45 D.Craig).</li> <li>RUT26 (09:07) No Huddle-Shotgum #27 S.Brown V rush middle for 1 yard gain to the RUT26 (#34 J.Higgins; #45 D.Craig).</li> <li>RUT26 (09:07) No Huddle-Shotgum #27 S.Brown V rush middle for 1 yard gain to the RUT26 (#34 J.Higgins; #45 D.Craig).</li> <li>RUT26 (09:07) No Huddle-Shotgum #27 S.Brown V rush middle for 1 yard gain to the RUT26 (#14 N.N.N.P.L.Y.</li> <li>RUT26 (09:07) No Huddle-Shotgum #27 S.Brown V rush middle for 1 yard gain to the RUT26 (#14 N.N.N.P.L.Y.</li> <li>RUT26 (09:07) No Huddle-Shotgum #10 D.Hill gass complete short right to % X.Brown for % yards to the RUT45 (#27 J.Harris.</li> <li>RUT46 (08:55) \$41 LWIMIMM rush mush middle for 1 yard g</li></ul>	L-10 P	21 IT22	(00:18) Tin	neout by U			ata ch	ort loft to	#3 K Brown	for 11 yes	rds to the PUT12	End Of Play 197		D1 1
<ul> <li>lowa drive starts at 14:33         <ul> <li>Iol IOXAD0 (14:52) #4 L.Villiams rush middle for 3 yards gain to the IOWA12 (#14 J.Thompson).</li> <li>IOWA12 (14:21) #4 L.Villiams rush middle for 2 yards gain to the IOWA14 (#9 I.Iton; #48 K.Hamilton).</li> <li>IOWA14 L.Villiams rush middle for 2 yards gain to the IOWA33 (#6 S.Loyal; #1 M.Toure).</li> <li>IOWA33 (12:31) Shotgun #10 D.Hill pass complete short middle to #87 A.Ostrenga for 6 yards to the IOWA39 (#4 D.Igbinosun).</li> <li>IOWA33 (12:31) Shotgun #10 D.Hill pass complete short middle to #87 A.Ostrenga for 6 yards to the IOWA39 (#4 D.Igbinosun).</li> <li>IOWA30 (11:5) #97 Latterson rush middle for 1 yard gain to the IOWA40 (#17 D.Jennings).</li> <li>III:16) Timeout by U.</li> <li>IOWA40 (11:5) #87 Layor punt 50 yards to the RUT10 fair catch by #13 C.Dremel for 12 yards to the RUT22, End Of Play, 157 DOWN.</li> <li>IOWA40 (11:08) No Huddle-Shotgun #27 S.Brown V rush middle for 3 yards gain to the RUT25 (#34 J.Higgins; #25 S.Castro).</li> <li>RUT25 (09:37) No Huddle-Shotgun #27 S.Brown V rush middle for 3 yards gain to the RUT25 (#34 J.Higgins; #45 D.Craig).</li> <li>RUT26 (09:37) No Huddle-Shotgun #27 S.Brown V rush middle for 1 yard gain to the RUT25 (#34 J.Higgins; #45 D.Craig).</li> <li>RUT26 (09:37) No Huddle-Shotgun #27 S.Brown V rush middle for 3 yards gain to the RUT26 (#34 J.Higgins; #45 D.Craig).</li> <li>RUT26 (09:37) No Huddle-Shotgun #2 G.Wimsatt Plass complete short inft to #3 L.Bragan broken up by #27 J.Harris.</li> <li>RUT26 (09:37) No Huddle-Shotgun #2 G.Wimsatt Plass Complete short inft to #3 Langan broken up by #27 J.Harris.</li> <li>RUT26 (09:37) No Huddle-Shotgun #10 D.Hill pass complete short inft to #3 Langan broken up by #27 J.Harris.</li> <li>RUT26 (09:37) No Huddle-Shotgun #10 D.Hill pass complete short inft to #3 K.Brown in 6 yard</li></ul></li></ul>	2-10 R	NUT36	(00:26) Sh (00:23) Sh	otgun #10 otgun #10	D.Hill pa	ass incom	plete s	short left	to #89 N.Ra	gaini.	or 13 yards to the	RUT23 (#24 T.An	nankwaa),	P10
owa drive starts at 14:53         10       IOWAD (14:52) #4 L.Williams rush middle for 3 yards gain to the IOWA12 (#14 J.Thompson).         10       IOWAD (14:52) #4 L.Williams rush middle for 2 yards gain to the IOWA14 (#9 I.Iton; #48 K.Hamiton).         51       IOWA14 (13:41) Shotgun #10 D.Hill pass complete short middle to #2 Xotsrenga for 5 yards to the IOWA39 (#4 D.Igbinosun).         11:00       IOWA31 (12:31) Shotgun #10 D.Hill pass complete short middle to #2 Xotsrenga for 5 yards to the IOWA39 (#4 D.Igbinosun).         11:01       IDWA30 (11:55) #91.JPatterson rush middle for 1 yard gain to the IOWA40 (#17 D.Jennings).         11:01       IDWA40 (11:55) #91.JPatterson rush middle for 1 yard gain to the IOWA40 (#17 D.Jennings).         11:01       IDWA40 (11:55) #91.JPatterson rush middle for 1 yard gain to the IOWA40 (#17 D.Jennings).         11:01       IDWA40 (11:55) #91.JPatterson rush middle for 1 yard gain to the RUT25 (#34 J.Higgins; #29 S.Castro).         27       RUT28 (09:47) No Huddle-Shotgun #27 S.Brown V rush middle for 1 yard gain to the RUT26 (#34 J.Higgins; #29 S.Castro).         27       RUT28 (09:31) FNAH040E-Shotgun #27 S.Brown V rush middle for 1 yard gain to the RUT26 (#34 J.Higgins; #29 S.Castro).         27       RUT28 (09:31) FNAH040E-Shotgun #27 S.Brown V rush middle for 1 yard gain to the RUT26 (#34 J.Higgins; #29 S.Castro).         27       RUT28 (09:31) FNAH040E-Shotgun #27 S.Brown V rush middle for 1 yard gain to the RUT26 (#34 J.Higgins; #45 D.Craig).         4       RUT28 (09:31) FNAH040E-Shotgu	I-10 R		1ST DOWN	٧.	•	•		•		-	-	-	,	
lowe drive starts at 14:53         lowed rive starts at 11:59         lowed rive starts at 11:59         lowed rive starts at 11:09         lowed rive starts at 10:00         lowed rive starts at 0:00         lowed rive starts at 0:00         lowed rive starts at 0:00         lowed			bounds, 15	ST DOWN.	•	•		•			•			P9
owa drive starts at 14:53         1-10 [UXM02] (14:52) #4 L.Williams rush middle for 3 yards gain to the IOWA12 (#14 J.Thompson).         127 [UXM12] (14:21) #4 L.Williams rush middle for 2 yards gain to the IOWA14 (#9 I.Iton; #48 K.Hamilton).         155 [UXM14] (13:41) Shotgun #10 D.Hill pass complete short indit to #4 L.Williams for 17 yards to the IOWA31 (#7 R.Longerbeam), IST DOWN.         128 [UXM33] (12:31) Shotgun #10 D.Hill pass complete short middle for 49 ard gain to the IOWA43 (#6 S.Loyal; #1 M.Toure).         128 [UXM33] (11:55) #9 J.Patterson rush middle for 1 yard gain to the IOWA40 (#17 D.Jennings).         1116 [Timeout by UI.         141 [UWA40] (11:15) #9 T.Taylor punt 50 yards to the RUT10 fair catch by #13 C.Dremel at RUT10. <i>6 plays, 31 yards, 03:44</i> RUT26 (10:25) No Huddle-Shotgun #2 G.Wimsatt pass complete short right to #13 C.Dremel tor 12 yards to the RUT22, End Of Play. IST DOWN.         1-10 RUT20 (11:06) No Huddle-Shotgun #27 S.Brown V rush middle for 1 yards gain to the RUT26 (#34.J.Higgins; #29 S.Castro).         27 RUT25 (09:47) No Huddle-Shotgun #27 S.Brown V rush middle for 1 yards gain to the RUT26 to RUT21. NO PLAY.         48 RUT26 (09:07) No Huddle-Shotgun #27 S.Brown V rush middle for 1 yards to the RUT26 to RUT21. NO PLAY.         411 RUT21 (09:01) #95 F.Appleby punt 30 yards to the IOWA49. wirds form RUT26 to RUT21. NO PLAY.         411 RUT21 (09:01) #95 F.Appleby punt 30 yards to the RUT42 (#10 F.Dixon).         411 RUT21 (09:01) #95 F.Appleby punt 30 yards to the RUT40 (#91 Luon). FST DOWN.         411 RUT42 (00:25	2-4 IC	OWA32			D.Hill pa	ass compl	ete de	ep left to	#6 S.Ander	son for 21	yards to the RUT	47 (#10 F.Dixon),	out of	P8
<ul> <li>lowa drive starts at 14:53</li> <li>lowa drive starts at 14:53</li> <li>lowa 14:52; #4 L.Williams rush middle for 3 yards gain to the IOWA12 (#14 J.Thompson).</li> <li>IOWA12 (14:21) #4 L.Williams rush middle for 2 yards gain to the IOWA14 (#9 I.Iton; #48 K.Hamilton).</li> <li>IOWA14 (13:34) Sholgun #10 D.Hill pass complete short left to #4 L.Williams for 17 yards to the IOWA39 (#7 R.Longerbeam), 1ST DOWN.</li> <li>IOWA33 (13:33) #4 L.Williams rush middle for 1 yard gain to the IOWA33 (#6 S.Loval; #1 M.Toure).</li> <li>IOWA33 (13:35) #9 D.Patterson rush middle for 1 yard gain to the IOWA40 (#17 D.Jennings).</li> <li>I11:65 (#9 D.Patterson rush middle for 1 yard gain to the IOWA40 (#17 D.Jennings).</li> <li>I11:61 Timeout by UI.</li> <li>IOWA40 (11:15) #9 D.Taylor punt 50 yards to the RUT10 fair catch by #13 C.Dremel at RUT10.</li> <li><i>6 plays</i>, 31 yards, 03:44</li> <li>Rutgers drive starts at 11:09</li> <li>I10 RUT10 (11:08) No Huddle-Shotgun #2 G.Wimsatt pass complete short right to #13 C.Dremel for 12 yards to the RUT22, End Of Play, IST DOWN.</li> <li>RUT22 (10:25) No Huddle-Shotgun #27 S.Brown V rush middle for 1 yard gain to the RUT25 (#34 J.Higgins; #45 D.Craig).</li> <li>RUT26 (99:07) No Huddle-Shotgun #27 S.Brown V rush middle for 1 yard gain to the RUT26 (#34 J.Higgins; #45 D.Craig).</li> <li>RUT26 (99:01) PENALTY RUT False Start (#17 D.Jennings) S yards from RUT26 to RUT26 (#34 J.Higgins; #45 D.Craig).</li> <li>RUT26 (99:01) PENALTY RUT False Start (#17 D.Jennings) S yards from RUT26 to RUT26 (#34 J.Higgins; #45 D.Craig).</li> <li>RUT30 (98:55) Shotgun #10 D.Hill pass complete short right to #3 K.Brown for 6 yards to the RUT45 (#48 K.Hamilton).</li> <li>RUT4 (99:01) #55 C.Appleby punt 30 yards to the RUT46 (#17 A.Lewis) PENALTY RUT Holding (#16 M.Melton) 10 yards for m RUT40 to RUT30, 152 DOWN. NO PLAY.</li> <li>RUT30 (96:55) #14 L.Williams rush middle for 2 yards gain to the RUT42 (#10 F.Dixon).</li> <li>RUT</li></ul>			(01:22) Sh	otgun #10	D.Hill pa	ass compl	ete sh	ort left to	#87 A.Ostr	enga for 6	yards to the IOW	A32 (#1 M.Toure;	#7	
<ul> <li>low adrive starts at 14:53         <ul> <li>Interventional and the intervention of the interventing of the interventing o</li></ul></li></ul>	-			,			2	4 plays, 1	8 yards, 01	:27				
<ul> <li>low adrive starts at 14:53</li> <li>low Adrive starts at 14:54</li> <li>low Adrive starts at 11:59</li> <li>low Adrive starts at 11:50</li> <li>low Adrive starts at 01:50</li> <li>low Adrive starts at 01:50</li></ul>			(01:31) #9	5 F.Appleb										
lowa drive starts at 14:53         lowa drive starts at 14:54         lowa drive starts at 11:09         lowa drive starts at 08:50         l		NUT36	(01:43) No E.Hurkett),	Huddle-Sl out of bou	hotgun # Inds.	#2 G.Wims	satt pa	iss comp	lete short le	ft to #5 K.N	Monangai for 7 ya	rds to the RUT43		
owa drive starts at 14:53         101       IOWA09         101       IOWA09         101       IOWA014         1101       IOWA014         1101       IOWA014         1101       IOWA014         1101       IOWA014         1110       IOWA14         1110       IOWA14         1111       IOWA14         1111       IOWA14         1111       IDWA14         1111       IDWA14         1111       Immediation         11111       I			J.Harris), o	ut of boun	ds, 1ST	DOWN.	•				0		x *	
<ul> <li>lowa drive starts at 14:53</li> <li>lowa drive starts at 14:54</li> <li>lowa drive starts at 14:54</li> <li>lowa drive starts at 14:54</li> <li>lowa drive starts at 11:59</li> <li>lowa drive starts at 11:50</li> <li>lowa drive starts at 11:50</li> <li>lowa drive starts at 11:50</li> <li>lowa drive starts at 08:56</li> <li>lowa drive starts at 08:50</li> <li>lowa drive starts at 08:50</li> <li>lowa drive starts at 08:50</li></ul>	•	s drive s	starts át 02	:50							Langan for 12 vai	ds to the RUT37	(#27	P5
<ul> <li>low adrive starts at 14:53</li> <li>low Adrive starts at 14:53</li> <li>low Adving (14:52) #4 L.Williams rush middle for 3 yards gain to the IOWA12 (#14 J.Thompson).</li> <li>7 IOWA12 (13:21) #4 L.Williams rush middle for 2 yards gain to the IOWA14 (#9 I.Iton; #48 K.Hamilton).</li> <li>IOWA13 (13:33) #4 L.Williams rush middle for 2 yards gain to the IOWA33 (#6 S.Loyal; #1 M.Toure).</li> <li>IOWA33 (12:31) Shotgun #10 D.Hill pass complete short middle to #87 A.Ostrenga for 6 yards to the IOWA39 (#4 D.Igbinosun).</li> <li>IOWA33 (12:31) Shotgun #10 D.Hill pass complete short middle to #87 A.Ostrenga for 6 yards to the IOWA39 (#4 D.Igbinosun).</li> <li>(11:16) Timeout by UI.</li> <li>IOWA40 (#17 D.Jennings).</li> <li>(11:16) Timeout by UI.</li> <li>IOWA40 (11:15) #9 J.Taylor punt 50 yards to the RUT10 fair catch by #13 C.Dremel at RUT10.</li> <li>6 plays, 31 yards, 03:44</li> </ul> Rutgers drive starts at 11:09 <ul> <li>6 plays, 31 yards, 03:44</li> </ul> Rutgers drive starts at 11:09 <ul> <li>10 RUT2 (10:25) No Huddle-Shotgun #2 G.Wimsatt pass complete short right to #13 C.Dremel for 12 yards to the RUT22, End Of Play, 1ST DOWN.</li> </ul> Provide the rest of the			(02:50) #18	3 D.Stever	ns kickof	f 65 vards								
<ul> <li>low Adive starts at 14:53</li> <li>low Adive starts at 14:53</li> <li>low Adive starts at 14:53</li> <li>low Adive starts at 41:53</li> <li>low Adive starts at 08:56</li> <li>low Adive starts at 11:09</li> <li>low Adive starts at 08:56</li> <li>low Adive starts at 08:56</li> <li>low Adive starts at 11:09</li> <li>low Adive starts at 08:56</li> <li>low Adive starts at 11:09</li> <li>low Adive starts at 11:00</li> <li>low Adi</li></ul>	I-4 R	RUT14	<u>(02:50)</u> #18	B D.Stever	ns field g	joal attem	pt fron	n 32 yarc	ls GOOD (H	: #9 T.Tay	<u>lor, LS: #39 L.Elki</u>	n), clock 02:50.		
<ul> <li>Jowa drive starts at 14:53</li> <li>Jowa 09 (14:52) #4 L.Williams rush middle for 3 yards gain to the IOWA12 (#14 J.Thompson).</li> <li>ToWA12 (14:21) #4 L.Williams rush middle for 2 yards gain to the IOWA14 (#9 I.Iton; #48 K.Hamilton).</li> <li>JOWA12 (13:41) Shotgun #10 D.Hill pass complete short left to #4 L.Williams for 17 yards to the IOWA31 (#7 R.Longerbeam), 1ST DOWN.</li> <li>IOWA31 (13:03) #4 L.Williams rush middle for 2 yards gain to the IOWA33 (#6 S.Loyal; #1 M.Toure).</li> <li>IOWA33 (12:31) Shotgun #10 D.Hill pass complete short middle to #87 A.Ostrenga for 6 yards to the IOWA39 (#4 D.Igbinosun).</li> <li>IOWA33 (11:55) #9 J.Patterson rush middle for 1 yard gain to the IOWA40 (#17 D.Jennings).</li> <li>(11:16) Timeout by UI.</li> <li>IOWA40 (11:15) #9 T.Taylor punt 50 yards to the RUT10 fair catch by #13 C.Dremel at RUT10.</li> <li><i>6 plays</i>, 31 yards, 03:44</li> </ul> Rutges drive starts at 11:09 <i>6 plays</i> , 31 yards, 03:44 Rutges drive starts at 11:09 <i>6 plays</i> , 31 yards, 03:44 Rutges (9) No Huddle-Shotgun #27 S.Brown V rush middle for 1 yard gain to the RUT25 (#34 J.Higgins; #29 S.Castro). 27 RUT25 (09:47) No Huddle-Shotgun #27 S.Brown V rush middle for 1 yard gain to the RUT26 (#34 J.Higgins; #45 D.Craig). 36 RUT26 (09:07) No Huddle-Shotgun #27 S.Brown V rush middle for 1 yards gain to the RUT26 (#34 J.Higgins; #45 D.Craig). 46 RUT26 (09:01) PENALTY RUT False Start (#17 D.Jennings) 5 yards from RUT26 to RUT21. NO PLAY. 111 RUT21 (09:01) #5 F.Appleby punt 30 yards to the IOWA49, 04:01 S.S. Shotgun #10 D.Hill pass complete short right to #3 K.Brown for 6 yards to the RUT45 (#48 K.Hamilton). 4 plays, 11 yards, 02:13 008a drive starts at 08:56 10 IOWA49 (08:55 Shotgun #10 D.Hill pass complete short right to #3 K.Brown for 6 yards to the RUT45 (#48 K.Hamilton). 14 RUT42 (07:07) #10 D.Hill pass complete short right to #3 K.Brown for 6 yards to the RUT45 (#48 K.Hamilton). 14 RUT42 (07:07) #10 D.Hill p	2-3 R	UT13	(04:10) #4 (03:26) #4	L.Williams L.Williams	rush m rush m	iddle for 1 iddle for 2	yard g	gain to th loss to t	e RUT12 (# he RUT14 (*	48 K.Ham #17 D.Jen	ilton; #23 W.Bailey nings).	/).		
<ul> <li>owa drive starts at 14:53</li> <li>I-10 IOWA09 (14:52) #4 L.Williams rush middle for 3 yards gain to the IOWA12 (#14 J.Thompson).</li> <li>IOWA12 (14:52) #4 L.Williams rush middle for 2 yards gain to the IOWA14 (#9 I.Iton; #48 K.Hamilton).</li> <li>IOWA12 (13:41) Shotgun #10 D.Hill pass complete short left to #4 L.Williams for 17 yards to the IOWA31 (#7 R.Longerbeam), 1ST DOWN.</li> <li>IOWA31 (13:03) #4 L.Williams rush middle for 2 yards gain to the IOWA33 (#6 S.Loyal; #1 M.Toure).</li> <li>IOWA33 (12:31) Shotgun #10 D.Hill pass complete short middle to #87 A.Ostrenga for 6 yards to the IOWA39 (#4 D.Igbinosun).</li> <li>(11:55) #9 J.Patterson rush middle for 1 yard gain to the IOWA40 (#17 D.Jennings).</li> <li>(11:16) Timeout by UI.</li> <li>IOWA40 (11:15) #7 T.Taylor punt 50 yards to the RUT10 fair catch by #13 C.Dremel at RUT10.</li> <li><i>6 plays, 31 yards, 03:44</i></li> <li>Rutgers drive starts at 11:09</li> <li>(11:06) No Huddle-Shotgun #27 G.Wimsatt pass complete short right to #13 C.Dremel for 12 yards to the RUT22, End Of Play, 1ST DOWN.</li> <li>I-10 RUT22 (10:25) No Huddle-Shotgun #27 S.Brown V rush middle for 3 yards gain to the RUT26 (#34 J.Higgins; #29 S.Castro).</li> <li>(99:47) No Huddle-Shotgun #27 S.Brown V rush middle for 1 yard gain to the RUT26 (#34 J.Higgins; #29 S.Castro).</li> <li>RUT26 (09:01) PENALTY RUT False Start (#17 D.Jennings) 5 yards from RUT26 to RUT21. NO PLAY.</li> <li>H-11 RUT21 (09:01) #5 F.Appleby punt 30 yards to the IOWA49, out of bounds at IOWA49.</li> <li><i>4 plays, 11 yards, 02:13</i></li> <li>Owa drive starts at 08:56</li> <li>IOWA49 (08:55) Shotgun #10 D.Hill pass complete short right to #3 K.Brown for 6 yards to the RUT45 (#48 K.Hamilton).</li> <li>RUT42 (07:51) #10 D.Hill pass complete short right to #3 K.Brown for 6 yards to the RUT45 (#48 K.Hamilton).</li> <li>RUT42 (07:51) #10 D.Hill pass complete short right to #3 K.Brown for 6 yards to the RUT45 (#48 K.Hamilton).</li> <li>RUT42 (07:51) #10 D.Hill pass complete short right to #3 K.Brown for 6 yards to the RU</li></ul>	I-10 R	RUT20	(04:52) #10	D.Hill pas	ss comp	lete short	right t	o #89 N.	Ragaini for 1	7 yards to	the RUT13 (#7 R.			R7
<ul> <li>owa drive starts at 14:53</li> <li>1-10 IOWA09 (14:52) #4 L. Williams rush middle for 3 yards gain to the IOWA12 (#14 J.Thompson).</li> <li>2-7 IOWA12 (14:21) #4 L. Williams rush middle for 2 yards gain to the IOWA14 (#9 I.Iton; #48 K.Hamilton).</li> <li>3-5 IOWA14 (13:41) Shotgun #10 D.Hill pass complete short left to #4 L.Williams for 17 yards to the IOWA31 (#7 R.Longerbeam), 1ST DOWN.</li> <li>1-10 IOWA33 (12:31) Shotgun #10 D.Hill pass complete short middle to #87 A.Ostrenga for 6 yards to the IOWA39 (#4 D.Igbinosun).</li> <li>1-28 IOWA33 (12:31) Shotgun #10 D.Hill pass complete short middle to #87 A.Ostrenga for 6 yards to the IOWA39 (#4 D.Igbinosun).</li> <li>1-10 IOWA40 (11:15) #9 J.Patterson rush middle for 1 yard gain to the IOWA40 (#17 D.Jennings). (11:16) Timeout by UI.</li> <li>1-11 IOWA40 (11:15) #9 T.Taylor punt 50 yards to the RUT10 fair catch by #13 C.Dremel at RUT10. 6 plays, 31 yards, 03:44</li> <li>Rutgers drive starts at 11:09</li> <li>1-10 RUT20 (11:08) No Huddle-Shotgun #27 S.Brown V rush middle for 3 yards gain to the RUT25 (#34 J.Higgins; #29 S.Castro).</li> <li>2-7 RUT25 (09:47) No Huddle-Shotgun #27 S.Brown V rush middle for 3 yards gain to the RUT26 (#34 J.Higgins; #45 D.Craig).</li> <li>3-6 RUT26 (09:07) No Huddle-Shotgun #2 G.Wimsatt pass incomplete short left to #21 J.Langan broken up by #27 J.Harris.</li> <li>4-7 RUT26 (09:01) PENALTY RUT False Start (#17 D.Jennings) 5 yards from RUT26 to RUT21. NO PLAY.</li> <li>4-11 RUT21 (09:01) #95 F.Appleby punt 30 yards to the RUT40 (#10 F.Dixon).</li> <li>3-7 RUT45 (08:21) #4 L.Williams rush middle for 3 yards gain to the RUT42 (#14 J.Thompson).</li> <li>4-8 (07:51) #10 D.Hill pass complete short right to #3 K.Brown for 6 yards to the RUT45 (#48 K.Hamilton).</li> <li>4-4 RUT45 (08:21) #4 L.Williams rush middle for 2 yards gain to the RUT42 (#10 F.Dixon).</li> <li>3-1 RUT42 (07:51) #10 D.Hill pask complete short right to #3 K.Brown for 6 yards to the RUT45 (#48 K.Hamilton).</li> <li>4-4 RUT45 (08:21) #4 L.Williams rush middle for 2</li></ul>	2-3 R	UT23	(05:59) #4	L.Williams	rush let	ft for 2 yar	ds gai	in to the l	RUT21 (#10	F.Dixon; #	#14 J.Thompson).			
<ul> <li>owa drive starts at 14:53</li> <li>1-10 IOWA09 (14:52) #4 L.Williams rush middle for 3 yards gain to the IOWA12 (#14 J.Thompson).</li> <li>2-7 IOWA12 (14:21) #4 L.Williams rush middle for 2 yards gain to the IOWA14 (#9 Llton; #48 K.Hamilton).</li> <li>3-5 IOWA14 (13:41) Shotgun #10 D.Hill pass complete short left to #4 L.Williams for 17 yards to the IOWA31 (#7 R.Longerbeam), 1ST DOWN.</li> <li>1-10 IOWA33 (12:31) Shotgun #10 D.Hill pass complete short middle to #87 A.Ostrenga for 6 yards to the IOWA39 (#4 D.Igbinosun).</li> <li>3-2 IOWA33 (12:31) Shotgun #10 D.Hill pass complete short middle to #87 A.Ostrenga for 6 yards to the IOWA39 (#4 D.Igbinosun).</li> <li>3-2 IOWA39 (11:55) #9 J.Patterson rush middle for 1 yard gain to the IOWA40 (#17 D.Jennings). (11:16) Timeout by UI.</li> <li>1-1 IOWA40 (11:15) #9 T.Taylor punt 50 yards to the RUT10 fair catch by #13 C.Dremel at RUT10. 6 plays, 31 yards, 03:44</li> <li>Rutgers drive starts at 11:09</li> <li>1-10 RUT22 (10:25) No Huddle-Shotgun #27 S.Brown V rush middle for 3 yards gain to the RUT25 (#34 J.Higgins; #29 S.Castro).</li> <li>2-7 RUT25 (09:47) No Huddle-Shotgun #27 G.Wimsatt pass incomplete short right to #21 J.Langan broken up by #27 J.Harris.</li> <li>1-6 RUT26 (09:01) PENALTY RUT False Start (#17 D.Jennings) 5 yards from RUT26 to RUT21. NO PLAY.</li> <li>1-11 RUT21 (09:01) #5 F.Appleby punt 30 yards to the IOWA49, out of bounds at IOWA49. 4 plays, 11 yards, 02:13</li> <li>Owa drive starts at 08:56</li> <li>1-10 IOWA49 (08:55) Shotgun #10 D.Hill pass complete short right to #3 K.Brown for 6 yards to the RUT45 (#48 K.Hamilton).</li> <li>2-4 RUT45 (08:21) #4 L.Williams rush middle for 3 yards gain to the RUT45 (#48 K.Hamilton).</li> <li>2-4 RUT45 (07:51) #10 D.Hill rush middle for 3 yards gain to the RUT47 (#10 F.Dixon).</li> <li>3-1 RUT42 (07:51) #10 D.Hill rush middle for 3 yards gain to the RUT47 D.DVPLAY.</li> </ul>	-		from RUT4	0 to RUT3	80, 1ST I	DOWN. N	O PLA	Υ.					n) 10 yards	X6
<ul> <li>lowa drive starts at 14:53</li> <li>lowA09 (14:52) #4 L.Williams rush middle for 3 yards gain to the IOWA12 (#14 J.Thompson).</li> <li>loWA12 (14:21) #4 L.Williams rush middle for 2 yards gain to the IOWA14 (#9 I.Iton; #48 K.Hamilton).</li> <li>IOWA12 (13:41) Shotgun #10 D.Hill pass complete short left to #4 L.Williams for 17 yards to the IOWA31 (#7 R.Longerbeam), 1ST DOWN.</li> <li>IOWA31 (13:03) #4 L.Williams rush middle for 2 yards gain to the IOWA33 (#6 S.Loyal; #1 M.Toure).</li> <li>80WA33 (12:31) Shotgun #10 D.Hill pass complete short middle to #87 A.Ostrenga for 6 yards to the IOWA39 (#4 D.Igbinosun).</li> <li>IOWA39 (11:55) #9 J.Patterson rush middle for 1 yard gain to the IOWA40 (#17 D.Jennings). (11:16) Timeout by UI.</li> <li>IOWA40 (11:15) #9 T.Taylor punt 50 yards to the RUT10 fair catch by #13 C.Dremel at RUT10. 6 plays, 31 yards, 03:44</li> <li>Rutgers drive starts at 11:09</li> <li>IOWA40 (11:25) No Huddle-Shotgun #2 G.Wimsatt pass complete short right to #13 C.Dremel for 12 yards to the RUT22, End Of Play, 1ST DOWN.</li> <li>IOUE2 (10:25) No Huddle-Shotgun #27 S.Brown V rush middle for 1 yard gain to the RUT26 (#34 J.Higgins; #29 S.Castro).</li> <li>RUT26 (09:07) No Huddle-Shotgun #27 S.Brown V rush middle for 1 yard gain to the RUT26 (#34 J.Higgins; #45 D.Craig).</li> <li>RUT26 (09:07) No Huddle-Shotgun #2 G.Wimsatt pass incomplete short left to #21 J.Langan broken up by #27 J.Harris.</li> <li>RUT26 (09:01) PENALTY RUT False Start (#17 D.Jennings) 5 yards for mRUT26 to RUT21. NO PLAY.</li> <li><i>4 plays, 11 yards, 02:13</i></li> <li>IOWA49 (08:55) Shotgun #10 D.Hill pass complete short right to #3 K.Brown for 6 yards to the RUT45 (#48 K.Hamilton).</li> </ul>	3-1 R	UT42	(07:51) #10	) D.Hill rus	sh middle	e for 2 yar	ds gai	in to the l	RUT40 (#9	.Iton), 1ST	DOWN.			R5
<ul> <li>owa drive starts at 14:53</li> <li>1-10 IOWA09 (14:52) #4 L.Williams rush middle for 3 yards gain to the IOWA12 (#14 J.Thompson).</li> <li>2-7 IOWA12 (14:21) #4 L.Williams rush middle for 2 yards gain to the IOWA14 (#9 I.Iton; #48 K.Hamilton).</li> <li>3-5 IOWA14 (13:41) Shotgun #10 D.Hill pass complete short left to #4 L.Williams for 17 yards to the IOWA31 (#7 R.Longerbeam), 1ST DOWN.</li> <li>1-10 IOWA31 (13:03) #4 L.Williams rush middle for 2 yards gain to the IOWA33 (#6 S.Loyal; #1 M.Toure).</li> <li>2-8 IOWA33 (12:31) Shotgun #10 D.Hill pass complete short middle to #87 A.Ostrenga for 6 yards to the IOWA39 (#4 D.Igbinosun).</li> <li>3-2 IOWA33 (12:31) Shotgun #10 D.Hill pass complete short middle to #87 A.Ostrenga for 6 yards to the IOWA39 (#4 D.Igbinosun).</li> <li>3-2 IOWA33 (12:31) Shotgun #10 D.Hill pass complete short middle to #87 A.Ostrenga for 6 yards to the IOWA39 (#4 D.Igbinosun).</li> <li>3-2 IOWA33 (12:31) Shotgun #10 D.Hill pass complete short middle to #87 A.Ostrenga for 6 yards to the IOWA39 (#4 D.Igbinosun).</li> <li>3-2 IOWA39 (11:55) #9 J.Patterson rush middle for 1 yard gain to the IOWA40 (#17 D.Jennings). (11:16) Timeout by UI.</li> <li>4-1 IOWA40 (11:15) #9 T.Taylor punt 50 yards to the RUT10 fair catch by #13 C.Dremel at RUT10. 6 plays, 31 yards, 03:44</li> <li>Rutgers drive starts at 11:09</li> <li>1-10 RUT10 (11:08) No Huddle-Shotgun #2 G.Wimsatt pass complete short right to #13 C.Dremel for 12 yards to the RUT22, End Of Play, 1ST DOWN.</li> <li>1-10 RUT22 (10:25) No Huddle-Shotgun #27 S.Brown V rush middle for 1 yard gain to the RUT26 (#34 J.Higgins; #29 S.Castro).</li> <li>2-7 RUT25 (09:47) No Huddle-Shotgun #27 S.Brown V rush middle for 1 yard gain to the RUT26 (#34 J.Higgins; #45 D.Craig).</li> <li>3-6 RUT26 (09:07) No Huddle-Shotgun #2 G.Wimsatt pass incomplete short left to #21 J.Langan broken up by #27 J.Harris.</li> <li>4-6 RUT26 (09:01) PENALTY RUT False Start (#17 D.Jennings) 5 yards from RUT26 to RUT21. NO PLAY.</li> <li>4-7 IOWA49, out of bounds at IOWA49. 4 pla</li></ul>	I-10 IC	OWA49	(08:55) Sh	otgun #10								(#48 K.Hamilton).		
<ul> <li>owa drive starts at 14:53</li> <li>I-10 IOWA09 (14:52) #4 L.Williams rush middle for 3 yards gain to the IOWA12 (#14 J.Thompson).</li> <li>IOWA12 (14:21) #4 L.Williams rush middle for 2 yards gain to the IOWA14 (#9 I.Iton; #48 K.Hamilton).</li> <li>IOWA12 (14:21) #4 L.Williams rush middle for 2 yards gain to the IOWA14 (#9 I.Iton; #48 K.Hamilton).</li> <li>IOWA14 (13:41) Shotgun #10 D.Hill pass complete short left to #4 L.Williams for 17 yards to the IOWA31 (#7 R.Longerbeam), 1ST DOWN.</li> <li>IOWA31 (13:03) #4 L.Williams rush middle for 2 yards gain to the IOWA33 (#6 S.Loyal; #1 M.Toure).</li> <li>IOWA33 (12:31) Shotgun #10 D.Hill pass complete short middle to #87 A.Ostrenga for 6 yards to the IOWA39 (#4 D.Igbinosun).</li> <li>IOWA39 (11:55) #9 J.Patterson rush middle for 1 yard gain to the IOWA40 (#17 D.Jennings). (11:16) Timeout by UI.</li> <li>IOWA40 (11:15) #9 T.Taylor punt 50 yards to the RUT10 fair catch by #13 C.Dremel at RUT10. 6 plays, 31 yards, 03:44</li> <li>Rutgers drive starts at 11:09</li> <li>I-10 RUT10 (11:08) No Huddle-Shotgun #2 G.Wimsatt pass complete short right to #13 C.Dremel for 12 yards to the RUT22, End Of Play, 1ST DOWN.</li> <li>I-10 RUT22 (10:25) No Huddle-Shotgun #27 S.Brown V rush middle for 3 yards gain to the RUT26 (#34 J.Higgins; #29 S.Castro).</li> <li>I-7 RUT25 (09:47) No Huddle-Shotgun #2 G.Wimsatt pass incomplete short left to #21 J.Langan broken up by #27 J.Harris.</li> <li>I-6 RUT26 (09:07) No Huddle-Shotgun #2 G.Wimsatt pass incomplete short left to #21 J.Langan broken up by #27 J.Harris.</li> <li>I-6 RUT26 (09:01) PENALTY RUT False Start (#17 D.Jennings) 5 yards from RUT26 to RUT21. NO PLAY.</li> </ul>			. ,		by punt 3	30 yards to					449.			
<ul> <li>In the interval of th</li></ul>	4-6 R	UT26	(09:01) PE	NALTY RU	JT False	e Start (#1	7 D.Je	nnings) !	5 yards from	n RUT26 to	) RUTŽ1. NO PLA		S.	
<ul> <li>Iowa drive starts at 14:53</li> <li>I-10 IOWA09 (14:52) #4 L.Williams rush middle for 3 yards gain to the IOWA12 (#14 J.Thompson).</li> <li>IOWA12 (14:21) #4 L.Williams rush middle for 2 yards gain to the IOWA14 (#9 I.Iton; #48 K.Hamilton).</li> <li>IOWA14 (13:41) Shotgun #10 D.Hill pass complete short left to #4 L.Williams for 17 yards to the IOWA31 (#7 R.Longerbeam), 1ST DOWN.</li> <li>IOWA31 (13:03) #4 L.Williams rush middle for 2 yards gain to the IOWA33 (#6 S.Loyal; #1 M.Toure).</li> <li>IOWA33 (12:31) Shotgun #10 D.Hill pass complete short middle to #87 A.Ostrenga for 6 yards to the IOWA39 (#4 D.Igbinosun).</li> <li>IOWA39 (11:55) #9 J.Patterson rush middle for 1 yard gain to the IOWA40 (#17 D.Jennings). (11:16) Timeout by UI.</li> <li>IOWA40 (11:15) #9 T.Taylor punt 50 yards to the RUT10 fair catch by #13 C.Dremel at RUT10. 6 plays, 31 yards, 03:44</li> <li>Rutgers drive starts at 11:09</li> <li>I-10 RUT10 (11:08) No Huddle-Shotgun #2 G.Wimsatt pass complete short right to #13 C.Dremel for 12 yards to the RUT22, End Of Play, 1ST DOWN.</li> </ul>	2-7 R	UT25	(09:47) No	Huddle-Sl	hotgun #	#27 S.Brov	wn V r	ush midd	lle for 1 yard	d gain to th	e RUT26 (#34 J.H	liggins; #45 D.Cra	aig).	
<ul> <li>In the starts at 14:53</li> <li>In the IOWA09 (14:52) #4 L.Williams rush middle for 3 yards gain to the IOWA12 (#14 J.Thompson).</li> <li>IOWA12 (14:21) #4 L.Williams rush middle for 2 yards gain to the IOWA14 (#9 I.Iton; #48 K.Hamilton).</li> <li>IOWA14 (13:41) Shotgun #10 D.Hill pass complete short left to #4 L.Williams for 17 yards to the IOWA31 (#7 R.Longerbeam), 1ST DOWN.</li> <li>IOWA31 (13:03) #4 L.Williams rush middle for 2 yards gain to the IOWA33 (#6 S.Loyal; #1 M.Toure).</li> <li>IOWA33 (12:31) Shotgun #10 D.Hill pass complete short middle to #87 A.Ostrenga for 6 yards to the IOWA39 (#4 D.Igbinosun).</li> <li>IOWA33 (11:55) #9 J.Patterson rush middle for 1 yard gain to the IOWA40 (#17 D.Jennings).</li> <li>(11:16) Timeout by UI.</li> <li>IOWA40 (11:15) #9 T.Taylor punt 50 yards to the RUT10 fair catch by #13 C.Dremel at RUT10.</li> <li><i>6 plays, 31 yards, 03:44</i></li> </ul>			Play, 1ST I	DOWN.	0		•			•	,			P4
<ul> <li>Iowa drive starts at 14:53</li> <li>I-10 IOWA09 (14:52) #4 L.Williams rush middle for 3 yards gain to the IOWA12 (#14 J.Thompson).</li> <li>IOWA12 (14:21) #4 L.Williams rush middle for 2 yards gain to the IOWA14 (#9 I.Iton; #48 K.Hamilton).</li> <li>IOWA14 (13:41) Shotgun #10 D.Hill pass complete short left to #4 L.Williams for 17 yards to the IOWA31 (#7 R.Longerbeam), 1ST DOWN.</li> <li>IOWA31 (13:03) #4 L.Williams rush middle for 2 yards gain to the IOWA33 (#6 S.Loyal; #1 M.Toure).</li> <li>IOWA33 (12:31) Shotgun #10 D.Hill pass complete short middle to #87 A.Ostrenga for 6 yards to the IOWA39 (#4 D.Igbinosun).</li> <li>IOWA39 (11:55) #9 J.Patterson rush middle for 1 yard gain to the IOWA40 (#17 D.Jennings). (11:16) Timeout by UI.</li> <li>IOWA40 (11:15) #9 T.Taylor punt 50 yards to the RUT10 fair catch by #13 C.Dremel at RUT10.</li> </ul>	•								· ·					
<ul> <li>owa drive starts at 14:53</li> <li>I-10 IOWA09 (14:52) #4 L.Williams rush middle for 3 yards gain to the IOWA12 (#14 J.Thompson).</li> <li>IOWA12 (14:21) #4 L.Williams rush middle for 2 yards gain to the IOWA14 (#9 I.Iton; #48 K.Hamilton).</li> <li>IOWA14 (13:41) Shotgun #10 D.Hill pass complete short left to #4 L.Williams for 17 yards to the IOWA31 (#7 R.Longerbeam), 1ST DOWN.</li> <li>IOWA31 (13:03) #4 L.Williams rush middle for 2 yards gain to the IOWA33 (#6 S.Loyal; #1 M.Toure).</li> <li>IOWA33 (12:31) Shotgun #10 D.Hill pass complete short middle to #87 A.Ostrenga for 6 yards to the IOWA39 (#4 D.Igbinosun).</li> </ul>			(11:16) Tin	neout by U	И.		e RU1	[10 fair c	atch by #13	C.Dremel				
owa drive starts at 14:53 1-10 IOWA09 (14:52) #4 L.Williams rush middle for 3 yards gain to the IOWA12 (#14 J.Thompson). 2-7 IOWA12 (14:21) #4 L.Williams rush middle for 2 yards gain to the IOWA14 (#9 I.Iton; #48 K.Hamilton). 3-5 IOWA14 (13:41) Shotgun #10 D.Hill pass complete short left to #4 L.Williams for 17 yards to the IOWA31 (#7 R.Longerbeam), 1ST DOWN.	2-8 IC	DWA33	(12:31) Sh	otgun #10	D.Hill pa	ass compl	ete sh	ort middl	e to #87 A.C	Ostrenga fo	or 6 yards to the I	OWA39 (#4 D.Igbi	inosun).	
owa drive starts at 14:53 I-10 IOWA09 (14:52) #4 L.Williams rush middle for 3 yards gain to the IOWA12 (#14 J.Thompson). 2-7 IOWA12 (14:21) #4 L.Williams rush middle for 2 yards gain to the IOWA14 (#9 I.Iton; #48 K.Hamilton).			DOWŃ.	•	•	•						31 (#7 R.Longerb	eam), 151	P4
	-10 IC 2-7 IC	OWA09 OWA12	(14:52) #4 (14:21) #4	L.Williams L.Williams	rush m	iddle for 2	yards	gain to t	he IOWA14	(#9 I.Iton;	#48 K.Hamilton).			
-8 IOWA44 (15:00) #95 F.Appleby punt 35 yards to the IOWA09 fair catch by #3 C.DeJean at IOWA09. 6 plays, 35 yards, 04:24					y punt a	o yarus it					an at iOwau9.			
2nd Quarter (00:38) Timeout by RU . 8 IOWA44 (15:00) #05 E Appleby pupt 35 yards to the IOWA09 fair catch by #3 C Do lean at IOWA09	8 10					85 varde te	tha li		air catch by	#2 C Do k				

# POWERED BY **Sequences**



NCAA. Play	/ By Play rep gers vs Iowa	ort (Nov 11, 20	023)							Sit	ate: Nov 11, 2023 e: Iowa City, Iowa Stadium: Kinnick Attendance: 69250
Iowa	3	11:04	2	5	1	8	4-6	0-0	10-15	10-13-1-105	0-0



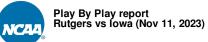


0-3

													Allen	uance	9. 09200
SECOND QUARTER									RUT				IOWA	١	
Score									0				3		
FIRST DOWNS									2				8		
RUSHES-YARDS (NE	T)								42				10-15		
PASSING YDS (NET)									31				105		
Passes Cmp-Att-Int									3-5-0				10-13-	1	
TOTAL OFFENSE PL	AYS-YAI	RDS							9-29				23-120	)	
Fumble Returns-Yards									0-0				0-0		
Punt Returns-Yards									0-0				1-3		
Kickoff Returns-Yards									0-0				0-0		
Interception Returns-Y	ards								1-2				0-0		
Punts (Number-Avg)									3-33.0				1-50.0	)	
Fumbles-Lost									0-0				0-0		
Penalties-Yards									2-15				0-0		
Possession Time									03:56				11:04		
Third-Down Conversion	าร								0 of 2				4 of 6	i	
Fourth-Down Conversion	ons								0 of 0				0 of 0	)	
Red-Zone Scores-Char	nces								0-0				1-2		
	I	RUTG	ERS							IOV	VA				
Rushing	No.	Gain	Loss	Net	TD	Lg	Avg	Rushing	No.	Gain	Loss	Net	TD	Lg	Avg
Samuel Brown V	2	4	0	4	0	3	2.0	Leshon Williams	7	13	2	11	0	3	1.6
Kyle Monangai	1	0	1	-1	0	0	-1.0	Deacon Hill	2	3	0	3	0	2	1.5
TEAM	1	0	5	-5	0	0	-5.0	Jaziun Patterson	1	1	0	1	0	1	1.0
Passing	C-A-I	Y	ds 1	D	Lon	g	Sack	Passing	C-A	<b>\-I</b>	Yds	TD	Lon	g	Sack
Gavin Wimsatt	3-5-0	3	31	0	12		0	Deacon Hill	10-1	3-1	105	0	21		0
Receiving	TAR	No.	Yards	YA	AC	TD	Long	Receiving	TAR	No.	Yards	YA	C .	TD	Long
Christian Dremel	1	1	12	C	)	0	12	Addison Ostrenga	3	3	25	3	;	0	13
Johnny Langan	2	1	12	8	3	0	12	Leshon Williams	2	2	24	18	8	0	17
Kyle Monangai	1	1	7	3	3	0	7	Nico Ragaini	4	2	18	6	5	0	11
Ian Strong	1	0	0	C	)	0	0	Kaleb Brown	2	2	17	7	,	0	11
Punting	No.	Yds	Avg	Lor	ng	In20	ТВ	Punting	No.	Yds	Avg	Lon	g	In20	ТВ
Flynn Appleby	3	99	33.0	35	5	1	0	Tory Taylor	1	50	50.0	50	)	1	0
Punt Returns	No.		Yards	-	TD	L	.ong	Punt Returns	No.		Yards	٦	ГD	L	.ong
								Cooper DeJean	1		3		0		3
Kick Returns	No.		Yards	-	TD	L	.ong	Kick Returns	No.		Yards	٦	ΓD	L	.ong
Tackles	UA-	A	Total	5	Sacks	5	TFL	Tackles	UA-	A	Total	5	Sacks		TFL
Flip Dixon	2-1		3		0.0		0.0	Jay Higgins	1-2	2	3		0.0		1.0
Isaiah Iton	2-1		3		0.0		0.0	Deontae Craig	0-1	I	1		0.0		0.0
Kyonte Hamilton	1-2		3		0.0		0.0	Ethan Hurkett	1-0	)	1		0.0		0.0
Mohamed Toure	0-3		3		0.0		0.0	Jermari Harris	1-0	)	1		0.0		0.0
Qtr Time Scoring F	Play														V-H

2nd 02:50 IOWA - #18 D.Stevens 32 yd FG, 10-37, 06:06





### 3rd Quarter

		3rd Quarter	
_		#18 D.Stevens kickoff 65 yards to the RUT00, Touchback.	
		starts at 15:00	-
1-	10 RUT25	(15:00) No Huddle-Shotgun #2 G.Wimsatt pass complete short left to #29 I.Strong for 11 yards to the RUT36 (#27 J.Harris), 1ST DOWN.	P6
	10 RUT36	(14:25) No Huddle-Shotgun #5 K.Monangai rush middle for 4 yards gain to the RUT40 (#13 J.Evans).	
	6 RUT40	(13:37) No Huddle-Shotgun #5 K.Monangai rush middle for 2 yards gain to the RUT42 (#85 L.Lee).	_
	4 RUT42	(12:58) No Huddle-Shotgun #4 A.Young rush left for 4 yards gain to the RUT46 (#30 Q.Schulte; #45 D.Craig), 1ST DOWN.	R7
1-	10 RUT46	(12:21) No Huddle-Shotgun #2 G.Wimsatt pass complete short right to #29 I.Strong for 7 yards to the IOWA47 (#29	
2-	2 1014/47	S.Castro). (11:47) No Huddle-Shotgun #5 K.Monangai rush middle for 2 yards gain to the IOWA45 (#29 S.Castro; #34 J.Higgins).	
3-		(11:09) No Huddle-Shotgun #5 K.Monangai rush middle for 0 yards to the IOWA45 (#10 N.Jackson).	
4-		(10:26) PENALTY RUT False Start (#21 J.Langan) 5 yards from IOWA45 to IOWA50. NO PLAY.	
4-		(10:26) #95 F.Appleby punt 36 yards to the IOWA14 fair catch by #3 C.DeJean at IOWA14.	
•		7 plays, 25 yards, 04:54	
lo	wa drive sta	arts at 10:06	
		(10:05) #4 L.Williams rush middle for 9 yards gain to the IOWA23 (#6 S.Loyal).	_
		(09:31) #9 J.Patterson rush left for 3 yards gain to the IOWA26 (#48 K.Hamilton), 1ST DOWN.	R12
		(08:51) #10 D.Hill pass incomplete deep right to #3 K.Brown.	
		(08:45) #2 K.Johnson rush left for 1 yard gain to the IOWA27 (#9 I.Iton; #10 F.Dixon).	
-		(08:01) Shotgun #10 D.Hill pass incomplete short right to #89 N.Ragaini. (07:55) #9 T.Taylor punt 47 yards to the RUT26 fair catch by #13 C.Dremel at RUT26.	
4	3 1011721	5 plays, 13 vards. 02:15	
R	utgers drive	starts at 07:51	
1-	10 RUT26	(07:50) No Huddle-Shotgun #27 S.Brown V rush middle for 5 yards gain to the RUT31 (#85 L.Lee; #94 Y.Black).	
2-	5 RUT31	(07:11) No Huddle-Shotgun #27 S.Brown V rush right for 2 yards gain to the RUT33 (#49 E.Hurkett).	
	3 RUT33	(06:31) No Huddle-Shotgun #2 G.Wimsatt pass incomplete short left to #13 C.Dremel broken up by #29 S.Castro.	
4-	3 RUT33	(06:28) #95 F.Appleby punt 46 yards to the IOWA21 fair catch by #3 C.DeJean at IOWA21.	
10	wa driva atr	3 plays, 7 yards, 01:29 arts at 06:22	
		(06:22) #10 D.Hill pass complete deep left to #48 Z.Ortwerth for 54 yards to the RUT25 (#17 D.Jennings), 1ST DOWN.	P13
	10 RUT25	(05:41) #89 N.Ragaini rush left for 4 yards loss to the RUT29 (#16 M.Melton).	F15
	14 RUT29	(05:01) Shotgun #10 D.Hill pass complete short left to #87 A.Ostrenga for 4 yards to the RUT25 (#1 M.Toure).	
	10 RUT25	(04:26) Shotgun #10 D.Hill pass incomplete short left to #6 S.Anderson.	
4-	10 RUT25	(04:21) #18 D.Stevens field goal attempt from 43 yards GOOD (H: #9 T.Taylor, LS: #39 L.Elkin), clock 04:18.	
		Rutgers 0, Iowa 6.	
		5 plays, 54 yards, 02:04	
_		#18 D.Stevens kickoff 65 yards to the RUT00, Touchback.	
		starts at 04:18	
	10 RUT25	No Huddle-Shotgun #2 G.Wimsatt sacked for loss of 7 yards to the RUT18 (#10 N.Jackson).	
	17 RUT18 17 RUT18	(03:37) No Huddle-Shotgun #2 G.Wimsatt pass incomplete short right to #87 S.Bowman. (03:32) No Huddle-Shotgun #2 G.Wimsatt pass incomplete short right to #13 C.Dremel.	
	17 RUT18	(03:28) #95 F.Appleby punt 36 yards to the IOWA46.	
-	17 110110	3 plays, -7 yards, 01:01	
lo	wa drive sta	arts at 03:17	
		(03:16) #4 L.Williams rush right for 2 yards gain to the IOWA48 (#17 D.Jennings).	
		(02:44) #10 D.Hill pass complete short right to #87 A.Ostrenga for 7 yards to the RUT45 (#1 M.Toure).	
	1 RUT45	(02:07) #9 J.Patterson rush left for 2 yards gain to the RUT43 (#4 D.Igbinosun; #17 D.Jennings), 1ST DOWN.	R14
	10 RUT43	(01:34) #2 K.Johnson rush right for 2 yards gain to the RUT41 (#14 J.Thompson).	
	8 RUT41	(00:59) Shotgun #10 D.Hill pass complete short right to #89 N.Ragaini for 13 yards to the RUT28 (#10 F.Dixon), 1ST DOWN.	P15
1-	10 RUT28	(00:31) Shotgun #10 D.Hill pass complete short middle to #9 J.Patterson for 2 yards to the RUT26 (#51 T.Rainey). (13:43) Timeout by UI.	
~		Time 1st Downs Conversions	

		rime		ISLD	owns		CONVE	ersions			
Summary	Score	Poss	R	Р	Х	Т	3rd	4td	Rushing	Passing	Penalties
Rutgers	0	07:24	1	1	0	2	1-4	0-0	8-12	2-5-0-18	1-5
Iowa	3	07:36	2	2	0	4	1-3	0-0	7-15	5-8-0-80	0-0





TD

Sacks

0.0

1.0

0.0

0.0

Yards

Total

2

2

2

1

Long

TFL

0.0

1.0

0.0

0.0 **V-H** 

0-3

THIRD QUARTER										RUT				IOW	Α	
Score										0				3		
FIRST DOWNS										2				4		
RUSHES-YARDS (NE	T)									8-12				7-1	5	
PASSING YDS (NET)										18				80		
Passes Cmp-Att-Int										2-5-0				5-8-	0	
TOTAL OFFENSE PL	AYS-YAF	RDS								13-30				15-9	5	
Fumble Returns-Yards										0-0				0-0		
Punt Returns-Yards										0-0				0-0		
Kickoff Returns-Yards										0-0				0-0		
Interception Returns-Y	ards									0-0				0-0		
Punts (Number-Avg)										3-39.3				1-47	0	
Fumbles-Lost										0-0				0-0		
Penalties-Yards										1-5				0-0		
Possession Time										07:24				07:3	6	
Third-Down Conversion	าร									1 of 4				1 of	3	
Fourth-Down Conversion	ons									0 of 0				0 of	0	
Red-Zone Scores-Char	nces									0-0				1-1		
	F	RUTG	ERS								IOW	/Α				
Rushing	No.	Gain	Loss	Net	TD	Lg	Avg	_	Rushing	No.	Gain	Loss	Net	TD	Lg	Avg
Kyle Monangai	4	8	0	8	0	4	2.0		Leshon Williams	2	11	0	11	0	9	5.5
Samuel Brown V	2	7	0	7	0	5	3.5		Jaziun Patterson	2	5	0	5	0	3	2.5
Aaron Young	1	4	0	4	0	4	4.0		Kaleb Johnson	2	3	0	3	0	2	1.5
Gavin Wimsatt	1	0	7	-7	0	0	-7.0		Nico Ragaini	1	0	4	-4	0	0	-4.0
Passing	C-A-I	=		D	Long	g	Sack		Passing	C-A			TD	Lon	•	Sack
Gavin Wimsatt	2-5-0	1	18	0	11		1		Deacon Hill	5-8-	0 8	80	0	54		0
Receiving	TAR	No.	Yards	Y/	AC	TD	Long	_	Receiving	TAR	No.	Yards	5 Y.	AC	TD	Long
Ian Strong	2	2	18	7	7	0	11		Addison Ostrenga	2	2	11		8	0	7
Christian Dremel	2	0	0	0	)	0	0		Zach Ortwerth	1	1	54	3	30	0	54
Shawn Bowman	1	0	0	C	)	0	0		Nico Ragaini	2	1	13	1	5	0	13
									Jaziun Patterson	1	1	2		0	0	2
Punting	No.	Yds	Avg	Lor	ng	In20	тв		Punting	No.	Yds	Avg	Lo	ng	In20	ТВ
Flynn Appleby	3	118	39.3	46	6	1	0		Tory Taylor	1	47	47.0	4	7	0	0
Punt Returns	No.		Yards		TD	L	.ong		Punt Returns	No.		Yards		TD	L	ong

**Kick Returns** 

Nick Jackson

Deontae Craig

Sebastian Castro

Tackles

Logan Lee

No.

UA-A

1-1

2-0

1-1

0-1

r iyini rippicoy	<b>U</b> 1	10 00.0	10	
Punt Returns	No.	Yards	TD	Long
Kick Returns	No.	Yards	TD	Long
Tackles	UA-A	Total	Sacks	TFL
Deion Jennings	2-1	3	0.0	0.0
Flip Dixon	1-1	2	0.0	0.0
Mohamed Toure	2-0	2	0.0	0.0
Desmond Igbinosun	0-1	1	0.0	0.0
Qtr Time Scoring Pla	ау			

3rd 04:18 IOWA - #18 D.Stevens 43 yd FG, 5-54, 02:04





POWERED BY genius sports

#### 4th Quarter

2-8	RUT26		.Hill pass o	complete	short rig	ght to #8	89 N.Raga	aini for 17 ya	ards to the I	RUT09 (#16 M.N	Aelton), out of bo	ounds, 1ST P16
1-G	RUT09	DOWN. (14:19) Shotg (13:43) Timeo		ohnson ru	ısh midd	lle for 5	yards gai	n to the RU	T04 (#17 D	.Jennings).		
2-G			un #9 J.Pa		ush mid	dle for 4	4 yards ga	in to the RL	TOO TOUC	HDOWN, clock	13:38.	
		•						lowa 12.				
		(12.20) #10 D	Stovensk	viekoff 62	vorde te			ards, 04:39		at DUT02		
Ruto	ers drive	(13:38) #18 D starts at 13:3		KICKUII 63	yarus ic			aton by #o		al huiuz.		
		(13:37) No Hu		gun #2 G	.Wimsat	tt pass i	incomplet	e short midd	le to #14 I.	Washington.		
2-10	RUT25	(13:32) No Hu	uddle-Shot	gun #2 G	i.Wimsat	tt rush r	ight for 3	yards gain t	o the RUT2	8 (#95 A.Grave	s).	
3-7	RUT28	(13:00) No Hu	uddle-Shot	gun Rutg	ers rush	for 13	yards loss	s to the RUT	15, End Of	Play.		
4-20	RUIIS	(12:18) #95 F	.Appieby p	Juni 35 ya	ards to ti			/ards, 01:25		KU150.		
lowa	drive st	arts at 12:13				υp	lay0, 10 j	ardo, 01.20				
1-10	RUT50	(12:07) #2 K	Johnson ru	ush middle	e for 1 y	ard gair	n to the R	UT49 (#4 D.	lgbinosun;	#17 D.Jennings	).	
2-9		(11:33) #9 J.F										
3-4										RU139 (#4 D.Ig	binosun), 1ST D	OWN. P17
2-1		(10:17) #9 J.F (09:41) #9 J F								n), 1ST DOWN.		R18
		(09:00) #10 D										1110
		(08:56) #9 J.F										_
3-3			Brown rush	n left for 1	3 yards	gain to	the RUT	)8 (#1 M.To	ure), 1ST D	OWN.		R19
											unds at RUT03. covered by IOW	Δ #10
2-0	110105	D.Hill at RUT1			or 5 yar	13 1033			1 Dy #10 D.			<i>ππ</i> το
		(06:18) Shotg	un #9 J.Pa	atterson r								
<u>4-G</u>	RUT06	(05:43) #18 D	Stevens f	ield goal	attempt				T.Taylor, L	S: #39 L.Elkin),	clock 05:43.	
								, <b>lowa 15.</b> yards, 06:30	1			
		(05:43) #18 D	Stevens k	kickoff 65	vards to				/			
		e starts at 05:4	13		•							
1-10	RUT25				i.Wimsat	tt pass i	ntercepte	d by #30 Q.	Schulte at F	RUT48 #30 Q.So	chulte return 39	yards to
		the RUT09 (#	14 I.Wash	ington).		1	nlave 0 v	ards, 00:15				
lowa	drive st	arts at 05:28				' '	plays, 0 y	aius, 00.15				
		(05:27) #21 K										
2-G	RUT11	(04:44) Shotg			ush mid	dle for 1	1 yard gai	n to the RU	「10 (#4 D.lǫ	gbinosun).		
3 6		(04:44) Timeo			complete	a chart l	loft to #2	Brown for	10 varde to		JCHDOWN, cloc	k 04.30
0-U	RUT03	#18 D.Steven	s kick atte	mpt aood	(H: #9 -	T.Tavloi	r. LS: #39	L.Elkin).	TO yarus to			K 04.03.
						R	Rutgers 0	lowa 22.				
			0					ards, 00:49				
Buto	ers drive	(04:39) #18 D starts at 04:3		KICKOTT 65	yards to	the RU	J100, 10t	спраск.				
		(04:38) No Hu		aun #2 G	.Wimsat	tt pass i	ncomplet	e short left to	o #27 S.Bro	wn V.		
2-10	RUT25	(04:33) No Hu	uddle-Shot	igun #2 G	i.Wimsat	tt pass i	ncomplet	e short midd	le to #29 I.	Strong.		
		PENALTY RU										
3-15	RU120	(04:31) No Hu (04:27) Timeo			i.Wimsat	tt pass i	ncomplet	e short midd	le to #29 1.	Strong QB hurri	ed by #49 E.Hurl	kett.
4-15	BUT20	(04:19) #95 F			ards to t	he RUT	50 fair ca	tch by #3 C.	DeJean at l	BUT50.		
		. ,		,				ards, 00:20				
		arts at 04:19			, <u>-</u>					、 、		
1-10 2-5	RUT50 RUT45	(04:15) #2 K.										R20
-	RUT18									f bounds, 1ST [	JOWN.	R20
2-7		(02:06) #2 K.										
3-6		(01:23) #2 K.J										_
4-1								RUT05 (#51	T.Rainey; #	#28 D.Djabome)	, 1ST DOWN.	R21
1-G	nu i 05	Kneel down b	y iowa at f	01 מיט ו יטר	1 1055 01			ards, 04:19				
						<i>,</i>						
_		-	Time	_		owns	_	Conve			<b>_</b> .	<b>_</b>
	mary	Score	Poss	<u>R</u>	P	<u> </u>	<u> </u>	<u>3rd</u>	<u>4td</u>	Rushing	Passing	Penalties
Rutg Iowa		0 16	02:00 13:00	0 4	0 2	0 0	0 6	0-2 3-5	0-0 1-1	210 19-86	0-5-1-0 4-5-0-37	1-5 0-0
iowa		10	10.00	т	-	0	0	55		10 00	+ 0 0 07	00



0-16

FOURTH QUARTER								RUT			I	OWA	
Score								0				16	
FIRST DOWNS								0				6	
RUSHES-YARDS (NE	T)							210				19-86	
PASSING YDS (NET)								0				37	
Passes Cmp-Att-Int								0-5-1				4-5-0	
TOTAL OFFENSE PL	AYS-YA	RDS						710			2	4-123	
Fumble Returns-Yards								0-0				0-0	
Punt Returns-Yards								0-0				0-0	
Kickoff Returns-Yards								0-0				0-0	
Interception Returns-Y	ards							0-0				1-39	
Punts (Number-Avg)								2-32.5				0-0.0	
Fumbles-Lost								0-0				1-0	
Penalties-Yards								1-5				0-0	
Possession Time								02:00				13:00	
Third-Down Conversion	ns							0 of 2			;	3 of 5	
Fourth-Down Conversion	ons							0 of 0				1 of 1	
Red-Zone Scores-Cha	nces							0-0				2-3	
		RUTG	ERS						IOW	Ά			
Rushing	No.	Gain	Loss	Net	TD Lg	Avg	Rushing	No.	Gain	Loss	Net	TD Lg	j Avg
Gavin Wimsatt	1	3	0	3	0 3	3.0	Kaleb Johnson	8	51	0	51	0 27	' 6.4
TEAM	1	0	13	-13	0 0	-13.0	Jaziun Patterson	7	34	0	34	1 9	4.9
							Kaleb Brown	1	13	0	13	0 13	13.0
							TEAM	1	0	1	-1	0 0	-1.0
Passing	C-A-I	<b>۱</b>	Yds T	DI	Long	Sack	Passing	C-A-I	Y	ds T	D I	Long	Sack
Gavin Wimsatt	0-5-1		0	0	0	0	Deacon Hill	4-5-0	3	37	1	17	0
Receiving	TAR	No.	Yards	YAC	; TD	Long	Receiving	TAR	No.	Yards	YAC	; TD	Long
Isaiah Washington	2	0	0	0	0	0	Addison Ostrenga	2	2	10	5	0	5
Samuel Brown V	1	0	0	0	0	0	Nico Ragaini	2	1	17	3	0	17
Ian Strong	2	0	0	0	0	0	Kaleb Brown	1	1	10	10	1	10
Punting	No.	Yds	Avg	Long	In20	тв	Punting	No.	Yds	Avg	Long	ı In20	тв
Flynn Appleby	2	65	32.5	35	0	0							
Punt Returns	No.		Yards	T	) (	Long	Punt Returns	No.		Yards	TI	כ	Long
Kick Returns	No.		Yards	TC	ן כ	Long	Kick Returns	No.		Yards	TI	כ	Long
Tackles	UA-	A	Total	Sa	acks	TFL	Tackles	UA-/	4	Total	Sa	acks	TFL
Desmond Igbinosun	4-1		5	(	0.0	0.0	Aaron Graves	1-0		1	(	0.0	0.0
Deion Jennings	2-1		3	C	0.0	0.0							
Aaron Lewis	2-0		2	C	0.0	0.0							
Dariel Djabome	1-1		2	C	0.0	0.0							
	N												νн

**Qtr Time Scoring Play** 

V-H 0-6 4th 13:38 IOWA - #9 J.Patterson 4 yd rush (#3 K.Brown pass from #10 D.Hill failed), 9-54, 04:39 4th 05:43 IOWA - #18 D.Stevens 24 yd FG, 12-44, 06:30 0-9

4th 04:39 IOWA - #3 K.Brown 10 yd pass from #10 D.Hill (#18 D.Stevens kick), 3-9, 00:49





## **Team Results**

	Date	Opponent		Score	Overall	Conf	Time	Attend
	09/02/2023	Utah St.	W	24-14	1-0	0-0	3:33	69250
	09/09/2023	at Iowa St.	W	20-13	2-0	0-0	3:07	61500
	09/16/2023	Western Mich.	W	41-10	3-0	0-0	3:51	69250
*	09/23/2023	at Penn St.	L	0-31	3-1	0-1	3:05	110830
*	09/30/2023	Michigan St.	W	26-16	4-1	1-1	3:32	69250
*	10/07/2023	Purdue	W	20-14	5-1	2-1	3:16	69250
*	10/14/2023	at Wisconsin	W	15-6	6-1	3-1	3:25	76205
*	10/21/2023	Minnesota	L	10-12	6-2	3-2	3:39	69250
*	11/04/2023	at Northwestern	W	10-7	7-2	4-2	3:05	38000
*	11/11/2023	Rutgers	W	22-0	8-2	5-2	3:04	69250





### **Team Statistics**

	IOWA	OPP
Scoring	188	123
Points per game	18.8	12.3
Points Off Turnovers	40	17
First Downs	131	164
Rushing	60	72
Passing	52	82
Penalty	19	10
Rushing Yardage	1210	1127
Yards gained rushing	1489	1337
Yards lost rushing	279	210
Rushing attempts	350	357
Average per rush	3.5	3.2
Average per game	121.0	112.7
TDs Rushing	9	1
Passing Yardage	1220	1688
Comp-Att-Int	113-234-8	194-347-9
Average per pass	5.2	4.9
Average per catch	10.8	8.7
Average per game	122.0	168.8
TDs Passing	8	9
Total offense	2430	2815
Total plays	584	704
Average per play	4.2	4.0
Average per game	243.0	281.5
Kick returns: #-Yards	13-319	7-109
Punt returns: #-Yards	23-241	20-125
Int returns: #-Yards	9-116	8-31
Kick return average	24.5	15.6
Punt return average	10.5	6.3
Int return average	12.9	3.9
Fumbles-Lost	15-7	12-3
Penalties-Yards	31-266	68-580
Average per game	26.6	58.0
Punts-Yards	64-3033	69-2857
Average per punt	47.4	41.4
Net punt average	43.9	35.9
Kickoffs-Yards	46-2936	36-2228
Average per kick	63.8	61.9
Net kick average	41.1	37.6
Time of possession / game	28:10	
3rd-down conversion	42/140	52/168
	30%	31%
3rd-down pct		
4rd-down conversion	4/6	11/20





### 2023-24 Iowa Football Overall Team Statistics All games

	IOWA	OPP
4rd-down pct	67%	55%
Sacks by-Yards	19-100	19-155
Misc Yards	0	0
Touchdowns scored	19	11
Field goals - attempts	17-22	15-20
On-Side kicks	0-0	0-1
Red-zone scores	(24-27) 89%	(15-22) 68%
Red-zone touchdowns	(12-27) 44%	(8-22) 36%
PAT-attempts	(17-17) 100%	(10-10) 100%
2-point conversion-attempts	(1-2) 50%	(1-1) 100%
Attendance	415500	286535
Games / Avg per game	6/69250	4/71634
Neutral site games	-	0/0

# Score by Periods

Team	1st	2nd	3rd	4th	ОТ	тот
lowa	30	58	36	64	0	188
Opponents	16	29	36	42	0	123





### 2023-24 Iowa Football **Individual Statistics** All games

### Rushing

Player	gp	att	gain	loss	net	avg	td	lg	avg/g
Leshon Williams	10	123	637	23	614	5.0	1	82	61.4
Kaleb Johnson	6	84	357	25	332	4.0	2	67	55.3
Jaziun Patterson	7	46	192	12	180	3.9	2	59	25.7
Kamari Moulton	3	23	94	1	93	4.0	2	18	31.0
Seth Anderson	10	3	50	0	50	16.7	0	30	5.0
Terrell Washington Jr.	3	7	34	0	34	4.9	0	9	11.3
Kaleb Brown	7	4	29	1	28	7.0	0	13	4.0
Kaden Wetjen	10	4	27	7	20	5.0	0	14	2.0
Cooper DeJean	10	1	8	0	8	8.0	0	8	0.8
Diante Vines	9	1	4	0	4	4.0	0	4	0.4
Max White	10	3	5	2	3	1.0	1	3	0.3
Nico Ragaini	10	2	0	9	-9	-4.5	0	0	-0.9
Cade McNamara	5	13	27	72	-45	-3.5	0	18	-9.0
Deacon Hill	9	27	25	111	-86	-3.2	1	7	-9.6
Team	10	9	0	16	-16	-1.8	0	0	-1.6
Total	10	350	1489	279	1210	3.5	9	82	121.0
Opponents	10	357	1337	210	1127	3.2	1	29	112.7

# **Punt Returns**

Player	no.	yds	avg	td	lg
Cooper DeJean	21	241	11.5	1	70
Brenden Deasfernandes	1	0	0.0	0	0
Deshaun Lee	1	0	0.0	0	0
Total	23	241	10.5	1	70
Opponents	20	125	6.3	0	48

# Interceptions

Player	no.	yds	avg	td	lg
Sebastian Castro	3	36	12.0	1	30
Cooper DeJean	2	41	20.5	0	41
Jermari Harris	1	0	0.0	0	0
Quinn Schulte	1	39	39.0	0	39
Jay Higgins	1	0	0.0	0	0
Xavier Nwankpa	1	0	0.0	0	0
Total	9	116	12.9	1	41
Opponents	8	31	3.9	0	26

## **Kick Returns**

Player	no.	yds	avg	td	lg
Kaden Wetjen	8	210	26.3	0	35
Max White	2	29	14.5	0	20
Kaleb Johnson	2	77	38.5	0	54
Karson Sharar	1	3	3.0	0	3
Total	13	319	24.5	0	54
Opponents	7	109	15.6	0	28

### Passing

gp	effic	comp-att-int	pct	yds	td	lg	avg/g
9	90.5	67-144-5	46.5	715	4	54	79.4
5	106.2	46-90-3	51.1	505	4	36	101.0
10	96.5	113-234-8	48.3	1220	8	54	122.0
10	100.1	194-347-9	55.9	1688	9	64	168.8
	9 5 <b>10</b>	9         90.5           5         106.2           10         96.5	9         90.5         67-144-5           5         106.2         46-90-3           10         96.5         113-234-8	9         90.5         67-144-5         46.5           5         106.2         46-90-3         51.1           10         96.5         113-234-8         48.3	9         90.5         67-144-5         46.5         715           5         106.2         46-90-3         51.1         505           10         96.5         113-234-8         48.3         1220	9         90.5         67-144-5         46.5         715         4           5         106.2         46-90-3         51.1         505         4           10         96.5         113-234-8         48.3         1220         8	9         90.5         67-144-5         46.5         715         4         54           5         106.2         46-90-3         51.1         505         4         36           10         96.5         113-234-8         48.3         1220         8         54

# Receiving

Player	gp	no.	yds	avg	td	lg	avg/g
Erick All	7	21	299	14.2	3	34	42.7
Nico Ragaini	10	19	167	8.8	0	29	16.7
Addison Ostrenga	8	14	92	6.6	1	13	11.5
Diante Vines	9	12	134	11.2	1	36	14.9
Leshon Williams	10	11	68	6.2	1	25	6.8
Luke Lachey	3	10	131	13.1	0	35	43.7
Seth Anderson	10	8	115	14.4	1	36	11.5
Steven Stilianos	9	5	54	10.8	0	21	6.0
Kaleb Brown	7	4	50	12.5	1	23	7.1
Jaziun Patterson	7	3	21	7.0	0	18	3.0
Kaleb Johnson	6	2	17	8.5	0	13	2.8
Hayden Large	10	2	17	8.5	0	15	1.7
Johnny Pascuzzi	7	1	1	1.0	0	1	0.1
Zach Ortwerth	4	1	54	54.0	0	54	13.5
Total	10	113	1220	10.8	8	54	122.0
Opponents	10	194	1688	8.7	9	64	168.8

### **Fumble Returns**

Player	no.	yds	avg	td	lg
Jay Higgins	1	0	0.0	0	0
Ethan Hurkett	1	0	0.0	0	0
Jeremiah Pittman	1	0	0.0	0	0
Total	3	0	0.0	0	0
Opponents	7	42	6.0	1	42





### 2023-24 Iowa Football Individual Statistics All games

				PAT	•				
Player	td	fg	kick	rush	rcv	pass	dxp	saf	pts
Drew Stevens	-	17-22	17-17	-	-	-	-	-	68
Erick All	3	-	-	-	1	-	-	-	20
Leshon Williams	2	-	-	-	-	-	-	-	12
Kaleb Johnson	2	-	-	-	-	-	-	-	12
Jaziun Patterson	2	-	-	-	-	-	-	-	12
Kamari Moulton	2	-	-	-	-	-	-	-	12
Sebastian Castro	1	-	-	-	-	-	-	-	6
Diante Vines	1	-	-	-	-	-	-	-	6
Seth Anderson	1	-	-	-	-	-	-	-	6
Deacon Hill	1	-	-	-	-	-	-	-	6
Cooper DeJean	1	-	-	-	-	-	-	-	6
Max White	1	-	-	-	-	-	-	-	6
Kaleb Brown	1	-	-	-	-	-	-	-	6
Addison Ostrenga	1	-	-	-	-	-	-	-	6
Total	19	17-22	17-17	0	1	1	0	2	188
Opponents	11	15-20	10-10	0	1	1	0	0	123

	Player	g	plays	rush	pass	total	avg/g
_	-	9 9	171		715		
S	Deacon Hill	-		-86		629	69.9
3	Leshon Williams	10	123	614	0	614	61.4
כ	Cade McNamara	5	103	-45	505	460	92.0
2	Kaleb Johnson	6	84	332	0	332	55.3
2	Jaziun Patterson	7	46	180	0	180	25.7
2	Kamari Moulton	3	23	93	0	93	31.0
2	Seth Anderson	10	3	50	0	50	5.0
5	Terrell Washington Jr.	3	7	34	0	34	11.3
5	Kaleb Brown	7	4	28	0	28	4.0
5	Kaden Wetjen	10	4	20	0	20	2.0
5	Cooper DeJean	10	1	8	0	8	0.8
5	Diante Vines	9	1	4	0	4	0.4
5	Max White	10	3	3	0	3	0.3
5	Nico Ragaini	10	2	-9	0	-9	-0.9
5	Team	10	0	-16	0	-16	-1.6
3	Total	10	584	1210	1220	2430	243.0
3	Opponents	10	704	1127	1688	2815	281.5

### **Field Goals**

Player	fg	pct.	01-19	20-29	30-39	40-49	50-99	lg	blk
Drew Stevens	17-22	77.3	0-0	6-6	5-5	4-8	2-3	53	1
Opponents	15-20	75.0	0-0	2-2	5-6	6-9	2-3	58	1

Punting									
Player	no.	yds	avg	lg	tb	fc	i20	50+	blk
Tory Taylor	63	2996	47.6	62	3	21	24	24	0
Team	1	37	37.0	0	0	0	0	0	1
Total	64	3033	47.4	62	3	21	24	24	1
Opponents	69	2857	41.4	67	7	19	17	14	2

#### **FG Sequence**

Team Name	lowa	Opponents
lowa St.	(28),(34)	36,(42),(46)
Western Mich.	41,(31)	(27)
Michigan St.	(40),(53),(36),(34)	(31),(32),(58),50
Purdue	(27),49,(23),44	41
Wisconsin	(48),(40)	(36),(52)
Minnesota	(23)	(43),43,(44),(28),(31)
Northwestern	53,(53)	
Rutgers	47,(32),(43),(24)	
Utah St.	(),(20)	(32),(45)
Penn St.		(46),,43

Kickoffs

Player	no.	yds	avg	tb	ob	retn	net	ydln
Drew Stevens	46	2936	63.8	35	0			
Total	46	2936	63.8	35	0	8	41.1	23
Opponents	36	2228	61.9	18	1	13	37.6	27

Numbers in (parentheses) indicate field goal was made





# All Purpose

Player	g	rush	rcv	pr	kr	ir	total	avg/g
Leshon Williams	10	614	68	0	0	0	682	68.2
Kaleb Johnson	6	332	17	0	77	0	426	71.0
Erick All	7	0	299	0	0	0	299	42.7
Cooper DeJean	10	8	0	241	0	41	290	29.0
Kaden Wetjen	10	20	0	0	210	0	230	23.0
Jaziun Patterson	7	180	21	0	0	0	201	28.7
Seth Anderson	10	50	115	0	0	0	165	16.5
Nico Ragaini	10	-9	167	0	0	0	158	15.8
Diante Vines	9	4	134	0	0	0	138	15.3
Luke Lachey	3	0	131	0	0	0	131	43.7
Kamari Moulton	3	93	0	0	0	0	93	31.0
Addison Ostrenga	8	0	92	0	0	0	92	11.5
Kaleb Brown	7	28	50	0	0	0	78	11.1
Steven Stilianos	9	0	54	0	0	0	54	6.0
Zach Ortwerth	4	0	54	0	0	0	54	13.5
Quinn Schulte	10	0	0	0	0	39	39	3.9
Sebastian Castro	10	0	0	0	0	36	36	3.6
Terrell Washington Jr.	3	34	0	0	0	0	34	11.3
Max White	10	3	0	0	29	0	32	3.2
Hayden Large	10	0	17	0	0	0	17	1.7
Karson Sharar	10	0	0	0	3	0	3	0.3
Johnny Pascuzzi	7	0	1	0	0	0	1	0.1
Cade McNamara	5	-45	0	0	0	0	-45	-9.0
Deacon Hill	9	-86	0	0	0	0	-86	-9.6
Team	10	-16	0	0	0	0	-16	-1.6
Total	10	1210	1220	241	319	116	3106	310.6
Opponents	10	1127	1688	125	109	31	3080	308.0









### 2023-24 Iowa Football Overall Defense Statistics All games

### **Team Defense**

				Та	ckles		Sacks	Pass	defen	se	Fumb	les	blk	d
##	Player	gp	ua	а	tot	tfl/yds	no-yds	int-yds	brup	qbh	fr-yds	ff	kick	saf
34	Jay Higgins	10	51	70	121	3.5-5	1-2	1-0	3	2	1-0	1	•	
10	Nick Jackson	10	32	47	79	7-25	3-15		2	3		2		
30	Quinn Schulte	10	30	21	51	2.5-9		1-39	2					
29	Sebastian Castro	10	30	15	45	6-13	•	3-36	5					
45	Deontae Craig	10	12	33	45	4-18	2-15		1	6				
85	Logan Lee	10	14	29	43	4-21	2-17		2	1			1	
3	Cooper DeJean	10	26	15	41	2-5	•	2-41	5				•	
94	Yahya Black	10	18	23	41	3-17	2-12		2	2		1		
49	Ethan Hurkett	10	20	19	39	4.5-7			•	3	1-0		•	
1	Xavier Nwankpa	10	22	15	37	2-1	1-0	1-0	2	•		•	•	
13	Joe Evans	10	21	14	35	8.5-35	4.5-22	•	2	9				
95	Aaron Graves	10	10	19	29	3-21	1-8	•	1			1		
27	Jermari Harris	8	17	10	27			1-0	3	•			•	
37	Kyler Fisher	10	16	7	23	3.5-7	1-2		1	1		1		
8	Deshaun Lee	7	9	7	16		•		2					
43	Karson Sharar	10	5	2	7	0.5-1			•	•				
48	Max Llewellyn	10	4		7	1.5-7	1.5-7		1	1				
55	Jeremiah Pittman	9	3		6					•	1-0		•	
2	TJ Hall	6	3	2	5				•				•	
4	Koen Entringer	10	5		5		•	•						
16	Jamison Heinz	7	3		3				•					
17	Brenden Deasfernandes	10	1	1	2	0.5-0			•	•				
6	Seth Anderson	10		1	1								· .	
54	Anterio Thompson	5	1		1					•			2	
39	Luke Elkin	10		1	1				•	•		•	•	
77	Connor Colby	10	1		1		•	•						
9	Tory Taylor	10	1		1		•							
12	Jaxon Rexroth	10	•	1	1		•	•	•	•		•	•	
90	Brian Allen	3		1	1					1				
41	Jaden Harrell	10	1		1									
	Totals	10	356	360	716	56-192	19-100	9-116	34	29	3-0	6	3	2
	Opponents	10	337	226	563	54-237	19-155	8-31	32	18	7-42	10	2	0





# Iowa Inside Opponent Red-Zone

				Times	Times	Total		Rush	Pass	FGs	F	ailed t	0 S	core in	side	RZ
Date	Opponent		Score	In RZ	Scored	Pts	TDs	TDs	TDs	Made	FGA	Down	Int	Fumb	Half	Game
09/02/2023	Utah St.	W	24-14	4	3	17	2	1	1	1	1	0	0	0	0	1
09/09/2023	at Iowa St.	W	20-13	3	3	13	1	1	0	2	2	0	0	0	0	0
09/16/2023	Western Mich.	W	41-10	5	5	32	4	3	1	1	1	0	0	0	0	0
09/23/2023	at Penn St.	L	0-31	0	0	0	0	0	0	0	0	0	0	0	0	0
09/30/2023	Michigan St.	W	26-16	3	3	13	1	0	1	2	2	0	0	0	0	0
10/07/2023	Purdue	W	20-14	2	2	6	0	0	0	2	2	0	0	0	0	0
10/14/2023	at Wisconsin	W	15-6	1	1	3	0	0	0	1	1	0	0	0	0	0
10/21/2023	Minnesota	L	10-12	2	2	10	1	1	0	1	1	0	0	0	0	0
11/04/2023	at Northwestern	W	10-7	1	1	7	1	0	1	0	0	0	0	0	0	0
11/11/2023	Rutgers	W	22-0	6	4	19	2	1	1	2	2	0	1	0	0	1
	Totals 24 of 27	(8	8.9%)	27	24	120	12	7	5	12	12	0	1	0	0	2

### **Opponents Inside Iowa Red-Zone**

				Times	Times	Total		Rush	Pass	FGs	Fa	ailed t	o score	inside	RZ
Date	Opponent		Score	In RZ	Scored	Pts	TDs	TDs	TDs	Made	FGA	Down	Int Fum	b Hali	Game
09/02/2023	Utah St.	W	24-14	3	2	11	1	0	1	1	1	1	0	) 0	0
09/09/2023	lowa St.	W	20-13	2	1	7	1	0	1	0	1	0	0	) 0	0
09/16/2023	Western Mich.	W	41-10	1	1	3	0	0	0	1	1	0	0	) 0	0
09/23/2023	Penn St.	L	0-31	5	4	28	4	0	4	0	1	0	0	) 0	0
09/30/2023	Michigan St.	W	26-16	3	2	6	0	0	0	2	2	0	1 (	) 0	0
10/07/2023	Purdue	W	20-14	2	1	7	1	1	0	0	1	0	0	) 0	0
10/14/2023	Wisconsin	W	15-6	2	1	3	0	0	0	1	1	1	0	) 0	0
10/21/2023	Minnesota	L	10-12	2	2	6	0	0	0	2	2	0	0	) 0	0
11/04/2023	Northwestern	W	10-7	2	1	7	1	0	1	0	0	1	0	) 0	0
11/11/2023	Rutgers	W	22-0	0	0	0	0	0	0	0	0	0	0	) 0	0
	Totals 15 of 2	2 (6	8.2%)	22	15	78	8	1	7	7	10	3	1 (	) 0	0





### **Team Results**

	Date	Opponent		Score	Att.
*	09/23/2023	at Penn St.	L	0-31	110830
*	09/30/2023	Michigan St.	W	26-16	69250
*	10/07/2023	Purdue	W	20-14	69250
*	10/14/2023	at Wisconsin	W	15-6	76205
*	10/21/2023	Minnesota	L	10-12	69250
*	11/04/2023	at Northwestern	W	10-7	38000
*	11/11/2023	Rutgers	W	22-0	69250

### **Game Records**

Record	Overall	Home	Away	Neutral
ALL GAMES	5-2	3-1	2-1	0-0
CONFERENCE	5-2	3-1	2-1	0-0
NON-CONFERENCE	0-0	0-0	0-0	0-0

### **Team Statistics**

Player	gp	att	gain	loss	net	avg	td	lg	avg/g
Leshon Williams	7	104	473	23	450	4.3	1	82	64.3
Kaleb Johnson	4	50	251	10	241	4.8	1	67	60.3
Jaziun Patterson	4	25	76	0	76	3.0	1	9	19.0
Kamari Moulton	2	15	44	1	43	2.9	0	7	21.5
Seth Anderson	7	2	20	0	20	10.0	0	16	2.9
Kaleb Brown	4	2	20	0	20	10.0	0	13	5.0
Cooper DeJean	7	1	8	0	8	8.0	0	8	1.1
Diante Vines	6	1	4	0	4	4.0	0	4	0.7
Terrell Washington Jr.	2	1	3	0	3	3.0	0	3	1.5
Kaden Wetjen	7	1	0	2	-2	-2.0	0	0	-0.3
Nico Ragaini	7	2	0	9	-9	-4.5	0	0	-1.3
Deacon Hill	7	27	25	111	-86	-3.2	1	7	-12.3
Team	7	6	0	12	-12	-2.0	0	0	-1.7
Total	7	242	942	942 186 75		3.1	4	82	108.0
Opponents		266	973	166	807	3.0	1	19	115.3

# Passing

Player	gp	effic	comp-att-int	pct	yds	td	lg	avg/g
Deacon Hill	7	90.1	64-138-5	46.4	680	4	54	97.1
Cade McNamara	2	81.0	8-19-0	42.1	88	0	23	44.0
Total	7	89.0	72-157-5	45.9	768	4	54	109.7
Opponents	7	98.9	132-237-7	55.7	1150	6	43	164.3

# Receiving

Player	gp	no.	yds	avg	td	lg	avg/g
Nico Ragaini	7	14	119	8.5	0	17	17.0
Erick All	4	14	218	15.6	2	33	54.5
Addison Ostrenga	5	12	73	6.1	1	13	14.6
Diante Vines	6	9	120	13.3	0	36	20.0
Leshon Williams	7	6	27	4.5	0	17	3.9
Seth Anderson	7	4	47	11.8	0	21	6.7
Kaleb Brown	4	4	50	12.5	1	23	12.5
Steven Stilianos	6	3	25	8.3	0	15	4.2
Kaleb Johnson	4	2	17	8.5	0	13	4.3
Johnny Pascuzzi	6	1	1	1.0	0	1	0.2
Jaziun Patterson	4	1	2	2.0	0	2	0.5
Zach Ortwerth	4	1	54	54.0	0	54	13.5
Hayden Large		1	15	15.0	0	15	2.1
Total	7	72	768	10.7	4	54	109.7
Opponents	7	132	1150	8.7	6	43	164.3

	IOWA	OPP
First Downs	85	118
Rushing	39	55
Passing	34	55
Penalty	12	8
Rushing Yardage	756	807
Rushing attempts	242	266
Average per rush	3.1	3.0
Average per game	108.0	115.3
TDs Rushing	4	1
Passing Yardage	768	1150
Comp-Att-Int	72-157-5	132-237-7
Average per pass	4.9	4.9
Average per catch	10.7	8.7
Average per game	109.7	164.3
TDs Passing	4	6
Total offense	1524	1957
Average per play	3.8	3.9
Average per game	217.7	279.6
Kick returns: #-Yards	7-139	7-109
Punt returns: #-Yards	13-156	15-107
Int returns: #-Yards	7-86	5-31
Fumbles-Lost	12-7	10-2
Penalties-Yards	23-211	48-401
Punts-Avg	47-48.1	50-40.4
Time of possession / game	27:01	32:59
3rd-down conversion	27/97	35/117
4rd-down conversion	2/3	9/14
PAT-attempts	(8-8) 100%	(8-8) 100%
2-point conversion-attempts	(0-1) 0%	(0-0) 0%

# Interceptions

Diaman					L.
Player	no.	yds	avg	td	lg
Sebastian Castro	2	6	3.0	0	6
Cooper DeJean	2	41	20.5	0	41
Jermari Harris	1	0	0.0	0	0
Quinn Schulte	1	39	39.0	0	39
Jay Higgins	1	0	0.0	0	0
Total	7	86	12.3	0	41
Opponents	5	31	6.2	0	26





### 2023-24 Iowa Football **Combined Team Statistics** In Conference games

Field Goals Player f	fg pc	t. 01-1	19 20-	29 30-	39 4	0-49	50-99	9 I	g blk	Punting Player	no.	yc	ls	avg	lg	tb	fc	i20	50+	- blk
Drew Stevens 13-17		_				4-7	2-3	5	-	Tory Taylor	47	2259		48.1	62		17	19	18	0
Opponents 10-14		_			-	3-6	2-3	5		Total	47	2259		48.1	62		17	19	18	0
	• / • ·	+				5-0	2-3			Opponents	50	2021	1	40.4	67	1 1	16	14	9	1
coring					_												-			
M		£	1.1.1.1	PAT						Punt Returns						4			لمخ	la.
Player	td	fg	kick	rush	rcv p	bass	dxp	saf	pts	Player				no.		ds		/g	td	lg
Drew Stevens	-	13-17	8-8	-	-	-	-	-	47	Cooper DeJean				12	156		13.0		1	70
Erick All	2	-	-	-	-	-	-	-	12	Brenden Deasferna	naes			1	0		0.0		0	0
Leshon Williams	1	-	-	-	-	-	-	-	6	Total				13	156		12.0		1 0	70
Deacon Hill	1	-	-	-	-	-	-	-	6 6	Opponents				15	107		7.1		0	48
Cooper DeJean Kaleb Brown	1	-	-	-	-	-	-	-	6	Kick Returns										
	1	-		-	-	-	-	-	6	Player			no.		/ds		avg	t	d	lg
Kaleb Johnson	1	-	-	-	-	-	-	-	6	Kaden Wetjen			4	107		26.8		0		29
Addison Ostrenga	1	-	-	-	-	-	-	-	6	Max White			2	29		14.5		0		20
aziun Patterson		-		-		-	-	-		Karson Sharar			1	3		3.0		0	3	
Total	1	3-17	8-8	0	0	0	0	1	103	Total			7	139		19.9		0		29
Opponents	8 1	0-14	8-8	0	0	0	0	0	86	Opponents			7	109		15.6		0		28
core by Periods										opponents			1	109		13.0		v	4	
Team	1s <sup>-</sup>		2nd	3rd		1th	ОТ		тот	All Purpose				1		-				
owa	13		27	16		47	0		103	Player		g	rush		pr	kr	ir			avg/g
Opponents	9		20	33		24	0		86	Leshon Williams		7	450	27	0	0	0	477		8.1
										Kaleb Johnson		4	241	17	0	0	0	258		4.5
										Erick All		4	0	218	0	0	0	218		4.5
										Cooper DeJean		7	8	0	156	0	41	205		9.3
										Diante Vines		6	4	120	0	0	0	124		0.7
										Nico Ragaini		7	-9	119	0	0	0	110		5.7
										Kaden Wetjen		7	-2	0	0	107	0	105		5.0
										Jaziun Patterson		4	76	2	0	0	0	78		9.5
										Addison Ostrenga		5	0	73	0	0	0	73		4.6
										Kaleb Brown		4	20	50	0	0	0	70		7.5
										Seth Anderson		7	20	47	0	0	0	67		.6
										Zach Ortwerth		4	0	54	0	0	0	54		3.5
										Kamari Moulton		2	43	0	0	0	0	43		1.5
										Quinn Schulte		7	0	0	0	0	39	39		.6
										Max White		7	0	0	0	29	0	29	-	.1
										Steven Stilianos		6	0	25	0	0	0	25		.2
										Hayden Large		7	0	15	0	0	0	15		.1
										Sebastian Castro Karson Sharar		7	0	0 0	0	0	6	6		.9
										Terrell Washington	Ir		3	0	0 0	3 0	0	3 3		.4 .5
										Johnny Pascuzzi	JI.	2	0	1	0	0	0 0	3		.5 .2
										Deacon Hill		7	-86	0	0	0	0	-86		.2 12.3
										Total		7	-00 756	768	156	139	86	-00 <b>190</b>		72.1
										Opponents		7	807	1150	107	109	31	2204		14.9
										Total Offense										
										Player			g	plays	rush	pa	ss	total	a	avg/g
										Deacon Hill				165	-86	680		594	84.	9
										Leshon Williams				104	450	0		450	64.	3
										Kaleb Johnson				50	241	0		241	60.	3
										Cade McNamara			2 2	24	0	88	1	88	44.	0
										Jaziun Patterson				25	76	0		76	19.	0
										Kamari Moulton			2 1	15	43	0		43	21.	5
										Seth Anderson				2	20	0		20	2.9	
										Kaleb Brown				2	20	0		20	5.0	1
										Cooper DeJean				1	8	0		8	1.1	
										Diante Vines				1	4	0		4	0.7	
										Terrell Washington	Jr.			1	3	0		3	1.5	
										Kaden Wetjen				1	-2	0		-2	-0.3	3
										Nico Ragaini				2	-9	0		.9	-1.3	
										Total			7 3	200	756	769		1524	21	77

Opponents

Total

768

1150

756

807

7 7

399

503

1524

1957

217.7

279.6





### 2023-24 Iowa Football Combined Team Statistics In Conference games

### **Team Defense**

				Та	ckles		Sacks	Pass	defen	se	Fumbl	es	blk	d
##	Player	gp	ua	a	tot	tfl/yds	no-yds	int-yds	brup	qbh	fr-yds	ff	kick	saf
34	Jay Higgins	7	33	56	89	3.5-5	1-2	1-0		1	1-0			•
10	Nick Jackson	7	24	32	56	6-25	2-15		1	2		1		
45	Deontae Craig	7	9	30	39	3-8	1-5			4				•
29	Sebastian Castro	7	23	12	35	3-8		2-6	4					•
30	Quinn Schulte	7	19	15	34	1.5-8		1-39	1	•				•
85	Logan Lee	7	11	22	33	4-21	2-17		2	1				
1	Xavier Nwankpa	7	21	12	33	2-1	1-0		1					•
49	Ethan Hurkett	7	15	14	29	1.5-2				2	1-0			
94	Yahya Black	7	14	15	29	3-17	2-12		2	2		1		•
27	Jermari Harris	7	16	10	26			1-0	3					
13	Joe Evans	7	18	8	26	6.5-25	3.5-17		1	5				•
3	Cooper DeJean	7	15	7	22	1.5-3	•	2-41	4	•				•
95	Aaron Graves	7	5	13	18	2-10	1-8		1	•		1		
37	Kyler Fisher	7	12	5	17	3-5	1-2		1	1		1		•
43	Karson Sharar	7	5	1	6								<u> </u>	•
48	Max Llewellyn	7	2	3	5	1.5-7	1.5-7			•		•		
16	Jamison Heinz	6	3		3									·
55	Jeremiah Pittman	6	1	2	3							•		
2	TJ Hall	3	1	1	2				•					•
9	Tory Taylor	7	1		1							•		
17	Brenden Deasfernandes	7	1		1				•					·
6	Seth Anderson	7		1	1							•		
12	Jaxon Rexroth	7		1	1							•		•
77	Connor Colby	7	1		1							•		
39	Luke Elkin	7		1	1	•				•				•
4	Koen Entringer	7	1		1		•		•					
8	Deshaun Lee	4	1		1									
18	Drew Stevens	7												
	Totals	7	252	262	514	42-145	16-85	7-86	21	18	2-0	4	1	1
	Opponents	7	225	156	381	34-148	13-101	5-31	20	12	7-42	8	1	0



# Iowa Football — Offense Trends + Notes

# Trends:

The Hawkeyes are now 68-8 when rushing for 100 yards or more in a game over the past 8 seasons - and 11-24 when failing to do that (179 net rush yards vs. Rutgers). The Hawkeyes are also 50-5 when scoring 20 or more points in a game since the start of the 2017 Season - and just 9-20 when scoring less than 20 points (22 points vs. Rutgers).

# Points:

The 2023 "Drive to 25" (not that it really matters anymore) came up short again today in Game 10 by 3 points (22) — season total increases to 173 points and average increased to 17.3 points per game — the team has failed to reach or surpass the 25 point mark 8 times in its 10 games (lowa 22 - Rutgers 0).

The Hawkeyes Points Differential increased by 22 to +312 over the last 43 games.

# Notes:

In the 10th game of the 2023 Season, Iowa's Offense scored 2 TDs (1 pass + 1 rush) — season total is now 17 Offensive TDs and the average has increased to 1.7 Offensive TDs per game.

In the 13 games of the 2022-23 Season, Iowa's Offense scored 19 TDs, averaging 1.46 Offensive Touchdowns per game (1 Offensive TD vs. Kentucky). In the last 8 games of the 2021-22 Season Iowa's Offense scored 11 TDs, averaging 1.38 Offensive TDs per game. That is an average of 1.43 Offensive TDs per game over the last 21 games.



HawkeyesMic.com 11/11/23