#### No. 24/22 Iowa at No. 7/7 Penn State Sept. 23, 2023 | University Park, Pa. | Beaver Stadium

#### **POSTGAME NOTES**

No. 7/7 Penn State (4-0, 2-0) defeated No. 24/22 Iowa (3-1, 0-1), 31-0, on Saturday night inside Beaver Stadium.

The announced attendance of 110,830 is the eighth-largest road crowd Iowa has played in front of in program history. The figure is the second biggest in Penn State history.

#### INDIVIDUAL NOTES

- Iowa's three linebackers Jay Higgins, Nick Jackson and Kyler Fisher combined for 38 tackles in the game.
  - Higgins finished with 18 tackles (10 in the first half), including 10 solo stops. It is his second game this season (and third of his career) finishing with 10 or more stops.
    - Higgins' 18 tackles are the most by a Hawkeye since Jack Campbell had 18 against Colorado State in 2021.
  - Jackson had a season-high 13 tackles, including 2.5 tackles for loss. It is his first game with 10 or more tackles as a Hawkeye and 21st game in his career.
  - Fisher had a career-high seven tackles.
- DL Ethan Hurkett had a career-high nine tackles. DL Yahya Black and DL Joe Evans both had career-highs with seven tackles.
- P Tory Taylor had a season-long 62-yard punt in the second quarter. Taylor punted seven times for 366 yards for a careerbest 52.3 average.

#### MISCELLANEOUS

- lowa was shut out for the first time since 2000.
- The Hawkeye defense finished with a season-high six tackles for loss, including a team-best 2.5 TFL for LB Nick Jackson.
- Iowa lost its first fumble of the season on its second possession. Penn State turned the turnover into three points the first points an opponent has scored off a turnover this season.
- Penn State won the toss and deferred. The Hawkeyes have played 305 games under head coach Kirk Ferentz. Iowa has opened the game on offense 223 times (142-81). The Hawkeyes have opened the game on defense 82 times (47-35).

#### **INSTANT REPLAY**

- 1) All fumble (confirmed)
- 2) PSU lateral pass (overturned to incomplete)

#### **UP NEXT**

The Hawkeyes return to action Sept. 30, hosting Michigan State at Kinnick Stadium. The game will kick off at 6:30 p.m. (CT) and be televised live on NBC/Peacock.



#### SCORE BY QUARTERS

Team	1st	2nd	3rd	4th	Total
Iowa	0	0	0	0	0
Penn St.	3	7	14	7	31

#### SCORING SUMMARY

Qtr	Time	Scoring Play	V-H
1st	01:35	PSU - #91 A.Felkins 46 yd FG, 17-53, 07:28	0-3
2nd	09:17	PSU - #16 K.Dinkins 9 yd pass from #15 D.Allar (#91 A.Felkins kick), 10-39, 04:54	0-10
3rd	08:20	PSU - #44 T.Warren 2 yd pass from #15 D.Allar (#91 A.Felkins kick), 15-75, 06:40	0-17
3rd	01:01	PSU - #44 T.Warren 7 yd pass from #15 D.Allar (#91 A.Felkins kick), 12-71, 05:50	0-24
4th	12:19	PSU - #1 K.Lambert-Smith 3 yd pass from #15 D.Allar (#91 A.Felkins kick), 8-19, 03:37	0-31

#### TIME DETAILS

Kickoff time: 07:41 PM End of Game: 10:46 PM Total elapsed: 03:04

#### OFFICIALS

Referee: Chris Coyle Umpire: James Shaw III Linesman: Kristopher Loving, Sr. Line judge: Rudy Studd Back judge: Dennis Morris Field judge: Raymond Daniel Side judge: John Hayes Center judge: Mike Stumberg Replay Official: Rick Nelson

#### WEATHER

Weather: Rain 53 F Wind: North East 15 mph





#### FULL GAME

#### IOWA

RUSHING	No.	Gain	Loss	Net	TD	Lg	Avg
Kamari Moulton	6	19	1	18	0	7	3.0
Leshon Williams	6	10	1	9	0	5	1.5
Cade McNamara	4	18	18	0	0	18	0.0
Deacon Hill	1	0	7	-7	0	0	-7.0
Totals:	17	47	27	20	0	18	1.2

PASSING		C-A-	-1	Yds	TI	D L	ong	Sack
Cade McNamara		5-14	-0	42	0	)	20	2
Deacon Hill		1-2-	0	14	0	)	14	1
	Totals:	6-16	-0	56	0	)	20	3
RECEIVING		TAR	No	. Yaı	ds	YAC	TD	Long
Erick All		7	3	3	5	30	0	20
Diante Vines		1	1	1	4	1	0	14
Nico Ragaini		2	1	4	ŀ	0	0	4
Leshon Williams		1	1	3	3	2	0	3
Terrell Washington Jr.		1	0	(	)	0	0	0
Seth Anderson		1	0	(	)	0	0	0
	Totals:	13	6	5	6	33	0	20

### PENN ST.

RUSHING			No.	Gai	n	Loss	Net	TD	Lg	Avg
Kaytron Allen			21	77	7	5	72	0	9	3.4
Beau Pribula			8	55	5	0	55	0	18	6.9
Nicholas Singleton			17	53	3	4	49	0	19	2.9
Drew Allar			8	22	2	0	22	0	6	2.8
Trey Potts			3	17	,	0	17	0	12	5.7
	Tota	ls:	57	22	4	9	215	0	19	3.8
PASSING			С	-A-I		Yds	TD	Lo	ng	Sack
Drew Allar			25	-37-0	)	166	4	1	4	0
Beau Pribula			1	-3-0		16	0	1	6	0
	Tot	als:	26	-40-0	)	182	4	1	6	0
RECEIVING			TA	RN	lo.	Yard	s Y/	AC	TD	Long
KeAndre Lambert-Smith			11		8	66	1	7	1	14
Theo Johnson			6		6	42	2	28	0	13
Kaytron Allen			5		3	8	1	В	0	5
Liam Clifford			2		2	17		В	0	11
Tyler Warren			5		2	9		0	2	7
Nicholas Singleton			2		2	4	1	5	0	9
Trey Potts			1		1	16	1	8	0	16
Dante Cephas			2		1	11	1	2	0	11
Khalil Dinkins			1		1	9		0	1	9
Omari Evans			2		0	0		0	0	0
	Tot	als:	37		26	182	1	06	4	16
PUNTING			No	. Y	ds	Avg	Lo	ng	In20	тв
Riley Thompson			4	1	51	37.8	4	2	0	0
	Tot	als:	4	1	51	37.8	4	2	0	0
RETURNS		Pur	nt			Kickof	f		nterc	ept
	No	Yd	s L	g I	No	Yds	Lg	No	Yd	s Lg
Kaden Saunders	3	-3	5	5	0	0	0	0	0	0
Totals:	3	-3	5	5	0	0	0	0	0	0
FIELD GOALS			Ot	~	т	imo	Diet		Rog	

PUNTING			No.	Yds	Avg	Loi	ng	In20	тв
Tory Taylor			7	366	52.3	6	2	4	0
	Tot	als:	7	366	52.3	6	2	4	0
RETURNS		Punt		ł	Kickof	f	I	nterce	pt
	No	Yds	Lg	No	Yds	Lg	No	Yds	Lg
Brenden Deasfernandes	1	0	0	0	0	0	0	0	0
Cooper DeJean	2	15	15	0	0	0	0	0	0
Totals:	3	15	15	0	0	0	0	0	0
FIELD GOALS	-		Qtr	Ti	ime	Dis	st	Res	ult

KICKOFFS	No.	Yard	s .	Avg	тв	OB
Drew Stevens	1	65		65.0	1	0
ALL-PURPOSE	Rush	Rcv	KR	PR	IR	Total
Erick All	0	35	0	0	0	35
Kamari Moulton	18	0	0	0	0	18
Cooper DeJean	0	0	0	15	0	15
Diante Vines	0	14	0	0	0	14

Totals:   3   -3	5	0	0	0	0   0	0   0
FIELD GOALS	Qtr	Time	e	Dist	Re	sult
Alex Felkins	1st	01:3	5	46	GC	DOD
Alex Felkins	4th	06:1	1	43	MIS	SED
KICKOFFS	No.	Yard	s	Avg	тв	OB
Gabe Nwosu	6	381		63.5	3	0
ALL-PURPOSE	Rush	Rcv	KR	PR	IR	Total
Kaytron Allen	72	8	0	0	0	80
KeAndre Lambert-Smith	0	66	0	0	0	66
Beau Pribula	55	0	0	0	0	55
Nicholas Singleton	49	4	0	0	0	53

FUMBLES

Iowa - Erick All 1-1,Brenden Deasfernandes 1-1,Cade McNamara 2-1,Kamari Moulton 1-0,Deacon Hill 1-1 Penn St. - Kaden Saunders 1-0





FULL GAME	IOWA	PSU
FIRST DOWNS	4	28
Rushing	2	16
Passing	2	10
Penalty	0	2
NET YARDS RUSHING	20	215
Rushing Attempts	17	57
Average Per Rush	1.2	3.8
Rushing Touchdowns	0	0
Yards Gained Rushing	47	224
Yards Lost Rushing	27	9
NET YARDS PASSING	56	182
Completions-Attempts-Int	6-16-0	26-40-0
Average Per Attempt	3.5	4.6
Average Per Completion	9.3	7.0
Passing Touchdowns	0	4
TOTAL OFFENSE YARDS	76	397
Total offense plays	33	97
Average Gain Per Play	2.3	4.1
Fumbles: Number-Lost	6-4	1-0
Penalties: Number-Lost	4-28	4-45
PUNTS-YARDS	7-366	4-45
	52.3	37.8
Average Yards Per Punt Net Yards Per Punt	52.5	37.8
Inside 20	4	0
50+ Yards	4	0
Touchbacks	0	0
Fair catch	1	
KICKOFF-YARDS	1-65	6-381
Average Yards Per Kickoff	65.0	63.5
Net Yards Per Kickoff	40	40
Touchbacks	1	3
Fair Catch Yards	0	66
Punt returns: Number-Yards-TD	3-15-0	33-0
Average Per Return	5.0	-1.0
Kickoff returns: Number-Yds-TD	0-0-0	0-0-0
Average Per Return	0.0	0.0
Interceptions: Number-Yds-TD	0-0-0	0-0-0
Fumble Returns: Number-Yds-TD	0-0-0	0-0-0
Miscellaneous Yards	0	0
Possession Time	14:33	45:27
1st Quarter	05:41	09:19
2nd Quarter	03:06	11:54
3rd Quarter	01:34	13:26
4th Quarter	04:12	10:48
Third-Down Conversions	1-9	9-20
Fourth-Down Conversions	0-0	4-4
Red-Zone Scores-Chances	0-0	4-5
Touchdowns	0-0	4-5
Field goals	0-0	0-5
Sacks By: Number-Yards	0-0	3-22
PAT Kicks	0-0	4-4
2Pts Conversions	0-0	0-0
Field Goals	0-0	1-2
Points off Turnover	0	10





# FULL GAME

#	Name		Solo	Ast	Total	Sacks-Yds	TFL-Yds	FF	FR-Yds	Int-Yds	BrUp	Blks	QBH
34	Jay Higgins		10	8	18	0.0-0	0.0-0	0	0-0	0-0	0	0	0
10	Nick Jackson		8	5	13	0.0-0	2.5-8	0	0-0	0-0	0	0	1
49	Ethan Hurkett		5	4	9	0.0-0	0.0-0	0	0-0	0-0	0	0	0
37	Kyler Fisher		5	2	7	0.0-0	1.0-2	0	0-0	0-0	0	0	0
13	Joe Evans		5	2	7	0.0-0	0.0-0	0	0-0	0-0	0	0	1
94	Yahya Black		4	3	7	0.0-0	0.0-0	0	0-0	0-0	0	0	0
85	Logan Lee		1	5	6	0.0-0	1.0-2	0	0-0	0-0	0	0	0
3	Cooper DeJean		4	1	5	0.0-0	0.0-0	0	0-0	0-0	0	0	0
1	Xavier Nwankpa		4	1	5	0.0-0	0.0-0	0	0-0	0-0	0	0	0
45	Deontae Craig		1	4	5	0.0-0	1.0-3	0	0-0	0-0	0	0	1
29	Sebastian Castro		3	0	3	0.0-0	0.0-0	0	0-0	0-0	0	0	0
95	Aaron Graves		1	2	3	0.0-0	0.5-1	0	0-0	0-0	0	0	0
16	Jamison Heinz		2	0	2	0.0-0	0.0-0	0	0-0	0-0	0	0	0
30	Quinn Schulte		1	1	2	0.0-0	0.0-0	0	0-0	0-0	0	0	0
27	Jermari Harris		1	1	2	0.0-0	0.0-0	0	0-0	0-0	0	0	0
48	Max Llewellyn		1	1	2	0.0-0	0.0-0	0	0-0	0-0	0	0	0
55	Jeremiah Pittman		0	1	1	0.0-0	0.0-0	0	0-0	0-0	0	0	0
2	TJ Hall		0	1	1	0.0-0	0.0-0	0	0-0	0-0	0	0	0
35	Tanner Pollock		0	1	1	0.0-0	0.0-0	0	0-0	0-0	0	0	0
12	Jaxon Rexroth		0	1	1	0.0-0	0.0-0	0	0-0	0-0	0	0	0
		Totals	56	44	100	0.0-0	6.0-16	0	0-0	0-0	0	0	3

### PENN ST.

#	Name	Solo	Ast	Total	Sacks-Yds	TFL-Yds	FF	FR-Yds	Int-Yds	BrUp	Blks	QBH
23	Curtis Jacobs	2	1	3	0.0-0	1.0-1	0	2-0	0-0	0	0	0
11	Abdul Carter	1	2	3	0.0-0	0.0-0	0	0-0	0-0	0	0	0
6	Zakee Wheatley	2	0	2	0.0-0	0.0-0	0	0-0	0-0	0	0	0
0	Dominic DeLuca	2	0	2	0.0-0	1.0-1	1	0-0	0-0	1	0	0
1	Jaylen Reed	1	1	2	0.0-0	0.0-0	0	0-0	0-0	1	0	0
44	Demeioun Robinson	1	1	2	1.0-6	1.0-6	1	0-0	0-0	0	0	2
33	Dani Dennis-Sutton	1	0	1	0.0-0	0.0-0	1	0-0	0-0	1	0	1
3	Johnny Dixon	1	0	1	0.0-0	0.0-0	0	0-0	0-0	0	0	0
41	Kobe King	1	0	1	0.0-0	0.0-0	0	0-0	0-0	0	0	0
20	Adisa Isaac	1	0	1	1.0-9	1.0-9	0	1-0	0-0	0	0	1
21	Kevin Winston	1	0	1	0.0-0	0.0-0	0	0-0	0-0	1	0	0
99	Coziah Izzard	1	0	1	0.0-0	0.0-0	0	0-0	0-0	0	0	0
15	Amin Vanover	1	0	1	1.0-7	1.0-7	1	0-0	0-0	0	0	0
25	Daequan Hardy	0	1	1	0.0-0	0.0-0	0	0-0	0-0	0	0	0
4	Kalen King	0	1	1	0.0-0	0.0-0	0	0-0	0-0	0	0	0
52	Jordan van den Berg	0	1	1	0.0-0	0.0-0	0	0-0	0-0	0	0	1
43	Tyler Elsdon	0	0	0	0.0-0	0.0-0	0	0-0	0-0	0	0	1
36	Zuriah Fisher	0	0	0	0.0-0	0.0-0	0	1-0	0-0	0	0	0
	Totals	s 16	8	24	3.0-22	5.0-24	4	4-0	0-0	4	0	6





Pos	##	OFFENSE	Pos	##	OFFENSE
WR	0	Vines, Diante	WR	1	Lambert-Smith, KeAndre
QB	12	McNamara, Cade	RB	13	Allen, Kaytron
RB	4	Williams, Leshon	QB	15	Allar, Drew
OL	56	DeJong, Nick	WR	3	Cephas, Dante
WR	6	Anderson, Seth	TE	44	Warren, Tyler
OL	65	Jones, Logan	OL	56	Nelson, JB
OL	67	Dunker, Gennings	OL	64	Nourzad, Hunter
OL	77	Colby, Connor	OL	73	Wallace, Caedan
OL	78	Richman, Mason	OL	74	Fashanu, Olumuyiwa
TE	83	All, Erick	OL	77	Wormley, Sal
TE	86	Stilianos, Steven	TE	84	Johnson, Theo
Pos	##	DEFENSE	Pos	##	DEFENSE
		521 21102			-
DB	1	Nwankpa, Xavier	S	1	Reed, Jaylen
DB LB					Reed, Jaylen Carter, Abdul
	1	Nwankpa, Xavier	S	1	
LB	1 10	Nwankpa, Xavier Jackson, Nick	S LB	1 11	Carter, Abdul
LB DE	1 10 13	Nwankpa, Xavier Jackson, Nick Evans, Joe	S LB DE	1 11 20	Carter, Abdul Isaac, Adisa
LB DE DB	1 10 13 27	Nwankpa, Xavier Jackson, Nick Evans, Joe Harris, Jermari	S LB DE S	1 11 20 21	Carter, Abdul Isaac, Adisa Winston, Kevin
LB DE DB DB	1 10 13 27 3	Nwankpa, Xavier Jackson, Nick Evans, Joe Harris, Jermari DeJean, Cooper	S LB DE S LB	1 11 20 21 23	Carter, Abdul Isaac, Adisa Winston, Kevin Jacobs, Curtis
LB DE DB DB DB	1 10 13 27 3 30	Nwankpa, Xavier Jackson, Nick Evans, Joe Harris, Jermari DeJean, Cooper Schulte, Quinn	S LB DE S LB DT	1 11 20 21 23 28	Carter, Abdul Isaac, Adisa Winston, Kevin Jacobs, Curtis Durant, Zane
LB DE DB DB DB LB	1 10 13 27 3 30 30 34	Nwankpa, Xavier Jackson, Nick Evans, Joe Harris, Jermari DeJean, Cooper Schulte, Quinn Higgins, Jay	S LB DE S LB DT CB	1 11 20 21 23 28 3	Carter, Abdul Isaac, Adisa Winston, Kevin Jacobs, Curtis Durant, Zane Dixon, Johnny
LB DE DB DB LB LB	1 10 13 27 3 30 34 37	Nwankpa, XavierJackson, NickEvans, JoeHarris, JermariDeJean, CooperSchulte, QuinnHiggins, JayFisher, Kyler	S LB DE S LB DT CB CB	1 11 20 21 23 28 3 3 4	Carter, Abdul Isaac, Adisa Winston, Kevin Jacobs, Curtis Durant, Zane Dixon, Johnny King, Kalen
LB DE DB DB LB LB DL	1 10 13 27 3 30 34 37 45	Nwankpa, XavierJackson, NickEvans, JoeHarris, JermariDeJean, CooperSchulte, QuinnHiggins, JayFisher, KylerCraig, Deontae	S LB DE S LB DT CB CB LB	1 11 20 21 23 28 3 4 4	Carter, Abdul Isaac, Adisa Winston, Kevin Jacobs, Curtis Durant, Zane Dixon, Johnny King, Kalen King, Kobe

PENN ST.

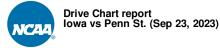
#### lowa

10-Hill, Deacon, 12-Rexroth, Jaxon, 16-Heinz, Jamison, 17-Deasfernandes, Brenden, 18-Stevens, Drew, 2-Hall, TJ, 20-Hilson, Deavin, 21-Wetjen, Kaden, 22-White, Max, 26-Kolarik, Kael, 28-Moulton, Kamari, 29-Castro, Sebastian, 3-Brown, Kaleb, 35-Pollock, Tanner, 39-Elkin, Luke, 4-Entringer, Koen, 41-Harrell, Jaden, 43-Sharar, Karson, 48-Llewellyn, Max, 49-Hurkett, Ethan, 54-Thompson, Anterio, 55-Pittman, Jeremiah, 60-Feth, Rusty, 8-Washington Jr., Terrell, 82-Pascuzzi, Johnny, 84-Buie, Jarriett, 87-Ostrenga, Addison, 88-Large, Hayden, 89-Ragaini, Nico, 9-Taylor, Tory, 95-Graves, Aaron

#### Penn St.

0-DeLuca, Dominic, 10-Singleton, Nicholas, 10-Flowers, Mehki, 11-McClain, Malik, 12-Tracy, Zion, 13-Rojas, Tony, 15-Vanover, Amin, 16-Washington II, Elliot, 16-Dinkins, Khalil, 2-Ellis, Keaton, 2-Clifford, Liam, 21-Taylor, Carmelo, 23-Potts, Trey, 25-Hardy, Daequan, 31-Dinkins, Kolin, 33-Dennis-Sutton, Dani, 36-Fisher, Zuriah, 43-Elsdon, Tyler, 48-Duzansky, Tyler, 5-Miller, Cam, 5-Evans, Omari, 52-van den Berg, Jordan, 53-Dawkins, Nick, 58-Artis, Kaleb, 6-Wheatley, Zakee, 6-Wallace III, Harrison, 66-Shelton, Drew, 68-Donkoh, Anthony, 7-Saunders, Kaden, 70-Williams, J'ven, 71-Ioane, Olaivavega, 78-Israel-Achumba, Golden, 88-Cross, Jerry, 9-Pribula, Beau, 9-Mack, King, 91-Felkins, Alex, 91-Ellies, Dvon, 94-Wilson, Jake, 95-Thompson, Riley, 99-Nwosu, Gabe, 99-Izzard, Coziah





#### IOWA

			Drive S	tarted		Drive Endeo	ł	Consumed		
Team	Qtr	Spot	Time	Obtained	Spot	Time	How lost	PI - Yds	TOP	
IOWA	1st	IOWA25	15:00	Kickoff	IOWA49	12:50	Punt	6 - 24	02:10	
IOWA		PSU48	11:01	Punt	PSU18	09:03	Fumble	3 - 30	01:58	
IOWA		IOWA25	01:35	Kickoff	IOWA32	00:02	Punt	3 - 7	01:33	
IOWA	2nd	IOWA25	09:17	Kickoff	IOWA28	08:19	Punt	3 - 3	00:58	
IOWA		IOWA28	04:58	Punt	IOWA28	03:35	Punt	3 - 0	01:23	
IOWA		IOWA43	01:31	Punt	IOWA37	00:46	Punt	36	00:45	
IOWA	3rd	IOWA25	08:20	Kickoff	IOWA22	06:51	Punt	33	01:29	
IOWA		IOWA25	01:01	Kickoff	IOWA19	00:56	Fumble	16	00:05	
IOWA	4th	IOWA25	12:19	Kickoff	IOWA32	10:53	Punt	3 - 7	01:26	
IOWA		IOWA26	06:11	FieldGoalMissed	IOWA46	03:25	Fumble	5 - 20	02:46	

Iowa	Q1	Q2	Q3	Q4	H1	H2	Total
Time of possession	05:41	03:06	01:34	04:12	08:47	05:46	14:33
3rd down conversions	1-3	0-3	0-1	0-2	1-6	0-3	1-9
Average field position	IOWA34	IOWA32	IOWA25	IOWA26	IOWA33	IOWA25	IOWA30
4th down conversions	0-0	0-0	0-0	0-0	0-0	0-0	0-0

#### PENN ST.

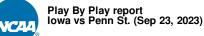
			Drive Started			Drive Er	Cons	umed	
Team	Qtr	Spot	Time	Obtained	Spot	Time	How lost	PI - Yds	TOP
PSU	1st	PSU05	12:50	Punt	PSU06	11:01	Punt	3 - 1	01:49
PSU		PSU18	09:03	Fumble	IOWA29	01:35	*FIELD GOAL	17 - 53	07:28
PSU		PSU22	00:02	Punt	PSU24	14:11	Punt	3 - 2	00:51
PSU	2nd	IOWA39	14:11	Punt	IOWA00	09:17	<b>*TOUCHDOWN</b>	10 - 39	04:54
PSU		PSU21	08:19	Punt	IOWA48	04:58	Punt	10 - 31	03:21
PSU		PSU13	03:35	Punt	PSU20	01:31	Punt	4 - 7	02:04
PSU		PSU01	00:46	Punt	PSU05	00:00	End of half	2 - 4	00:46
PSU	3rd	PSU25	15:00	Kickoff	IOWA00	08:20	<b>*TOUCHDOWN</b>	15 - 75	06:40
PSU		PSU29	06:51	Punt	IOWA00	01:01	<b>*TOUCHDOWN</b>	12 - 71	05:50
PSU		IOWA19	00:56	Fumble	IOWA00	12:19	<b>*TOUCHDOWN</b>	8 - 19	03:37
PSU	4th	PSU12	10:53	Punt	IOWA26	06:11	Missed FG	10 - 62	04:42
PSU		IOWA46	03:25	Fumble	IOWA30	00:00	End of half	5 - 16	03:25
Penn St.			Q1	Q2	Q3	Q	4 H1	H2	Total
Time of po	ssession		09:19	11:54	13:26	10:	48 21:13	24:14	45:27
3rd down c	onversions		1-5	1-5	5-7	2-	3 2-10	7-10	9-20
Average fi	eld position		PSU1	5 PSU24	PSU45	PSL	J33 PSU20	PSU40	PSU29
4th down c	conversions		1-1	2-2	1-1	0-	0 3-3	1-1	4-4





	Drive Started			tarted	1	Drive E	nded	Consumed			
Team	Qtr	Spot	Time	Obtained	Spot	Time	How lost	PI - Yds	TOP		
IOWA	1st	IOWA25	15:00	Kickoff	IOWA49	12:50	Punt	6 - 24	02:10		
PSU		PSU05	12:50	Punt	PSU06	11:01	Punt	3 - 1	01:49		
IOWA		PSU48	11:01	Punt	PSU18	09:03	Fumble	3 - 30	01:58		
PSU		PSU18	09:03	Fumble	IOWA29	01:35	*FIELD GOAL	17 - 53	07:28		
IOWA		IOWA25	01:35	Kickoff	IOWA32	00:02	Punt	3 - 7	01:33		
PSU		PSU22	00:02	Punt	PSU24	14:11	Punt	3 - 2	00:51		
PSU	2nd	IOWA39	14:11	Punt	IOWA00	09:17	<b>*TOUCHDOWN</b>	10 - 39	04:54		
IOWA		IOWA25	09:17	Kickoff	IOWA28	08:19	Punt	3 - 3	00:58		
PSU		PSU21	08:19	Punt	IOWA48	04:58	Punt	10 - 31	03:21		
IOWA		IOWA28	04:58	Punt	IOWA28	03:35	Punt	3 - 0	01:23		
PSU		PSU13	03:35	Punt	PSU20	01:31	Punt	4 - 7	02:04		
IOWA		IOWA43	01:31	Punt	IOWA37	00:46	Punt	36	00:45		
PSU		PSU01	00:46	Punt	PSU05	00:00	End of half	2 - 4	00:46		
PSU	3rd	PSU25	15:00	Kickoff	IOWA00	08:20	<b>*TOUCHDOWN</b>	15 - 75	06:40		
IOWA		IOWA25	08:20	Kickoff	IOWA22	06:51	Punt	33	01:29		
PSU		PSU29	06:51	Punt	IOWA00	01:01	<b>*TOUCHDOWN</b>	12 - 71	05:50		
IOWA		IOWA25	01:01	Kickoff	IOWA19	00:56	Fumble	16	00:05		
PSU		IOWA19	00:56	Fumble	IOWA00	12:19	<b>*TOUCHDOWN</b>	8 - 19	03:37		
IOWA	4th	IOWA25	12:19	Kickoff	IOWA32	10:53	Punt	3 - 7	01:26		
PSU		PSU12	10:53	Punt	IOWA26	06:11	Missed FG	10 - 62	04:42		
IOWA		IOWA26	06:11	FieldGoalMissed	IOWA46	03:25	Fumble	5 - 20	02:46		
PSU		IOWA46	03:25	Fumble	IOWA30	00:00	End of half	5 - 16	03:25		





### 1st Quarter

		1st Quarter	
Penn	St. wins t	oss and defers; IOW will receive; PSU will defend North end-zone. #99 G.Nwosu kickoff 64 yards to the IOWA01 fair catch by #21 K.Wetjen at IOWA01.	
		rts at 15:00	
1-10	IOWA25	#4 L.Williams rush middle for 3 yards gain to the IOWA28 (#11 A.Carter).	
2-7	IOWA28	Shotgun #12 C.McNamara pass incomplete short middle to #83 E.All broken up by #21 K.Winston.	
3-7		Shotgun #12 C.McNamara pass complete short to #83 E.All for 20 yards to the IOWA48 (#25 D.Hardy; #1 J.Reed), 1ST DOWN.	P1
1-10	IOWA48	#4 L.Williams rush left for 1 yard gain to the IOWA49 (#11 A.Carter; #4 K.King).	
2-9		#12 C.McNamara pass incomplete short right to #83 E.All.	
20	10111110	(13:04) Timeout by PSU.	
3-9		Shotgun #12 C.McNamara pass incomplete short left to #8 T.Washington Jr	
4-9	10WA49	#9 T.Taylor punt 45 yards to the PSU06 #7 K.Saunders return for loss of 1 yard to the PSU05 (#34 J.Higgins; #3	
		C.DeJean).	
Donn		6 plays, 24 yards, 02:10	
		starts at 12:50	
	PSU05	Shotgun #13 K.Allen rush left for 2 yards loss to the PSU03 (#37 K.Fisher).	
2-12	PSU03	No Huddle-Shotgun #15 D.Allar pass complete short left to #13 K.Allen for 2 yards loss to the PSU01 (#10 N.Jackson), out	
		of bounds.	
3-14	PSU01	No Huddle-Shotgun #15 D.Allar pass complete short left to #1 K.Lambert-Smith for 5 yards to the PSU06 (#37 K.Fisher),	
		out of bounds.	
4-9	PSU06	#95 R.Thompson punt 42 yards to the PSU48 fair catch by #3 C.DeJean at PSU48.	
		3 plays, 1 yards, 01:49	
lowa	drive sta	rts at 11:01	
		#12 C.McNamara rush right for 18 yards gain to the PSU30, out of bounds at PSU30, 1ST DOWN.	R2
		#4 L.Williams rush middle for 5 yards gain to the PSU25 (#1 J.Reed).	
	PSU25	PENALTY IOWA False Start (#87 A.Ostrenga) 5 yards from PSU25 to PSU30. NO PLAY.	
2-5	1 0020	(09:19) Timeout by IOW.	
0.10	001100		
2-10	PSU30	Shotgun #12 C.McNamara pass complete short middle to #83 E.All for 12 yards to the PSU18 fumbled by #83 E.All at	
		PSU18 forced by #33 D.Dennis-Sutton recovered by PSU #23 C.Jacobs at PSU18, End Of Play.	
-	0	3 plays, 30 yards, 01:58	
		starts at 09:03	
1-10	PSU18	No Huddle-Shotgun #15 D.Allar pass complete short left to #84 T.Johnson for 8 yards to the PSU26 (#37 K.Fisher; #45	
		D.Craig), out of bounds.	
2-2	PSU26	Shotgun #15 D.Allar pass complete short middle to #84 T.Johnson for 13 yards to the PSU39 (#34 J.Higgins), 1ST DOWN.	P1
1-10	PSU39	No Huddle-Shotgun #13 K.Allen rush middle for 6 yards gain to the PSU45 (#1 X.Nwankpa).	
2-4	PSU45	No Huddle-Shotgun #13 K.Allen rush left for 3 yards loss to the PSU42 (#45 D.Craig).	
3-7	PSU42	No Huddle-Shotgun #15 D.Allar pass complete short middle to #2 L.Clifford for 6 yards to the PSU48 (#37 K.Fisher).	
		No Huddle #15 D.Allar rush middle for 6 yards gain to the IOWA46 (#34 J.Higgins), 1ST DOWN.	R2
		No Huddle #15 D.Allar pass complete short right to #1 K.Lambert-Smith for 14 yards to the IOWA32 (#3 C.DeJean), out of	
1 10	1011110	bounds PENALTY PSU Face Mask (#1 K.Lambert-Smith) 15 yards from IOWA32 to IOWA47.	
1 1 1		No Huddle-Shotgun #13 K.Allen rush middle for 3 yards gain to the IOWA44 (#49 E.Hurkett).	
2-0	1010444	No Huddle-Shotgun #15 D.Allar pass complete short right to #13 K.Allen for 5 yards to the IOWA39 (#3 C.DeJean).	DO
		No Huddle-Shotgun #13 K.Allen rush middle for 3 yards gain to the IOWA36 (#29 S.Castro), 1ST DOWN.	R3
		No Huddle-Shotgun #13 K.Allen rush middle for 2 yards gain to the IOWA34 (#34 J.Higgins).	<b>D</b> 4
2-8	IOWA34	No Huddle-Shotgun #15 D.Allar pass complete short left to #1 K.Lambert-Smith for 8 yards to the IOWA26, End Of Play,	P4
		1ST DOWN.	
		No Huddle-Shotgun #10 N.Singleton rush middle for 3 yards gain to the IOWA23 (#34 J.Higgins; #49 E.Hurkett).	
2-7	IOWA23	No Huddle-Shotgun #15 D.Allar pass complete short middle to #84 T.Johnson for 3 yards to the IOWA20 (#1 X.Nwankpa)	
		PENALTY PSU Holding (#64 H.Nourzad) 10 yards from IOWA20 to IOWA30.	
2-14	IOWA30	No Huddle-Shotgun #15 D.Allar rush middle for 1 yard gain to the IOWA29 (#49 E.Hurkett).	
3-13	IOWA29	No Huddle-Shotgun #15 D.Allar pass incomplete short right.	
4-13	IOWA29	#91 A.Felkins field goal attempt from 46 yards GOOD (H: #95 R.Thompson, LS: #48 T.Duzansky), clock 01:35.	
		Iowa 0, Penn St. 3.	
		17 plays, 53 yards, 07:28	
		#99 G.Nwosu kickoff 63 yards to the IOWA02 fair catch by #21 K.Wetjen at IOWA02.	
lowa	drivo eta	rts at $01:35$	
1-10	IOWA25	Shotgun #12 C.McNamara pass complete short middle to #89 N.Ragaini for 4 yards to the IOWA29, out of bounds at	
0.0	1014/402		
2-6		Shotgun #28 K.Moulton rush middle for 3 yards gain to the IOWA32 (#11 A.Carter; #23 C.Jacobs).	
3-3	IOWA32	#12 C.McNamara pass incomplete short right QB hurried by #43 T.Elsdon and #20 A.Isaac.	
4-3	IOWA32	#9 T.Taylor punt 46 yards to the PSU22, out of bounds at PSU22.	
_	<b>.</b>	3 plays, 7 yards, 01:33	
		starts at 00:02	
1-10	PSU22	Shotgun #10 N.Singleton rush middle for 2 yards gain to the PSU24 (#55 J.Pittman; #45 D.Craig).	

1-10 PSU22 Shotgun #10 N.Singleton rush middle for 2 yards gain to the PSU24 (#55 J.Pittman; #45 D.Craig).

		Time		1st D	owns		Conve	ersions			
Summary	Score	Poss	R	Р	Х	Т	3rd	4td	Rushing	Passing	Penalties
Iowa	0	05:41	1	1	0	2	1-3	0-0	5-30	3-7-0-36	1-5
Penn St.	3	09:19	2	2	0	4	1-4	1-1	10-21	9-10-0-60	2-25





FIRST QUARTER								10	WA				PSU	
Score									0				3	
FIRST DOWNS								:	2				4	
RUSHES-YARDS (NET	Г)							5-	30				10-21	1
PASSING YDS (NET)								3	86				60	
Passes Cmp-Att-Int								3-	7-0				9-10-	0
TOTAL OFFENSE PLA	AYS-YAR	DS						12	-66				20-81	l I
Fumble Returns-Yards								0	-0				0-0	
Punt Returns-Yards								0	-0				11	
Kickoff Returns-Yards								0	-0				0-0	
Interception Returns-Ya	ards							0	-0				0-0	
Punts (Number-Avg)								2-4	5.5				1-42.	0
Fumbles-Lost								1	-1				0-0	
Penalties-Yards								1	-5				2-25	
Possession Time								05	:41				09:19	9
Third-Down Conversion	S							1 0	of 3				1 of 4	1
Fourth-Down Conversio	ons							0 0	of O				1 of <sup>-</sup>	1
Red-Zone Scores-Chan	ices							0	-0				0-0	
		IOW	Ά							PENN	N ST.			
Rushing	No.	Gain	Loss	Net	TD	Lg	Avg	Rushing	No.	Gain	Loss	Net	TD	L
Cade McNamara	1	18	0	18	0	18	18.0	Kaytron Allen	6	14	5	9	0	6
Leshon Williams	3	9	0	9	0	5	3.0	Drew Allar	2	7	0	7	0	6
Kamari Moulton	1	3	0	3	0	3	3.0	Nicholas Singleton	2	5	0	5	0	3
Passing	C-A-I	Y	ds T	D	Lon	g	Sack	Passing	C-A-	I	Yds	TD	Lon	g
Cade McNamara	3-7-0	3	36	0	20		0	Drew Allar	9-10-	0	60	0	14	
Receiving	TAR	No.	Yards	Y	AC	TD	Long	Receiving	TAR	No	. Yards	s Y	AC	TD
Erick All	4	2	32	2	.7	0	20	KeAndre Lambert-Smith	ו 3	3	27		7	0
Nico Ragaini	1	1	4	(	C	0	4	Theo Johnson	3	3	24	-	10	0
Terrell Washington Jr.	1	0	0	(	C	0	0	Kaytron Allen	2	2	3		6	0
								Liam Clifford	1	1	6		4	0
Punting	No.	Yds	Avg	Lo	ng	In20	ТВ	Punting	No.	Yds	Avg	Loi	ng	In2
Tory Taylor	2	91	45.5	40	6	1	0	Riley Thompson	1	42	42.0	42	2	0
Punt Returns	No.		Yards		TD	L	.ong	Punt Returns	No.		Yards		TD	
								Kaden Saunders	1		-1		0	
Kick Returns	No.		Yards		TD	L	.ong	Kick Returns	No.		Yards		TD	
Tackles	UA-A	1	Total		Sacks	;	TFL	Tackles	UA-	4	Total	:	Sacks	
Jay Higgins	3-2		5		0.0		0.0	Abdul Carter	1-2		3		0.0	
Kyler Fisher	3-1		4		0.0		1.0	Jaylen Reed	1-1		2		0.0	
Cooper DeJean	2-1		3		0.0		0.0	Curtis Jacobs	0-1		1		0.0	
Deontae Craig	1-2		3		0.0		1.0	Daequan Hardy	0-1		1		0.0	
Qtr Time Scoring P														

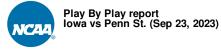


			2nd Qu		
2-8	PSU24	Shotgun #15 D.Allar pass incomp	blete short left to #1 K.La	mbert-Smith.	
3-8 4-8	PSU24 PSU24	#95 B Thompson punt 37 yards t	o the IOWA39 muffed by	ht to #5 O.Evans QB hurried by #45 D.Craig. #17 B.Deasfernandes at IOWA39 recovered by PSU #23	
40	10024	C.Jacobs at IOWA39, End Of Pla			
_			, 3 plays, 2 ya	rds, 00:51	
		starts at 14:11	ton whole middle for E visi	ide sain to the IONADA (#95 L Less #10 L Evens)	
				ds gain to the IOWA34 (#85 L.Lee; #13 J.Evans). ds gain to the IOWA32 (#94 Y.Black; #85 L.Lee).	
				rds gain to the IOWA30 (#13 J.Evans).	
					R5
1-10	IOWA29	No Huddle-Shotgun #15 D.Allar p out of bounds.	bass complete short right	to #10 N.Singleton for 9 yards to the IOWA20 (#34 J.Higgins),	
2-1	IOWA20		ton rush left for 2 vards	gain to the IOWA18 (#34 J.Higgins), 1ST DOWN.	R6
	IOWA18	No Huddle-Shotgun #10 N.Single	ton rush left for 1 yard g	ain to the IOWA17 (#10 N.Jackson).	
2-9	IOWA17		ass complete short left t	o #1 K.Lambert-Smith for 5 yards to the IOWA12 (#10	
3-4		N.Jackson), out of bounds.	ton rush middle for 3 vai	ds gain to the IOWA09 (#49 E.Hurkett).	
4-1					P7
		1ST DOWN.		•	
	IOWA03	#91 A.Felkins kick attempt good (			
			lowa 0, Per		
		#99 G.Nwosu kickoff 59 yards to	<i>10 plays, 39 y</i> the IOWA06 fair catch by		
lowa	drive sta	rts at 09:17			
				3 yards to the IOWA28 (#3 J.Dixon).	
2-7	IOWA28	Shotgun #12 C.McNamara pass i (08:37) Timeout by IOW.	incomplete short right to	#6 S.Anderson.	
3-7	IOWA28		incomplete deep middle	to #89 N.Ragaini broken up by #1 J.Reed.	
4-7				eturn 5 yards to the PSU21 (#34 J.Higgins; #2 T.Hall).	
	0		3 plays, 3 ya	rds, 00:58	
	PSU21	starts at 08:19 Shotgun #13 K.Allen rush middle	for 7 vards gain to the P	SU28 (#10 N Jackson)	
	PSU28	No Huddle-Shotgun #13 K.Allen r	ush right for 3 vards gain		R8
1-10	PSU31	No Huddle-Shotgun #15 D.Allar p	ass incomplete short lef	to #13 K.Allen.	
	PSU31			ht to #13 K.Allen QB hurried by #13 J.Evans.	Do
3-10	PSU31	No Huddle-Shotgun #15 D.Allar p bounds, 1ST DOWN.	bass complete short left t	o #2 L.Clifford for 11 yards to the PSU42 (#29 S.Castro), out of	P9
1-10	PSU42	No Huddle-Shotgun #13 K.Allen r	ush middle for 7 vards g	ain to the PSU49 (#34 J.Higgins).	
					R10
		No Huddle-Shotgun #15 D.Allar p			
		No Huddle-Shotgun #10 N.Single No Huddle-Shotgun #15 D.Allar p		ds loss to the IOWA48 (#10 N.Jackson; #95 A.Graves).	
				ean return 15 yards to the IOWA28, out of bounds at IOWA28.	
			10 plays, 31 y		
		rts at 04:58 #4 L Williams rush middle for 1 w	ard gain to the IOMA20 (	#22 C Jacoba)	
		#4 L.Williams rush middle for 1 ya #4 L.Williams rush left for 1 yard			
3-10	IOWA28	Shotgun #12 C.McNamara pass i	incomplete short middle	to #83 E.All QB hurried by #44 D.Robinson.	
4-10	IOWA28	#9 T.Taylor punt 52 yards to the	PSU20 muffed by #7 K.S	aunders at PSU20 recovered by PSU #7 K.Saunders at PSU13,	
		End Of Play.	2 plava 0 va	rda 01:22	
Penn	St. drive	starts at 03:35	3 plays, 0 ya	103, 01.20	
1-10	PSU13	Shotgun #15 D.Allar pass comple			P11
	PSU24	No Huddle-Shotgun #10 N.Single			
	PSU25 PSU20	No Huddle-Shotgun #15 D.Allar p No Huddle-Shotgun #15 D.Allar p	ass complete short left t	o #10 N.Singleton for 5 yards loss to the PSU20 (#10 N.Jackson).	
	PSU20			ean return 0 yards to the IOWA43, End Of Play.	
			4 plays, 7 ya		
		rts at 01:31			
				4 L.Williams for 3 yards to the IOWA46 (#41 K.King). hort right broken up by #33 D.Dennis-Sutton QB hurried by #33	
<i>L</i> /		D.Dennis-Sutton.		art ight station up by #00 Elbonnia dutton de numeu by #00	
3-7	IOWA46	Shotgun #12 C.McNamara sacke	d for loss of 9 yards to th	ne IOWA37 (#20 A.Isaac).	
1 10		(00:56) Timeout by PSU.			
4-10	IOVVA3/	#9 T.Taylor punt 62 yards to the	25001. 3 plays, -6 ya	ards. 00:45	
Penn	St. drive	starts at 00:46			
1-10	PSU01		rush middle for 2 yards g	ain to the PSU03 (#1 X.Nwankpa).	
2-8	PSU03	(00:34) Timeout by IOW. #15 D.Allar rush middle for 2 yard	ds gain to the PSI IO5 (#9	4 Y Black)	
20	. 0000		2 plays, 4 ya		
		Time	1st Downs	Conversions	



1st Downs

POWERED BY genius sports



Summary	Score	Poss	R	Ρ	Х	т	3rd	4td	Rushing	Passing	Penalties
lowa	0	03:06	0	0	0	0	0-3	0-0	39	2-6-0-6	0-0
Penn St.	7	11:54	4	3	0	7	1-6	2-2	15-41	6-13-0-40	0-0





SECOND QUARTER								OWA				PSU	I	
Score								0				7		
FIRST DOWNS								0				7		
RUSHES-YARDS (NET)								39				15-4	1	
PASSING YDS (NET)								6				40		
Passes Cmp-Att-Int								2-6-0				6-13-	0	
TOTAL OFFENSE PLAY	/S-YAR	DS						93				28-8	1	
Fumble Returns-Yards								0-0				0-0		
Punt Returns-Yards								3-15				22		
Kickoff Returns-Yards								0-0				0-0		
Interception Returns-Yard	ds							0-0				0-0		
Punts (Number-Avg)							:	3-56.7				3-36.	3	
Fumbles-Lost								1-1				1-0		
Penalties-Yards								0-0				0-0		
Possession Time								03:06				11:54	1	
Third-Down Conversions								0 of 3				1 of (	6	
Fourth-Down Conversions	S							0 of 0				2 of 2	2	
Red-Zone Scores-Chance	es							0-0				1-1		
		IOW	/Α						PENN	IST.				
Rushing	No.	Gain	Loss	Net	TD L	g Avg	Rushing	No.	Gain	Loss	Net	TD	Lg	A
Leshon Williams	2	1	1	0	0 1	0.0	Kaytron Allen	5	24	0	24	0	7	4
Cade McNamara	1	0	9	-9	0 0	-9.0	Nicholas Singleton	8	16	2	14	0	5	1
							Drew Allar	2	3	0	3	0	2	1
Passing	C-A-I	Y	ds T	D L	.ong	Sack	Passing	C-A-	I	Yds	TD	Lon	g	Sac
Cade McNamara	2-6-0		6 (	)	3	1	Drew Allar	6-13-	0	40	1	11		0
Receiving	TAR	No.	Yards	YAC	TD	Long	Receiving	TAR	No.	Yards	YA	C	TD	Lor
Erick All	2	1	3	3	0	3	Nicholas Singleton	2	2	4	1	5	0	9
Leshon Williams	1	1	3	2	0	3	Liam Clifford	1	1	11	4		0	11
Seth Anderson	1	0	0	0	0	0	Dante Cephas	1	1	11	12	2	0	11
Nico Ragaini	1	0	0	0	0	0	Khalil Dinkins	1	1	9	0	)	1	9
Punting	No.	Yds	Avg	Long	In20	) ТВ	Punting	No.	Yds	Avg	Lon	g	In20	Т
Tory Taylor	3	170	56.7	62	2	0	Riley Thompson	3	109	36.3	37	,	0	
Punt Returns	No.		Yards	т	C	Long	Punt Returns	No.		Yards	٦	ГD	L	ong
Cooper DeJean	2		15	0		15	Kaden Saunders	2		-2		0		5
Brenden Deasfernandes	1		0	0		0								
Kick Returns	No.		Yards	TD	)	Long	Kick Returns	No.		Yards	٦	ΓD	L	ong
Tackles	UA-A	1	Total	Sa	cks	TFL	Tackles	UA-	4	Total	5	Sacks		TFL
Nick Jackson	4-2		6	0	.0	1.5	Curtis Jacobs	2-0		2		0.0		1.0
Jay Higgins	3-2		5	0	.0	0.0	Adisa Isaac	1-0		1		1.0		1.0
Joe Evans	3-2		5		.0	0.0	Johnny Dixon	1-0		1		0.0		0.0
			4	0	.0	0.0	Kobe King	1-0		1		0.0		0.0
Logan Lee	0-4		-	0	.0	0.0	Trobo Tring					0.0		



#### 3rd Quarter

		3rd Quarter	
		#18 D.Stevens kickoff 65 yards to the PSU00, Touchback.	
		starts at 15:00	
	PSU25	Shotgun #15 D.Allar pass complete short left to #84 T.Johnson for 4 yards to the PSU29 (#37 K.Fisher).	
2-6	PSU29	No Huddle-Shotgun #10 N.Singleton rush middle for 19 yards gain to the PSU48 (#34 J.Higgins; #30 Q.Schulte), 1ST	R12
		DOWN.	
	PSU48	No Huddle-Shotgun #10 N.Singleton rush middle for 3 yards gain to the IOWA49 (#37 K.Fisher).	
2-7		No Huddle-Shotgun #15 D.Allar pass incomplete short left to #3 D.Cephas.	DIO
3-7	10WA49	No Huddle-Shotgun #15 D.Allar pass complete short left to #1 K.Lambert-Smith for 8 yards to the IOWA41 (#29	P13
1 10		S.Castro), 1ST DOWN. No Huddle-Shotgun #10 N.Singleton rush middle for 1 yard gain to the IOWA40 (#85 L.Lee; #37 K.Fisher).	
2-9		No Huddle-Shotgun #15 D.Allar pass complete short left to #1 K.Lambert-Smith for 9 yards to the IOWA31 (#27 J.Harris),	P14
2-3	1011740	1ST DOWN.	1 14
1-10	IOWA31	No Huddle-Shotgun #10 N.Singleton rush middle for 3 yards gain to the IOWA28 (#49 E.Hurkett; #34 J.Higgins).	
2-7		No Huddle-Shotgun #13 K.Allen rush right for 0 yards to the IOWA28 (#49 E.Hurkett).	
3-7		No Huddle-Shotgun #13 K.Allen rush middle for 9 yards gain to the IOWA19 (#1 X.Nwankpa), 1ST DOWN.	R15
1-10		No Huddle-Shotgun #13 K.Allen rush middle for 2 yards gain to the IOWA17 (#94 Y.Black).	
2-8	IOWA17	No Huddle-Shotgun #15 D.Allar pass complete short right to #1 K.Lambert-Smith for 14 yards to the IOWA03 (#3	P16
		C.DeJean), out of bounds, 1ST DOWN.	
		No Huddle #15 D.Allar pass incomplete short right to #44 T.Warren QB hurried by #10 N.Jackson.	
2-G	IOWA03	#15 D.Allar rush middle for 1 yard gain to the IOWA02 (#94 Y.Black).	
3-G	IOWA02	#15 D.Allar pass complete short left to #44 T.Warren for 2 yards to the IOWA00 TOUCHDOWN, clock 08:20.	
	IOWA03	#91 A.Felkins kick attempt good (H: #95 R.Thompson, LS: #48 T.Duzansky).	
		lowa 0, Penn St. 17.	
		<i>15 plays, 75 yards, 06:40</i> #99 G.Nwosu kickoff 65 yards to the IOWA00, Touchback.	
lowa	drive sta	rts at 08:20	
		#4 L.Williams rush left for 0 yards to the IOWA25 (#21 K.Winston).	
		Shotgun #12 C.McNamara pass incomplete short middle QB hurried by #44 D.Robinson.	
		Shotgun #12 C.McNamara rush middle for 3 yards loss to the IOWA22 fumbled by #12 C.McNamara at IOWA20	
		recovered by IOWA #12 C.McNamara at IOWA22, End Of Play.	
4-13	IOWA22	#9 T.Taylor punt 49 yards to the PSU29 fair catch by #7 K.Saunders at PSU29.	
_	<b>.</b>	3 plays, -3 yards, 01:29	
		starts at 06:51	
	PSU29	Shotgun #13 K.Allen rush middle for 6 yards gain to the PSU35 (#34 J.Higgins).	<b>D</b> 47
	PSU35	No Huddle-Shotgun #15 D.Allar rush left for 5 yards gain to the PSU40, out of bounds at PSU40, 1ST DOWN.	R17
	PSU40 PSU45	No Huddle-Shotgun #13 K.Allen rush left for 5 yards gain to the PSU45 (#34 J.Higgins).	PX19
2-0	F3045	No Huddle-Shotgun #15 D.Allar pass complete short left to #84 T.Johnson for 11 yards to the IOWA44 (#34 J.Higgins; #1 X.Nwankpa), out of bounds, 1ST DOWN, PENALTY IOWA Face Mask (#3 C.DeJean) 15 yards from IOWA44 to IOWA29,	FAIS
		1ST DOWN.	
1-10	IOWA29	No Huddle-Shotgun #15 D.Allar pass complete short left to #13 K.Allen for 5 yards to the IOWA24. End Of Play.	
		No Huddle-Shotgun #13 K.Allen rush left for 3 yards gain to the IOWA21 (#94 Y.Black; #45 D.Craig).	
		No Huddle-Shotgun #13 K.Allen rush middle for 3 yards gain to the IOWA18 (#27 J.Harris; #49 E.Hurkett), 1ST DOWN.	R20
		No Huddle-Shotgun #13 K.Allen rush middle for 6 yards gain to the IOWA12 (#10 N.Jackson; #49 E.Hurkett).	
2-4	IOWA12	No Huddle-Shotgun #13 K.Allen rush middle for 4 yards gain to the IOWA08 (#10 N.Jackson; #45 D.Craig), 1ST DOWN.	R21
	IOWA08	No Huddle-Shotgun #13 K.Allen rush middle for 1 yard gain to the IOWA07 (#49 E.Hurkett).	
		No Huddle-Shotgun #15 D.Allar pass incomplete short left to #44 T.Warren.	
3-G	IOWA07	No Huddle-Shotgun #15 D.Allar pass complete short middle to #44 T.Warren for 7 yards to the IOWA00 TOUCHDOWN,	
	IOWA03	#91 A.Felkins kick attempt good (H: #95 R.Thompson, LS: #48 T.Duzansky).	
		lowa 0, Penn St. 24.	
		<i>12 plays, 71 yards, 05:50</i> #99 G.Nwosu kickoff 65 yards to the IOWA00, Touchback.	
lowa	drive sta	rts at 01:01	
		#12 C.McNamara sacked for loss of 6 yards to the IOWA19 (#44 D.Robinson), fumble by #12 C.McNamara recovered by	
		PSL #20 A lease at IOWA10 End Of Play	

PSU #20 A.Isaac at IOWA19, End Of Play.

1 plays, -6 yards, 00:05

Penn St. drive starts at 00:56

1-10 IOWA19 Shotgun #15 D.Allar pass complete short right to #84 T.Johnson for 3 yards to the IOWA16 (#34 J.Higgins).

2-7 IOWA16 No Huddle-Shotgun #10 N.Singleton rush middle for 2 yards gain to the IOWA14 (#34 J.Higgins; #10 N.Jackson).

		Time		1st D	owns		Conve	ersions			
Summary	Score	Poss	R	Р	Х	Т	3rd	4td	Rushing	Passing	Penalties
lowa	0	01:34	0	0	0	0	0-1	0-0	39	0-1-0-0	1-15
Penn St.	14	13:26	5	4	1	10	5-5	0-0	17-73	9-12-0-63	0-0





THIRD QUARTER								IOW	Α				PSL	J	
Score								0					14		
FIRST DOWNS								0					10		
RUSHES-YARDS (NE	ET)							39	Э				17-7	3	
PASSING YDS (NET	)							0	63						
Passes Cmp-Att-Int								0-1-	0				9-12-	0	
TOTAL OFFENSE PI	LAYS-YAR	rds						4\$	Э				29-13	6	
Fumble Returns-Yards	s							0-0	)				0-0		
Punt Returns-Yards								0-0	)				0-0		
Kickoff Returns-Yards	3							0-0	)				0-0		
Interception Returns-	Yards							0-0	)				0-0		
Punts (Number-Avg)								1-49	.0				0-0.0	)	
Fumbles-Lost								2-1					0-0		
Penalties-Yards								1-1	5				0-0		
Possession Time								01:3	34				13:2	6	
Third-Down Conversion	ons							0 of	1				5 of	5	
Fourth-Down Convers	ions							0 of	0				0 of	0	
Red-Zone Scores-Cha	ances							0-0	)				3-3		
		IOW	Α							PENN	N ST.				
Rushing	No.	Gain	Loss	Net	TD	Lg	Avg	Rushing	No.	Gain	Loss	Net	TD	Lg	Av
Leshon Williams	1	0	0	0	0	0	0.0	Kaytron Allen	10	39	0	39	0	9	3.9
Cade McNamara	2	0	9	-9	0	0	-4.5	Nicholas Singleton	5	28	0	28	0	19	5.6
								Drew Allar	2	6	0	6	0	5	3.0
Passing	C-A-I	Y	ds <sup>-</sup>	ΓD	Lon	g	Sack	Passing	C-A-	I	Yds	TD	Lon	g	Sack
Cade McNamara	0-1-0		0	0	0		1	Drew Allar	9-12-	0	63	2	14		0
Receiving	TAR	No.	Yards	S YA	AC	TD	Long	Receiving	TAR	No	. Yards	s Y	AC	TD	Long
								KeAndre Lambert-Smith	3	3	31	1	9	0	14
								Theo Johnson	3	3	18	1	8	0	11
								Tyler Warren	4	2	9		0	2	7
								Kaytron Allen	1	1	5	:	2	0	5
Punting	No.	Yds	Avg	Lor	ng	In20	тв	Punting	No.	Yds	Avg	Lor	ng	In20	TE
Tory Taylor	1	49	49.0	49	)	0	0								
Punt Returns	No.		Yards		TD	L	.ong	Punt Returns	No.		Yards	-	TD	L	ong
Kick Returns	No.		Yards		TD	L	.ong	Kick Returns	No.		Yards	-	TD	L	ong
Tackles	UA-A	1	Total	;	Sacks	;	TFL	Tackles	UA-	A	Total	;	Sacks		TFL
Jay Higgins	3-4		7		0.0		0.0	Demeioun Robinson	1-0		1		1.0		1.0
Ethan Hurkett	2-3		5		0.0		0.0	Kevin Winston	1-0		1		0.0		0.0
Kyler Fisher	2-1		3		0.0		0.0								
Nick Jackson	0-3		3		0.0		0.0								
Qtr Time Scoring	DI														V-H

 Qtr
 Time
 Scoring Play
 V-H

 3rd
 08:20
 PSU - #44 T.Warren 2 yd pass from #15 D.Allar (#91 A.Felkins kick), 15-75, 06:40
 0-7

 3rd
 01:01
 PSU - #44 T.Warren 7 yd pass from #15 D.Allar (#91 A.Felkins kick), 12-71, 05:50
 0-14





		4th Quarter	
3-5	IOWA14	No Huddle-Shotgun #10 N.Singleton rush middle for 4 yards gain to the IOWA10 (#10 N.Jackson).	
4-1		No Huddle #15 D.Allar rush middle for 2 yards gain to the IOWA08 (#94 Y.Black), 1ST DOWN.	R22
1-G		No Huddle-Shotgun #10 N.Singleton rush middle for 2 yards loss to the IOWA10 (#85 L.Lee).	
2-G		No Huddle-Shotgun #15 D.Allar rush middle for 4 yards gain to the IOWA06 (#34 J.Higgins).	
3-G		No Huddle-Shotgun #15 D.Allar pass incomplete short left to #1 K.Lambert-Smith.	
4-G	IOWA06	#91 A.Felkins field goal attempt from 23 yards NO GOOD blocked by #85 L.Lee (H: #95 R.Thompson, LS: #48	X23
		T.Duzansky), clock 00:00 PENALTY IOWA Leaping 3 yards from IOWA06 to IOWA03, 1ST DOWN. NO PLAY.	
1-G	IOWA03	No Huddle-Shotgun #15 D.Allar pass complete short left to #1 K.Lambert-Smith for 3 yards to the IOWA00 TOUCHDOWN,	
		clock 12:19.	
	IOWA03	#91 A.Felkins kick attempt good (H: #95 R.Thompson, LS: #48 T.Duzansky). Iowa 0. Penn St. 31.	
		8 plays, 19 yards, 03:37	
		#99 G.Nwosu kickoff 65 yards to the IOWA00, Touchback.	
lowa	drive sta	rts at 12:19	
		#28 K.Moulton rush middle for 0 yards to the IOWA25 (#52 J.van den Berg; #44 D.Robinson).	
		#28 K.Moulton rush middle for 7 yards gain to the IOWA23 (#99 C.Izzard).	
3-3		Shotgun #10 D.Hill pass incomplete short middle to #83 E.All broken up by #0 D.DeLuca QB hurried by #52 J.van den	
00	IOWAGE	Berg.	
4-3	IOWA32	#9 T.Taylor punt 56 yards to the PSU12.	
40	10 WINDL	3 plays, 7 yards, 01:26	
Penn	St. drive	starts at 10:53	
	PSU12	Shotgun #9 B.Pribula rush right for 18 yards gain to the PSU30 (#3 C.DeJean), out of bounds, 1ST DOWN.	R24
	PSU30	No Huddle-Shotgun #23 T.Potts rush right for 12 yards gain to the PSU42 (#10 N.Jackson), 1ST DOWN.	R25
	PSU42	No Huddle-Shotgun #9 B.Pribula rush middle for 5 yards gain to the PSU47 (#30 Q.Schulte).	0
2-5		No Huddle-Shotgun #23 T.Potts rush middle for 2 yards gain to the PSU49 (#13 J.Evans).	
3-3		No Huddle-Shotgun #9 B.Pribula rush right for 11 yards gain to the IOWA40 (#13 J.Evans), 1ST DOWN.	R26
		PENALTY IOWA Offside (#95 A.Graves) 5 yards from IOWA40 to IOWA35. NO PLAY.	
1-5		No Huddle-Shotgun #9 B.Pribula pass complete short right to #23 T.Potts for 16 yards to the IOWA19 (#10 N.Jackson),	P27
		1ST DOWN.	
1-10	IOWA19	No Huddle-Shotgun #23 T.Potts rush middle for 9 yards gain to the IOWA10 (#30 Q.Schulte; #49 E.Hurkett) PENALTY	
		PSU Personal Foul (#68 A.Donkoh) 15 yards from IOWA19 to IOWA34. NO PLAY.	
		No Huddle-Shotgun #9 B.Pribula pass incomplete short right.	
2-25	IOWA34	No Huddle-Shotgun #9 B.Pribula rush middle for 8 yards gain to the IOWA26 (#95 A.Graves).	
3-17	IOWA26	No Huddle-Shotgun #9 B.Pribula pass incomplete short right to #5 O.Evans.	
4-17	IOWA26	#91 A.Felkins field goal attempt from 43 yards NO GOOD (H: #95 R.Thompson, LS: #48 T.Duzansky), clock 06:11.	
		10 plays, 62 yards, 04:42	
		rts at 06:11	
1-10	IOWA26	#28 K.Moulton rush middle for 4 yards loss to the IOWA22 (#43 T.Elsdon) PENALTY PSU Offside 5 yards from IOWA26 to	
		IOWA31. NO PLAY.	
1-5		#28 K.Moulton rush middle for 5 yards gain to the IOWA36 (#6 Z.Wheatley), 1ST DOWN.	R3
		Shotgun #10 D.Hill pass complete short right to #0 D.Vines for 14 yards to the IOWA50 (#6 Z.Wheatley), 1ST DOWN.	P4
		#28 K.Moulton rush middle for 4 yards gain to the PSU46 (#0 D.DeLuca).	
2-6	PSU46	#28 K.Moulton rush right for 1 yard loss to the PSU47 fumbled by #28 K.Moulton at IOWA50 forced by #0 D.DeLuca	
~ <del>-</del>	DOLLAT	recovered by IOWA #83 E.All at PSU47, End Of Play.	
3-7	PSU47	Shotgun #10 D.Hill sacked for loss of 7 yards to the IOWA46 (#15 A.Vanover), fumble by #10 D.Hill recovered by PSU #36	
		Z.Fisher at IOWA46, End Of Play.	
Donn	Ct drivo	5 plays, 20 yards, 02:46	
		starts at 03:25 Shotaun #0 R Bribula ruch left for 2 yorda gain to the IOWA42 (#16   Hoinz)	
		Shotgun #9 B.Pribula rush left for 3 yards gain to the IOWA43 (#16 J.Heinz).	
2-7 3-3		No Huddle-Shotgun #9 B.Pribula rush middle for 4 yards gain to the IOWA39 (#35 T.Pollock; #48 M.Llewellyn).	R28
		No Huddle-Shotgun #9 B.Pribula rush left for 3 yards gain to the IOWA36 (#12 J.Rexroth; #95 A.Graves), 1ST DOWN. No Huddle-Shotgun #9 B.Pribula rush middle for 3 yards gain to the IOWA33 (#48 M.Llewellyn).	r120
		No Huddle-Shotgun #23 T.Potts rush right for 3 yards gain to the IOWA33 (#48 M.Liewellyn).	
2-1	IOWA33	5 plays 16 vards 03:25	

5 plays, 16 yards, 03:25

		Time	1st Downs				Conve	ersions			
Summary	Score	Poss	R	Р	Х	Т	3rd	4td	Rushing	Passing	Penalties
lowa	0	04:12	1	1	0	2	0-2	0-0	6-8	1-2-0-14	2-8
Penn St.	7	10:48	5	1	1	7	2-5	1-1	15-80	2-5-0-19	2-20





0-7

FOURTH QUARTER								IOW	Ά				PSU				
Score								0					7				
FIRST DOWNS								2					7				
RUSHES-YARDS (NI	ET)							6-8	;				15-80	)			
PASSING YDS (NET	)							14	14					19			
Passes Cmp-Att-Int								1-2-	0				2-5-0	)			
TOTAL OFFENSE P	LAYS-YAF	RDS						8-22	2				20-99	)			
Fumble Returns-Yard	s							0-0	)				0-0				
Punt Returns-Yards								0-0	)				0-0				
Kickoff Returns-Yard	S							0-0	)				0-0				
Interception Returns-	Yards							0-0	)				0-0				
Punts (Number-Avg)								1-56	.0				0-0.0	)			
Fumbles-Lost								2-1					0-0				
Penalties-Yards								2-8	;				2-20				
Possession Time								04:1	2				10:48	3			
Third-Down Conversion	ons							0 of	2				2 of 5	5			
Fourth-Down Convers	sions							0 of	0				1 of 1	l			
Red-Zone Scores-Cha	ances							0-0	)				0-1				
		IOW	Ά						F	PENN	ST.						
Rushing	No.	Gain	Loss	Net	TD	Lg	Avg	Rushing	No.	Gain	Loss	Net	TD	Lg	Avg		
Kamari Moulton	5	16	1	15	0	7	3.0	Beau Pribula	8	55	0	55	0	18	6.9		
Erick All	0	0	0	0	0	0	0.0	Trey Potts	3	17	0	17	0	12	5.7		
Deacon Hill	1	0	7	-7	0	0	-7.0	Drew Allar	2	6	0	6	0	4	3.0		
								Nicholas Singleton	2	4	2	2	0	4	1.0		
Passing	C-A-I	Y	ds T	ГD	Long	J	Sack	Passing	C-A-I	Yc	ls T	D	Long	I	Sack		
Deacon Hill	1-2-0	1	4	0	14		1	Beau Pribula	1-3-0	10	6 (	)	16		0		
								Drew Allar	1-2-0	3	3 -	1	3		0		
Receiving	TAR	No.	Yards	Y/	AC	TD	Long	Receiving	TAR	No.	Yards	i Y	AC	TD	Long		
Diante Vines	1	1	14			0	14	Trey Potts	1	1	16		18	0	16		
Erick All	1	0	0	(	)	0	0	KeAndre Lambert-Smith	2	1	3		0	1	3		
								Omari Evans	1	0	0		0	0	0		
Punting	No.	Yds	Avg	Loi	ng	In20	тв	Punting	No.	Yds	Avg	Lo	ng	In20	тв		
Tory Taylor	1	56	56.0	56	6	1	0										
Punt Returns	No.		Yards		TD	L	ong	Punt Returns	No.	,	Yards		TD	L	.ong		
Kick Returns	No.		Yards		TD	L	ong	Kick Returns	No.		Yards		TD	L	.ong		
Tackles	UA-A	۱	Total		Sacks		TFL	Tackles	UA-A	1	Total		Sacks		TFL		
Nick Jackson	3-0		3		0.0		0.0	Dominic DeLuca	2-0		2		0.0		1.0		
Aaron Graves	1-1		2		0.0		0.0	Zakee Wheatley	2-0		2		0.0		0.0		
Jamison Heinz	2-0		2		0.0		0.0	Amin Vanover	1-0		1		1.0		1.0		
Joe Evans	2-0		2		0.0		0.0	Coziah Izzard	1-0		1		0.0		0.0		
Qtr Time Scoring	Play														V-H		

4th 12:19 PSU - #1 K.Lambert-Smith 3 yd pass from #15 D.Allar (#91 A.Felkins kick), 8-19, 03:37





# Team Statistics

	IOWA	OPF
Scoring	85	37
Points per game	28.3	12.3
Points Off Turnovers	17	0
First Downs	46	46
Rushing	21	17
Passing	18	27
Penalty	7	2
Rushing Yardage	454	320
Yards gained rushing	547	364
Yards lost rushing	93	44
Rushing attempts	108	91
Average per rush	4.2	3.5
Average per game	151.3	106.7
TDs Rushing	5	0
Passing Yardage	452	538
Comp-Att-Int	41-77-3	62-110-2
Average per pass	5.9	4.9
Average per catch	11.0	8.7
Average per game	150.7	179.3
TDs Passing	4	3
Total offense	906	858
Total plays	185	201
Average per play	4.9	4.3
Average per game	302.0	286.0
Kick returns: #-Yards	6-180	0-0
Punt returns: #-Yards	10-85	5-18
Int returns: #-Yards	2-30	3-0
Kick return average	30.0	0.0
Punt return average	8.5	3.6
Int return average	15.0	0.0
Fumbles-Lost	3-0	2-1
Penalties-Yards	8-55	20-179
Average per game	18.3	59.7
Punts-Yards	17-774	19-836
Average per punt	45.5	44.0
Net punt average	41.1	35.3
Kickoffs-Yards	17-1105	11-669
Average per kick	65.0	60.8
Net kick average	40.0	34.7
Time of possession / game	30:52	29:08
3rd-down conversion	15/43	17/51
3rd-down pct	35%	33%
4rd-down conversion	2/3	2/6





### 2023-24 Iowa Football Overall Team Statistics All games

	IOWA	OPP
4rd-down pct	67%	33%
Sacks by-Yards	3-15	6-54
Misc Yards	0	0
Touchdowns scored	10	3
Field goals - attempts	4-5	5-6
On-Side kicks	0-0	0-1
Red-zone scores	(11-12) 92%	(4-6) 67%
Red-zone touchdowns	(7-12) 58%	(2-6) 33%
PAT-attempts	(9-9) 100%	(2-2) 100%
2-point conversion-attempts	(1-1) 100%	(1-1) 100%
Attendance	138500	61500
Games / Avg per game	2/69250	1/61500
Neutral site games	-	0/0

### **Score by Periods**

Team	1st	2nd	3rd	4th	ОТ	тот
lowa	17	31	20	17	0	85
Opponents	7	9	3	18	0	37





### 2023-24 Iowa Football Individual Statistics All games

### Page 1/3 as of Sep 18, 2023

### Rushing

Player	gp	att	gain	loss	net	avg	td	lg	avg/g
Leshon Williams	3	19	164	0	164	8.6	0	53	54.7
Jaziun Patterson	3	21	116	12	104	5.0	1	59	34.7
Kaleb Johnson	2	34	106	15	91	2.7	1	21	45.5
Kamari Moulton	1	8	50	0	50	6.3	2	18	50.0
Terrell Washington Jr.	1	6	31	0	31	5.2	0	9	31.0
Seth Anderson	3	1	30	0	30	30.0	0	30	10.0
Kaden Wetjen	3	3	27	5	22	7.3	0	14	7.3
Kaleb Brown	3	2	9	1	8	4.0	0	9	2.7
Max White	3	3	5	2	3	1.0	1	3	1.0
Cade McNamara	3	8	9	54	-45	-5.6	0	8	-15.0
Team	3	3	0	4	-4	-1.3	0	0	-1.3
Total	3	108	547	93	454	4.2	5	59	151.3
Opponents	3	91	364	44	320	3.5	0	29	106.7

### **Punt Returns**

Player	no.	yds	avg	td	lg
Cooper DeJean	9	85	9.4	0	28
Deshaun Lee	1	0	0.0	0	0
Total	10	85	8.5	0	28
Opponents	5	18	3.6	0	12

#### Interceptions

Player	no.	yds	avg	td	lg
Sebastian Castro	1	30	30.0	1	30
Xavier Nwankpa	1	0	0.0	0	0
Total	2	30	15.0	1	30
Opponents	3	0	0.0	0	0

### **Kick Returns**

Player	no.	yds	avg	td	lg
Kaden Wetjen	4	103	25.8	0	35
Kaleb Johnson	2	77	38.5	0	54
Total	6	180	30.0	0	54
Opponents	0	0	0.0	0	0

### Passing

Player	gp	effic	comp-att-int	pct	yds	td	lg	avg/g
Cade McNamara	3	113.0	38-71-3	53.5	417	4	36	139.0
Deacon Hill	2	99.0	3-6-0	50.0	35	0	21	17.5
Total	3	111.9	41-77-3	53.2	452	4	36	150.7
Opponents	3	102.8	62-110-2	56.4	538	3	64	179.3

## Receiving

Receiving							
Player	gp	no.	yds	avg	td	lg	avg/g
Luke Lachey	3	10	131	13.1	0	35	43.7
Erick All	3	7	81	11.6	1	34	27.0
Nico Ragaini	3	5	48	9.6	0	29	16.0
Leshon Williams	3	5	41	8.2	1	25	13.7
Seth Anderson	3	4	68	17.0	1	36	22.7
Diante Vines	3	3	14	4.7	1	7	4.7
Steven Stilianos	3	2	29	14.5	0	21	9.7
Addison Ostrenga	3	2	19	9.5	0	10	6.3
Jaziun Patterson	3	2	19	9.5	0	18	6.3
Hayden Large	3	1	2	2.0	0	2	0.7
Total	3	41	452	11.0	4	36	150.7
Opponents	3	62	538	8.7	3	64	179.3

### **Fumble Returns**

Player	no.	yds	avg	td	lg
Jeremiah Pittman	1	0	0.0	0	0
Total	1	0	0.0	0	0
Opponents	0	0	0.0	0	0





### 2023-24 Iowa Football **Individual Statistics** All games

Scoring											Total Offense								
					PA	T					Player		g	plays	rush	pass	total	avg	/g
Player		td	fg	kick	rush	rcv	pass	dxp	saf	pts	Cade McNama	ra	3	79	-45	417	372	124	.0
Drew Stevens		-	4-5	9-9	-	-	-	-	-	21	Leshon Willian	ns	3	19	164	0	164	54.7	1
Kamari Moulto	n	2	-	-	-	-	-	-	-	12	Jaziun Patterso	on	3	21	104	0	104	34.7	1
Erick All		1	-	-	-	1	-	-	-	8	Kaleb Johnson		2	34	91	0	91	45.5	;
Sebastian Cast	tro	1	-	-	-	-	-	-	-	6	Kamari Moulto	n	1	8	50	0	50	50.0	)
Leshon William	าร	1	-	-	-	-	-	-	-	6	Deacon Hill		2	6	0	35	35	17.5	5
Diante Vines		1	-	-	-	-	-	-	-	6	Terrell Washin	gton	Jr.   1	6	31	0	31	31.0	)
Seth Anderson		1	-	-	-	-	-	-	-	6	Seth Anderson	า	3	1	30	0	30	10.0	)
Max White		1	-	-	-	-	-	-	-	6	Kaden Wetjen		3	3	22	0	22	7.3	
Kaleb Johnson		1	-	-	-	-	-	-	-	6	Kaleb Brown		3	2	8	0	8	2.7	
Jaziun Patterso	n	1	-	-	-	-	-	-	-	6	Max White		3	3	3	0	3	1.0	
Total		10	4-5	9-9	0	1	1	0	1	85	Team		3	0	-4	0	-4	-1.3	
Opponents		3	5-6	2-2	0	1	1	0	0	37	Total		3	185	454	452	906	302	.0
								,			Opponents		3	201	320	538	858	286	.0
Field Goals									1	;									
Player	fg	pct.	01-1	9 20-			10-49	50-99		j blk	Punting						::		
Drew Stevens	4-5	80.0	0-0	2-2	2 2	-2	0-1	0-0	34	0	Player		yds	avg		tb fc	i20 5		
Opponents	5-6	83.3	0-0	1-	1 1	-2	3-3	0-0	46	1	Tory Taylor		737	46.1	55	14	56	5 (	0
											Team	1	37	37.0	0	0 0	0 0	) 1	1
FG Sequence											Total	17	774	45.5	55	14	56	5 1	1

FG Sequence		
Team Name	lowa	Opponents
lowa St.	(28),(34)	36,(42),(46)
Western Mich.	41,(31)	(27)
Utah St.	(),(20)	(32),(45)

no.	yds	avg	lg	tb	fc	i20	50+	blk
16	737	46.1	55	1	4	5	6	0
1	37	37.0	0	0	0	0	0	1
17	774	45.5	55	1	4	5	6	1
19	836	44.0	63	4	3	3	5	1
	16 1 <b>17</b>	16         737           1         37           17         774	16         737         46.1           1         37         37.0           17         774         45.5	16         737         46.1         55           1         37         37.0         0           17         774         45.5         55	16         737         46.1         55         1           1         37         37.0         0         0           17         774         45.5         55         1	16         737         46.1         55         1         4           1         37         37.0         0         0         0           17         774         45.5         55         1         4	16         737         46.1         55         1         4         5           1         37         37.0         0         0         0         0           17         774         45.5         55         1         4         5	16         737         46.1         55         1         4         5         6           1         37         37.0         0         0         0         0         0           17         774         45.5         55         1         4         5         6

Numbers in (parentheses) indicate field goal was made

### Kickoffs

1	-								
	Player	no.	yds	avg	tb	ob	retn	net	ydin
	Drew Stevens	17	1105	65.0	17	0			
	Total	17	1105	65.0	17	0	0	40	25
	Opponents	11	669	60.8	4	0	6	34.7	30





### All Purpose

Player	g	rush	rcv	pr	kr	ir	total	avg/g
Leshon Williams	3	164	41	0	0	0	205	68.3
Kaleb Johnson	2	91	0	0	77	0	168	84.0
Luke Lachey	3	0	131	0	0	0	131	43.7
Kaden Wetjen	3	22	0	0	103	0	125	41.7
Jaziun Patterson	3	104	19	0	0	0	123	41.0
Seth Anderson	3	30	68	0	0	0	98	32.7
Cooper DeJean	3	0	0	85	0	0	85	28.3
Erick All	3	0	81	0	0	0	81	27.0
Kamari Moulton	1	50	0	0	0	0	50	50.0
Nico Ragaini	3	0	48	0	0	0	48	16.0
Terrell Washington Jr.	1	31	0	0	0	0	31	31.0
Sebastian Castro	3	0	0	0	0	30	30	10.0
Steven Stilianos	3	0	29	0	0	0	29	9.7
Addison Ostrenga	3	0	19	0	0	0	19	6.3
Diante Vines	3	0	14	0	0	0	14	4.7
Kaleb Brown	3	8	0	0	0	0	8	2.7
Max White	3	3	0	0	0	0	3	1.0
Hayden Large	3	0	2	0	0	0	2	0.7
Cade McNamara	3	-45	0	0	0	0	-45	-15.0
Team	3	-4	0	0	0	0	-4	-1.3
Total	3	454	452	85	180	30	1201	400.3
Opponents	3	320	538	18	0	0	876	292.0





### 2023-24 Iowa Football Overall Defense Statistics All games

### **Team Defense**

				Та	ckles		Sacks	Pass	defen	se	Fumbl	es	blk	d
##	Player	gp	ua	а	tot	tfl/yds	no-yds	int-yds	brup	qbh	fr-yds	ff	kick	saf
34	Jay Higgins	3	18	14	32				3	1		1		
10	Nick Jackson	3	8	15	23	1-0	1-0		1	1		1		
3	Cooper DeJean	3	11	8	19	0.5-2			1			•		
30	Quinn Schulte	3	11	6	17	1-1			1					
8	Deshaun Lee	3	8	7	15				2					
94	Yahya Black	З	4	8	12				•	•				
95	Aaron Graves	3	5	6	11	1-11			•	•				
29	Sebastian Castro	3	7	3	10	3-5		1-30	1					
85	Logan Lee	3	3	7	10								1	
49	Ethan Hurkett	3	5	5	10	3-5			•	1				
13	Joe Evans	3	3	6	9	2-10	1-5		1	4				
37	Kyler Fisher	3	4	2	6	0.5-2								
45	Deontae Craig	3	3	3	6	1-10	1-10		1	2				
1	Xavier Nwankpa	3	1	3	4			1-0	1					
4	Koen Entringer	3	4	•	4									
2	TJ Hall	3	2	1	3					•		•		
55	Jeremiah Pittman	3	2	1	3			•		•	1-0			
48	Max Llewellyn	3	2		2				1	1		•		
43	Karson Sharar	3		1	1	0.5-1	•	•			•	•	•	
27	Jermari Harris	1	1		1					•				
54	Anterio Thompson	1	1	•	1				•	•			1	
17	Brenden Deasfernandes	3		1	1	0.5-0		•			•			
90	Brian Allen	2		1	1					1				
41	Jaden Harrell	3	1		1					•			•	
	Totals	3	104	98	202	14-47	3-15	2-30	13	11	1-0	2	2	1
	Opponents	3	112	70	182	20-89	6-54	3-0	12	6	0-0	2	1	0





### Iowa Inside Opponent Red-Zone

			Times	Rush	Pass	FGs	Failed to score inside RZ									
Date	Opponent		Score	In RZ	Scored	Pts	TDs	TDs	TDs	Made	FGA	Down	Int	Fumb	Half	Game
09/02/2023	Utah St.	W	24-14	4	3	17	2	1	1	1	1	0	0	0	0	1
09/09/2023	at Iowa St.	W	20-13	3	3	13	1	1	0	2	2	0	0	0	0	0
09/16/2023	Western Mich.	W	41-10	5	5	32	4	3	1	1	1	0	0	0	0	0
	Totals 11 of 1	2 (9	1.7%)	12	11	62	7	5	2	4	4	0	0	0	0	1

### **Opponents Inside Iowa Red-Zone**

				Times Times Total			Rush Pass FGs			Failed to score inside RZ						
Date	Opponent		Score	In RZ	Scored	Pts	TDs	TDs	TDs	Made	FGA	Down	Int	Fumb	Half	Game
09/02/2023	Utah St.	W	24-14	3	2	11	1	0	1	1	1	1	0	0	0	0
09/09/2023	lowa St.	W	20-13	2	1	7	1	0	1	0	1	0	0	0	0	0
09/16/2023	Western Mich.	W	41-10	1	1	3	0	0	0	1	1	0	0	0	0	0
	Totals 4 of 6	(66	.7%)	6	4	21	2	0	2	2	3	1	0	0	0	0





### **Team Defense**

				Т	ackles	5	Sacks	Pass (	defense		Fumble	es	blkd		
##	Player	gp	ua	ia a tot t		tfl/yds	no-yds	int-yds	brup	qbh	fr-yds	ff	kick	saf	
	Totals	0	0	0	0	0-0	0-0	0-0	0	0	0-0	0	0	0	
	Opponents	0	0	0	0	0-0	0-0	0-0	0	0	0-0	0	0	0	



# Iowa Football — Offense Trends + Notes

# Trends:

The Hawkeyes are now 64-8 when rushing for 100 yards or more in a game over the past 8 seasons - and 10-23 when failing to do that (20 net rush yards vs. Penn State). The Hawkeyes are also 47-5 when scoring 20 or more points in a game since the start of the 2017 Season - and just 7-19 when scoring less than 20 points (0 points vs. Penn State).

## **Points:**

The 2023 "Drive to 25" came up short for the 3rd time this season in Game 4 — season total remains 85 points and average dropped to 21.25 points per game (Iowa 0 - Penn State 31).

The Hawkeyes Points Differential decreased by 31 to +264 over the last 37 games.

Notes:

In the 4th game of the 2023 Season, Iowa's Offense scored 0 TDs (0 pass + 0 rush) — season total remains 9 Offensive TDs and the average has dropped to 2.25 Offensive TDs per game.

In the 13 games of the 2022-23 Season, Iowa's Offense scored 19 TDs, averaging 1.46 Offensive Touchdowns per game (1 Offensive TD vs. Kentucky). In the last 8 games of the 2021-22 Season Iowa's Offense scored 11 TDs, averaging 1.38 Offensive TDs per game. That is an average of 1.43 Offensive TDs per game over the last 21 games.



HawkeyesMic.com 09/23/23