



IOWA VS. NORTHWESTERN

SATURDAY, OCTOBER 29 KINNICK STADIUM – IOWA CITY, IOWA 2:35 P.M. – ESPN2







IOWA VS. NORTHWESTERN





When: Saturday, October 29

Time: 2:35 p.m. (CT)

TV: ESPN2

>

Radio: Hawkeye Radio Network

Site: Duke Slater Field at Kinnick Stadium

Series: Iowa leads series: 52-28-3

At Iowa City: 26-12

Current Streak: Iowa - 1

Largest Iowa win: 78-6, 1913

Highest scoring game: UI, 68-34 in 1968

Lowest scoring game: Tie, 0-0, 1935



ROSTER

GAME NOTES



ROSTER

GAME NOTES





Live games, 24/7 talk and analysis, and more — all on **SirlusXM Big Ten Radio** Listen in your car or on the SXM App.



LEARN MORE



IT'S ON

DON'T MISS ALL THE DRAMA, THRILLS AND EXCITEMENT — FROM GAME-WINNING SCORES TO EXPERT ANALYSIS.

Get the inside scoop on your favorite college football players and teams in the Big Ten Conference with live play-by-play coverage, 24/7 talk and analysis — all on **SiriusXM Big Ten Radio**. You can listen in your car or on your devices with the SXM App so you always stay connected.

LEARN MORE


(((SiriusXM°))






FACEBOOK

HAWKEYEFOOTBALL



TWITTER

@HAWKEYEFOOTBALL



INSTAGRAM

HAWKEYEFOOTBALL



YOUTUBE

@IOWAHAWKEYESOFFICIAL

GET DEALS. HyVeedeal\$.com

IOWA'S **SCHEDULE & RESULTS**

3-4



1-3

| | Just. | UULE & KEJULIJ | - Big Ten - | < |
|--------|--|---|------------------------|----------------|
| - vs | JACKRABBITS NOUTH BAROTA STATE UNIVERSITY | SOUTH DAKOTA STATE SEPT. 3 | 11 A.M. — (FS1) | W 7-3 |
| - vs | STATE | IOWA STATE SEPT. 10 (IOWA CORN CY-HAWK SERIES) | 3:05 P.M. (BTN) | L 7-10 |
| - vs | NEVADA | NEVADA SEPT. 17 (FAMILY WEEKEND) | 6:30 P.M. (BTN) | W 27-0 |
| -at- | R. | RUTGERS — SEPT. 24 | 6 P.M. (FS1) | W 27-10 |
| - vs | M. | #4/4 MICHIGAN OCT. 1 | 11:05 A.M. (FOX) | 14-27 |
| - at - | | ILLINDIS — OCT. 8 | 6:30 P.M. (BTN) | L 6-9 |
| -at- | OHIOSTATE | #2/2 OHIO STATE OCT. 22 | 11 A.M. (FOX) | 10-54 |
| - vs | | NORTHWESTERN OCT. 29 (HOMECOMING) | 2:35 P.M. (ESPN2) | |
| -at- | 57 | PURDUE Nov. 5 | TBA | |
| - vs | | WISCONSIN NOV. 12 | TBA | |
| - at - | | MINNESOTA NOV. 19 | TBA | |
| - vs | | NEBRASKA NOV. 25 (HEROES GAME/SENIOR DAY) | 3 P.M. (BTN) | |

GAME TIMES ARE CENTRAL & SUBJECT TO CHANGE RANKINGS ARE AP/USA TODAY SPORTS AFCA COACHES POLLS



SCAN CODE.



GET DEALS.

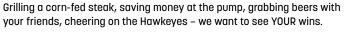


| NORTHWESTERN'S 1-6 | | | | |
|--------------------|--------------------------------|--------------------------|-------|--|
| SCHE | DULE & RESULTS | 1-3 - B1G - | < | |
| - 32 - | NEBRASKA AUG. 27 | 11:30 A.M. (FOX) | 31-28 | |
| - x2 | DUKE SEPT. 10 | 11 A.M. (FS1) | 23-31 | |
| - 32 | SOUTHERN ILLINOIS SEPT. 17 | 11 A.M. — (BTN) | 24-31 | |
| - 203 | MIAMI OHIO SEPT. 24 | 6:30 P.M. (BTN) | 14-17 | |
| - at - | #11/12 PENN STATE OCT. 1 | 2:30 P.M. (ESPN) | 7-17 | |
| - 23 | WISCONSIN OCT. 8 (HOMECOMING) | 2:30 P.M. (BTN) | 7-42 | |
| -at- | MARYLAND OCT. 22 | 2:30 P.M. (BTN) | 24-31 | |
| - m | IDWA OCT. 29 | 2:35 P.M. (ESPN2) | | |
| - xx - | OHIO STATE NOV. 5 | 11 A.M. (ABC) | | |
| - at- | MINNESOTA NOV. 12 | TBA | | |
| - at - | PURDUE NOV. 19 | TBA | | |
| - vs | ILLINDIS NOV. 26 | TBA | | |

GAME TIMES ARE CENTRAL & SUBJECT TO CHANGE RANKINGS ARE AP/USA TODAY SPORTS AFCA COACHES POLLS









EXPERTLY DESIGNED COMPANY MERCH



GET STARTED → AUTHENTIC-BRAND.COM/PROJECT

AUTHENTIC BRAND BY TCB COMPANIES

TEAM STATISTICAL COMPARISON





Opp.

28.1

408.4

2859

26

1313

187.6

1546

220.9

14

119-200-5

12



IOWA HAWKEYES



OFFENSE

Total Yards

RUSHING

Total Yards

Avg. Per Game

Touchdowns

PASSING

Total Yards

Comp-Att-Int

Avg. Per Game

Touchdowns

RETURNS

Touchdowns

Points Per Game

Yards Per Game

NORTHWESTERN **WILDCATS**

18.6

389.1

2724

889

127.0

1835

262.1

8

171-287-8

9

17

Northwestern

| | lowa | Орр. |
|-------------------|----------|-----------|
| OFFENSE | | |
| Points Per Game | 14.0 | 16.1 |
| Yards Per Game | 227.3 | 278.3 |
| Total Yards | 1591 | 1948 |
| Touchdowns | 10 | 11 |
| _ | | |
| RUSHING | | |
| Total Yards | 570 | 730 |
| Avg. Per Game | 81.4 | 104.3 |
| Touchdowns | 5 | 3 |
| _ | | |
| PASSING | | |
| Total Yards | 1021 | 1218 |
| Comp-Att-Int | 98-186-6 | 137-228-7 |
| Avg. Per Game | 145.9 | 174.0 |
| Touchdowns | 2 | 7 |
| _ | | |
| RETURNS | | |
| Kickoff: Avg. | 22.4 | 16.0 |
| Punt: Avg. | 6.7 | 3.5 |
| _ | | |
| KICKING | | |
| Punts-Yards | 47-2137 | 44-1826 |
| Net Punt Avg. | 41.0 | 38.4 |
| FG: Good-Attempts | 8-11 | 12-13 |
| - | | |
| MISCELLANEOUS | | |
| Fumbles-Lost | 11-6 | 9-5 |
| Penalties-Yards | 33-252 | 42-334 |
| 3rd Down Pct. | 27% | 32% |
| _ | | |
| SCORE BY QUART | ΓĒRS | |

| Kickoff: Average | 17.0 | 16.1 | | | | |
|-------------------|-----------|----------|--|--|--|--|
| Punt: Average | 4.0 | 9.0 | | | | |
| _ | | | | | | |
| KICKING | | | | | | |
| Punts-Yards | 32-1268 | 33-1487 | | | | |
| Net Punt Average | 37.3 | 42.8 | | | | |
| FG: Good-Attempts | 4-7 | 5-13 | | | | |
| _ | | | | | | |
| MISCELLANEOUS | | | | | | |
| Fumbles-Lost | 13-10 | 10-5 | | | | |
| Penalties-Yards | 36-320 | 41-377 | | | | |
| 3rd Down Pct. | 37% | 44% | | | | |
| _ | | | | | | |
| SCORE BY QUART | ERS | | | | | |
| Team 1st 2nd | d 3rd 4th | OT Total | | | | |
| N'western 24 41 | 20 45 | 0 130 | | | | |
| Opponents 35 73 | 31 58 | 0 197 | | | | |

URE BY QUARIERS

1st 2nd 3rd 4th OT Total Team Iowa 41 19 12 26 98 Opponents 29 25 21 113 38 0








PASSING LEADERS





ALEX PADILLA

Comp-Att-Int-Yds: 5-10-1-32

Touchdowns: 0 Completion %: 50.0 Yards Per Game: 32.0 Yards

141.3

Yards Per Game

2/0

Passing/Rushing TDs

46 YDS

Longest Completion





>

RUSHING LEADERS





KALEB JOHNSON

Attempts: 61 Net Yards: 260 Touchdowns: 3

Yards Per Carry: 4.3 Yards Per Game: 37.1

GAVIN WILLIAMS

Attempts: 33 Net Yards: 108 Touchdowns: 0

Yards Per Carry: 3.3 Yards Per Game: 18.0 **73**

Attempts

5

Touchdowns

3.7

Yards Per Carry

44.5

Yards Per Game


BE THERE FOR EVERY PLAY BIG

Live games, 24/7 talk and analysis, and more — all on **SiriusXM Big Ten Radio**. Listen in your car or on the SXM App.




LEARN MORE





RECEIVING LEADERS





ARLAND BRUCE IV

>

Receptions: 15 Yards: 158

Yards Per Catch: 10.5

NICO RAGAINI

—

Receptions: 14

Yards: 157

Yards Per Catch: 11.2

LUKE LACHEY

Receptions: 10

Yards: 163

Yards Per Catch: 16.3

GAVIN WILLIAMS

Receptions: 6 Yards: 40

Yards Per Catch: 6.7

334

Total Yards

36

Receptions

Π

Touchdowns

9.3

Yards Per Reception

47.7

Yards Per Game

GET DEALS. Hyveedeal\$.com



America Needs Farmers

Join our team. Support America's farmers.






PEOPLE. PROGRESS. PRIDE.®

www.AmericanNeedsFarmers.org

DEFENSIVE LEADERS





SETH BENSON

Tackles: 57 TFL-Yds.: 2-6 QB Hurries: 4

>

Fumbles Rec.-Yds: 1-0

COOPER DEJEAN

Tackles: 42

Interceptions-Yds: 3-45
Pass Breakups: 6

QUINN SCHULTE

Tackles: 42

Pass Breakups: 6 Interceptions-Yds.: 1-0

KAEVON MERRIWEATHER

Tackles: 33
TFL-Yds.: 2-6

Interceptions-Yds.: 1-33

Forced Fumbles: 1
Fumbles Rec.-Yds: 1-0
Pass Breakups: 1

RILEY MOSS

Tackles: 32 TFL-Yds.: 1-9

Forced Fumbles: 2 Pass Breakups: 2

71

Tackles

3.5-6

Tackles for Loss-Yards

1-0/1-0

Fumbles Rec-Yds./Int-Yds

3/1

QB Hurries/Pass Breakups

1

Safety



SPECIAL TEAMS





TORY **TAYLOR**



 \bigcirc

DREW STEVENS



46-2096

Punts-Yards

45.6

Average

63

Long

15

50+ Yard Punts

Blocked

FIELD GOALS

7-8 [87.5]

Good-Attempts (Percentage)

51

Long

AARON BLOM



1-3 (33.3)

Good-Attempts (Percentage)

46

Long

 \bigcirc

KALEB JOHNSON



 \bigcirc

ARLAND BRUCE IV

Returns-Yards

Return Avg.

13-85

6.5

25

Long



KICKOFF RETURNS

11-271

Returns-Yards

24.6

Return Avg.

42

Long

RILEY MOSS



REGGIE **BRACY**



4-93

Returns-Yards

23.3

Return Avg.

31

Long

PUNT RETURNS

1-9

Returns-Yards

9.0

Return Avg.

Long







- Northwestern's STATISTICAL LEADERS





>

RYAN HILINSKI



 \odot

EVAN HULL



PASSING

141-244-6-1576

Comp-Att-INT-Yards

6-2

Passing-Rushing TDs

BRENDAN SULLIVAN



RUSHING

125-547-3

Rushes-Yards-TDs

78.1/4.4

Yds Per Game/Yds Per Carry

CAM PORTER



29-41-2-257

Comp-Att-INT-Yards

2-1

Passing-Rushing TDs

60-197-2

Rushes-Yards-TDs

28.1/3.7

Yds Per Game/Yds Per Carry

 \odot

MALIK WASHINGTON



 \ominus

BRYCE GALLAGHER



40-448-1

Receptions-Yards-TDs

64.0

Yards Per Game

11.2

Yards Per Reception

EVAN HULL



DEFENSE

70

Tackles

5-11/1-0

Tackles for Loss-Yds/Int-Yds

1/1/1

QB Hurries/PBUs/FF

XANDER MUELLER



40-436-1

Receptions-Yards-TDs

62.3

Yards Per Game

10.9

Yards Per Reception

55

Tackles

4-10/2-0

Tackles for Loss-Yds/Int-Yds

1/1-0

QB Hurries/Fumbles Rec-Yds

WHEN CORN GROWS IOWA, IOWANS WIN. LET'S SEE YOUR WINS.

Grilling a corn-fed steak, saving money at the pump, grabbing beers with your friends, cheering on the Hawkeyes – we want to see YOUR wins.

Share a photo or video to social with **#iowanswin** for some corny giveaways.



>

PAST HOMECOMING RESULTS




| Nov. 23, 1912 Wisconsin | Date | Opponent | Result |
|--|---------------------------------------|-------------|----------------|
| Nov. 15, 1913 | | | |
| Oct. 24, 1914 Minnesota L, 0-7 Nov. 13, 1915 Iowa State L, 0-16 Nov. 25, 1916 Nebraska L, 17-34 Nov. 24, 1917 Iowa State W, 6-0 Nov. 22, 1919 Iowa State W, 10-0 Nov. 13, 1920 Minnesota W, 28-7 Oct. 15, 1921 Illinois W, 14-2 Nov. 11, 1922 Minnesota W, 28-14 Oct. 20, 1923 Illinois L, 6-9 Oct. 20, 1923 Illinois W, 12-10 Nov. 6, 1926 Minnesota L, 0-41 Nov. 5, 1927 Illinois L, 0-41 Nov. 5, 1927 Illinois T, 7-7 Nov. 15, 1930 Penn State W, 7-6 Oct. 27, 1928 Minnesota W, 7-6 Oct. 17, 1931 Indiana T, 0-0 Oct. 22, 1932 Minnesota L, 6-21 Oct. 21, 1933 Wisconsin W, 26-7 Oct. 28, 1934 Minnesota L, 12-48 Nov. 9, 1935 Minnesota L, 10-13 | | | |
| Nov. 13, 1915 Iowa State L, 0-16 Nov. 25, 1916 Nebraska L, 17-34 Nov. 24, 1917 Iowa State W, 6-3 Nov. 2, 1918 Minnesota W, 6-0 Nov. 22, 1919 Iowa State W, 10-0 Nov. 13, 1920 Minnesota W, 28-7 Oct. 15, 1921 Illinois W, 14-2 Nov. 11, 1922 Minnesota W, 28-14 Oct. 20, 1923 Illinois L, 6-9 Oct. 25, 1924 Minnesota W, 13-0 Oct. 17, 1925 Illinois W, 12-10 Nov. 6, 1926 Minnesota L, 0-41 Nov. 5, 1927 Illinois T, 7-7 Nov. 15, 1930 Penn State W, 19-0 Oct. 17, 1931 Indiana T, 0-0 Oct. 22, 1932 Minnesota L, 6-21 Oct. 21, 1933 Wisconsin W, 26-7 Oct. 28, 1934 Minnesota L, 6-13 Oct. 17, 1936 Illinois T, 0-0 Nov. 6, 1937 Minnesota L, 12-48 Nov. 9, 1935 Minnesota L, 6-13 Oct. 17, 1936 Illinois T, 0-0 Nov. 6, 1937 Minnesota L, 10-35 Oct. 8, 1938 Wisconsin W, 13-9 Nov. 18, 1939 Minnesota W, 13-9 Nov. 2, 1940 Purdue L, 6-21 Nov. 1, 1941 Indiana W, 13-7 Nov. 7, 1942 Wisconsin W, 37-9 Nov. 2, 1940 Purdue L, 6-21 Nov. 1, 1941 Indiana W, 13-7 Nov. 7, 1942 Wisconsin L, 10-19 Oct. 21, 1944 Purdue L, 7-26 Nov. 3, 1945 Wisconsin L, 7-27 Nov. 2, 1946 Illinois L, 0-7 Oct. 11, 1947 Indiana W, 33-7 Oct. 12, 1948 Purdue L, 7-26 Nov. 3, 1945 Wisconsin L, 7-27 Nov. 1949 Indiana W, 33-9 Oct. 21, 1940 Purdue L, 7-26 Nov. 3, 1945 Wisconsin L, 7-27 Nov. 2, 1946 Purdue L, 7-26 Nov. 3, 1945 Wisconsin L, 7-27 Nov. 2, 1946 Purdue L, 7-26 Nov. 3, 1945 Nichigan L, 0-1 Oct. 15, 1949 Indiana W, 35-9 Oct. 21, 1950 Purdue W, 25-14 Oct. 15, 1955 Purdue L, 13-20 Oct. 25, 1958 Northwestern W, 25-14 Oct. 27, 1969 Michigan State W, 37-8 Oct. 27, 1965 Purdue L, 14-19 Oct. 27, 1966 Northwestern L, 14-19 Oct. 28, 1967 Purdue L, 14-19 Oct. 29, 1965 Purdue L, 14-19 Oct. 29, 1965 Purdue L, 14-19 Oct. 29, 1966 Northwestern L, 15-24 Oct. 17, 1970 Purdue L, 3-24 Oct. 17, 1971 Northwestern L, 3-28 Oct. 29, 1971 Michigan State W, 19-18 Oct. 12, 1973 | | | |
| Nov. 25, 1916 Nebraska L, 17-34 Nov. 24, 1917 Iowa State W, 6-3 Nov. 2, 1918 Minnesota W, 6-0 Nov. 22, 1919 Iowa State W, 10-0 Nov. 13, 1920 Minnesota W, 28-7 Oct. 15, 1921 Illinois W, 14-2 Nov. 11, 1922 Minnesota W, 28-14 Oct. 20, 1923 Illinois W, 12-10 Nov. 6, 1926 Minnesota W, 13-0 Oct. 17, 1925 Illinois W, 12-10 Nov. 6, 1926 Minnesota L, 0-41 Nov. 5, 1927 Illinois U, 7-6 Oct. 27, 1928 Minnesota W, 7-6 Oct. 27, 1928 Minnesota W, 7-6 Oct. 20, 1929 Illinois T, 7-7 Nov. 15, 1930 Penn State W, 19-0 Oct. 21, 1933 Wisconsin W, 26-7 Oct. 22, 1932 Minnesota L, 6-21 Oct. 21, 1933 Wisconsin W, 26-7 Oct. 28, 1934 Minnesota L, 6-13 Oct. 17, 1936 Illinois T, 0-0 Nov. 6, 1937 Minnesota L, 10-35 Oct. 8, 1938 Wisconsin L, 13-31 Nov. 18, 1939 Minnesota L, 6-21 Nov. 1, 1941 Indiana W, 13-7 Nov. 1, 1941 Indiana W, 13-7 Nov. 6, 1943 Illinois L, 10-19 Nov. 6, 1943 Illinois L, 7-26 Nov. 3, 1945 Wisconsin W, 27-14 Oct. 21, 1944 Purdue L, 7-26 Nov. 3, 1945 Wisconsin L, 13-31 Nov. 18, 1949 Indiana W, 27-14 Oct. 16, 1948 Purdue L, 13-20 Oct. 15, 1949 Indiana W, 35-9 Oct. 24, 1953 Indiana W, 35-9 Oct. 21, 1950 Purdue W, 25-14 Oct. 15, 1955 Purdue W, 25-14 Oct. 15, 1955 Purdue W, 25-14 Oct. 15, 1955 Purdue W, 25-14 Oct. 22, 1966 Purdue W, 21-14 Oct. 27, 1965 Purdue L, 14-17 Oct. 27, 1965 Purdue L, 14-19 Oct. 21, 1961 Misconsin W, 47-15 Oct. 22, 1966 Purdue L, 14-19 Oct. 21, 1965 Purdue L, 14-19 Oct. 21, 1965 Purdue L, 14-19 Oct. 25, 1959 Michigan State W, 37-8 Oct. 22, 1966 Purdue L, 14-19 Oct. 21, 1961 Misconsin W, 47-15 Oct. 27, 1962 Purdue L, 14-19 Oct. 21, 1963 Indiana L, 3-24 Oct. 17, 1970 Purdue L, 3-26 Oct. 17, 1970 Purdue L, 3-26 Oct. 12, 1968 Indiana L, 3-28 Oct. 28, 1972 Michigan State W, 19-18 Oct. 12 | | | |
| Nov. 24, 1917 lowa State W, 6-3 Nov. 2, 1918 Minnesota W, 6-0 Nov. 13, 1920 Minnesota W, 28-7 Oct. 15, 1921 Illinois W, 14-2 Nov. 11, 1922 Minnesota W, 28-14 Oct. 20, 1923 Illinois W, 13-0 Oct. 17, 1925 Illinois W, 12-10 Nov. 6, 1926 Minnesota W, 12-10 Nov. 6, 1926 Minnesota W, 7-6 Oct. 27, 1928 Minnesota W, 7-6 Oct. 27, 1929 Illinois T, 7-7 Nov. 15, 1930 Penn State W, 19-0 Oct. 17, 1931 Indiana T, 0-0 Oct. 22, 1932 Minnesota L, 6-21 Oct. 21, 1933 Wisconsin W, 26-7 Oct. 28, 1934 Minnesota L, 12-48 Nov. 9, 1935 Minnesota L, 6-13 Oct. 17, 1936 Illinois T, 0-0 Nov. 6, 1937 Minnesota L, 10-35 Oct. 8, 1938 Wisconsin L, 13-31 Nov. 18, 1939 Minnesota L, 6-21 Nov. 1, 1941 Indiana W, 13-9 Nov. 2, 1940 Purdue L, 6-21 Nov. 6, 1943 Illinois L, 10-19 Oct. 21, 1944 Purdue L, 7-26 Nov. 6, 1943 Illinois L, 10-19 Oct. 11, 1947 Indiana W, 27-14 Oct. 15, 1949 Indiana W, 35-9 Oct. 15, 1949 Indiana W, 35-9 Oct. 15, 1949 Indiana W, 35-9 Oct. 24, 1953 Indiana W, 35-9 Oct. 25, 1950 Purdue L, 13-20 Oct. 25, 1950 Purdue L, 13-20 Oct. 25, 1950 Purdue L, 13-20 Oct. 25, 1950 Purdue L, 14-17 Oct. 15, 1955 Purdue L, 14-17 Oct. 25, 1950 Michigan L, 14-17 Oct. 25, 1966 Michigan L, 14-17 Oct. 26, 1966 Michigan L, 14-17 Oct. 27, 1962 Purdue L, 13-24 Oct. 28, 1967 Purdue L, 14-19 Oct. 27, 1962 Purdue L, 14-19 Oct. 28, 1967 Purdu | Nov. 25, 1916 | Nebraska | _ _L, 17-34 |
| Nov. 2, 1918 | | | W, 6-3 |
| Nov. 22, 1919 Iowa State W, 10-0 Nov. 13, 1920 Minnesota W, 28-7 Oct. 15, 1921 Illinois W, 14-2 Nov. 11, 1922 Minnesota W, 28-14 Oct. 20, 1923 Illinois L, 6-9 Oct. 25, 1924 Minnesota W, 13-0 Oct. 17, 1925 Illinois W, 12-10 Nov. 6, 1926 Minnesota L, 0-41 Nov. 5, 1927 Illinois L, 0-14 Oct. 27, 1928 Minnesota W, 7-6 Oct. 20, 1929 Illinois T, 7-7 Nov. 15, 1930 Penn State W, 19-0 Oct. 17, 1931 Indiana T, 0-0 Oct. 22, 1932 Minnesota L, 6-21 Oct. 21, 1933 Wisconsin W, 26-7 Oct. 28, 1934 Minnesota L, 6-13 Oct. 17, 1936 Illinois T, 0-0 Nov. 6, 1937 Minnesota L, 10-35 Oct. 8, 1938 Wisconsin W, 13-7 Nov. 18, 1939 Minnesota W, 13-7 Nov. 1940 Purdue L, 6-21 Nov. 1, 1941 Indiana W, 13-7 Nov. 7, 1942 Wisconsin W, 6-0 Nov. 6, 1943 Illinois L, 10-19 Oct. 21, 1944 Purdue L, 7-26 Nov. 3, 1945 Wisconsin L, 7-27 Nov. 2, 1946 Illinois L, 0-7 Oct. 11, 1947 Indiana W, 35-9 Oct. 15, 1949 Indiana W, 35-9 Oct. 21, 1950 Purdue W, 33-21 Oct. 20, 1951 Michigan L, 0-21 Oct. 25, 1952 Ohio State W, 8-0 Oct. 24, 1953 Indiana W, 25-14 Oct. 15, 1955 Purdue W, 25-14 Oct. 15, 1955 Purdue W, 25-14 Oct. 15, 1955 Purdue L, 14-17 Oct. 19, 1957 Wisconsin W, 21-7 Oct. 22, 1960 Purdue L, 14-17 Oct. 19, 1957 Wisconsin W, 21-7 Oct. 25, 1958 Northwestern W, 26-20 Oct. 10, 1959 Michigan L, 14-17 Oct. 22, 1964 Purdue L, 14-19 Oct. 22, 1965 Purdue L, 3-26 Oct. 24, 1964 Purdue L, 14-19 Oct. 27, 1962 Purdue L, 14-17 Oct. 29, 1965 Purdue L, 14-17 Oct. 29, 1965 Purdue L, 14-19 Oct. 21, 1963 Indiana W, 37-26 Oct. 22, 1960 Purdue L, 14-19 Oct. 22, 1966 Northwestern W, 26-20 Oct. 17, 1970 Purdue L, 3-24 Oct. 28, 1967 Purdue L, 14-19 Oct. 27, 1962 Purdue L, 14-19 Oct. 28, 1969 Michigan State W, 19-18 Oct. 29, 1965 Purdue L, 3-24 Oct. 29, 1971 Northwestern L, 3-23 Oct. 12, 1974 Northwestern W, 35-10 | · · · · · · · · · · · · · · · · · · · | | - |
| Nov. 13, 1920 | | | |
| Oct. 15, 1921 Illinois W, 14-2 Nov. 11, 1922 Minnesota W, 28-14 Oct. 20, 1923 Illinois L, 6-9 Oct. 25, 1924 Minnesota W, 13-0 Nov. 6, 1926 Minnesota L, 0-41 Nov. 5, 1927 Illinois L, 0-14 Oct. 27, 1928 Minnesota W, 7-6 Oct. 20, 1929 Illinois T, 7-7 Nov. 15, 1930 Penn State W, 19-0 Oct. 17, 1931 Indiana T, 0-0 Oct. 22, 1932 Minnesota L, 6-21 Oct. 21, 1933 Wisconsin W, 26-7 Oct. 28, 1934 Minnesota L, 12-48 Nov. 9, 1935 Minnesota L, 12-48 Nov. 9, 1935 Minnesota L, 10-35 Oct. 17, 1936 Illinois T, 0-0 Nov. 6, 1937 Minnesota L, 10-35 Oct. 8, 1938 Wisconsin L, 13-31 Nov. 18, 1939 Minnesota W, 13-9 Nov. 2, 1940 Purdue L, 6-21 <t< td=""><td></td><td></td><td></td></t<> | | | |
| Nov. 11, 1922 | • | | |
| Oct. 20, 1923 Illinois L, 6-9 Oct. 25, 1924 Minnesota W, 13-0 Oct. 17, 1925 Illinois W, 12-10 Nov. 6, 1926 Minnesota L, 0-41 Nov. 5, 1927 Illinois L, 0-14 Oct. 20, 1929 Illinois T, 7-7 Nov. 15, 1930 Penn State W, 19-0 Oct. 17, 1931 Indiana T, 0-0 Oct. 21, 1932 Minnesota L, 6-21 Oct. 28, 1934 Minnesota L, 12-48 Nov. 9, 1935 Minnesota L, 10-35 Oct. 28, 1934 Minnesota L, 10-35 Oct. 17, 1936 Illinois T, 0-0 Nov. 6, 1937 Minnesota L, 13-31 Nov. 18, 1939 Minnesota W, 13-9 Nov. 1940 Purdue L, 6-21 Nov. 1, 1941 Indiana W, 13-7 Nov. 2, 1940 Purdue L, 7-26 Nov. 3, 1945 Wisconsin W, 6-0 Nov. 6, 1943 Illinois L, 10-19 Oct. 21, | | | |
| Oct. 25, 1924 Minnesota W, 13-0 Oct. 17, 1925 Illinois W, 12-10 Nov. 6, 1926 Minnesota L, 0-41 Nov. 5, 1927 Illinois L, 0-14 Oct. 27, 1928 Minnesota W, 7-6 Oct. 20, 1929 Illinois T, 7-7 Nov. 15, 1930 Penn State W, 19-0 Oct. 17, 1931 Indiana T, 0-0 Oct. 22, 1932 Minnesota L, 6-21 Oct. 21, 1933 Wisconsin W, 26-7 Oct. 28, 1934 Minnesota L, 12-48 Nov. 9, 1935 Minnesota L, 10-35 Oct. 28, 1934 Minnesota L, 10-35 Oct. 8, 1937 Minnesota L, 10-35 Oct. 8, 1938 Wisconsin L, 13-31 Nov. 18, 1939 Minnesota W, 13-9 Nov. 1940 Purdue L, 6-21 Nov. 1940 Purdue L, 6-21 Nov. 1, 1941 Indiana W, 13-7 Nov. 2, 1944 Purdue L, 7-26 Nov. 3, 19 | | | - |
| Oct. 17, 1925 Illinois W, 12-10 Nov. 6, 1926 Minnesota L, 0-41 Nov. 5, 1927 Illinois L, 0-14 Oct. 27, 1928 Minnesota W, 7-6 Oct. 20, 1929 Illinois T, 7-7 Nov. 15, 1930 Penn State W, 19-0 Oct. 17, 1931 Indiana T, 0-0 Oct. 21, 1933 Wisconsin W, 26-7 Oct. 28, 1934 Minnesota L, 12-48 Nov. 9, 1935 Minnesota L, 10-35 Oct. 8, 1938 Wisconsin L, 10-35 Oct. 8, 1938 Wisconsin L, 13-31 Nov. 18, 1939 Minnesota L, 10-35 Oct. 8, 1940 Purdue L, 6-21 Nov. 18, 1939 Minnesota W, 13-7 Nov. 2, 1940 Purdue L, 6-21 Nov. 18, 1939 Minnesota W, 13-7 Nov. 7, 1942 Wisconsin W, 6-0 Nov. 6, 1943 Illinois L, 10-19 Oct. 21, 1944 Purdue L, 7-26 Nov | | | W, 13-0 |
| Nov. 6, 1926 | | | W, 12-10 |
| Nov. 5, 1927 | | | |
| Oct. 20, 1929 Illinois T, 7-7 Nov. 15, 1930 Penn State W, 19-0 Oct. 17, 1931 Indiana T, 0-0 Oct. 22, 1932 Minnesota L, 6-21 Oct. 28, 1934 Minnesota L, 12-48 Nov. 9, 1935 Minnesota L, 6-13 Oct. 17, 1936 Illinois T, 0-0 Nov. 6, 1937 Minnesota L, 10-35 Oct. 8, 1938 Wisconsin L, 13-31 Nov. 18, 1939 Minnesota W, 13-9 Nov. 2, 1940 Purdue L, 6-21 Nov. 1, 1941 Indiana W, 13-7 Nov. 7, 1942 Wisconsin W, 6-0 Nov. 6, 1943 Illinois L, 10-19 Oct. 21, 1944 Purdue L, 7-26 Nov. 3, 1945 Wisconsin L, 7-27 Nov. 2, 1946 Illinois L, 10-19 Oct. 11, 1947 Indiana W, 27-14 Oct. 16, 1948 Purdue L, 3-20 Oct. 15, 1950 Purdue W, 33-21 Oct. 20, 1 | Nov. 5, 1927 | | L, 0-14 |
| Nov. 15, 1930 Penn State W, 19-0 Oct. 17, 1931 Indiana T, 0-0 Oct. 22, 1932 Minnesota L, 6-21 Oct. 21, 1933 Wisconsin W, 26-7 Oct. 28, 1934 Minnesota L, 12-48 Nov. 9, 1935 Minnesota L, 6-13 Oct. 17, 1936 Illinois T, 0-0 Nov. 6, 1937 Minnesota L, 10-35 Oct. 8, 1938 Wisconsin L, 13-31 Nov. 18, 1939 Minnesota W, 13-9 Nov. 2, 1940 Purdue L, 6-21 Nov. 1, 1941 Indiana W, 13-7 Nov. 7, 1942 Wisconsin W, 6-0 Nov. 6, 1943 Illinois L, 10-19 Oct. 21, 1944 Purdue L, 7-26 Nov. 3, 1945 Wisconsin L, 7-27 Nov. 2, 1946 Illinois L, 0-7 Oct. 11, 1947 Indiana W, 27-14 Oct. 16, 1948 Purdue L, 13-20 Oct. 15, 1950 Purdue W, 33-21 Oct. 20, 1951 Michigan L, 0-21 Oct. 25, 1952 Ohio State W, 8-0 Oct. 24, 1953 Indiana W, 19-13 Nov. 6, 1954 Purdue W, 25-14 Oct. 15, 1955 Purdue W, 25-14 Oct. 19, 1957 Wisconsin W, 21-7 Oct. 22, 1960 Purdue W, 21-10 Oct. 21, 1961 Wisconsin W, 37-8 Oct. 22, 1966 Purdue W, 21-14 Oct. 21, 1963 Indiana W, 37-26 Oct. 24, 1964 Purdue L, 3-26 Oct. 24, 1964 Purdue L, 3-26 Oct. 12, 1963 Indiana W, 37-26 Oct. 24, 1964 Purdue L, 14-17 Oct. 25, 1966 Northwestern W, 26-20 Oct. 12, 1966 Northwestern L, 15-24 Oct. 25, 1966 Northwestern L, 15-24 Oct. 25, 1969 Michigan State W, 19-18 Oct. 27, 1969 Michigan State W, 19-18 Oct. 28, 1967 Purdue L, 22-41 Oct. 29, 1965 Northwestern L, 3-28 Oct. 28, 1967 Purdue L, 3-24 Oct. 29, 1971 Northwestern L, 3-28 Oct. 28, 1972 Michigan State W, 19-18 Oct. 20, 1973 Minnesota L, 23-31 Oct. 12, 1974 Northwestern W, 35-10 | Oct. 27, 1928 | Minnesota | W, 7-6 |
| Oct. 17, 1931 Indiana T, 0-0 Oct. 22, 1932 Minnesota L, 6-21 Oct. 28, 1934 Minnesota L, 12-48 Nov. 9, 1935 Minnesota L, 6-13 Oct. 17, 1936 Illinois T, 0-0 Nov. 6, 1937 Minnesota L, 10-35 Oct. 8, 1938 Wisconsin L, 13-31 Nov. 18, 1939 Minnesota W, 13-7 Nov. 2, 1940 Purdue L, 6-21 Nov. 1, 1941 Indiana W, 13-7 Nov. 6, 1943 Illinois L, 10-19 Oct. 21, 1944 Purdue L, 7-26 Nov. 3, 1945 Wisconsin L, 7-27 Nov. 2, 1946 Illinois L, 0-7 Oct. 11, 1947 Indiana W, 27-14 Oct. 16, 1948 Purdue L, 13-20 Oct. 21, 1950 Purdue W, 33-21 Oct. 22, 1952 Ohio State W, 8-0 Oct. 24, 1953 Indiana W, 19-13 Nov. 6, 1954 Purdue L, 14-17 Oct. 19, 195 | Oct. 20, 1929 _ | IIIinois | T, 7-7 |
| Oct. 17, 1931 Indiana T, 0-0 Oct. 22, 1932 Minnesota L, 6-21 Oct. 28, 1934 Minnesota L, 12-48 Nov. 9, 1935 Minnesota L, 6-13 Oct. 17, 1936 Illinois T, 0-0 Nov. 6, 1937 Minnesota L, 10-35 Oct. 8, 1938 Wisconsin L, 13-31 Nov. 18, 1939 Minnesota W, 13-7 Nov. 2, 1940 Purdue L, 6-21 Nov. 1, 1941 Indiana W, 13-7 Nov. 6, 1943 Illinois L, 10-19 Oct. 21, 1944 Purdue L, 7-26 Nov. 3, 1945 Wisconsin L, 7-27 Nov. 2, 1946 Illinois L, 0-7 Oct. 11, 1947 Indiana W, 27-14 Oct. 16, 1948 Purdue L, 13-20 Oct. 21, 1950 Purdue W, 33-21 Oct. 22, 1952 Ohio State W, 8-0 Oct. 24, 1953 Indiana W, 19-13 Nov. 6, 1954 Purdue L, 14-17 Oct. 19, 195 | Nov. 15, 1930 | Penn State | W, 19-0 |
| Oct. 21, 1933 | | | T, O-O |
| Oct. 28, 1934 Minnesota L, 12-48 Nov. 9, 1935 Minnesota L, 6-13 Oct. 17, 1936 Illinois T, 0-0 Nov. 6, 1937 Minnesota L, 10-35 Oct. 8, 1938 Wisconsin L, 13-31 Nov. 18, 1939 Minnesota W, 13-9 Nov. 2, 1940 Purdue L, 6-21 Nov. 1, 1941 Indiana W, 13-7 Nov. 7, 1942 Wisconsin W, 6-0 Nov. 6, 1943 Illinois L, 10-19 Oct. 21, 1944 Purdue L, 7-26 Nov. 3, 1945 Wisconsin L, 7-27 Nov. 2, 1946 Illinois L, 0-7 Oct. 11, 1947 Indiana W, 27-14 Oct. 16, 1948 Purdue L, 13-20 Oct. 21, 1950 Purdue W, 33-21 Oct. 20, 1951 Michigan L, 0-21 Oct. 24, 1953 Indiana W, 19-13 Nov. 6, 1954 Purdue W, 25-14 Oct. 15, 1955 Purdue W, 25-14 Oct. 19, 1957< | Oct. 22, 1932 _ | Minnesota | _L, 6-21 |
| Nov. 9, 1935 Minnesota L, 6-13 Oct. 17, 1936 Illinois T, 0-0 Nov. 6, 1937 Minnesota L, 10-35 Oct. 8, 1938 Wisconsin L, 13-31 Nov. 18, 1939 Minnesota W, 13-9 Nov. 2, 1940 Purdue L, 6-21 Nov. 1, 1941 Indiana W, 13-7 Nov. 7, 1942 Wisconsin W, 6-0 Nov. 6, 1943 Illinois L, 10-19 Oct. 21, 1944 Purdue L, 7-26 Nov. 3, 1945 Wisconsin L, 7-27 Nov. 2, 1946 Illinois L, 0-7 Oct. 11, 1947 Indiana W, 27-14 Oct. 16, 1948 Purdue L, 13-20 Oct. 15, 1949 Indiana W, 35-9 Oct. 20, 1951 Michigan L, 0-21 Oct. 25, 1952 Ohio State W, 8-0 Oct. 24, 1953 Indiana W, 19-13 Nov. 6, 1954 Purdue W, 25-14 Oct. 19, 1955 Purdue L, 14-17 Oct. 25, 1958 </td <td>Oct. 21, 1933</td> <td>Wisconsin</td> <td>W, 26-7</td> | Oct. 21, 1933 | Wisconsin | W, 26-7 |
| Oct. 17, 1936 Illinois T, 0-0 Nov. 6, 1937 Minnesota L, 10-35 Oct. 8, 1938 Wisconsin L, 13-31 Nov. 18, 1939 Minnesota W, 13-9 Nov. 2, 1940 Purdue L, 6-21 Nov. 1, 1941 Indiana W, 13-7 Nov. 7, 1942 Wisconsin W, 6-0 Nov. 6, 1943 Illinois L, 10-19 Oct. 21, 1944 Purdue L, 7-26 Nov. 3, 1945 Wisconsin L, 7-27 Nov. 2, 1946 Illinois L, 0-7 Oct. 11, 1947 Indiana W, 27-14 Oct. 16, 1948 Purdue L, 13-20 Oct. 15, 1949 Indiana W, 35-9 Oct. 21, 1950 Purdue W, 33-21 Oct. 20, 1951 Michigan L, 0-21 Oct. 24, 1953 Indiana W, 19-13 Nov. 6, 1954 Purdue W, 25-14 Oct. 15, 1955 Purdue W, 25-14 Oct. 19, 1957 Wisconsin W, 21-7 Oct. 25, 1958 <td>Oct. 28, 1934 _</td> <td>Minnesota</td> <td>_L, 12-48</td> | Oct. 28, 1934 _ | Minnesota | _L, 12-48 |
| Nov. 6, 1937 Minnesota L, 10-35 Oct. 8, 1938 Wisconsin L, 13-31 Nov. 18, 1939 Minnesota W, 13-9 Nov. 2, 1940 Purdue L, 6-21 Nov. 1, 1941 Indiana W, 13-7 Nov. 7, 1942 Wisconsin W, 6-0 Nov. 6, 1943 Illinois L, 10-19 Oct. 21, 1944 Purdue L, 7-26 Nov. 3, 1945 Wisconsin L, 7-27 Nov. 2, 1946 Illinois L, 0-7 Oct. 11, 1947 Indiana W, 27-14 Oct. 16, 1948 Purdue L, 13-20 Oct. 15, 1949 Indiana W, 35-9 Oct. 21, 1950 Purdue W, 33-21 Oct. 20, 1951 Michigan L, 0-21 Oct. 25, 1952 Ohio State W, 8-0 Oct. 24, 1953 Indiana W, 19-13 Nov. 6, 1954 Purdue W, 25-14 Oct. 15, 1955 Purdue W, 25-14 Oct. 19, 1957 Wisconsin W, 21-7 Oct. 25, 1958 Northwestern W, 26-20 Oct. 10, 1959 < | Nov. 9, 1935 | Minnesota | _L, 6-13 |
| Oct. 8, 1938 Wisconsin L, 13-31 Nov. 18, 1939 Minnesota W, 13-9 Nov. 2, 1940 Purdue L, 6-21 Nov. 1, 1941 Indiana W, 13-7 Nov. 7, 1942 Wisconsin W, 6-0 Nov. 6, 1943 Illinois L, 10-19 Oct. 21, 1944 Purdue L, 7-26 Nov. 3, 1945 Wisconsin L, 7-27 Nov. 2, 1946 Illinois L, 0-7 Oct. 11, 1947 Indiana W, 27-14 Oct. 16, 1948 Purdue L, 13-20 Oct. 15, 1949 Indiana W, 35-9 Oct. 21, 1950 Purdue W, 33-21 Oct. 20, 1951 Michigan L, 0-21 Oct. 25, 1952 Ohio State W, 8-0 Oct. 24, 1953 Indiana W, 19-13 Nov. 6, 1954 Purdue W, 25-14 Oct. 15, 1955 Purdue W, 25-14 Oct. 19, 1957 Wisconsin W, 21-7 Oct. 25, 1958 Northwestern W, 26-20 Oct. 10, 1 | Oct. 17, 1936 | Illinois | T, O-O |
| Nov. 18, 1939 Minnesota W, 13-9 Nov. 2, 1940 Purdue L, 6-21 Nov. 1, 1941 Indiana W, 13-7 Nov. 7, 1942 Wisconsin W, 6-0 Nov. 6, 1943 Illinois L, 10-19 Oct. 21, 1944 Purdue L, 7-26 Nov. 3, 1945 Wisconsin L, 7-27 Nov. 2, 1946 Illinois L, 0-7 Oct. 11, 1947 Indiana W, 27-14 Oct. 16, 1948 Purdue L, 13-20 Oct. 15, 1949 Indiana W, 35-9 Oct. 21, 1950 Purdue W, 33-21 Oct. 20, 1951 Michigan L, 0-21 Oct. 25, 1952 Ohio State W, 8-0 Oct. 24, 1953 Indiana W, 19-13 Nov. 6, 1954 Purdue W, 25-14 Oct. 15, 1955 Purdue T, 20-20 Nov. 3, 1956 Michigan L, 14-17 Oct. 19, 1957 Wisconsin W, 21-7 Oct. 25, 1958 Northwestern W, 26-20 Oct. 10, 19 | Nov. 6, 1937 | Minnesota | _L, 10-35 |
| Nov. 2, 1940 Purdue L, 6-21 Nov. 1, 1941 Indiana W, 13-7 Nov. 7, 1942 Wisconsin W, 6-0 Nov. 6, 1943 Illinois L, 10-19 Oct. 21, 1944 Purdue L, 7-26 Nov. 3, 1945 Wisconsin L, 7-27 Nov. 2, 1946 Illinois L, 0-7 Oct. 11, 1947 Indiana W, 27-14 Oct. 16, 1948 Purdue L, 13-20 Oct. 15, 1949 Indiana W, 35-9 Oct. 21, 1950 Purdue W, 33-21 Oct. 20, 1951 Michigan L, 0-21 Oct. 25, 1952 Ohio State W, 8-0 Oct. 24, 1953 Indiana W, 19-13 Nov. 6, 1954 Purdue W, 25-14 Oct. 15, 1955 Purdue W, 25-14 Oct. 15, 1955 Purdue W, 21-7 Oct. 25, 1958 Northwestern W, 26-20 Oct. 19, 1957 Wisconsin W, 21-14 Oct. 22, 1960 Purdue L, 3-26 Oct. 21, 1963 </td <td>Oct. 8, 1938</td> <td>Wisconsin</td> <td>_L, 13-31</td> | Oct. 8, 1938 | Wisconsin | _L, 13-31 |
| Nov. 1, 1941 Indiana W, 13-7 Nov. 7, 1942 Wisconsin W, 6-0 Nov. 6, 1943 Illinois L, 10-19 Oct. 21, 1944 Purdue L, 7-26 Nov. 3, 1945 Wisconsin L, 7-27 Nov. 2, 1946 Illinois L, 0-7 Oct. 11, 1947 Indiana W, 27-14 Oct. 16, 1948 Purdue L, 13-20 Oct. 15, 1949 Indiana W, 35-9 Oct. 21, 1950 Purdue W, 35-9 Oct. 21, 1950 Purdue W, 33-21 Oct. 20, 1951 Michigan L, 0-21 Oct. 25, 1952 Ohio State W, 8-0 Oct. 24, 1953 Indiana W, 19-13 Nov. 6, 1954 Purdue W, 25-14 Oct. 15, 1955 Purdue T, 20-20 Nov. 3, 1956 Michigan L, 14-17 Oct. 19, 1957 Wisconsin W, 21-7 Oct. 25, 1958 Northwestern W, 26-20 Oct. 10, 1959 Michigan State W, 37-8 Oct. | Nov. 18, 1939 | Minnesota | W, 13-9 |
| Nov. 7, 1942 Wisconsin W, 6-0 Nov. 6, 1943 Illinois L, 10-19 Oct. 21, 1944 Purdue L, 7-26 Nov. 3, 1945 Wisconsin L, 7-27 Nov. 2, 1946 Illinois L, 0-7 Oct. 11, 1947 Indiana W, 27-14 Oct. 16, 1948 Purdue L, 13-20 Oct. 15, 1949 Indiana W, 35-9 Oct. 21, 1950 Purdue W, 33-21 Oct. 20, 1951 Michigan L, 0-21 Oct. 25, 1952 Ohio State W, 8-0 Oct. 24, 1953 Indiana W, 19-13 Nov. 6, 1954 Purdue W, 25-14 Oct. 15, 1955 Purdue T, 20-20 Nov. 3, 1956 Michigan L, 14-17 Oct. 19, 1957 Wisconsin W, 21-7 Oct. 25, 1958 Northwestern W, 26-20 Oct. 10, 1959 Michigan State W, 37-8 Oct. 22, 1960 Purdue L, 3-26 Oct. 21, 1961 Wisconsin W, 47-15 Oct. 24, 1964 Purdue L, 14-19 Oct. 29, 1965 | Nov. 2, 1940 | Purdue | _L, 6-21 |
| Nov. 6, 1943 Illinois L, 10-19 Oct. 21, 1944 Purdue L, 7-26 Nov. 3, 1945 Wisconsin L, 7-27 Nov. 2, 1946 Illinois L, 0-7 Oct. 11, 1947 Indiana W, 27-14 Oct. 16, 1948 Purdue L, 13-20 Oct. 15, 1949 Indiana W, 35-9 Oct. 21, 1950 Purdue W, 33-21 Oct. 20, 1951 Michigan L, 0-21 Oct. 25, 1952 Ohio State W, 8-0 Oct. 24, 1953 Indiana W, 19-13 Nov. 6, 1954 Purdue W, 25-14 Oct. 15, 1955 Purdue T, 20-20 Nov. 3, 1956 Michigan L, 14-17 Oct. 19, 1957 Wisconsin W, 21-7 Oct. 25, 1958 Northwestern W, 26-20 Oct. 10, 1959 Michigan State W, 37-8 Oct. 22, 1960 Purdue L, 3-26 Oct. 21, 1961 Wisconsin W, 47-15 Oct. 27, 1962 Purdue L, 14-19 Oct. 24, 1964 Purdue L, 14-7 Oct. 22, 1966 | Nov. 1, 1941 | Indiana | W, 13-7 |
| Oct. 21, 1944 Purdue L, 7-26 Nov. 3, 1945 Wisconsin L, 7-27 Nov. 2, 1946 Illinois L, 0-7 Oct. 11, 1947 Indiana W, 27-14 Oct. 16, 1948 Purdue L, 13-20 Oct. 15, 1949 Indiana W, 35-9 Oct. 21, 1950 Purdue W, 33-21 Oct. 20, 1951 Michigan L, 0-21 Oct. 25, 1952 Ohio State W, 8-0 Oct. 24, 1953 Indiana W, 19-13 Nov. 6, 1954 Purdue W, 25-14 Oct. 15, 1955 Purdue T, 20-20 Nov. 3, 1956 Michigan L, 14-17 Oct. 19, 1957 Wisconsin W, 21-7 Oct. 25, 1958 Northwestern W, 26-20 Oct. 10, 1959 Michigan State W, 37-8 Oct. 22, 1960 Purdue L, 3-26 Oct. 21, 1961 Wisconsin W, 47-15 Oct. 27, 1962 Purdue L, 14-19 Oct. 24, 1964 Purdue L, 14-7 Oct | Nov. 7, 1942 | Wisconsin | W, 6-0 |
| Nov. 3, 1945 Wisconsin L, 7-27 Nov. 2, 1946 Illinois L, 0-7 Oct. 11, 1947 Indiana W, 27-14 Oct. 16, 1948 Purdue L, 13-20 Oct. 15, 1949 Indiana W, 35-9 Oct. 21, 1950 Purdue W, 33-21 Oct. 20, 1951 Michigan L, 0-21 Oct. 25, 1952 Ohio State W, 8-0 Oct. 24, 1953 Indiana W, 19-13 Nov. 6, 1954 Purdue W, 25-14 Oct. 15, 1955 Purdue T, 20-20 Nov. 3, 1956 Michigan L, 14-17 Oct. 19, 1957 Wisconsin W, 21-7 Oct. 25, 1958 Northwestern W, 26-20 Oct. 10, 1959 Michigan State W, 37-8 Oct. 22, 1960 Purdue L, 3-26 Oct. 21, 1961 Wisconsin W, 47-15 Oct. 27, 1962 Purdue L, 14-19 Oct. 24, 1964 Purdue L, 14-7 Oct. 24, 1964 Purdue L, 14-7 Oct. 22, 1966 Northwestern L, 15-24 Oct. 28, 1967 </td <td>Nov. 6, 1943</td> <td>Illinois</td> <td>_L, 10-19</td> | Nov. 6, 1943 | Illinois | _L, 10-19 |
| Nov. 2, 1946 Illinois L, 0-7 Oct. 11, 1947 Indiana W, 27-14 Oct. 16, 1948 Purdue L, 13-20 Oct. 15, 1949 Indiana W, 35-9 Oct. 21, 1950 Purdue W, 33-21 Oct. 20, 1951 Michigan L, 0-21 Oct. 25, 1952 Ohio State W, 8-0 Oct. 24, 1953 Indiana W, 19-13 Nov. 6, 1954 Purdue W, 25-14 Oct. 15, 1955 Purdue T, 20-20 Nov. 3, 1956 Michigan L, 14-17 Oct. 19, 1957 Wisconsin W, 21-7 Oct. 25, 1958 Northwestern W, 26-20 Oct. 10, 1959 Michigan State W, 37-8 Oct. 22, 1960 Purdue L, 3-26 Oct. 21, 1961 Wisconsin W, 47-15 Oct. 27, 1962 Purdue L, 14-19 Oct. 24, 1964 Purdue L, 14-19 Oct. 24, 1964 Purdue L, 14-7 Oct. 25, 1968 Indiana L, 22-41 Oct. 28, 1967 Purdue L, 23-38 Oct. 25, 1969 | Oct. 21, 1944 | Purdue | _L, 7-26 |
| Oct. 11, 1947 Indiana W, 27-14 Oct. 16, 1948 Purdue L, 13-20 Oct. 15, 1949 Indiana W, 35-9 Oct. 21, 1950 Purdue W, 33-21 Oct. 20, 1951 Michigan L, 0-21 Oct. 25, 1952 Ohio State W, 8-0 Oct. 24, 1953 Indiana W, 19-13 Nov. 6, 1954 Purdue W, 25-14 Oct. 15, 1955 Purdue T, 20-20 Nov. 3, 1956 Michigan L, 14-17 Oct. 19, 1957 Wisconsin W, 21-7 Oct. 25, 1958 Northwestern W, 26-20 Oct. 10, 1959 Michigan State W, 37-8 Oct. 22, 1960 Purdue W, 21-14 Oct. 21, 1961 Wisconsin W, 47-15 Oct. 27, 1962 Purdue L, 3-26 Oct. 12, 1963 Indiana W, 37-26 Oct. 24, 1964 Purdue L, 14-7 Oct. 29, 1965 Purdue L, 14-7 Oct. 22, 1968 Northwestern L, 15-24 Oct. 25, 1969 Michigan State W, 19-18 Oct. 2 | Nov. 3, 1945 | Wisconsin | L, 7-27 |
| Oct. 16, 1948 Purdue L, 13-20 Oct. 15, 1949 Indiana W, 35-9 Oct. 21, 1950 Purdue W, 33-21 Oct. 20, 1951 Michigan L, 0-21 Oct. 25, 1952 Ohio State W, 8-0 Oct. 24, 1953 Indiana W, 19-13 Nov. 6, 1954 Purdue W, 25-14 Oct. 15, 1955 Purdue T, 20-20 Nov. 3, 1956 Michigan L, 14-17 Oct. 19, 1957 Wisconsin W, 21-7 Oct. 25, 1958 Northwestern W, 26-20 Oct. 10, 1959 Michigan State W, 37-8 Oct. 22, 1960 Purdue W, 21-14 Oct. 21, 1961 Wisconsin W, 47-15 Oct. 27, 1962 Purdue L, 3-26 Oct. 12, 1963 Indiana W, 37-26 Oct. 24, 1964 Purdue L, 14-19 Oct. 29, 1965 Purdue L, 14-7 Oct. 28, 1967 Purdue L, 22-41 Oct. 12, 1968 Indiana L, 3-24 Oct. 25, 1969 Michigan State W, 19-18 Oct. 28, 197 | | | L, O-7 |
| Oct. 15, 1949 Indiana W, 35-9 Oct. 21, 1950 Purdue W, 33-21 Oct. 20, 1951 Michigan L, 0-21 Oct. 25, 1952 Ohio State W, 8-0 Oct. 24, 1953 Indiana W, 19-13 Nov. 6, 1954 Purdue W, 25-14 Oct. 15, 1955 Purdue T, 20-20 Nov. 3, 1956 Michigan L, 14-17 Oct. 19, 1957 Wisconsin W, 21-7 Oct. 25, 1958 Northwestern W, 26-20 Oct. 10, 1959 Michigan State W, 37-8 Oct. 22, 1960 Purdue W, 21-14 Oct. 21, 1961 Wisconsin W, 47-15 Oct. 27, 1962 Purdue L, 3-26 Oct. 12, 1963 Indiana W, 37-26 Oct. 24, 1964 Purdue L, 14-19 Oct. 29, 1965 Purdue L, 14-7 Oct. 28, 1967 Purdue L, 22-41 Oct. 12, 1968 Indiana L, 3-24 Oct. 25, 1969 Michigan State W, 19-18 Oct. 27, 1971 Northwestern L, 3-28 Oct. 28 | | | W, 27-14 |
| Oct. 21, 1950 Purdue W, 33-21 Oct. 20, 1951 Michigan L, 0-21 Oct. 25, 1952 Ohio State W, 8-0 Oct. 24, 1953 Indiana W, 19-13 Nov. 6, 1954 Purdue W, 25-14 Oct. 15, 1955 Purdue T, 20-20 Nov. 3, 1956 Michigan L, 14-17 Oct. 19, 1957 Wisconsin W, 21-7 Oct. 25, 1958 Northwestern W, 26-20 Oct. 10, 1959 Michigan State W, 37-8 Oct. 22, 1960 Purdue W, 21-14 Oct. 21, 1961 Wisconsin W, 47-15 Oct. 27, 1962 Purdue L, 3-26 Oct. 12, 1963 Indiana W, 37-26 Oct. 24, 1964 Purdue L, 14-19 Oct. 29, 1965 Purdue L, 14-7 Oct. 28, 1967 Purdue L, 22-41 Oct. 12, 1968 Indiana L, 3-24 Oct. 25, 1969 Michigan State W, 19-18 Oct. 17, 1970 Purdue L, 3-24 Oct. 28, 1972 Michigan State T, 6-6 Oct. 28 | Oct. 16, 1948 | Purdue | L, 13-20 |
| Oct. 20, 1951 Michigan L, 0-21 Oct. 25, 1952 Ohio State W, 8-0 Oct. 24, 1953 Indiana W, 19-13 Nov. 6, 1954 Purdue W, 25-14 Oct. 15, 1955 Purdue T, 20-20 Nov. 3, 1956 Michigan L, 14-17 Oct. 19, 1957 Wisconsin W, 21-7 Oct. 25, 1958 Northwestern W, 26-20 Oct. 10, 1959 Michigan State W, 37-8 Oct. 22, 1960 Purdue W, 21-14 Oct. 21, 1961 Wisconsin W, 47-15 Oct. 27, 1962 Purdue L, 3-26 Oct. 12, 1963 Indiana W, 37-26 Oct. 24, 1964 Purdue L, 14-19 Oct. 29, 1965 Purdue L, 14-7 Oct. 28, 1967 Purdue L, 22-41 Oct. 12, 1968 Indiana L, 3-28 Oct. 25, 1969 Michigan State W, 19-18 Oct. 17, 1970 Purdue L, 3-24 Oct. 28, 1971 Northwestern L, 23-31 Oct. 20, 1973 Minnesota L, 23-31 Oct. | | | |
| Oct. 25, 1952 Ohio State W, 8-0 Oct. 24, 1953 Indiana W, 19-13 Nov. 6, 1954 Purdue W, 25-14 Oct. 15, 1955 Purdue T, 20-20 Nov. 3, 1956 Michigan L, 14-17 Oct. 19, 1957 Wisconsin W, 21-7 Oct. 25, 1958 Northwestern W, 26-20 Oct. 10, 1959 Michigan State W, 37-8 Oct. 22, 1960 Purdue W, 21-14 Oct. 21, 1961 Wisconsin W, 47-15 Oct. 27, 1962 Purdue L, 3-26 Oct. 12, 1963 Indiana W, 37-26 Oct. 24, 1964 Purdue L, 14-19 Oct. 9, 1965 Purdue L, 14-7 Oct. 22, 1966 Northwestern L, 15-24 Oct. 28, 1967 Purdue L, 22-41 Oct. 12, 1968 Indiana L, 3-38 Oct. 25, 1969 Michigan State W, 19-18 Oct. 17, 1970 Purdue L, 3-24 Oct. 28, 1971 Northwestern L, 23-31 Oct. 20, 1973 Minnesota L, 23-31 | | | |
| Oct. 24, 1953 Indiana W, 19-13 Nov. 6, 1954 Purdue W, 25-14 Oct. 15, 1955 Purdue T, 20-20 Nov. 3, 1956 Michigan L, 14-17 Oct. 19, 1957 Wisconsin W, 21-7 Oct. 25, 1958 Northwestern W, 26-20 Oct. 10, 1959 Michigan State W, 37-8 Oct. 22, 1960 Purdue W, 21-14 Oct. 21, 1961 Wisconsin W, 47-15 Oct. 27, 1962 Purdue L, 3-26 Oct. 12, 1963 Indiana W, 37-26 Oct. 24, 1964 Purdue L, 14-19 Oct. 9, 1965 Purdue L, 14-7 Oct. 22, 1966 Northwestern L, 15-24 Oct. 28, 1967 Purdue L, 22-41 Oct. 12, 1968 Indiana L, 3-38 Oct. 25, 1969 Michigan State W, 19-18 Oct. 9, 1971 Northwestern L, 3-24 Oct. 28, 1972 Michigan State T, 6-6 Oct. 20, 1973 Minnesota L, 23-31 Oct. 12, 1974 Northwestern W, 35-10 | | | |
| Nov. 6, 1954 Purdue W, 25-14 Oct. 15, 1955 Purdue T, 20-20 Nov. 3, 1956 Michigan L, 14-17 Oct. 19, 1957 Wisconsin W, 21-7 Oct. 25, 1958 Northwestern W, 26-20 Oct. 10, 1959 Michigan State W, 37-8 Oct. 22, 1960 Purdue W, 21-14 Oct. 21, 1961 Wisconsin W, 47-15 Oct. 27, 1962 Purdue L, 3-26 Oct. 12, 1963 Indiana W, 37-26 Oct. 24, 1964 Purdue L, 14-19 Oct. 9, 1965 Purdue L, 14-7 Oct. 22, 1966 Northwestern L, 15-24 Oct. 28, 1967 Purdue L, 22-41 Oct. 12, 1968 Indiana L, 34-38 Oct. 25, 1969 Michigan State W, 19-18 Oct. 9, 1971 Northwestern L, 3-24 Oct. 28, 1972 Michigan State T, 6-6 Oct. 20, 1973 Minnesota L, 23-31 Oct. 12, 1974 Northwestern W, 35-10 | | | |
| Oct. 15, 1955 Purdue T, 20-20 Nov. 3, 1956 Michigan L, 14-17 Oct. 19, 1957 Wisconsin W, 21-7 Oct. 25, 1958 Northwestern W, 26-20 Oct. 10, 1959 Michigan State W, 37-8 Oct. 22, 1960 Purdue W, 21-14 Oct. 21, 1961 Wisconsin W, 47-15 Oct. 27, 1962 Purdue L, 3-26 Oct. 12, 1963 Indiana W, 37-26 Oct. 24, 1964 Purdue L, 14-19 Oct. 9, 1965 Purdue L, 14-7 Oct. 22, 1966 Northwestern L, 15-24 Oct. 28, 1967 Purdue L, 22-41 Oct. 12, 1968 Indiana L, 34-38 Oct. 25, 1969 Michigan State W, 19-18 Oct. 9, 1971 Northwestern L, 3-24 Oct. 28, 1972 Michigan State T, 6-6 Oct. 20, 1973 Minnesota L, 23-31 Oct. 12, 1974 Northwestern W, 35-10 | | | |
| Nov. 3, 1956 Michigan L, 14-17 Oct. 19, 1957 Wisconsin W, 21-7 Oct. 25, 1958 Northwestern W, 26-20 Oct. 10, 1959 Michigan State W, 37-8 Oct. 22, 1960 Purdue W, 21-14 Oct. 21, 1961 Wisconsin W, 47-15 Oct. 27, 1962 Purdue L, 3-26 Oct. 12, 1963 Indiana W, 37-26 Oct. 24, 1964 Purdue L, 14-19 Oct. 9, 1965 Purdue L, 14-7 Oct. 22, 1966 Northwestern L, 15-24 Oct. 28, 1967 Purdue L, 22-41 Oct. 12, 1968 Indiana L, 34-38 Oct. 25, 1969 Michigan State W, 19-18 Oct. 17, 1970 Purdue L, 3-24 Oct. 9, 1971 Northwestern L, 3-28 Oct. 28, 1972 Michigan State T, 6-6 Oct. 20, 1973 Minnesota L, 23-31 Oct. 12, 1974 Northwestern W, 35-10 | | | |
| Oct. 19, 1957 Wisconsin | | | |
| Oct. 25, 1958 Northwestern W, 26-20 Oct. 10, 1959 Michigan State W, 37-8 Oct. 22, 1960 Purdue W, 21-14 Oct. 21, 1961 Wisconsin W, 47-15 Oct. 27, 1962 Purdue L, 3-26 Oct. 12, 1963 Indiana W, 37-26 Oct. 24, 1964 Purdue L, 14-19 Oct. 9, 1965 Purdue L, 14-7 Oct. 22, 1966 Northwestern L, 15-24 Oct. 28, 1967 Purdue L, 22-41 Oct. 12, 1968 Indiana L, 34-38 Oct. 25, 1969 Michigan State W, 19-18 Oct. 17, 1970 Purdue L, 3-24 Oct. 9, 1971 Northwestern L, 3-28 Oct. 28, 1972 Michigan State T, 6-6 Oct. 20, 1973 Minnesota L, 23-31 Oct. 12, 1974 Northwestern W, 35-10 | | | |
| Oct. 10, 1959 Michigan State W, 37-8 Oct. 22, 1960 Purdue W, 21-14 Oct. 21, 1961 Wisconsin W, 47-15 Oct. 27, 1962 Purdue L, 3-26 Oct. 12, 1963 Indiana W, 37-26 Oct. 24, 1964 Purdue L, 14-19 Oct. 9, 1965 Purdue L, 14-7 Oct. 22, 1966 Northwestern L, 15-24 Oct. 28, 1967 Purdue L, 22-41 Oct. 12, 1968 Indiana L, 34-38 Oct. 25, 1969 Michigan State W, 19-18 Oct. 17, 1970 Purdue L, 3-24 Oct. 9, 1971 Northwestern L, 3-28 Oct. 28, 1972 Michigan State T, 6-6 Oct. 20, 1973 Minnesota L, 23-31 Oct. 12, 1974 Northwestern W, 35-10 | · · · · · · · · · · · · · · · · · · · | | |
| Oct. 22, 1960 Purdue W, 21-14 Oct. 21, 1961 Wisconsin W, 47-15 Oct. 27, 1962 Purdue L, 3-26 Oct. 12, 1963 Indiana W, 37-26 Oct. 24, 1964 Purdue L, 14-19 Oct. 9, 1965 Purdue L, 14-7 Oct. 22, 1966 Northwestern L, 15-24 Oct. 28, 1967 Purdue L, 22-41 Oct. 12, 1968 Indiana L, 34-38 Oct. 25, 1969 Michigan State W, 19-18 Oct. 17, 1970 Purdue L, 3-24 Oct. 9, 1971 Northwestern L, 3-28 Oct. 28, 1972 Michigan State T, 6-6 Oct. 20, 1973 Minnesota L, 23-31 Oct. 12, 1974 Northwestern W, 35-10 | | | |
| Oct. 21, 1961Wisconsin | | | |
| Oct. 27, 1962 Purdue L, 3-26 Oct. 12, 1963 Indiana W, 37-26 Oct. 24, 1964 Purdue L, 14-19 Oct. 9, 1965 Purdue L, 14-7 Oct. 22, 1966 Northwestern L, 15-24 Oct. 28, 1967 Purdue L, 22-41 Oct. 12, 1968 Indiana L, 34-38 Oct. 25, 1969 Michigan State W, 19-18 Oct. 17, 1970 Purdue L, 3-24 Oct. 9, 1971 Northwestern L, 3-28 Oct. 28, 1972 Michigan State T, 6-6 Oct. 20, 1973 Minnesota L, 23-31 Oct. 12, 1974 Northwestern W, 35-10 | | | |
| Oct. 12, 1963Indiana | | | |
| Oct. 24, 1964Purdue | | | |
| Oct. 9, 1965 Purdue | | | |
| Oct. 22, 1966 Northwestern L, 15-24 Oct. 28, 1967 Purdue L, 22-41 Oct. 12, 1968 Indiana L, 34-38 Oct. 25, 1969 Michigan State W, 19-18 Oct. 17, 1970 Purdue L, 3-24 Oct. 9, 1971 Northwestern L, 3-28 Oct. 28, 1972 Michigan State T, 6-6 Oct. 20, 1973 Minnesota L, 23-31 Oct. 12, 1974 Northwestern W, 35-10 | | | |
| Oct. 28, 1967 Purdue L, 22-41 Oct. 12, 1968 Indiana L, 34-38 Oct. 25, 1969 Michigan State W, 19-18 Oct. 17, 1970 Purdue L, 3-24 Oct. 9, 1971 Northwestern L, 3-28 Oct. 28, 1972 Michigan State T, 6-6 Oct. 20, 1973 Minnesota L, 23-31 Oct. 12, 1974 Northwestern W, 35-10 | | | - |
| Oct. 12, 1968Indiana | | | |
| Oct. 25, 1969Michigan StateW, 19-18 Oct. 17, 1970PurdueL, 3-24 Oct. 9, 1971NorthwesternL, 3-28 Oct. 28, 1972Michigan StateT, 6-6 Oct. 20, 1973MinnesotaL, 23-31 Oct. 12, 1974NorthwesternW, 35-10 | | | ' |
| Oct. 17, 1970Purdue | | | |
| Oct. 9, 1971NorthwesternL, 3-28 Oct. 28, 1972Michigan StateT, 6-6 Oct. 20, 1973MinnesotaL, 23-31 Oct. 12, 1974NorthwesternW, 35-10 | | | |
| Oct. 28, 1972Michigan StateT, 6-6 Oct. 20, 1973MinnesotaL, 23-31 Oct. 12, 1974NorthwesternW, 35-10 | | | |
| Oct. 20, 1973Minnesota L, 23-31 Oct. 12, 1974Northwestern W, 35-10 | | | |
| Oct. 12, 1974NorthwesternW, 35-10 | | | |
| | | | |
| 300. <i>E3,</i> 1713MIIIIIE3000L, 1°31 | | | |
| | | | , , 51 |

| Date | _Opponent | Result |
|------------------|------------------|--------------|
| | Indiana | |
| | _Ohio State | |
| | Purdue | |
| | Minnesota | |
| Oct. 18, 1980 | Northwestern | W, 25-3 |
| Oct. 10, 1981 | Indiana | |
| | Northwestern | |
| | Northwestern | |
| Sept. 29, 1984 _ | | W, 21-16 |
| | _Michigan State_ | |
| Oct. 11, 1986 | Wisconsin | W, 17-6 |
| Oct. 24, 1987 | Purdue | W, 38-14 |
| Oct. 8, 1988 | Wisconsin | W, 31-6 |
| Oct. 21, 1989 | _Michigan | _L, 12-26 |
| Oct. 27, 1990 | _Northwestern | _W, 56-14 |
| Oct. 19, 1991 | | W, 24-21 |
| | Purdue | |
| | | |
| | _Indiana | |
| Oct. 14, 1995 | _Indiana | _W, 22-13 |
| Oct. 5, 1996 | _Michigan State_ | W, 37-30 |
| Oct. 25, 1997 | _Indiana | _W, 62-0 |
| | _Northwestern | |
| Oct. 23, 1999 | _Indiana | _L, 31-38 |
| Oct. 7, 2000 | _Michigan State | _W, 21-16 |
| Sept. 29, 2001 _ | _Penn State | _W, 24-18 |
| Oct. 5, 2002 | Purdue | _W, 31-28 |
| Oct. 4, 2003 | _Michigan | _W, 30-27 |
| | _Michigan State | |
| Oct. 1, 2005 | IIIinois | _W, 35-7 |
| Oct. 7, 2006 | Purdue | W, 47-17 |
| | Indiana | |
| Sept. 27, 2008_ | _Northwestern | _L, 17-22 |
| Oct. 10, 2009 | _Michigan | _W, 30-28 |
| Oct. 2, 2010 | _Penn State | _W, 24-3 |
| | _Northwestern | |
| | _Minnesota | |
| Oct. 5, 2013 | _Michigan State | _L, 14-26 |
| Oct. 11, 2014 | Indiana | _W, 45-29 |
| Oct. 10, 2015 | IIIinois | _W, 29-20 |
| Oct. 1, 2016 | _Northwestern | _L, 31-38 |
| Oct. 7, 2017 | IIIinois | _W, 45-16 |
| Oct. 20, 2018 | Maryland | _W, 23-0 |
| Oct. 19, 2019 | Purdue | _W, 26-20 |
| Oct. 16 2021 | Purdue | _L, 7-24 |
| Totals | | _60-44-5 |
| | | |

Homecoming Record vs. All Opponents

| Homecoming Re | COIU VS. A |
|-----------------|---------------------|
| Opponent | _W-L - T |
| Illinois | _7-5-2 |
| Indiana | _10-5-1 |
| Iowa State | _3-1-0 |
| Maryland | _1-0-0 |
| Michigan | _2-3-0 |
| Michigan State_ | _6-1-1 |
| Minnesota | _7-9-0 |
| Nebraska | _0-1-0 |
| Northwestern | _7-4-0 |
| Ohio State | _1-1-0 |
| Penn State | _3-0-0 |
| Purdue | _7-11-1 |
| Wisconsin | _6-3-0 |
| Totals | _60-44-5 |
| | |



The wedding venue of your CLACAINS.

Celebrate your love in one of our elegant indoor and outdoor venues, including a magnificent ballroom and a picturesque garden. From wedding venue design and décor to menu selection and a host of intangible extras, we'll be at your side, ensuring a seamless event.



www.thehotelatkirkwood.com 319-848-8700 | Cedar Rapids, Iowa

IOWA OFFENSIVE DEPTH CHART

| WR | | ARLAND BRUCE, IV Nico Ragaini | 5-10, 198, SO. 6-0, 196, Sr. |
|----|--------------|--|--|
| TE | | SAM LAPORTA Luke Lachey | 6-4, 249, SR. 6-6, 252, So. |
| LT | | MASON RICHMAN Jack Plumb | 6-6, 308, SO. 6-7, 297, Sr. |
| LG | | NICK DEJONG Tyler Elsbury | 6-6, 300, JR. 6-5, 308, So. |
| С | | LOGAN JONES Michael Myslinski | 6-3, 283, SO. 6-3, 287, R-Fr. |
| RG | | BEAU STEPHENS Matt Fagan | 6-6, 307, R-FR. 6-5, 296, Sr. |
| RT | | CONNOR COLBY Jack Plumb | 6-6. 308, SO. 6-7, 297, Sr. |
| WR | 14 0 | BRODY BRECHT Diante Vines | 6-4, 217, R-FR. 6-0, 198, So. |
| QB | 7 or 8 | SPENCER PETRAS ALEX PADILLA | 6-5, 231, SR. 6-1, 200, JR. |
| RB | 25 4 2 | GAVIN WILLIAMS Leshon Williams Kaleb Johnson | 6-0, 214, SO. 5-10, 210, So. 6-0, 212, Fr. |
| FB | | MONTE POTTEBAUM Turner Pallissard | 6-1, 244, SR. 6-0, 243, Sr. |







NORTHWESTERN OFFENSIVE STARTERS

| OL | 68 | JOSH PRIEBE | 6-5, 308, JR. |
|----|-----------|--------------------------|----------------|
| OL | 69 | CHARLIE SCHMIDT | 6-4, 308, SR. |
| OL | 75 | VINCENT PICOZZI | 6-4, 310, GR. |
| OL | 76 | ETHAN WIEDERKEHR | 6-5, 295, GR. |
| OL | 77 | PETER SKORONSKI | 6-4, 315, JR. |
| QB | 10 | BRENDAN SULLIVAN | 6-3, 212, SO. |
| RB | 26 | EVAN HULL | 5-11, 210, JR. |
| WR | 88 | MARSHALL LANG | 6-4, 235, JR. |
| WR | 6 | MALIK WASHINGTON | 5-9, 192, SR. |
| WR | 80 | DONNY NAVARRO III | 5-11, 185, SR. |
| TE | 87 | THOMAS GORDON | 6-5, 240, JR. |

NORTHWESTERN DEFENSIVE STARTERS

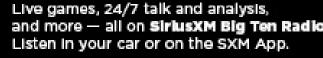
| DE | 41 | JAYLEN PATE | 6-3, 255, GR. |
|----|-----------|--------------------------|------------------|
| DL | 46 | DEVIN O'ROURKE | 6-6, 265, SR. |
| DL | 97 | SEAN MCLAUGHLIN | 6-6, 275, JR. |
| DL | 99 | ADETOMIWA ADEBAWO | RE 6-2, 280, SR. |
| LB | 32 | BRYCE GALLAGHER | 6-2, 240, JR. |
| LB | 34 | XANDER MUELLER | 6-3, 235, JR. |
| LB | 57 | GREYSON METZ | 6-3, 216, JR. |
| DB | 24 | ROD HEARD II | 5-11, 185, JR. |
| DB | 11 | A.J. HAMPTON JR. | 5-11, 180, SR. |
| DB | 9 | JEREMIAH LEWIS | 6-1, 190, RS SR. |
| DB | 2 | CAMERON MITCHELL | 6-0, 195, JR. |

NORTHWESTERN SPECIAL TEAMS STARTERS

| PK | 90 | ADAM STAGE | 5-11, 195, GR. |
|----|----|--------------------------|----------------|
| PT | 47 | LUKE AKERS | 6-1, 180, JR. |
| PR | 80 | DONNY NAVARRO III | 5-11, 185, SR. |
| KR | 26 | EVAN HULL | 5-11, 210, JR. |











WE ARE PROUD TO SUPPORT

ALBIA Brian Lindberg **CENTERVILLE**

JOHNSTON Dylan Michael

URBANDALE Monica Hoover

Mike Miller

Dillon Kimberley

AMES Mike Dolan **DAVENPORT** Holly Cochran **MASON CITY** Dakota Fix

VAN METER

Jon Murrell

ANKENY Rod Brannan

Ilya Syrchin

Kyle Reeves

DES MOINES

MUSCATINE Walton Ponce **Brian Gordon**

BURLINGTON

FAIRFIELD Ryan Holthus

WATERLOO MOUNT PLEASANT Jeff Gudenkauf

Diane Boyd

Steve Engberg

WAUKEE

CEDAR RAPIDS

Davis Chaudron

OTTUMWA Marvin Boyer

WEST DES MOINES

Angie Redington

Don Fuller

Zach Moore

FORT DODGE

SIOUX CITY Denise Melo Joe Yamen

We're your Shield. We're your Shelter. ShelterInsurance.com • 1-800-SHELTER

IOWA DEFENSIVE DEPTH CHART

| LE | | JOHN WAGGONER Ethan Hurkett | 6-5, 267, SR. 6-3, 252, So. |
|--------------|----|------------------------------|---------------------------------|
| <u></u> | | | 3 3, 232, 33 |
| LT | 99 | NOAH SHANNON | 6-0, 289, SR. |
| | 91 | Lukas Van Ness | 6-5, 275, So. |
| DT | 85 | LOGAN LEE | 6-5, 275, JR. |
| RT | 50 | Louie Stec | 6-0, 268, Jr. |
| | 13 | JOE EVANS | 6-2, 246, SR. |
| RE | | Deontae Craig | 6-3, 266, So. |
| 0.1011 | 20 | CEDACTIAN CACTOO | E 44 207 ID |
| CASH/ LEO | | SEBASTIAN CASTRO Logan Klemp | 5-11, 207, JR. 6-2, 235, Sr. |
| LLU | 40 | Logan Kienip | 0-Z, Z33, 31. |
| | 31 | JACK CAMPBELL | 6-5, 246, SR. |
| MLB | 34 | Jay Higgins | 6-2, 229, Jr. |
| | 44 | SETH BENSON | 6-0, 232, SR. |
| WLB | 37 | Kyler Fisher | 5-11, 229, Jr. |
| | 3 | COOPER DEJEAN | 6-1, 209, SO. |
| LC | 16 | Jamison Heinz | 6-0, 205, So. |
| | 26 | KAEVON MERRIWEATHE | FR 6-0, 212, SR |
| SS | 7 | Reggie Bracy | 6-0, 209, Jr. |
| | 30 | QUINN SCHULTE | 6-1, 208, JR. |
| FS | 1 | Xavier Nwankpa | 6-2, 201, Fr. |
| | 33 | RILEY MOSS | 6-1, 193, SR. |
| RC | 6 | TJ Hall | 6-0, 183, Fr. |
| | | | |

GET DEALS. HyVeedeal\$.com





Same-day, next-day, and evening appointments available

To schedule an appointment:

- → 319-384-7070
- → uihc.org/sports-medicine



IOWA SPECIAL TEAMS DEPTH CHART

| PK | 18 1 | DREW STEVENS Aaron Blom | 6-0, 180, FR. 5-11, 189, So. |
|----|---------|-----------------------------------|---------------------------------|
| PT | 9 | TORY TAYLOR | 6-4, 230, JR. |
| Н | 9 | TORY TAYLOR | 6-4, 230, JR. |
| LS | 39 | LUKE ELKIN | 6-1, 227, SO. |
| PR | 10 3 | ARLAND BRUCE, IV Cooper DeJean | 5-10, 198, SO. 6-1, 209, So. |
| KR | | KALEB JOHNSON Gavin Williams | 6-0, 212, FR. 6-0, 214, So. |

2022 HAWKEYE HUDDLES

The National I-Club hosts free, pre-game receptions prior to all away football games and prior to any Bowl game. The Hawkeye Huddles are free and open to all Hawkeye fans and can include cash refreshments, snacks, door prizes, Hawkeye DJ, Herky, and the lowa Cheerleaders. For more details on our huddles and other Hawkeye events visit jointheiclub.com.

at PURDUE

Saturday, November 5
Rankin Track & Field Complex
West Lafayette, Ind.
Time - TBA

at MINNESOTA

Saturday, November 19 The Graduate Hotel - Minneapolis, Minn. Time - TBA



MINNESOTA

NOVEMBER 19





LIVE COLLEGE FOOTBALL IN THE PALM OF YOUR HAND

DOWNLOAD & LISTEN NOW

Never miss a minute of the action!



- Moon Family Head Football Coach - KIRK FERENTZ



BRIAN FERENTZ

OFFENSIVE COORDINATOR/ QUARTERBACKS

LEVAR WOODS

SPECIAL TEAMS COORDINATOR

KELVIN BELL

DEFENSIVE LINE

KELTON COPELAND

WIDE RECEIVERS

JAY NIEMANN

ASSISTANT DEFENSIVE LINE/ DEFENSIVE RECRUITING COORDINATOR

RAIMOND BRAITHWAITE

DIRECTOR, STRENGTH & CONDITIONING

PHIL PARKER

DEFENSIVE COORDINATOR/ SECONDARY

GEORGE BARNETT

OFFENSIVE LINE

LADELL BETTS

RUNNING BACKS

ABDUL HODGE

TIGHT ENDS/FULLBACKS

SETH WALLACE

ASSISTANT DEFENSIVE COORDINATOR/ LINEBACKERS

COACHING RECORDS

FERENTZ AT IOWA (YRS.): 181-114 (24TH) OVERALL RECORD (YRS.): 193-135 (27TH)

SHOP NOW



When you take a closer look, you'll discover the many connections you have to corn. And those connections translate into wins for you, wins for farmers and wins for all lowans.

LET'S SEE YOUR WINS.

Grilling a corn-fed steak, saving money at the pump, grabbing beers with your friends, cheering on the Hawkeyes – we want to see YOUR wins.



Share a photo or video to social with **#iowanswin** for some corny giveaways.





- Dan & Susan Jones Family Head Football Coach - PAT FITZGERALD



MIKE BAJAKIAN

OFFENSIVE COORDINATOR/ QUARTERBACKS

KURT ANDERSON

OFFENSIVE LINE

>

JEFF GENYK

SPECIAL TEAMS COORDINATOR/ TIGHT ENDS

MATT MACPHERSON

ASSOCIATE HEAD COACH/ DEFENSIVE BACKS

DENNIS SPRINGER

WIDE RECEIVERS

JAY HOOTEN

DIRECTOR OF SPORTS PERFORMANCE FOR FOOTBALL

JIM O'NEIL

DEFENSIVE COORDINATOR

LOU AYENI

RUNNING BACKS/
RECRUITING COORDINATOR

MARTY LONG

DEFENSIVE LINE

TIM MCGARIGLE

LINEBACKERS

RYAN SMITH

CORNERBACKS

FITZGERALD COACHING RECORDS


SCHOOL RECORD (YRS.): 110-96 (17TH)
OVERALL RECORD (YRS.): 110-96 (17TH)











THIS WEEK IN THE BIG TEN

#2/2 Ohio State at #13/13 Penn State (11 a.m., FOX)
Rutgers at Minnesota (1:30 p.m., BTN)
Northwestern at Iowa (2:35 p.m., ESPN2)
#17/18 Illinois at Nebraska (2:30 p.m., ABC)
Michigan State at #4/4 Michigan (6:30 p.m., ABC)

NEXT WEEK IN THE BIG TEN

Iowa at Purdue (TBA)

Michigan State at #17/18 Illinois (TBA)

Minnesota at Nebraska (TBA)

Maryland at Wisconsin (TBA)

#13/13 Penn State at Indiana (TBA)

#2/2 Ohio State at Northwestern (11 a.m., ABC)

#4/4 Michigan at Rutgers (6:30 p.m., BTN)

LAST WEEK IN THE BIG TEN

#2/2 Ohio State 54, Iowa 10
Rutgers 24, Indiana 17
Maryland 31, Northwestern 24
Wisconsin 35, Purdue 24
#16/16 Penn State 45, Minnesota 17

All times are Central and subject to change Rankings are AP/USA Today AFCA Coaches Poll



LET'S SEE YOUR WINS.

Grilling a corn-fed steak, saving money at the pump, grabbing beers with your friends, cheering on the Hawkeyes – we want to see YOUR wins.







When you are in the Iowa City and Cedar Rapids area, we encourage you to SUPPORT THE BUSINESSES THAT SUPPORT THE HAWKEYES!




3601 Mt Vernon Rd SE, Cedar Rapids, IA 52403 optionsexteriors.com (319) 343-6376



7725 Kirkwood Boulevard SW, Cedar Rapids thehotelatkirkwood.com 877.751.5111



Skogman Realty 2530 Corridor Way, Ste. 302, Coralville jillarmstrong.com • jill@jillarmstrong.com



2022 BIG TEN STANDINGS

| EAST | OVERALL RECORD | CONFERENCE RECORD |
|-------------------|-------------------|-------------------|
| #4/4 Michigan | 7-0 | 4-0 |
| #2/2 Ohio State | 7-0 | 4-0 |
| #13/13 Penn State | 6-1 | 3-1 |
| Maryland | 6-2 | 3-2 |
| Rutgers | 4-3 | 1-3 |
| Michigan State | 3-4 | 1-3 |
| Indiana | 3-5 | 1-4 |
| WEST | | |
| #17/18 Illinois | 6-1 | 3-1 |
| Purdue | 5-3 | 3-2 |
| Nebraska | 3-4 | 2-2 |
| Wisconsin | 4-4 | 2-3 |
| Minnesota | 4-3 | 1-3 |
| lowa | 3-4 | 1-3 |
| Northwestern | 1-6 | 1-3 |

Rankings are AP/USA Today Sports AFCA Coaches Poll







WHEN IN THE DES MOINES AREA,
PLEASE VISIT ONE OF OUR DES MOINES
BUSINESS PARTNERS



www.comchoicecu.org



ATTORNEYS AT LAW

300 Walnut Street, Suite 140 Des Moines, IA 50309 515.875.4868 www.carrlawiowa.com



Waukee or Altoona
"Windsor Windows found exclusively at Gilcrest Jewett"
Window Supplier | Gilcrest/Jewett Supply (gilcrestjewett.com)

AP TOP 25 STANDINGS

| | - Team - | - Record - | - Previous - |
|----|----------------------|------------|--------------|
| 1 | Georgia | 7-0 | 1 |
| 2 | Ohio State | 7-0 | 2 |
| 3 | Tennessee | 7-0 | 3 |
| 4 | Michigan | 7-0 | 4 |
| 5 | Clemson | 8-0 | 5 |
| 6 | Alabama | 7-1 | 6 |
| 7 | TCU | 7-0 | 8 |
| B | Oregon | 6-1 | 10 |
| 9 | Oklahoma State | 6-1 | 11 |
| 10 | USC | 6-1 | 12 |
| 10 | Wake Forest | 6-1 | 13 |
| 12 | UCLA | 6-1 | 9 |
| 13 | Penn State | 6-1 | 16 |
| 14 | Utah | 5-2 | 15 |
| 15 | Ole Miss | 7-1 | 7 |
| 16 | Syracuse | 6-1 | 14 |
| 17 | Illinois | 6-1 | 18 |
| 18 | LSU | 6-2 | NR |
| 19 | Kentucky | 5-2 | NR |
| 20 | Cincinnati | 6-1 | 21 |
| 21 | North Carolina | 6-1 | 22 |
| 22 | Kansas State | 5-2 | 17 |
| 23 | Tulane | 7-1 | 25 |
| 24 | North Carolina State | 5-2 | 23 |
| 25 | South Carolina | 5-2 | NR |
| | | | |

Others Receiving Votes: Texas 38, Liberty 35, Oregon State 25, Mississippi State 10, Maryland 8, Troy 3, UTSA 1, Arkansas 1, Washington 1, Florida State 1



FOLLOW YOUR FAVORITE SCHOOL DURING THE 2022-23 SEASON



THEDIRECTORSCUP.COM

