GAME DAY PUBLICATION





#17/12 IOWA at NEBRASKA











YOU MIGHT THINK IOWA GROWS CORN, BUT THE TRUTH IS


CORN GROWS IOWA

Iowa Corn takes pride in sponsoring the Iowa Corn Cy-Hawk Series for the love of the game. It's a tribute to the hardworking student athletes who inspire us all performing on the field and in the classroom with their fields of study. Just like Iowa's hardworking farmers who work in their fields to produce some of the best corn in the world!

Bragging rights aside, countless households across this great state remain united, despite being divided to cheer for the Hawkeyes or Cyclones. As corn farmers, no matter who wins, we are the champs because we get to share our message and passion for what we do with people across the state and around the country.

Growing up in Iowa, it doesn't matter which side you are on. You're part of a tradition that brings everyone together for something bigger than just a game. Iowa Corn is the proud sponsor of the Cy-Hawk Series to promote all the goodness that comes from Iowa corn-all 4,000 products and counting.

For more information on the Iowa Corn Cy-Hawk Series, go to www.iowacorn.org/education/cy-hawk-series/.



#17/12 IOWA AT NEBRASKA





When: Friday, November 26

Time: 12:30 p.m.

TV: BTN

Radio: Hawkeye Radio Network

Site: Memorial Stadium

Lincoln, Nebraska

Series: Nebraska leads, 29-19-3

Iowa at Lincoln: 6-15-1

Current Streak: Iowa - 6

Last Meeting: Iowa won 26-20

(11/27/2020)



ROSTER

GAME NOTES



ROSTER

GAME NOTES



>



ROOFTOP RESTAURANT AND BAR IN IOWA

WWW.VUEROOFTOP-IC.COM





WWW.AUTHENTIC-BRAND.COM






FACEBOOK

HAWKEYEFOOTBALL















IOWA'S SCHEDULE & RESULTS

9-2



6-2 - Big Ten -

1	AI	1
· W	W	

			Big 10h	
	Ш	#17/17 INDIANA	2:30 P.M.	W
	T	SEPT. 4	(BTN)	34-6
3	GT/AIT	#7/8 IOWA STATE	3:30 P.M.	W
	174	SEPT. 11 (IOWA CORN CY-HAWK SERIES)	(ABC)	27-17
• 60	(Free	KENT STATE	2:30 P.M.	W
	KENT'STATE.	 SEPT. 18	(BTN)	30-7
	60 65	COLORADO STATE	2:30 P.M.	W
		SEPT. 25 (FAMILY WEEKEND)	(FS1)	24-14
3		MARYLAND	7 P.M.	W
		<u>-</u> ОСТ. 1	 (FS1)	51-14
		#4/4 PENN STATE	3 P.M.	W
		— ОСТ. 9	(FOX)	23-20
	7 -)	PURDUE	2:30 P.M.	(L)
		OCT. 16 (HOMECOMING)	(ABC)	7-24
3		WISCONSIN	11 A.M.	(L)
•		— ОСТ. 30	(ESPN)	7-27
3	N	NORTHWESTERN	6 P.M.	W
3		NOV. 6	(BTN)	17-12
•		MINNESOTA	2:30 P.M.	W
25		 NOV. 13	(BTN)	27-22
•	77	ILLINOIS	1 P.M.	W
		— NOV. 20 (SENIOR DAY)	 (FS1)	33-23
3		NEBRASKA	12:30 P.M.	
,				

(BTN)

NOV. 26





Huvee Plus

PREMIUM MEMBERSHIP

Sign up today! hy-vee.com/plus





Official Grocery Partner of the Iowa Hawkeyes

NEBRASKA'S SCHEDULE & RESULTS

3-8



1-7- Big Ten -



			- Big Ten -	•
-at-		ILLINDIS — AUG. 28	12:20 P.M. (FOX)	22-30
- 2S		FORDHAM — SEPT. 4	11 A.M. (BTN)	W 52-7
- 2s		BUFFALO SEPT. 11	2:30 P.M. (BTN)	W 23-3
-at-	Q	#3/3 OKLAHOMA 	11 A.M. (FOX)	L 16-23
-at-	Sally.	#20/21 MICHIGAN STATE SEPT. 25	6 P.M. (FS1)	L 20-23 OT
- 2S		NORTHWESTERN OCT. 2	6:30 P.M. (BTN)	W 56-7
- vs		# 9/8 MICHIGAN OCT. 9	6:30 P.M. (ABC)	L 29-32
-at-		MINNESOTA OCT. 16	11 A.M. (ESPN2)	L 23-30
- 2S	57	PURDUE — OCT. 30	2:30 P.M. (ESPN2)	L 23-28
- vs	DHOSTATE	#6/5 OHIO STATE	11 A.M. (FOX)	L 17-26
-at-		#19/20 WISCONSIN	2:30 P.M. (ABC)	L 28-35
- ss	133	#17/12 IOWA	12:30 P.M.	

GAME TIMES ARE CENTRAL & SUBJECT TO CHANGE RANKINGS ARE AP/USA TODAY SPORTS AFCA COACHES POLLS



NOV. 26

THE OFFICIAL FRY OF HAWKEYE ATHLETICS



(BTN)





America Needs Farmers

Join our team. Support America's farmers.



www.AmericanNeedsFarmers.org

TEAM STATISTICAL COMPARISON





Obbonents



#17/12 IOWA HAWKEYES

(

NEBRASKA CORNHUSKERS

Nebraska

	Iowa	Opponents
OFFENSE		
Points Per Game	25.5	16.9
Yards Per Game	293.2	314.6
Total Yards	3225	3461
Touchdowns	32	20
_		
RUSHING		
Total Yards	1268	1140
Avg. Per Game	115.3	103.6
Touchdowns	16	7
_		
PASSING		
Total Yards	1957	2321
Comp-Att-Int	171-309-7	211-390-21
Avg. Per Game	177.9	211.0
Touchdowns	11	13
_		
RETURNS		
Kickoff: Avg. Yards	26.1	17.3
Punt: Avg. Yards	8.3	3.3
_		
KICKING		
Net Punt Avg.	41.1	36.9
FG: Good-Attempts	18-21	16-19
_		
MISCELLANEOU	S	
Fumbles-Lost	9-6	9-5
Penalties-Yards	44-390	75-603
3rd Down Pct.	33%	36%
_		
SCORE BY OUAR	TERS	

	Nebraska	Opponents
OFFENSE		
Points Per Game	285	22.2
Yards Per Game	458.5	366.2
Total Yards	5044	4028
Touchdowns	42	29
-		
RUSHING		
Total Yards	2045	1577
Avg. Per Game	185.9	143.4
Touchdowns	28	11
_		
PASSING		
Total Yards	2999	2451
Comp-Att-Int	199-320-10	248-377-10
Avg. Per Game	272.6	222.8
Touchdowns	14	14
_		
RETURNS		
Kickoff: Average	15.6	25.4
Punt: Average	2.7	8.8
_		
KICKING		
Net Punt Average	e 36.5	41.8
FG: Good-Attemp	ts 8-16	12-23
_		
MISCELLANEO	US	
Fumbles-Lost	14-6	8-2
Penalties-Yards	58-490	57-527
3rd Down Pct.	41%	38%

SCORE BY QUARTERS

 Team
 1st
 2nd
 3rd
 4th
 OT
 Total

 Iowa
 46
 114
 64
 56
 0
 280

 Opponents
 61
 60
 25
 40
 0
 186

SCORE BY QUARTERS

 Team
 1st
 2nd
 3rd
 4th
 OT
 Total

 Nebraska
 48
 97
 87
 82
 0
 314

 Opponents
 37
 92
 59
 53
 0
 244









LIVE COLLEGE FOOTBALL IN THE PALM OF YOUR HAND

DOWNLOAD & LISTEN NOW

Never miss a minute of the action!

PASSING LEADERS





ALEX PADILLA

>

Comp-Att-INT: 39-83-1

Yards: 522

Touchdowns: 2

Completion %: 58.3

Yards Per Game: 74.6

DEUCE HOGAN

Comp-Att-INT: 1-1-0

Yards: 2

Touchdowns: 0

Completion %: 100.0

Yards Per Game: 2.0

Total Yards

58.3

Completion %

158.9

Yards Per Game

9/4

Passing/Rushing TDs



WE TACKLE THE DRIVING...

so you can keep your head in the game.







RUSHING LEADERS





IVORY KELLY-MARTIN

>

Attempts: 44 Yards: 190

Yards Per Carry: 4.3 Yards Per Game: 23.8

Touchdowns: 1

GAVIN WILLIAMS

Attempts: 31 **Yards: 141**

Yards Per Carry: 4.5 Yards Per Game: 12.8

Touchdowns: 0

Attempts

Rushing/Receiving TDs

Yards Per Carry

85.9

Yards Per Game

TUVOC PLUS PREMIUM MEMBERSHIP











SAME DAY DELIVERY

on in-stock orders





FREE ONE DAY SHIPPING* on 160K+ Parts

>

RECEIVING LEADERS





NICO RAGAINI

Receptions: 25

Yards: 307

Yards Per Catch: 12.3 Yards Per Game: 27.9

Touchdowns: 1

TYLER GOODSON

Receptions: 24

Yards: 217

Yards Per Catch: 9.0 Yards Per Game: 19.7

Touchdowns: 1

ARLAND BRUCE IV

Receptions: 18

Yards: 169

Yards Per Catch: 9.4 Yards Per Game: 15.4

Touchdowns: 1

CHARLIE JONES

Receptions: 16

Yards: 251

Yards Per Catch: 15.7 Yards Per Game: 25.1

Touchdowns: 3

425

Total Yards

37

Receptions

Touchdowns

11.5

Yards Per Reception

42.5

Yards Per Game





ROOFTOP RESTAURANT AND BAR IN IOWA

WWW.VUEROOFTOP-IC.COM

DEFENSIVE LEADERS





SETH BENSON

Tackles: 79

>

Tackles for Loss-Yds.: 3.5-12 Interceptions-Yds.: 1-6 PBUs/QB Hurries: 3/6

JACK KOERNER

Tackles: 69

Tackles for Loss-Yds.: 3-5 Interceptions-Yds.: 2-18 Pass Breakups: 2

JESTIN JACOBS

Tackles: 46

Tackles for Loss-Yds.: 0.5-1 Interceptions-Yds.: 1-0 PBUs/QB Hurries: 2/2 Forced Fumbles: 1

MATT HANKINS

Tackles: 44

Tackles for Loss-Yds.: 1-1 Interceptions-Yds.: 3-41 Pass Breakups: 5

ZACH

VANVALKENBURG

Tackles: 43

Tackles for Loss-Yds.: 10.5-45

QB Sacks-Yds: 2.5-20

QB Hurries: 8

LOGAN LEE

Tackles: 38

Tackles for Loss-Yds.: 3.5-20

QB Sacks-Yds.: 2-17 PBUs/QB Hurries: 1/1

108

Tackles

2.5-11

Tackles For Loss-Yards

1-6

QB Sacks-Yards

2-0

Fumbles Recovered-Yards

1

Forced Fumbles

6/4

Pass Breakups/QB Hurries













HAWK TALK WITH KIRK FERENTZ

GAME DAY SPECIALS

WATCH PARTIES

LIVE MUSIC AND EVENTS

VIEW ALL EVENTS AND GAME SPECIALS ONLINE WWW.VUEROOFTOP-IC.COM/EVENTS

VUE ROOFTOP

328 S. Clinton Street, Iowa City, IA 52240 319.519.4650 | www.vuerooftop-ic.com



>

SPECIAL TEAMS





PUNTING

TORY TAYLOR



 \odot

CALEB SHUDAK



67

Punts

3069

Yards

45.8

Average

69

Long

19

50+ Yard Punts

Blocked

FIELD GOALS

18-21

Good-Attempts

85.7

Percentage

10-11

1-39 Yards

8-10

40-99 Yards

51

Long

0

Blocked



CHARLIE JONES



 \rightarrow

DANE BELTON DB

RETURNS

33-289

Punt Returns-Yards

8.8

Punt Return Avg.

41

Punt Return Long

22-580

Kick Returns-Yards

26.4

Kick Return Avg.

100

Kick Return Long

0/1

Punt Return/Kick Return TDS

(NTERCEPTIONS

5-0-0-0

Number-Yards-TDs-Long

RILEY MOSS



4-85-2-55

Number-Yards-TDs-Long

MATT HANKINS



3-41-0-41

Number-Yards-TDs-Long

JACK KOERNER



2-18-0-18

Number-Yards-TDs-Long



STATISTICAL LEADERS





>

ADRIAN MARTINEZ





RAHMIR JOHNSON



ASSIN

189-306-10

Comp-Att-INT

2863

Yards

14-13

Passing-Rushing TDs

61.8

Completion %

260.3

Yards Per Game

525

Rushing Yards

RUSHING

112-495

Att-Yards

49.5

Yards Per Game

4.4

Yards Per Carry

4-2

Rushing-Receiving TDs

16

Receptions

197

Receiving Yards



SAMORI TOURE





LUKE REIMER



EIVING

40

Receptions

831

Yards

75.5

Yards Per Game

20.8

Yards Per Reception

5

Touchdowns

DEFENSE

101

Tackles

5-18

Tackles For Loss-Yards

5/3

Pass Breakups/QB Hurries

NICK HENRICH



91

Tackles

2.5-7

Tackles For Loss-Yards

3

QB Hurries



THE OFFICIAL FRY OF **HAWKEYE ATHLETICS**







WHEN IN THE DES MOINES AREA,
PLEASE VISIT ONE OF OUR DES MOINES
BUSINESS PARTNERS



www.comchoicecu.org



300 Walnut Street, Suite 140 Des Moines, IA 50309 515.875.4868 www.carrlawiowa.com

IOWA OFFENSIVE DEPTH CHART

WR	6	Keagan Johnson	6-1, 197, Fr.
	3	Tyrone Tracy, Jr.	5-11, 201, Jr.
TE	84	Sam LaPorta	6-4, 249, Jr.
	85	Luke Lachey	6-6, 248, RS Fr.
LT	79	Jack Plumb	6-7, 296, Jr.
	76	Tyler Elsbury	6-5, 301, RS Fr.
LG	64	Kyler Schott	6-2, 294, Sr.
	73	Cody Ince	6-4, 282, Jr.
С	65	Tyler Linderbaum	6-3, 290, Jr.
	54	Matt Fagan	6-5, 287, Jr.
RG	77	Connor Colby	6-6, 298, Fr.
	63	Justin Britt	6-4, 302, So.
RT	56	Nick DeJong	6-6, 292, So.
	76	Tyler Elsbury	6-5, 301, RS Fr.
WR	89	Nico Ragaini	6-0, 191, Jr.
	10	Arland Bruce, IV	5-10, 193, Fr.
QB	8	Alex Padilla	6-1, 197, So.
	7	Spencer Petras	6-5, 233, Jr.
RB	15	Tyler Goodson	5-10, 199, Jr.
	25	Gavin Williams	6-0, 211, RS Fr.
FB	38	Monte Pottebaum	6-1, 246, Jr.
	40	Turner Pallissard	6-0, 245, Jr.







NEBRASKA DEFENSIVE DEPTH CHART

DT	95	Ben Stille	6-5, 290, Sr
or	97	Deontre Thomas	6-2, 285, Jr.
NT	93	Damion Daniels	6-3, 325, Jr.
	91	Jordon Riley	6-6, 310, Jr.
DT	99	Ty Robinson	6-6, 305, RS Fr.
	98	Casey Rogers	6-5, 295, So.
DE	44	Garrett Nelson	6-3, 245, So.
	38	Damian Jackson	6-2, 270, Jr.
ILB	42	Nick Henrich	6-3, 225, RS Fr.
	31	Chris Kolarevic	6-1, 230, Jr.
ILB	28 41 22	Luke Reimer Garrett Snodgrass Eteva Mauga-Clement	
DE	2	Caleb Tannor	6-3, 225, Jr.
	0	Pheldarius Payne	6-3, 260, Jr.
	17	Jimari Butler	6-5, 245, Fr.
NICKEL	23	Isaac Gifford	6-1, 205, Fr.
	37	Phalen Sanford	5-11, 200, So.
CB or	6 11 7	Quinton Newsome Braxton Clark Tamon Lynum	6-1, 185, So. 6-4, 200, So. 6-2, 180, Fr.
S	9	Marquel Dismuke	6-1, 210, Sr.
	21	Noa Pola-Gates	6-0, 180, RS Fr.
S	8	Deontai Williams	6-1, 205, Sr.
	4	Myles Farmer	6-1 200 RFr.
CB or	5 1 12	Cam Taylor-Britt Tyreke Johnson Marques Buford Jr.	6-0, 197, Jr. 6-1, 190, So. 5-11, 190, Fr.

WE TACKLE THE DRIVING...

so you can keep your head in the game.

LANDJET



www.landjet.com

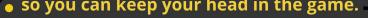
#BUSINESSTRAVELREDEFINED

IOWA DEFENSIVE DEPTH CHART

LE	92	John Waggoner	6-5, 266, Jr.
	13	Joe Evans	6-2, 248, Jr.
LT	99	Noah Shannon	6-0, 289, Jr.
	91	Lukas Van Ness	6-5, 264, RS Fr.
RT	85	Logan Lee	6-5, 277, So.
	94	Yahya Black	6-5, 287, RS Fr.
RE	97	Zach VanValkenburg	6-4, 267, Sr.
	45	Deontae Craig	6-3, 263, RS Fr.
CASH	/4	Dane Belton	6-1, 205, Jr.
LEO	5	Jestin Jacobs	6-4, 236, So.
MLB	31	Jack Campbell	6-5, 243, Jr.
	34	Jay Higgins	6-2, 227, So.
WLB	44	Seth Benson	6-0, 229, Jr.
	37	Kyler Fisher	5-11, 225, So.
LC	27	Jermari Harris	6-1, 185, So.
	3	Cooper DeJean	6-1, 203, Fr.
SS	26	Kaevon Merriweather	6-0, 211, Jr.
	29	Sebastian Castro	5-11, 204, So.
FS	28	Jack Koerner	6-0, 204, Sr.
	30	Quinn Schulte	6-1, 201, So.
RC	33	Riley Moss	6-1, 194, Sr.
	23	Xavior Williams	5-11, 192, Sr.











NEBRASKA OFFENSIVE DEPTH CHART

QB	2	Adrian Martinez	6-2, 212, Jr.
	8	Logan Smothers	6-2, 195, Fr.
	10	Heinrich Haarberg	6-5, 200, Fr.
RB	14	Rahmir Johnson	5-10, 185, RS Fr.
or	0	Jaquez Yant	6-2, 245, Fr.
or	30	Markese Stepp	6-1, 230, So.
or	21	Marvin Scott III	5-9, 205, Fr.
WR	3	Samori Toure	6-3, 190, Sr.
	32	Brody Belt	5-9, 185, So.
	12	Will Nixon	5-11, 185, Fr.
WR or	89 15 4	Oliver Martin Zavier Betts Alante Brown	6-1, 200, Jr. 6-2, 200, Fr. 5-10, 185, Fr.
WR or	5 88 85	Omar Manning Levi Falck Wyatt Liewer	6-4, 225, Jr. 6-2, 205, Sr. 6-4, 195, So.
TE	11	Austin Allen	6-9 255 Jr.
	83	Travis Vokolek	6-6 260 Jr.
	87	Chris Hickman	6-5 215 RS Fr.
LT	69	Turner Corcoran	6-6 300 Fr.
	66	Ezra Miller	6-6 315 RS Fr.
LG or	63 57 74	Nouredin Nouili Ethan Piper Brant Banks	6-4 315 So. 6-3 305 RS Fr. 6-7 305 RS Fr.
С	51	Cam Jurgens	6-3, 290, So.
	75	Trent Hixson	6-4, 320, Jr.
RG	70	Matt Sichterman	6-4, 310, Jr.
	73	Broc Bando	6-7, 305, RS Fr.
RT	54 58		6-9, 330, RS Fr. 6-6, 280, So.



Go Hawkeyes!

AI AGAIN

"Highest in Customer Satisfaction

Among Auto Insurers in the Central Region, 3 out of 4 Years in a Row" and

"#1 in Price!"

PRISENTED TO
SHELTER
INSURANCE OF TRANSPORTED TO
SHELTER
INSURANCE STATIST
INTO ASSOCIATES
IN JAPONER
IN JAPON

For J. D. Power 2021 award information,

visit jdpower.com/awards

WE ARE PROUD TO SUPPORT

THE UNIVERSITY OF TOUR

ALBIA

Brian Lindberg

AMES

Mike Dolan

ANKENY

Rod Brannan Ilya Syrchin

CEDAR RAPIDS

Don Fuller Stephen Sherman

CENTERVILLE

Mike Miller

DAVENPORTStephanie Oliver

DES MOINES

Kyle Reeves

FAIRFIELD

Ryan Holthus

FORT DODGE

Davis Chaudron Zach Moore

JOHNSTON

Dylan Michael

MASON CITY

Dakota Fix

MUSCATINE Walton Ponce

MOUNT PLEASANT

Steve Engberg

OSAGE

Betsy Wright

OTTUMWA

Marvin Boyer

SIOUX CITY
Traci Launshy

Traci Launsby Denise Melo

URBANDALE

Monica Hoover Dillon Kimberley Jon Murrell VAN METER

Brian Gordon

WATERLOO

Jeff Gudenkauf

WAUKEEAngie Redington

WEST DES MOINES

Joe Yamen

ShelterInsurance.com 1-800-SHELTER

IOWA SPECIAL TEAMS DEPTH CHART

PK	10	Caleb Shudak	5-8, 178, Sr.
	1	Aaron Blom	5-11, 190, RS Fr.
PT	9	Tory Taylor	6-4, 231, So.
	2	Ryan Gersonde	6-4, 197, Sr.
LS	39	Luke Elkin	6-1, 200, Fr.
	18	Austin Spiewak	6-1, 237, Sr.
Н	2	Ryan Gersonde	6-4, 197, Sr.
	9	Tory Taylor	6-4, 231, So.
PR	16	Charlie Jones	6-0, 188, Sr.
	19	Max Cooper	6-0, 191, Sr.
KR	16	Charlie Jones	6-0, 188, Sr.
	25	Gavin Williams	6-0, 211, RS Fr.

NEBRASKA SPECIAL TEAMS DEPTH CHART

PK or	36 33 92	Chase Contreraz Connor Culp Brendan Franke	6-1, 180, So. 6-0, 180, Sr. 6-3, 215, Fr.
Р	90	William Przystup	6-4, 250, So.
	40	Daniel Cerni	6-4, 225, Fr.
Н	90	William Przystup	6-4, 250, So.
	16	Zach Weinmaster	5-10, 190, RS Fr.
LS	91	Cameron Pieper	6-3, 260, So.
	94	Cade Mueller	6-0, 220, So.
PR	89	Oliver Martin	6-1, 200, Jr.
	3	Samori Toure	6-3, 190, Sr.
KR	16	Zach Weinmaster	5-10, 190, RS Fr.
	4	Alante Brown	5-10, 185, Fr.
	14	Rahmir Johnson	5-10, 185, RS Fr.
	15	Zavier Betts	6-2, 200, Fr.



- Moon Family Head Football Coach -

KIRK FERENTZ



BRIAN FERENTZ

OFFENSIVE COORDINATOR/ TIGHT ENDS

LEVAR WOODS

>

SPECIAL TEAMS COORDINATOR

KELVIN BELL

DEFENSIVE LINE

KELTON COPELAND

WIDE RECEIVERS

KEN O'KEEFE

QUARTERBACKS

RAIMOND BRAITHWAITE

DIRECTOR, STRENGTH & CONDITIONING

PHIL PARKER

DEFENSIVE COORDINATOR/ SECONDARY

GEORGE BARNETT

OFFENSIVE LINE

LADELL BETTS

RUNNING BACKS

JAY NIEMANN

ASSISTANT DEFENSIVE LINE/ DEFENSIVE RECRUITING COORDINATOR

SETH WALLACE

ASSISTANT DEFENSIVE COORDINATOR/ LINEBACKERS

COACHING RECORDS

FERENTZ AT IOWA (YRS.): 177-108 (23RD)

OVERALL RECORD (YRS.): 189-129 (26TH)









When you are in the Iowa City and Cedar Rapids area, we encourage you to SUPPORT THE BUSINESSES THAT SUPPORT THE HAWKEYES!



3402 Merchant Street, Coralville bachmeiercarpetone.com 319.545.5678



7725 Kirkwood Boulevard SW, Cedar Rapids thehotelatkirkwood.com 877.751.5111



Skogman Realty
2530 Corridor Way, Ste. 302, Coralville
jillarmstrong.com • jill@jillarmstrong.com



4105 Westcor Ct., Ste. 2, Coralville klostermanbuild.com 319.545.7088

TO LEARN MORE ABOUT THE IOWA HAWKEYES LOCAL BUSINESS PARTNER PROGRAM,



ERIK CHINANDER

DEFENSIVE COORDINATOR

RON BROWN

RUNNING BACKS (INTERIM)

STEVE COOPER

QUARTERBACKS (INTERIM)

TRAVIS FISHER

DEFENSIVE BACKS

TONY TUIOTI

DEFENSIVE LINE

ZACH DUVAL

HEAD FOOTBALL STRENGTH & CONDITIONING COACH

SEAN BECKTON

TIGHT ENDS

MIKE CASSANO

RECEIVERS (INTERIM)

MIKE DAWSON

OUTSIDE LINEBACKERS/ SPECIAL TEAMS COORDINATOR

BARRETT RUUD

INSIDE LINEBACKERS

FRANK VERDUCCI

OFFENSIVE LINE

COACHING RECORDS

FROST AT NEBRASKA (YRS.): 15-28 (4TH) OVERALL RECORD (YRS.): 34-35 (6TH)





NOTALLINTERNET IS CREATED EQUAL



- Speeds from 60 Mbps up to 1 GIG*
- Delivers 99.9% network reliability[^]
- Over-delivers 120% on advertised download speeds[‡]

xtream.com

1-844-XTREAM3



THIS WEEK IN THE BIG TEN

November 26 #17/12 Iowa at Nebraska (12:30 p.m., BTN)

November 27

#2/3 Ohio State at #6/6 Michigan (11 a.m., FOX)
Maryland at Rutgers (11 a.m., BTN)
Northwestern at Illinois (2:30 p.m., BTN)
Indiana at Purdue (2:30 p.m., FS1)
Penn State at #12/13 Michigan State (2:30 p.m., ABC)
#18/18 Wisconsin at Minnesota (3 p.m., FOX)

NEXT WEEK IN THE BIG TEN - 12/4

Big Ten Championship Game (Indianapolis, Ind.)

2021 FOOTBALL AWAY GAME HUDDLE LOCATIONS

The National I-Club hosts free, pre-game receptions prior to all away football games and prior to any Bowl game. The Hawkeye Huddles are free and open to all Hawkeye fans and can include cash refreshments, snacks, door prizes, Hawkeye DJ, Herky, and the lowa Cheerleaders. For more details on our huddles and other Hawkeye events visit jointheiclub.com.

at NEBRASKA

Huddle Date: Friday, November 26 (game at 12:30 p.m.) Huddle Location & Time: Embassy Suites Downtown Lincoln - 9:30-11:30 a.m.



FEED YOUR TEAM FASTER.

FRIES THAT COOK
IN 1/2 THE TIME*



FIND THEM AT YOUR LOCAL HY-VEE GROCERY FREEZER AISLE

LESS OVEN COOK TIME COMPARED TO REGULAR MCCAIN FRIES!



2021 BIG TEN STANDINGS

	CONFERENCE RECORD	OVERALL RECORD
EAST		
#2/3 Ohio State	8-0	10-1
#6/6 Michigan	7-1	10-1
#12/13 Michigan State	6-2	9-2
Penn State	4-4	7-4
Maryland	2-6	5-6
Rutgers	2-6	5-6
Indiana	0-8	2-9
WEST		
#17/12 lowa	6-2	9-2
#18/18 Wisconsin	6-2	8-3
Minnesota	5-3	7-4
Purdue	4-3	6-4
Illinois	3-5	4-7
Nebraska	1-7	3-8
Northwestern	1-7	3-8

Rankings are AP/USA Today Sports AFCA Coaches Poll











The wedding venue of your CICAINS.

Celebrate your love in one of our elegant indoor and outdoor venues, including a magnificent ballroom and a picturesque garden. From wedding venue design and décor to menu selection and a host of intangible extras, we'll be at your side, ensuring a seamless event.



www.thehotelatkirkwood.com 319-848-8700 | Cedar Rapids, Iowa

AP TOP 25 STANDINGS

	- Team -	- Record -	- Previous -
1	Georgia	11-0	1
2	Ohio State	10-1	5
3	Alabama	10-1	2
4	Cincinnati	11-0	3
5	Notre Dame	10-1	6
6	Michigan	10-1	8
7	Oklahoma State	10-1	9
8	Ole Miss	9-2	10
9	Baylor	9-2	11
10	Oklahoma	10-1	12
11	Oregon	9-2	4
12	Michigan State	9-2	7
13	Brigham Young	9-2	14
14	Texas A&M	8-3	16
15	UTSA	11-0	15
16	Utah	8-3	24
17	lowa	9-2	18
18	Wisconsin	8-3	19
19	Houston	10-1	17
20	Pittsburgh	9-2	20
21	Wake Forest	9-2	13
22	San Diego State	10-1	23
23	Louisiana-Lafayette	10-1	22
24	North Carolina State	8-3	25
25	Arkansas	7-4	21
	Others Descriving Vater, Clampon 101 Mississippi State 44 Dans State 36		toto 74

Others Receiving Votes: Clemson 101, Mississippi State 44, Penn State 26, Appalachian State 24, Kentucky 10, Purdue 3





Same-day, next-day, and evening appointments available

To schedule an appointment:

- → 319-384-7070
- → uihc.org/sports-medicine

