## **2022 GAME DAY PUBLICATION**



#### **PRESENTED BY**:











#### #4/4 MICHIGAN WOLVERINES SATURDAY, OCTOBER 1 - 11:05 A.M. DUKE SLATER FIELD - KINNICK STADIUM IOWA CITY, IOWA



University of Iowa Stead Family Children's Hospital

# INTRODUCING THE CAPTAIN STARTING LINEUP



To view their stories, use your smartphone to scan the QR Code. or visit uichildrens.org/kidcaptain

> ELYNA CLEMENTS CAMANCHE, IA IOWA vs. NORTHWESTERN

ADAM ARP WILLIAMSBURG, IA IOWA vs. MICHIGAN

**ELI BELSER** ELKADER, IA



XS

6

-1-

AUDREY SCHNELLER

WAUKEE, IA

IOWA vs. IOWA STATE

TATE MANAHL CEDAR FALLS, IA IOWA vs. WISCONSIN

**CARVER MEINERS** POLK CITY, IA IOWA AT PURDUE

IOWA

**GAVIN MILLER** OGDEN, IA

IOWA AT OHIO STATE

**CORMAC FALEY** 

ASBURY, IA IOWA AT ILLINOIS In



# IOWA VS. #4/4 MICHIGAN



When: Saturday, October 1

- Time: 11:05 a.m. (CT)
  - **TV: FOX**

>

- **Radio: Hawkeye Radio Network** 
  - Site: Duke Slater Field Kinnick Stadium
- Series: Iowa trails series: 15-43-4 At Iowa City: 8-16-1 Current Streak: Michigan -- 2 Largest Iowa win: 26-0, 1984 Highest scoring game: UM, 107-0, 1902 Lowest scoring game: Tie, 0-0, 1929







Live games, 24/7 talk and analysis, and more — all on SirlusXM Big Ten Radio Listen in your car or on the SXM App.









# DON'T MISS ALL THE DRAMA, THRILLS AND EXCITEMENT — FROM GAME-WINNING SCORES TO EXPERT ANALYSIS.

Get the inside scoop on your favorite college football players and teams in the Big Ten Conference with live play-by-play coverage, 24/7 talk and analysis — all on **SiriusXM Big Ten Radio**. You can listen in your car or on your devices with the SXM App so you always stay connected.






6 2022 Selec 20 Facility: Selection, Statemental educations and interpreter educations. All data make, depend on the project of the majority entry in the majority entry. All data makes



SOCIAL MEDIA



>

## INSTAGRAM

# HAWKEYEFOOTBALL

#### YOUTUBE

# **@IOWAHAWKEYESOFFICIAL**


# GET DEALS. Hy/codeal\$.com

		IOWA'S	3-1	733
	_	DULE & RESULTS	<b>1-0</b> - Big Ten -	<
- <i>vs</i>	ACCESSED TO THE REAL PROPERTY	SOUTH DAKOTA STATE SEPT. 3	<b>11 A.M.</b> (FS1)	<b>W</b> 7-3
- vs	STATE	IOWA STATE 	<b>3:05 P.M.</b> (BTN)	<b>L</b> 7-10
- 212	NEVADA	NEVADA SEPT. 17 (FAMILY WEEKEND)	<b>6:30 P.M.</b> (BTN)	<b>W</b> 27-0
- at -	R.	RUTGERS 	<b>6 P.M.</b> (FS1)	<b>W</b> 27-10
- 212	M.	<b>#4/4 MICHIGAN</b> 	<b>11:05 A.M.</b> (FOX)	
- <i>at</i> -		ILLINDIS  oct. 8	<b>6:30 P.M.</b> (BTN)	
-at-	<b>NUT</b>	OHIO STATE OCT. 22	<b>TBA</b> (TBA)	
- 213		NORTHWESTERN 	<b>2/2:30 P.M.</b> (TBA)	
- <i>at</i> -		PURDUE NOV. 5	<b>TBA</b> (TBA)	
- vs		WISCONSIN 	<b>TBA</b> (TBA)	
- at -		MINNESOTA 	<b>TBA</b> (TBA)	
- <i>vs</i>		NEBRASKA NOV. 25 (HEROES GAME/SENIOR DAY)	<b>3 P.M.</b> (BTN)	

#### GAME TIMES ARE CENTRAL & SUBJECT TO CHANGE RANKINGS ARE AP/USA TODAY SPORTS AFCA COACHES POLLS



# SCAN CODE.



# GET DEALS.



	MI	CHIGAN'S	4-0	
		DULE & RESULTS	<b>1-0</b> - <i>B1G</i> -	<
– <i>SS</i> –		COLORADO STATE 	<b>11 A.M.</b> (ABC)	<b>W</b> 51-7
- 28		HAWAI'I 	<b>7 P.M.</b> (BTN)	<b>W</b> 56-10
- 28		CONNECTICUT SEPT. 17	<b>11 A.M.</b> (ABC)	<b>W</b> 59-0
- <i>vs</i>		MARYLAND — SEPT. 24 (HOMECOMING)	<b>11 A.M.</b> (FOX)	<b>W</b> 34-27
- at -		<b>IOWA</b> OCT. 1	<b>11:05 A.M.</b> (FOX)	
- at -	Ψ	INDIANA 	<b>11 A.M.</b> (FOX)	
- 28		PENN STATE OCT. 15	<b>TBA</b> (TBA)	
- 25	ASSULT:	MICHIGAN STATE	<b>TBA</b> (TBA)	
- at -	R.	RUTGERS 	<b>TBA</b> (TBA)	
– 28. –		NEBRASKA NOV. 12	<b>TBA</b> (TBA)	
– sa –		ILLINDIS NOV. 19	<b>TBA</b> (TBA)	
- at -		OHIO STATE 	<b>11 A.M.</b> (FOX)	

#### GAME TIMES ARE CENTRAL & SUBJECT TO CHANGE RANKINGS ARE AP/USA TODAY SPORTS AFCA COACHES POLLS







www.thehotelatkirkwood.com 319-848-8700 | Cedar Rapids, Iowa

# **EXPERTLY DESIGNED COMPANY MERCH**



# 

# **BY TCB COMPANIES**

# TEAM **STATISTICAL COMPARISON**



46%

Opp.

11.0

979

436

2

543

59-116-3

135.8

18.3

2.7

28-1081

38.6

3-3

5-3

7-60

29%

3

109.0

5

244.8

		ES	<b>(</b>			
	lowa	Орр.			Michigan	C
ENSE			OFFI	ENSE		
nts Per Game	17.0	5.8	Point	ts Per Game	50.0	
ls Per Game	232.5	236.3	Yards	s Per Game	489.0	24
ll Yards	930	945	Total	Yards	1956	
chdowns	7	2	Touc	hdowns	26	
SHING			RUS	HING		
l Yards	406	292	Total	Yards	937	
Per Game	101.5	73.0	Avg.	Per Game	234.3	10
chdowns	4	0	Touc	hdowns	17	
			-			
SING			PAS	SING		
ll Yards	524	653	Total	Yards	1019	
Comp-Int	48-95-2	78-142-5	Att-C	Comp-Int	74-102-1	59-1
. Per Game	131.0	163.3	Avg.	Per Game	254.8	1.
chdowns	1	2	Touc	hdowns	7	
			-			
URNS			RETI	URNS		
off: Avg.	27.0	19.2	Kicko	off: Average	21.8	
t: Avg.	7.1	2.9	Punt: —	: Average	12.4	
KING			KICK	ING		
ts-Yards	29-1364	31-1269	Punt	s-Yards	12-555	28-
Punt Avg.	41.5	37.0	Net F	Punt Average	46.3	
Good-Attempts	5-7	3-4	FG: G	Good-Attempts	6-8	
CELLANEOUS	}		MISC	CELLANEOU	S	
bles-Lost	4-3	4-2	Fumb	oles-Lost	4-1	
alties-Yards	17-115	25-183	Pena	lties-Yards	9-84	1
	ENSE Its Per Game I Yards Chdowns CHING I Yards Per Game Chdowns SING I Yards Comp-Int Per Game Comp-Int Per Game Chdowns CELLANEOUS bles-Lost	IowaIowaIowaIowaIowaIowaIowaIowaIowaIoma </td <td>Iowa       Opp.         ENSE       Iowa       Opp.         Its Per Game       17.0       5.8         Is Per Game       232.5       236.3         I Yards       930       945         I Yards       930       945         I Yards       406       292         Per Game       101.5       73.0         Per Game       101.5       73.0         I Yards       524       653         Comp-Int       48-95-2       78-142-5         Per Game       131.0       163.3         Comp-Int       48-95-2       78-142-5         Per Game       131.0       163.3         Chdowns       1       2         URNS       27.0       19.2         off: Avg.       27.0       19.2         t: Avg.       7.1       2.9         KING       31-1269       9         Punt Avg.       41.5       37.0         Good-Attempts       5-7       3-4         bles-Lost       4-3       4-2</td> <td>Iowa       Opp.         Iowa       Opp.         ENSE       0         Its Per Game       17.0       5.8         Is Per Game       232.5       236.3         I Yards       930       945       Total         I Yards       930       945       Total         chdowns       7       2       Touc         GHING       RUS       RUS       RUS         I Yards       406       292       Total         Per Game       101.5       73.0       Avg.         I Yards       406       292       Total         Per Game       101.5       73.0       Avg.         chdowns       4       0       Touc         FSING       PAS9       Total       PAS9         I Yards       524       653       Total         Comp-Int       48-95-2       78-142-5       Att-C         Per Game       131.0       163.3       Avg.         chdowns       1       2       Touc         chdowns       1       2       Touc         chdowns       1       2       Touc         chdowns       1       2       Tou</td> <td>Iowa Opp.IowaOpp.ENSEOFFENSEits Per Game17.05.8Points Per Game232.5236.3I Yards930945I Yards930945ichdowns72Touchdowns-RUSHINGTotal YardsI Yards406292Per Game101.573.0Avg. Per Game101.5ichdowns40Comp-Int48-95-278-142-5Att-Comp-IntPer Game131.0163.3Avg. Per GameI Yards524653Total YardsComp-Int48-95-278-142-5Att-Comp-IntPer Game131.0163.3Avg. Per GameComp-Int48-95-2Per Game131.0163.3Avg. Per Gamechdowns12TouchdownsURNS712.9Punt: Averagechdowns12CouchdownsURNS71chdowns29-136431-1269Punt: AveragePunt Avg.41.537.0Net Punt AverageCeLLANEOUS-HISCELLANEOUS-bles-Lost4-34-34-2Furbles-Lost4-3</td> <td>HAWKEYESImage: Colspan="2"&gt;WOLVERINGIowaOpp.MichiganENSEOpints Per Game50.0Is Per Game17.05.8Points Per Game489.0I Yards930945Total Yards19561 Yards930945Total Yards19561 Yards930945Total Yards19561 Yards406292Touchdowns26Per Game101.573.0Avg. Per Game234.31 Yards406292Total Yards937Per Game101.573.0Avg. Per Game234.31 Yards524653Total Yards937Per Game131.0163.3Avg. Per Game254.81 Yards524653Total Yards1019Comp-Int48-95-278-142-5Att-Comp-Int74-102-1Per Game131.0163.3Avg. Per Game254.8chdowns12Touchdowns7Per Game131.0163.3Avg. Per Game254.8chdowns12Touchdowns7Purt SFit Avg.27.019.2Kickoff: Average21.8chdowns29-136431-1269Punt: Average12-555Punt Avg.41.537.0Net Punt Average46.3Good-Attempts5-73-4FG: Good-Attempts6-8CELLANEDUS4-34-2Fumbles-Lost4-1</td>	Iowa       Opp.         ENSE       Iowa       Opp.         Its Per Game       17.0       5.8         Is Per Game       232.5       236.3         I Yards       930       945         I Yards       930       945         I Yards       406       292         Per Game       101.5       73.0         Per Game       101.5       73.0         I Yards       524       653         Comp-Int       48-95-2       78-142-5         Per Game       131.0       163.3         Comp-Int       48-95-2       78-142-5         Per Game       131.0       163.3         Chdowns       1       2         URNS       27.0       19.2         off: Avg.       27.0       19.2         t: Avg.       7.1       2.9         KING       31-1269       9         Punt Avg.       41.5       37.0         Good-Attempts       5-7       3-4         bles-Lost       4-3       4-2	Iowa       Opp.         Iowa       Opp.         ENSE       0         Its Per Game       17.0       5.8         Is Per Game       232.5       236.3         I Yards       930       945       Total         I Yards       930       945       Total         chdowns       7       2       Touc         GHING       RUS       RUS       RUS         I Yards       406       292       Total         Per Game       101.5       73.0       Avg.         I Yards       406       292       Total         Per Game       101.5       73.0       Avg.         chdowns       4       0       Touc         FSING       PAS9       Total       PAS9         I Yards       524       653       Total         Comp-Int       48-95-2       78-142-5       Att-C         Per Game       131.0       163.3       Avg.         chdowns       1       2       Touc         chdowns       1       2       Touc         chdowns       1       2       Touc         chdowns       1       2       Tou	Iowa Opp.IowaOpp.ENSEOFFENSEits Per Game17.05.8Points Per Game232.5236.3I Yards930945I Yards930945ichdowns72Touchdowns-RUSHINGTotal YardsI Yards406292Per Game101.573.0Avg. Per Game101.5ichdowns40Comp-Int48-95-278-142-5Att-Comp-IntPer Game131.0163.3Avg. Per GameI Yards524653Total YardsComp-Int48-95-278-142-5Att-Comp-IntPer Game131.0163.3Avg. Per GameComp-Int48-95-2Per Game131.0163.3Avg. Per Gamechdowns12TouchdownsURNS712.9Punt: Averagechdowns12CouchdownsURNS71chdowns29-136431-1269Punt: AveragePunt Avg.41.537.0Net Punt AverageCeLLANEOUS-HISCELLANEOUS-bles-Lost4-34-34-2Furbles-Lost4-3	HAWKEYESImage: Colspan="2">WOLVERINGIowaOpp.MichiganENSEOpints Per Game50.0Is Per Game17.05.8Points Per Game489.0I Yards930945Total Yards19561 Yards930945Total Yards19561 Yards930945Total Yards19561 Yards406292Touchdowns26Per Game101.573.0Avg. Per Game234.31 Yards406292Total Yards937Per Game101.573.0Avg. Per Game234.31 Yards524653Total Yards937Per Game131.0163.3Avg. Per Game254.81 Yards524653Total Yards1019Comp-Int48-95-278-142-5Att-Comp-Int74-102-1Per Game131.0163.3Avg. Per Game254.8chdowns12Touchdowns7Per Game131.0163.3Avg. Per Game254.8chdowns12Touchdowns7Purt SFit Avg.27.019.2Kickoff: Average21.8chdowns29-136431-1269Punt: Average12-555Punt Avg.41.537.0Net Punt Average46.3Good-Attempts5-73-4FG: Good-Attempts6-8CELLANEDUS4-34-2Fumbles-Lost4-1

#### SCORE BY QUARTERS

WHEN CORN GROWS

**IOWA, IOWANS WIN** 

3rd Down Pct.

Team	1st	2nd	3rd	4th	OT	Total
lowa	31	13	12	12	0	68
Opponents	3	6	0	14	0	23

28%

SCORE BY QUARTERS 1st 2nd 3rd 4th OT Total Team Michigan 58 62 21 59 0 200 Opponents 10 44 3 3 28 0

#### **LET'S SEE YOUR WINS.**

34%

Grilling a corn-fed steak, saving money at the pump, grabbing beers with your friends, cheering on the Hawkeyes - we want to see YOUR wins.

3rd Down Pct.

Share a photo or video to social with #iowanswin for some corny giveaways.







#### Welcome to America Needs Farmers (ANF) Game Day!

lowa Farm Bureau is proud to team up with Coach Kirk Ferentz and the lowa Hawkeyes to celebrate the spirit of Hayden Fry's ANF - lowa's farm families and the integral role they play in our lives every day.

We're also pleased to honor former Hawkeye and NFL player, Tony Moeaki, as our tenth inductee into the ANF Wall of Honor. This award celebrates former University of Iowa student athletes who exemplify the Farm Strong® qualities of tenacity, strong work ethic and character which are at the root of each family farm and why Iowa remains the nation's leading agricultural state. His name will be added inside ANF Plaza located in the northwest corner of historic Kinnick stadium, alongside previous inductees including Casey Wiegmann, Jared DeVries, Bruce Nelson, Robert Gallery, Dallas Clark, Chad Greenway, Aaron Kampman, Matt Kroul, and Marshal Yanda.

We understand that consumers want to know more about how their food is grown and raised. That's why we are committed to connecting lowans with real farmers to answer their questions about how they raise safe, nutritious food sustainably with animal care their top priority.

Farmers today are doing more using fewer resources than ever before. In addition to providing safe, nutritious food, innovations in agriculture enable agricultural by-products to be recycled into products we use every day, from crayons, soap and candles to bandages, asphalt, tires and much more. We are committed to continuous improvement like precision agriculture that allow us to produce more sustainably while providing consumers with more choices.

Today we celebrate the Farm Strong® spirit that makes lowa unique. Those same values and commitment to do what's right drives lowa farmers each day. To meet some of those farmers and ANF Wall of Honorees, visit www.AmericaNeedsFarmers.org. Thank you for your support and helping us show why America (still) Needs Farmers. Enjoy the game!



Brent Johnson

#### Iowa Farm Bureau President



5400 University Avenue, West Des Moines, IA 50266 / 225-5400, IowaFarmBureau.com

# PASSING LEADERS



# SPENCERPETRAS

**48-94-2** Comp-Att-INT

**524** Yards —

131.0



>



16

# 





# **RUSHING LEADERS**

BlG





GAVIN

BIC

# LESHON WILLIAMS

**170** Net Yards

**49** Attempts —

2

#### JOHNSON

>

Attempts: 29 Net Yards: 174 Touchdowns: 2 Yards Per Carry: 6.0 Yards Per Game: 43.5

#### WILLIAMS

Attempts: 25 Net Yards: 84 Touchdowns: 0 Yards Per Carry: 3.4 Yards Per Game: 28.0

# 



Live games, 24/7 talk and analysis, and more — all on **SirlusXM Big Ten Radio** Listen in your car or on the SXM App.

LEARN MORE

RB







WE ARE WOMEN.

# **RECEIVING LEADERS**

**TRUD** 

# ARLAND BRUCE IV

>

Receptions: 10 Yards: 132 Yards Per Catch: 13.2

# GAVIN WILLIAMS

Receptions: 5 Yards: 44 Yards Per Catch: 8.8

# SAM Laporta

Î



154 Total Yards ---16

Receptions —

Π

Yards Per Catch: 13.2
LUKE LACHEY
—
Receptions: 5
<b>Yards:</b> 57
Yards Per Catch: 11.4

LESHON WILLIAMS

Receptions: 4 Yards: 42 Yards Per Catch: 10.5 

# GET DEALS. Hy/codeal\$.com

# FARM STRONG®

I am so proud to have worn the ANF sticker on my University of Iowa football helmet. My grandfather was a farmer in Tonga raising livestock, grain and fish for his family and the community. It's my farming heritage that's helped shape my character and work ethic both on and off the field and has instilled in me a strong affinity for agriculture and the farmers who raise our food.

> **Tony Moeaki** Former Iowa Hawkeye NFL Tight End



Y.FLOWCO

, n IV



Join our team. Support America's farmers.

NEED

MERS



www.AmericanNeedsFarmers.org

# **DEFENSIVE LEADERS**





>

Tackles: 30 QB Hurries: 3

## COOPER DEJEAN

Tackles: 24 Interceptions-Yds: 3-45 RILEY MOSS Tackles: 20 Forced Fumbles: 1 Pass Breakups: 2

KAEVON MERRIWEATHER Tackles: 17

## JACK Campell

LB

**3** Tackles

Î

**15/24** Unassisted/Assisted

**2.5-3** Tackles for Loss-Yards

	.0
Pass Breakups: 5	
ŕ	

# QUINN SCHULTE

Tackles: 23 Pass Breakups: 4 TFL-Yds.: 1-3 Interceptions-Yds.: 1-33 Forced Fumbles: 1 Fumbles Rec.-Yds: 1-0 Pass Breakups: 1

# 3/1 QB Hurries/Pass Breakups — 1 Safety —



SPECIAL TEAMS

$\bigcirc$	TORY TAYLOR	P	$\bigcirc$	DREW STEVENS
PUNTING	28-1323 Punts-Yards 47.3 Average 53 Long 12		FIELD GOALS	4-4 (100.0) Good-Attempts (Percentage) 51 Long
<b>→</b>	50+ Yard Punts          50+ Yard Punts         Blocked	RB		1-3 (33.3) Good-Attempts (Percentage) 46 Long ARLAND BRUCE IV
KICKOFF RETURNS	3-96 Returns-Yards 32.0 Return Avg. 42 Long RILEY MOSS 4-93 Returns-Yards 23.3	OB	PUNT RETURNS	10-69   Returns-Yards   6.9   Return Avg.   25   Long   REGGIE   BRACY



# The wedding venue of your **CICERENTS**.

>





www.thehotelatkirkwood.com 319-848-8700 | Cedar Rapids, Iowa



# 29.3

#### Yards Per Game

WHEN CORN GROWS

**IOWA, IOWANS WIN** 

# **11.7** Yards Per Reception



#### LET'S SEE YOUR WINS.

Grilling a corn-fed steak, saving money at the pump, grabbing beers with your friends, cheering on the Hawkeyes – we want to see YOUR wins.

Share a photo or video to social with *#iowanswin* for some corny giveaways.







# The wedding venue of your **CICERING**.

Celebrate your love in one of our elegant indoor and outdoor venues, including a magnificent ballroom and a picturesque garden. From wedding venue design and décor to menu selection and a host of intangible extras, we'll be at your side, ensuring a seamless event.



# T<sub>K</sub> I<sub>R</sub> E<sub>K</sub> H<sub>W</sub> O O D C E N T E R

www.thehotelatkirkwood.com 319-848-8700 | Cedar Rapids, Iowa

# IOWA OFFENSIVE DEPTH CHART

WR		ARLAND BRUCE, IV Nico Ragaini	5-10, 198, SO. 6-0, 196, Sr.
TE		SAM LAPORTA Luke Lachey	6-4, 249, SR. 6-6, 252, So.
LT		MASON RICHMAN Jack Plumb	6-6, 308, SO. 6-7, 297, Sr.
LG		NICK DEJONG Tyler Elsbury	6-6, 300, JR. 6-5, 308, So.
C		LOGAN JONES Michael Myslinski	6-3, 283, SO. 6-3, 287, R-Fr.
RG		BEAU STEPHENS Gennings Dunker	6-6, 307, R-FR. 6-5, 316, R-Fr.
RT		CONNOR COLBY Matt Fagan	6-6. 308, SO. 6-5, 296, Sr.
WR	14 18	BRODY BRECHT Alec Wick	6-4, 217, R-FR. 6-1, 196, R-Fr.
QB	7 8	SPENCER PETRAS Alex Padilla	6-5, 231, SR. 6-1, 200, Jr.
RB	25	GAVIN WILLIAMS	6-0, 214, SO.

 2
 Kaleb Johnson
 5-10, 210, 30.

 38 MONTE POTTEBAUM
 6-1, 244, SR.

 40 Turner Pallissard
 6-0, 243, Sr.



FB

# MICHIGAN OFFENSIVE STARTERS

WR	8	RONNIE BELL	6-0, 190, GR.
LT	76	RYAN HAYES	6-7, 305, GR.
LG	58	GIOVANNI EL-HADI	6-5, 317, SO.
С	55	OLU OLUWATIMI	6-3, 307, GR.
RG	65	ZAK ZINTER	6-6, 315, JR.
RT	53	TRENTE JONES	6-4, 311, SR.
TE	86	KYLE SCHOONMAKER	6-6, 250, GR.
WR	6	<b>CORNELIUS JOHNSON</b>	6-3, 208, SR.
TE	82	MAX BREDESON	6-2, 232, SO.
QB	9	J.J. MCCARTHY	6-3, 196, SO.
ТВ	2	BLAKE CORUM	5-8, 210, JR.

# MICHIGAN DEFENSIVE STARTERS

EDGE	90	MIKE MORRIS	6-6, 292, SR.
DT	94	KRIS JENKINS	6-3, 285, JR.
NT	58	MAZI SMITH	6-3, 337, SR.
EDGE	32	JAYLEN HARRELL	6-4, 246, JR.
MLB	25	JUNIOR COLSON	6-2, 235, SO.
WLB	23	MICHAEL BARRETT	6-0, 233, GR.
NICKEL/LB	0	MIKE SAINRISTIL	5-10, 182, SR.
СВ	5	DJ TURNER	6-0, 180, SR.
SS	6	R.J. MOTEN	6-0, 223, JR.
FS	19	ROD MOORE	6-3, 279, SO.
СВ	22	GEMON GREEN	62, 186, GR.

# MICHIGAN SPECIAL TEAMS STARTERS

PK	13	JAKE MOODY	6-1, 210, GR.
PT	91	BRAD ROBBINS	6-1, 205, GR.



# 19 Tommy Doman 3 A.J. HENNING 41 ISAIAH GASH 14 ROMAN WILSON 39 JOE TAYLOR

6-4, 208, So. 5-1, 185, JR. 5-10, 175, JR. 6-0, 185, JR. 5-10, 185, SO.



Live games, 24/7 talk and analysis, and more — all on **SiriusXM Big Ten Radio**. Listen in your car or on the SXM App.







# WE ARE PROUD TO SUPPORT



ALBIA **Brian Lindberg** 

AMES Mike Dolan

ANKENY Rod Brannan Ilya Syrchin

**BURLINGTON** 

**CEDAR RAPIDS** 

CENTERVILLE Mike Miller

DAVENPORT Holly Cochran

**DES MOINES** Kyle Reeves

FAIRFIELD **Ryan Holthus** 

FORT DODGE

Davis Chaudron

Zach Moore

**JOHNSTON** Dylan Michael

**MASON CITY** Dakota Fix

MUSCATINE Walton Ponce

**OTTUMWA** 

Marvin Boyer

**SIOUX CITY** 

Denise Melo

**MOUNT PLEASANT** Jeff Gudenkauf Steve Engberg

**URBANDALE** Monica Hoover Dillon Kimberley Jon Murrell

VAN METER **Brian Gordon** 

WATERLOO

Diane Boyd

Don Fuller

#### WAUKEE

Angie Redington

WEST DES MOINES Joe Yamen

We're your Shield. We're your Shelter. ShelterInsurance.com • 1-800-SHELTER

# IOWA DEFENSIVE DEPTH CHART

LE	92 49	JOHN WAGGONER Ethan Hurkett	6-5, 267, SR. 6-3, 252, So.
LT	99 91	NOAH SHANNON Lukas Van Ness	6-0, 289, SR. 6-5, 275, So.
RT		LOGAN LEE Louie Stec	6-5, 275, JR. 6-0, 268, Jr.
RE		JOE EVANS Deontae Craig	6-2, 246, SR. 6-3, 266, So.
CASH/ LEO	or 3	LOGAN KLEMP COOPER DEJEAN Sebastian Castro	6-2, 235, SR. 6-1, 209, SO. 5-11, 207, Jr.
MLB	<u> </u>	JACK CAMPBELL Jay Higgins	6-5, 246, SR. 6-2, 229, Jr.
WLB	44 37	SETH BENSON Kyler Fisher	6-0, 232, SR. 5-11, 229, Jr.
LC	3 16	COOPER DEJEAN Jamison Heinz	6-1, 209, SO. 6-0, 205, So.
SS		KAEVON MERRIWEATH Sebastian Castro	IER 6-0, 212, SR. 5-11, 207, Jr.







#### 30 **QUINN SCHULTE** 7 **Reggie Bracy**

6-1, 208, JR. 6-0, 209, Jr.



#### 33 **RILEY MOSS TJ Hall** 6

6-1, 193, SR. 6-0, 183, Fr.









# evening appointments available

To schedule an appointment:

→ 319-384-7070

→ uihc.org/sports-medicine



# IOWA SPECIAL TEAMS DEPTH CHART

РК	18 1	DREW STEVENS Aaron Blom	6-0, 180, FR. 5-11, 189, So.
PT	9	TORY TAYLOR	6-4, 230, JR.
н	9	TORY TAYLOR	6-4, 230, JR.
LS	39		6-1, 227, SO.
PR		ARLAND BRUCE, IV COOPER DEJEAN	5-10, 198, SO. 6-1, 209, SO.
KR	2 25	KALEB JOHNSON Gavin Williams	6-0, 212, FR. 6-0, 214, So.

## **2022 HAWKEYE HUDDLES**

The National I-Club hosts free, pre-game receptions prior to all away football games and prior to any Bowl game. The Hawkeye Huddles are free and open to all Hawkeye fans and can include cash refreshments, snacks, door prizes, Hawkeye DJ, Herky, and the Iowa Cheerleaders. For more details on our huddles and other Hawkeye events visit jointheiclub.com.

# at ILLINOIS

Saturday, October 8 I Hotel and Conference Center Champaign, III. Time - TBA

# at OHIO STATE

Saturday, October 22 Fawcett Center - Columbus, Ohio Time - TBA

# at **PURDUE**

Saturday, November 5 Rankin Track & Field Complex West Lafayette, Ind. Time - TBA

# at MINNESOTA

Saturday, November 19 The Graduate Hotel - Minneapolis, Minn. Time - TBA







# OCTOBER 8



# OHIO STATE









\*Dates listed are for Hawkeye Huddles and are subject to change.



# **BRIAN FERENTZ**

**OFFENSIVE COORDINATOR**/ **QUARTERBACKS** 

# LEVAR WOODS

SPECIAL TEAMS COORDINATOR

# **KELVIN BELL**

DEFENSIVE LINE

# **KELTON COPELAND**

WIDE RECEIVERS

# - Moon Family Head Football Coach -KIRK FERENTZ



# **PHIL PARKER**

**DEFENSIVE COORDINATOR/** SECONDARY

# **GEORGE BARNETT**

**OFFENSIVE LINE** 

LADELL BETTS **RUNNING BACKS** 

# **ABDUL HODGE**

TIGHT ENDS/FULLBACKS

# **JAY NIEMANN**

ASSISTANT DEFENSIVE LINE/ DEFENSIVE RECRUITING COORDINATOR

# SETH WALLACE

ASSISTANT DEFENSIVE COORDINATOR/ LINEBACKERS

# RAIMOND BRAITHWAITE

#### **DIRECTOR, STRENGTH & CONDITIONING**

# **COACHING RECORDS**

FERENTZ AT IOWA (YRS.): 181-111 (24TH) OVERALL RECORD (YRS.): 193-132 (27TH)



# <complex-block>

When you take a closer look, you'll discover the many connections you have to corn. And those connections translate into wins for you, wins for farmers and wins for all lowans.

# **LET'S SEE YOUR WINS.**

Grilling a corn-fed steak, saving money at the pump, grabbing beers with your friends, cheering on the Hawkeyes – we want to see YOUR wins.



# Share a photo or video to social with **#iowanswin** for some corny giveaways.



iowacorn.org/iowanswin



# - J. Ira & Nicki Harris Family Head Football Coach -JIM HARBAUGH



CO-DEFENSIVE COORDINATOR/ DEFENSIVE BACKS

# JESSE MINTER

**MATT WEISS** 

**MIKE ELSTON** 

LESTER FAMILY DEFENSIVE COORDINATOR

SANFORD ROBERTSON CO-OFFENSIVE

# SHERRONE MOOR

SANFORD ROBERTSON CO-OFF. COORD. DONALD C. GRAHAM OFFENSIVE LINE

# **RON BELLAMY**

WIDE RECEIVERS

# **JAY HARBAUGH**

SPECIAL TEAMS COORDINATOR/ SAFETIES

#### 

RECRUITING COORDINATOR/

COORDINATOR/QUARTERBACKS

# **MIKE HART**

RUN GAME COORDINATOR/ RUNNING BACKS

GEORGE HELOW	GRANT NEWSOME		
LINEBACKERS	TIGHT ENDS		
BEN HERBERT	HARBAUGH COACHING RECORDS		
DIRECTOR OF STRENGTH & CONDITIONING	SCHOOL RECORD (YRS.): 65-24 (8TH) OVERALL RECORD (YRS.): 167-70-1 (18TH)		
The wedding venue of your	THE HOTEL WWW.thehotelatkirkwood.com		

319-848-8700 | Cedar Rapids, Iowa

# THE IOWA<br/>HAWKEYES<br/>HAWKEYES<br/>TODURAGE YOU<br/>TO<br/>TODURAGE YOU<br/>TODURAGE YOU<br/>TODURA

voterready.iowa.gov



3



# THIS WEEK IN THE BIG TEN

# October 1

#4/4 Michigan at Iowa (11:05 a.m., FOX) Illinois at Wisconsin (11 a.m., BTN) Purdue at #21/23 Minnesota (11 a.m., ESPN2) Northwestern at #11/12 Penn State (2:30 p.m., ESPN) Michigan State at Maryland (2:30 p.m., FS1) Rutgers at #3/3 Ohio State (2:30 p.m., BTN) Indiana at Nebraska (6:30 p.m., BTN)

# NEXT WEEK IN THE BIG TEN

October 7 Nebraska at Rutgers (6 p.m., FS1)

# **October 8**

Purdue at Maryland (11 a.m., BTN) #4/4 Michigan at Indiana (11 a.m., FOX) Wisconsin at Northwestern (2:30 p.m., BTN)

#3/3 Ohio State at Michigan State (3 p.m., ABC) Iowa at Illinois (6:30 p.m., BTN)

All times are Central and subject to change Rankings are AP/USA Today AFCA Coaches Poll

# WHEN CORN GROWS IOWA, IOWANS WIN.

#### LET'S SEE YOUR WINS.

Grilling a corn-fed steak, saving money at the pump, grabbing beers with your friends, cheering on the Hawkeyes – we want to see YOUR wins.

Share a photo or video to social with *#iowanswin* for some corny giveaways.







# When you are in the Iowa City and Cedar Rapids area, we encourage you to SUPPORT THE BUSINESSES THAT SUPPORT THE HAWKEYES!



3601 Mt Vernon Rd SE, Cedar Rapids, IA 52403 optionsexteriors.com (319) 343-6376





7725 Kirkwood Boulevard SW, Cedar Rapids thehotelatkirkwood.com 877.751.5111





### Skogman Realty 2530 Corridor Way, Ste. 302, Coralville jillarmstrong.com • jill@jillarmstrong.com

#### TO LEARN MORE ABOUT THE IOWA HAWKEYES LOCAL BUSINESS PARTNER PROGRAM PLEASE CONTACT HAWKEYE SPORTS PROPERTIES AT 319.338.7474



# **2022 BIG TEN STANDINGS**

EAST	O V E R A L L R E C O R D	CONFERENCE RECORD
		1.0
#4/4 Michigan	4-0	1-0
#3/3 Ohio State	4-0	1-0
#11/12 Penn State	4-0	1-0
Indiana	3-1	1-0
Maryland	3-1	0-1
Rutgers	3-1	O-1
Michigan State	2-2	O-1
WEST		
#21/23 Minnesota	4-0	1-0
lowa	3-1	1-0
Northwestern	1-3	1-0
Illinois	3-1	0-1

Purdue	2-2	O-1
Wisconsin	2-2	O-1
Nebraska	1-3	O-1

# Rankings are AP/USA Today Sports AFCA Coaches Poll






BUSINESS PARTNERS



www.comchoicecu.org



300 Walnut Street, Suite 140 Des Moines, IA 50309 515.875.4868 www.carrlawiowa.com



#### Waukee or Altoona "Windsor Windows found exclusively at Gilcrest Jewett" Window Supplier | Gilcrest/Jewett Supply (gilcrestjewett.com)

# **AP TOP 25 STANDINGS**

	<b>D</b>	D
- Team -	- Record -	- Previous -
Georgia	4-0	1
Alabama	4-0	2
Ohio State	4-0	3
Michigan	4-0	4
Clemson	4-0	5
USC	4-0	7
Kentucky	4-0	9
Tennessee	4-0	12
Oklahoma State	3-0	8
North Carolina State	4-0	11
Penn State	4-0	15
Utah	3-1	14
Oregon	3-1	18
Ole Miss	4-0	13
Washington	4-0	24
Baylor	3-1	17
Texas A&M	3-1	20
Oklahoma	3-1	6
BYU	3-1	23
Arkansas	3-1	10

21	Minnesota	4-0	NR	
22	Wake Forest	3-1	16	
23	Florida State	4-0	NR	
24	Pittsburgh	3-1	NR	
25	Kansas State	3-1	NR	

**Others Receiving Votes:** Kansas 125, Cincinnati 60, Florida 56, Washington State 31, Syracuse 22, Oregon State 16, Texas Tech 11, North Carolina 9, LSU 7, UCLA 3, Tulane 3, TCU 1



## FOLLOW YOUR FAVORITE SCHOOL DURING THE 2022-23 SEASON



#### THEDIRECTORSCUP.COM

