



VS.











YOU MIGHT THINK IOWA GROWS CORN, BUT THE TRUTH IS


CORN GROWS IOWA

Iowa Corn takes pride in sponsoring the Iowa Corn Cy-Hawk Series for the love of the game. It's a tribute to the hardworking student athletes who inspire us all performing on the field and in the classroom with their fields of study. Just like Iowa's hardworking farmers who work in their fields to produce some of the best corn in the world!

Bragging rights aside, countless households across this great state remain united, despite being divided to cheer for the Hawkeyes or Cyclones. As corn farmers, no matter who wins, we are the champs because we get to share our message and passion for what we do with people across the state and around the country.

Growing up in Iowa, it doesn't matter which side you are on. You're part of a tradition that brings everyone together for something bigger than just a game. Iowa Corn is the proud sponsor of the Cy-Hawk Series to promote all the goodness that comes from Iowa corn-all 4,000 products and counting.

For more information on the Iowa Corn Cy-Hawk Series, go to www.iowacorn.org/education/cy-hawk-series/.



#18/14 IOWA VS. ILLINOIS





When: Saturday, November 20

Time: 1 p.m.

TV: FS1

Radio: Hawkeye Radio Network

Site: Kinnick Stadium

Iowa City, Iowa

Series: Iowa trails, 36-38-2

Iowa at Iowa City: 19-18-2

Current Streak: Iowa - 7

Last Meeting: Iowa won 35-21

(12/5/2020)



ROSTER

GAME NOTES



ROSTER

GAME NOTES



>



ROOFTOP RESTAURANT AND BAR IN IOWA

WWW.VUEROOFTOP-IC.COM





WWW.AUTHENTIC-BRAND.COM






FACEBOOK

HAWKEYEFOOTBALL















IOWA'S SCHEDULE & RESULTS

8-2



5-2

		1	<

			- Big Ten -	
- vs	Ψ	#17/17 INDIANA SEPT. 4	2:30 P.M. (BTN)	W 34-6
-at-	STATE	#7/8 IOWA STATE SEPT. 11 (IOWA CORN CY-HAWK SERIES)	3:30 P.M. (ABC)	W 27-17
<u> - vs </u>	KENT/STATE.	KENT STATE SEPT. 18	2:30 P.M. (BTN)	W 30-7
- vs	(Sept)	COLORADO STATE SEPT. 25 (FAMILY WEEKEND)	2:30 P.M. (FS1)	W 24-14
- <i>at</i> -		MARYLAND OCT. 1	7 P.M. (FS1)	W 51-14
— vs. —		#4/4 PENN STATE OCT. 9	3 P.M. (FOX)	W 23-20
- 2S	57	PURDUE OCT. 16 (HOMECOMING)	2:30 P.M. (ABC)	L 7-24
-at-		WISCONSIN OCT. 30	11 A.M. (ESPN)	L 7-27
-at-		NORTHWESTERN NOV. 6	6 P.M. (BTN)	W 17-12
— vs. —		MINNESOTA NOV. 13	2:30 P.M. (BTN)	W 27-22
- vs		ILLINOIS NOV. 20 (SENIOR DAY)	1 P.M. (FS1)	
-at-		NEBRASKA NOV. 26	12:30 P.M. (BTN)	

GAME TIMES ARE CENTRAL & SUBJECT TO CHANGE RANKINGS ARE AP/USA TODAY SPORTS AFCA COACHES POLLS





Huvee Plus

PREMIUM MEMBERSHIP

Sign up today! hy-vee.com/plus





Official Grocery Partner of the Iowa Hawkeyes

ILLINOIS' SCHEDULE & RESULTS

4-6

- Big Ten -

12:20 P.M.

(FOX)



-vs.	

vs.

NEBRASKA

AUG. 28

6:30 P.M.

(BTN)



VIRGINIA

UTSA

SEPT. 4

10 A.M. **SEPT. 11**

(ACC NETWORK)



14-42

MARYLAND

SEPT. 17

8 P.M.

17-20 (FS1)



PURDUE

SEPT. 25

2:30 P.M.

(BTN)





CHARLOTTE

OCT. 2

11 A.M.

(BTN)



24-14



WISCONSIN

OCT. 9

2:30 P.M.

(BTN)

0-24





#7/8 PENN STATE

OCT. 23

11 A.M.

(ABC)



20-18



RUTGERS

OCT. 30

11 A.M.

(BTN)



14-20



MINNESOTA

NOV. 6

11 A.M.

(ESPN2)



14-6



#18/14 IOWA

NOV. 20

1 P.M.

(FS1)

w.

NORTHWESTERN

NOV. 27

2:30 P.M.

(BTN)

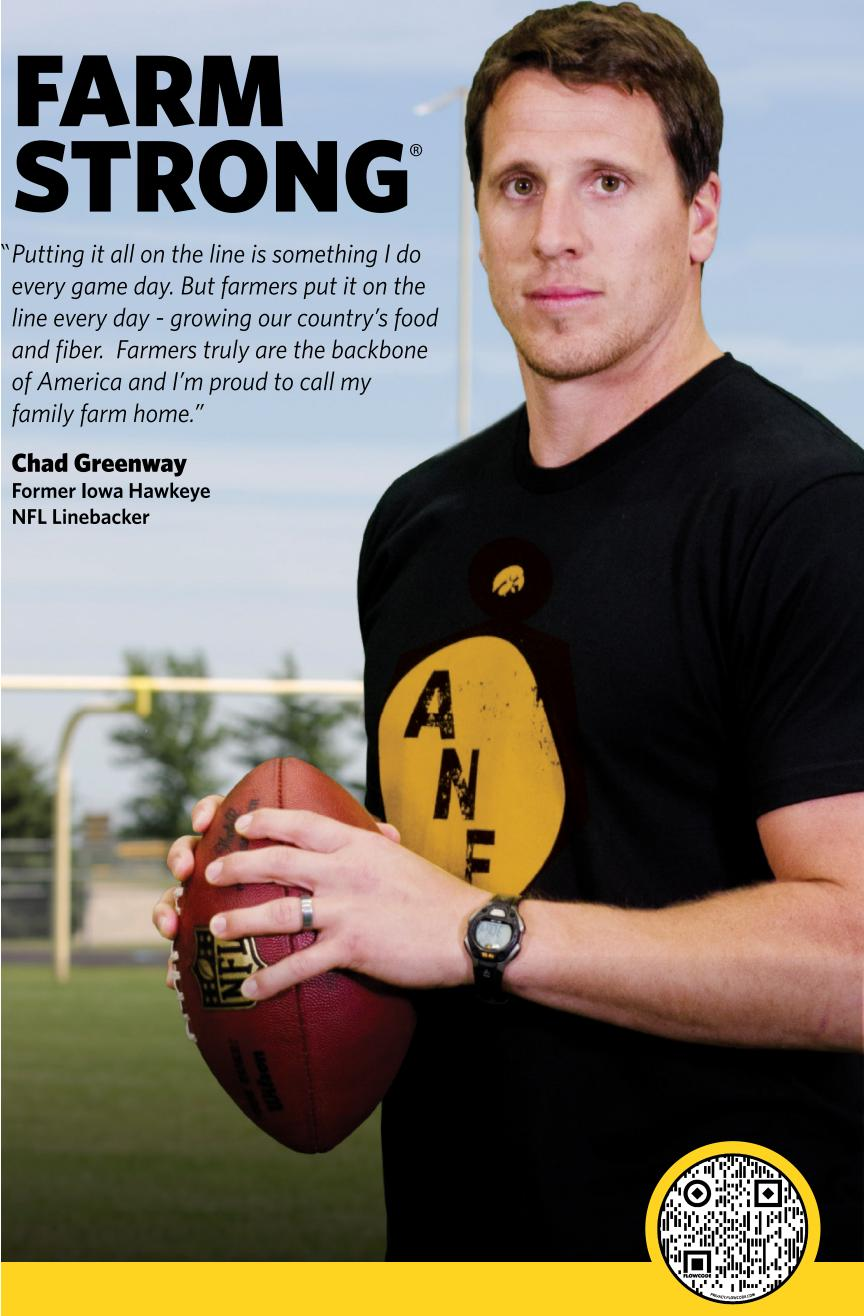
GAME TIMES ARE CENTRAL & SUBJECT TO CHANGE RANKINGS ARE AP/USA TODAY SPORTS AFCA COACHES POLLS



THE OFFICIAL FRY OF HAWKEYE ATHLETICS







America Needs Farmers

Join our team. Support America's farmers.





PEOPLE. PROGRESS. PRIDE.®

TEAM STATISTICAL COMPARISON







#18/14 IOWA HAWKEYES

(

ILLINOIS FIGHTING ILLINI

		ш	
	Iowa	Opponents	
OFFENSE			
Points Per Game	24.7	16.3	
Yards Per Game	297.0	314.9	
Total Yards	2970	3149	
Touchdowns	29	18	
_			
RUSHING			
Total Yards	1096	1076	
Avg. Per Game	109.6	107.6	
Touchdowns	15	7	
_			
PASSING			
Total Yards	1874	2073	
Comp-Att-Int	165-291-6	195-354-19	
Avg. Per Game	187.4	207.3	
Touchdowns	11	11	
_			
RETURNS			
Kickoff: Avg. Yards	23.7	16.7	
Punt: Avg. Yards	9.7	3.7	
_			
KICKING			
Net Punt Avg.	41.0	36.0	
FG: Good-Attempts	s 14-16	13-16	
—			
MISCELLANEOU	S		
Fumbles-Lost	9-6	9-5	
Penalties-Yards	41-368	65-507	
3rd Down Pct.	34%	37%	
_			

	Illinois	Opponents
OFFENSE		
Points Per Game	17.2	21.6
Yards Per Game	318.6	389.9
Total Yards	3186	3899
Touchdowns	19	25
RUSHING		
Total Yards	1802	1523
Avg. Per Game	180.2	152.3
Touchdowns	8	13
_		
PASSING		
Total Yards	1384	2376
Comp-Att-Int	135-263-3	195-320-7
Avg. Per Game	138.4	237.6
Touchdowns	10	12
RETURNS		
Kickoff: Average	16.3	16.5
Punt: Average	4.4	3.9
_		
KICKING		
Net Punt Average	43.0	43.2
FG: Good-Attempt —	s 11-16	14-21
MISCELLANEOU	S	
Fumbles-Lost	13-6	11-7
Penalties-Yards	46-487	53-541
3rd Down Pct.	39%	36%

SCORE BY QUARTERS

 Team
 1st
 2nd
 3rd
 4th
 OT
 Total

 lowa
 39
 104
 61
 43
 0
 247

 Opponents
 51
 57
 22
 33
 0
 163

SCORE BY QUARTERS

 Team
 1st
 2nd
 3rd
 4th
 OT
 Total

 Illinois
 12
 76
 48
 26
 10
 172

 Opponents
 51
 52
 45
 60
 8
 216









LIVE COLLEGE FOOTBALL IN THE PALM OF YOUR HAND

DOWNLOAD & LISTEN NOW

Never miss a minute of the action!

PASSING LEADERS





ALEX PADILLA

>

Comp-Att-INT: 33-66-0

Yards: 439

Touchdowns: 2 Completion %: 52.0

Yards Per Game: 73.2

DEUCE HOGAN

Comp-Att-INT: 1-1-0

Yards: 2

Touchdowns: 0

Completion %: 100.0

Yards Per Game: 2.0

Total Yards

58.3

Completion %

158.9

Yards Per Game

9/4

Passing/Rushing TDs



WE TACKLE THE DRIVING...

so you can keep your head in the game.







RUSHING LEADERS





IVORY KELLY-MARTIN

>

Attempts: 44 Yards: 190

Yards Per Carry: 4.3 Yards Per Game: 23.8

Touchdowns: 1

GAVIN WILLIAMS

Attempts: 20 Yards: 81

Yards Per Carry: 4.1 Yards Per Game: 9.0

Touchdowns: 0

Attempts

Rushing/Receiving TDs

Yards Per Carry

81.3

Yards Per Game

HUVCO PLUS PREMIUM MEMBERSHIP











SAME DAY DELIVERY

on in-stock orders






FREE ONE DAY SHIPPING* on 160K+ Parts

>

RECEIVING LEADERS





NICO RAGAINI

Receptions: 23

Yards: 287

Yards Per Catch: 12.5 Yards Per Game: 28.7

Touchdowns: 1

TYLER GOODSON

Receptions: 23

Yards: 211

Yards Per Catch: 9.2 Yards Per Game: 21.1

Touchdowns: 1

CHARLIE JONES

Receptions: 16

Yards: 251

Yards Per Catch: 15.7 Yards Per Game: 25.1

Touchdowns: 3

ARLAND BRUCE IV

Receptions: 16

Yards: 124

Yards Per Catch: 7.8 Yards Per Game: 12.4

Touchdowns: 1

425

Total Yards

37

Receptions

2

Touchdowns

11.5

Yards Per Reception

42.5

Yards Per Game





ROOFTOP RESTAURANT AND BAR IN IOWA WWW.VUEROOFTOP-IC.COM



THE HARVEST GAME





THANK YOU
TO OUR HARVEST GAME SPONSORS



Farm Credit Services of America













DEFENSIVE LEADERS





SETH BENSON

Tackles: 72

>

Tackles for Loss-Yds.: 3.5-12 Interceptions-Yds.: 1-6 PBUs/QB Hurries: 1/6

JACK KOERNER

Tackles: 61

Tackles for Loss-Yds.: 3-5 Interceptions-Yds.: 2-18 Pass Breakups: 2

MATT HANKINS

Tackles: 44

Tackles for Loss-Yds.: 1-1 Interceptions-Yds.: 3-41 Pass Breakups: 5

JESTIN JACOBS

Tackles: 42

Tackles for Loss-Yds.: 0.5-1 Interceptions-Yds.: 1-0 PBUs/QB Hurries: 2/1 Forced Fumbles: 1

DANE BELTON

Tackles: 36

Tackles for Loss-Yds.: 3-5 Interceptions-Yds.: 4-0 PBUs/QB Hurries: 5/3

LOGAN LEE

Tackles: 34

Tackles for Loss-Yds.: 2.5-10

QB Sacks-Yds.: 1-7 PBUs/QB Hurries: 1/1

100

Tackles

2.5-11

Tackles For Loss-Yards

1-6

QB Sacks-Yards

2-0

Fumbles Recovered-Yards

1

Forced Fumbles

6/3

Pass Breakups/QB Hurries













HAWK TALK WITH KIRK FERENTZ

GAME DAY SPECIALS

WATCH PARTIES

LIVE MUSIC AND EVENTS

VIEW ALL EVENTS AND GAME SPECIALS ONLINE WWW.VUEROOFTOP-IC.COM/EVENTS

VUE ROOFTOP

328 S. Clinton Street, Iowa City, IA 52240 319.519.4650 | www.vuerooftop-ic.com



>

SPECIAL TEAMS





PUNTING

TORY TAYLOR



 \odot

CALEB SHUDAK



63

Punts

2883

Yards

45.8

Average

69

Long

19

50+ Yard Punts

Blocked

FIELD GOALS

14-16

Good-Attempts

87.5

Percentage

8-9

1-39 Yards

6-7

40-99 Yards

51

Long

0

Blocked

 \ominus

CHARLIE JONES



 \bigcirc

RILEY MOSS DB

RETURNS

26-271

Punt Returns-Yards

10.4

Punt Return Avg.

41

Punt Return Long

19-436

Kick Returns-Yards

22.9

Kick Return Avg.

44

Kick Return Long

0/0

Punt Return/Kick Return TDS

INTERCEPTIONS

4-85-2-55

Number-Yards-TDs-Long

DANE BELTON

DB

4-0-0-0

Number-Yards-TDs-Long

MATT HANKINS



3-41-0-41

Number-Yards-TDs-Long

JACK KOERNER



2-18-0-18

Number-Yards-TDs-Long



- Illinois' -

STATISTICAL LEADERS



BRANDON PETERS



CHASE BROWN RB

ASSIN

61-110-1

Comp-Att-INT

680

Yards

4-0

Passing-Rushing TDs

55.5

Completion %

85.0

Yards Per Game

-15

Rushing Yards

RUSHING

144-854

Att-Yards

106.8

Yards Per Game

5.9

Yards Per Carry

4-0

Rushing-Receiving TDs

12

Receptions

123

Receiving Yards

ISAIAH WILLIAMS





SYDNEY BROWN



CEIVIN

38

Receptions

376

Yards

37.6

Yards Per Game

9.9

Yards Per Reception

2

Touchdowns

DEFENSE

70

Tackles

1.5-6

Tackles For Loss-Yards

3/2

Pass Breakups/QB Hurries

TARIQUE BARNES



68

Tackles

3.5-16

Tackles For Loss-Yards

1-6

Interceptions-Yards



THE OFFICIAL FRY OF HAWKEYE ATHLETICS







WHEN IN THE DES MOINES AREA,
PLEASE VISIT ONE OF OUR DES MOINES
BUSINESS PARTNERS



www.comchoicecu.org



300 Walnut Street, Suite 140 Des Moines, IA 50309 515.875.4868 www.carrlawiowa.com

IOWA OFFENSIVE DEPTH CHART

WR	6	Keagan Johnson	6-1, 197, Fr.
	3	Tyrone Tracy, Jr.	5-11, 201, Jr.
TE	84	Sam LaPorta	6-4, 249, Jr.
	85	Luke Lachey	6-6, 248, RS Fr.
LT	79	Jack Plumb	6-7, 296, Jr.
	76	Tyler Elsbury	6-5, 301, RS Fr.
LG	64	Kyler Schott	6-2, 294, Sr.
	73	Cody Ince	6-4, 282, Jr.
С	65	Tyler Linderbaum	6-3, 290, Jr.
	54	Matt Fagan	6-5, 287, Jr.
RG	77	Connor Colby	6-6, 298, Fr.
	63	Justin Britt	6-4, 302, So.
RT	56	Nick DeJong	6-6, 292, So.
	76	Tyler Elsbury	6-5, 301, RS Fr.
WR	89	Nico Ragaini	6-0, 191, Jr.
	10	Arland Bruce, IV	5-10, 193, Fr.
QB	8	Alex Padilla	6-1, 197, So.
	2	Deuce Hogan	6-4, 212, RS Fr.
RB	15	Tyler Goodson	5-10, 199, Jr.
	25	Gavin Williams	6-0, 211, RS Fr.
FB	38	Monte Pottebaum	6-1, 246, Jr.
	40	Turner Pallissard	6-0, 245, Jr.







WE TACKLE THE DRIVING...

so you can keep your head in the game.

LANDJET



www.landjet.com


#BUSINESSTRAVELREDEFINED

IOWA DEFENSIVE DEPTH CHART

LE	92	John Waggoner	6-5, 266, Jr.
	13	Joe Evans	6-2, 248, Jr.
LT	99	Noah Shannon	6-0, 289, Jr.
	91	Lukas Van Ness	6-5, 264, RS Fr.
RT	85	Logan Lee	6-5, 277, So.
	94	Yahya Black	6-5, 287, RS Fr.
RE	97	Zach VanValkenburg	6-4, 267, Sr.
	45	Deontae Craig	6-3, 263, RS Fr.
CASH	/4	Dane Belton	6-1, 205, Jr.
LEO	5	Jestin Jacobs	6-4, 236, So.
MLB	31	Jack Campbell	6-5, 243, Jr.
	34	Jay Higgins	6-2, 227, So.
WLB	44	Seth Benson	6-0, 229, Jr.
	37	Kyler Fisher	5-11, 225, So.
LC	8	Matt Hankins	6-0, 185, Sr.
	27	Jermari Harris	6-1, 185, So.
SS	26	Kaevon Merriweather	6-0, 211, Jr.
	29	Sebastian Castro	5-11, 204, So.
FS	28	Jack Koerner	6-0, 204, Sr.
	30	Quinn Schulte	6-1, 201, So.
RC	33	Riley Moss	6-1, 194, Sr.
	23	Xavior Williams	5-11, 192, Sr.













Go Hawkeyes!

AI AGAIN

"Highest in Customer Satisfaction

Among Auto Insurers in the Central Region, 3 out of 4 Years in a Row" and

"#1 in Price!"

PRISENTED TO
SHELTER
INSURANCE OF TRANSPORTED TO
SHELTER
INSURANCE STATIST
INTO ASSOCIATES
IN JAPONER
IN JAPON

For J. D. Power 2021 award information,

visit jdpower.com/awards

WE ARE PROUD TO SUPPORT

THE UNIVERSITY OF TOUR

ALBIA

Brian Lindberg

AMES

Mike Dolan

ANKENY

Rod Brannan Ilya Syrchin

CEDAR RAPIDS

Don Fuller Stephen Sherman

CENTERVILLE

Mike Miller

DAVENPORTStephanie Oliver

DES MOINES

Kyle Reeves

FAIRFIELD

Ryan Holthus

FORT DODGE

Davis Chaudron Zach Moore

JOHNSTON

Dylan Michael

MASON CITY

Dakota Fix

MUSCATINE Walton Ponce

MOUNT PLEASANT

Steve Engberg

OSAGE

Betsy Wright

OTTUMWA

Marvin Boyer

SIOUX CITY
Traci Launshy

Traci Launsby Denise Melo

URBANDALE

Monica Hoover Dillon Kimberley Jon Murrell VAN METER

Brian Gordon

WATERLOO

WAUKEE

Angie Redington

WEST DES MOINES

Joe Yamen

ShelterInsurance.com 1-800-SHELTER

IOWA SPECIAL TEAMS DEPTH CHART

PK	10	Caleb Shudak	5-8, 178, Sr.
	1	Aaron Blom	5-11, 190, RS Fr.
PT	9	Tory Taylor	6-4, 231, So.
	2	Ryan Gersonde	6-4, 197, Sr.
LS	39	Luke Elkin	6-1, 200, Fr.
	18	Austin Spiewak	6-1, 237, Sr.
Н	2	Ryan Gersonde	6-4, 197, Sr.
	9	Tory Taylor	6-4, 231, So.
PR	16	Charlie Jones	6-0, 188, Sr.
	19	Max Cooper	6-0, 191, Sr.
KR	16	Charlie Jones	6-0, 188, Sr.
	25	Gavin Williams	6-0, 211, RS Fr.

2021 FOOTBALL AWAY GAME HUDDLE LOCATIONS

The National I-Club hosts free, pre-game receptions prior to all away football games and prior to any Bowl game. The Hawkeye Huddles are free and open to all Hawkeye fans and can include cash refreshments, snacks, door prizes, Hawkeye DJ, Herky, and the Iowa Cheerleaders. For more details on our huddles and other Hawkeye events visit jointheiclub.com.

at NEBRASKA

Huddle Date: Friday, November 26 (game at 12:30 p.m.)
Huddle Location: Embassy Suites Downtown Lincoln
Huddle Time: 9:30-11:30 a.m., CT





- Moon Family Head Football Coach -

KIRK FERENTZ



BRIAN FERENTZ

OFFENSIVE COORDINATOR/ TIGHT ENDS

LEVAR WOODS

>

SPECIAL TEAMS COORDINATOR

KELVIN BELL

DEFENSIVE LINE

KELTON COPELAND

WIDE RECEIVERS

KEN O'KEEFE

QUARTERBACKS

RAIMOND BRAITHWAITE

DIRECTOR, STRENGTH & CONDITIONING

PHIL PARKER

DEFENSIVE COORDINATOR/ SECONDARY

GEORGE BARNETT

OFFENSIVE LINE

LADELL BETTS

RUNNING BACKS

JAY NIEMANN

ASSISTANT DEFENSIVE LINE/ DEFENSIVE RECRUITING COORDINATOR

SETH WALLACE

ASSISTANT DEFENSIVE COORDINATOR/ LINEBACKERS

COACHING RECORDS

FERENTZ AT IOWA (YRS.): 176-108 (23RD) OVERALL RECORD (YRS.): 188-129 (26TH)









When you are in the Iowa City and Cedar Rapids area, we encourage you to SUPPORT THE BUSINESSES THAT SUPPORT THE HAWKEYES!



3402 Merchant Street, Coralville bachmeiercarpetone.com 319.545.5678



7725 Kirkwood Boulevard SW, Cedar Rapids thehotelatkirkwood.com 877.751.5111



Skogman Realty
2530 Corridor Way, Ste. 302, Coralville
jillarmstrong.com • jill@jillarmstrong.com



4105 Westcor Ct., Ste. 2, Coralville klostermanbuild.com 319.545.7088

TO LEARN MORE ABOUT THE IOWA HAWKEYES LOCAL BUSINESS PARTNER PROGRAM,



- Douglas C. and Linda M. Mills Endowed Head Football Coach -

BRET BIELEMA

) (

RYAN WALTERS

DEFENSIVE COORDINATOR

TONY PETERSEN

OFFENSIVE COORDINATOR/ QUARTERBACKS

GEORGE MCDONALD

—

ASSISTANT HEAD COACH/ WIDE RECEIVERS

KEVIN KANE

ASSOCIATE HEAD COACH/ OUTSIDE LINEBACKERS

BART MILLER

OFFENSIVE LINE

ANDY BUH

LINEBACKERS

TERRANCE JAMISON

DEFENSIVE LINE

AARON HENRY

DEFENSIVE BACKS

BEN MILLER

SPECIAL TEAMS COORDINATOR/ TIGHT ENDS

CORY PATTERSON

PHINNING BACKS

TANK WRIGHT

_

DIRECTOR OF FOOTBALL STRENGTH & CONDITIONING

COACHING RECORDS

BIELEMA AT ILLINOIS (YRS.): 4-6 (1ST)
OVERALL RECORD (YRS.): 101-64 (13TH)





NOTALLINTERNET IS CREATED EQUAL



- Speeds from 60 Mbps up to 1 GIG*
- Delivers 99.9% network reliability[^]
- Over-delivers 120% on advertised download speeds[‡]

xtream.com

1-844-XTREAM3



THIS WEEK IN THE BIG TEN

#7/8 Michigan State at #5/4 Ohio State (11 a.m., ABC)
Rutgers at Penn State (11 a.m., BTN)
Purdue vs. Northwestern (11 a.m., BTN)
Illinois at #18/14 lowa (1 p.m., FS1)
Nebraska at #19/20 Wisconsin (2:30 p.m., ABC)
Minnesota at Indiana (2:30 p.m., BTN)
#9/8 Michigan at Maryland (2:30 p.m., BTN)

NEXT WEEK IN THE BIG TEN

November 26 #18/14 Iowa at Nebraska (12:30 p.m., BTN)

November 27

#5/4 Ohio State at #8/7 Michigan (11 a.m., FOX)

Maryland at Rutgers (11 a.m., BTN)

Northwestern at Illinois (2:30 p.m., BTN)

Indiana at Purdue (2:30 p.m., FS1)

#19/20 Wisconsin at Minnesota (2:30 p.m., ABC/ESPN or 3 p.m., FOX)

Penn State at #7/8 Michigan State (2:30 p.m., ABC/ESPN or 3 p.m., FOX)

LAST WEEK IN THE BIG TEN

#9/8 Michigan 21, #23/23 Penn State 17
#20/24 Wisconsin 35, Northwestern 7
Rutgers 38, Indiana 3
#19/14 Iowa 27, Minnesota 22
#6/5 Ohio State 59, Purdue 31
#8/9 Michigan State 40, Maryland 21

All times are Central and subject to change Rankings are AP/USA Today AFCA Coaches Poll









FEED YOUR TEAM FASTER.

FRIES THAT COOK
IN 1/2 THE TIME*



FIND THEM AT YOUR LOCAL HY-VEE GROCERY FREEZER AISLE

LESS OVEN COOK TIME COMPARED TO REGULAR MCCAIN FRIES!



2021 BIG TEN STANDINGS

EAST	CONFERENCE RECORD	OVERALL RECORD
#5/4 Ohio State	7-0	9-1
#7/8 Michigan State	6-1	9-1
#8/7 Michigan	6-1	9-1
Penn State	3-4	6-4
Maryland	2-5	5-5
Rutgers	2-5	5-5
Indiana	0-7	2-8
WEST		
#18/14 lowa	5-2	8-2
#19/20 Wisconsin	5-2	7-3
Minnesota	4-3	6-4
Purdue	4-3	6-4
Illinois	3-4	4-6
Nebraska	1-6	3-7
Northwestern	1-6	3-7

Rankings are AP/USA Today Sports AFCA Coaches Poll





The wedding venue of your CLAMS.

Celebrate your love in one of our elegant indoor and outdoor venues, including a magnificent ballroom and a picturesque garden. From wedding venue design and décor to menu selection and a host of intangible extras, we'll be at your side, ensuring a seamless event.



www.thehotelatkirkwood.com 319-848-8700 | Cedar Rapids, Iowa

AP TOP 25 STANDINGS

- Team -	- Record -	- Previous -
1 Georgia	10-0	1
Alabama	9-1	3
Cincinnati	10-0	2
4 Oregon	9-1	5
Ohio State	9-1	6
Notre Dame	9-1	7
7 Michigan State	9-1	8
8 Michigan	9-1	9
9 Oklahoma State	9-1	10
Ole Miss	8-2	12
11 Baylor	8-2	18
Oklahoma Oklahoma	9-1	4
Wake Forest	9-1	13
Brigham Young	8-2	14
UTSA	10-0	15
Texas A&M	7-3	11
17 Houston	8-1	17
18 Iowa	8-2	19
19 Wisconsin	7-3	20
Pittsburgh	8-2	25
21 Arkansas	7-3	NR
Louisiana-Lafayette	9-1	24
San Diego State	9-1	NR
Utah Utah	7-3	NR
North Carolina State	7-3	21

Others Receiving Votes: Mississippi State 52, Auburn 43, Appalachian State 32, Penn State 31, Coastal Carolina 28, Utah State 12, Kansas State 12, SMU 9, Kentucky 9, Purdue 4





Same-day, next-day, and evening appointments available

To schedule an appointment:

- → 319-384-7070
- → uihc.org/sports-medicine

