IOWA HAWKEYES (5-4, 3-3)

	(0 !) 0 0)	
9/3	South Dakota State	W, 7-3
9/10	Iowa State	L, 7-10
9/17	Nevada	W, 27-0
9/24	*at Rutgers	W, 27-10
10/1	*#4 Michigan	L, 14-27
10/8	*at Illinois	L, 6-9
10/22	*at #2 Ohio State	L, 10-54
10/29	*Northwestern	W, 33-13
11/5	*at Purdue	W, 24-3
11/12	*Wisconsin	2:35 p.m./FS1
11/19	*at Minnesota	TBA
11/25	*Nebraska	3 p.m./BTN

\*B1G Conference game

WISCONSIN BADGERS (5-4, 3-3)

9/3	Illinois State	W, 38-0
9/10	Washington State	L, 14-17
9/17	New Mexico State	W, 66-7
9/24	at #2 Ohio State	L, 21-52
10/1	#14 Illinois	L, 10-34
10/8	Northwestern	W, 42-7
10/15	at Michigan State	L, 28-34 (OT)
10/22	Purdue	W, 35-24
11/5	Maryland	W, 23-10
11/12	at Iowa	2:35 p.m./FS1
11/19	at Nebraska	TBA
11/26	Minnesota	TBA

# 2022 BIG TEN STANDINGS

#### WEST DIVISION

Rutgers

<u>Team</u>	Big Ten	Pct.	<u>Overall</u>	Pct.
Illinois	4-2	.667	7-2	.778
Minnesota	3-3	.500	6-3	667
Purdue	3-3	.500	5-4	.556
Wisconsin	3-3	.500	5-4	.630
IOWA	3-3	.500	5-4	.556
Nebraska	2-4	.333	3-6	.333
Northwester	n 1-5	.167	1-8	.111
EAST DIVIS	ION			
<u>Team</u>	<u>Big Ten</u>	Pct.	<b>Overall</b>	Pct.
Michigan	6-0	1.000	9-0	1.000
Ohio State	6-0	1.000	9-0	1.000
Penn State	4-2	.667	7-2	.778
Maryland	3-3	.500	6-3	.667
Michigan St	2-4	.333	4-5	.444
Indiana	1-5	.167	3-6	.333

.167

4-5

.444

1-5



IOWA HAWKEYES Record: 5-4, 3-3 Coaches Poll: --AP Poll: --Head Coach: Kirk Ferent

Head Coach: Kirk Ferentz Alma Mater: Connecticut Overall Record: 195-135 (27th Yr.) Record at Iowa: 183-114 (24th Yr.)

IWA FOOTBA



Record: 5-4, 3-3 Coaches Poll: --AP Poll: --Int. Head Coach: Jim Leonhard Alma Mater: Wisconsin Overall Record: 3-1 (1st Year) Record at School: 3-1 (1st Year)

WISCONSIN BADGERS

#### Date: Saturday, Nov. 12 Location: Iowa City, Iowa Stadium: Kinnick Stadium (69,250) Surface: FieldTurf Kickoff: 2:35 p.m. (CT) Series: Wisconsin leads 49-44-2 TV: FS1 Dan Hellie, play-by-play Petros Papadakis, color analyst Radio: Hawkeye Radio Network / KRUI Gary Dolphin, play-by-play Ed Podolak, color analyst Rob Brooks, sideline reporter Radio: Compass Radio Network Troy Clardy, play-by-play Steve Beuerlein, color analyst Live Audio: hawkeyesports.com Live Stats: hawkeyesports.com Twitter: @HawkeyeFootball / @IowaFBLive Satellite Radio: Sirius XM 121 or 203 (966 app)

Freshman RB Kaleb Johnson, the Big Ten Offensive and Freshman of the Week, rushed for 200 yards on 22 carries at Purdue, becoming the first Hawkeye since 2015 to reach the 200-yard mark. The 200 yards are the second most by a freshman in school history and 18th most in single game all-time. The yardage total is the third-most by a Big Ten player this season and third-most amongst all college freshmen. To the HOUSE... Johnson had a 75-yard touchdown run on the second play of the third quarter. It was

WISCONSIN at IOWA

THE SETTING

lowa's longest play of the year and the longest rush by a Hawkeye since 2020. Johnson has a team-best 553 yard and four touchdowns, 85 yards shy of breaking Tyler Goodson's freshman rushing record.

Iowa's defense has allowed three or fewer points in three games this season – the most since 2019. The Hawkeyes have a 14.3 scoring average this season, which is fifth nationally. The Hawkeyes held Purdue without a touchdown for the first time in 62 games last Saturday in West Lafayette.



During its two-game winning streak, Iowa's offense is averaging 28.5 points and 387 yards total offense. The Hawkeye rushing attack has churned out 181 yards per game, while QB Spencer Petras is 34-of-53 for 412 yards and three touchdowns.

Saturday begins the first of three straight trophy games to close out the regular season. The Hawkeyes are 22-7 in their last 29 rivalry games against Iowa State, Minnesota, Nebraska and Wisconsin.



lowa hasn't committed a turnover in two straight games and in five of its nine games this season. The Hawkeyes are 4-1 this season when they don't commit a turnover.

A total defense. The Hawkeyes rank third nationally in total defense, surrendering 264.4 yards per game. Iowa has held all nine opponents under their season average in total offense and eight of its nine opponents below their season scoring average.



TE Sam LaPorta is leading Big Ten tight ends in receptions (44) and yards (458). He is fourth nationally amongst tight ends in receptions and fifth in yards. LaPorta is Iowa's career leader amongst tight ends in receptions (139) and is second in receiving yards (1,587).



P Tory Taylor had a career-long 70-yard punt at Purdue. The Australian is third in the Big Ten and ninth nationally with a 45.9 punting average. He has 55 punts, with 23 being downed inside the 20 and 20 carrying 50 or more yards.



Senior LBs Jack Campbell and Seth Benson both rank in the top-nine in the Big Ten in tackles. Campbell is first in the league (9.9 p/game) and Benson is tied for ninth (7.9). Campbell is tied for 25th in program history with 266 tackles, while Benson is tied for 44th (234). Campbell is a semifinalist for the Bednarik, Lombardi and Butkus Awards and a Campbell Trophy finalist.

# Page 2

# @HawkeyeFootball at Purdue



# 7 SPENCER PETRAS | SR | 6-5 | 231 San Rafael, California (Marin Catholic) 28 career starts/34 career games played

• Started all 9 games... 127-of-228, 1,401 yds., 5 TDs... 192 yds, 2 TD at Purdue... 246 yds., 1 TD vs. MICH... 21-30, 220 yds, 1 TD vs. NU • 18-10 record (.643) as starting OB, 11th in school history



# 8 ALEX PADILLA | JR | 6-1 | 200

- Greenwood Village, Colorado (Cherry Creek)
- 3 career starts/12 career games played
- Made season debut at OSU... 5-for-10 32 yds., 1 INT
- First career start vs. MINN in '21, car.-high 206 yards • 2 passing TDs (72, 27), 1 rush TD (1) vs. MINN
- 55-112, 636 yards in 2021 (2 TD, 2 INT)



# 2 KALEB JOHNSON | FR | 6-2 | 212

Hamilton, Ohio (Hamilton) • 3 career starts/9 career games played • 1st career start at OSU ... leading team with 553 yards with 4 TDs on 96 att... 5.8 avg... avgs. 94.2 all-pur. yds. p/ game... 2 100-yard games... most by FR since 2010 • 200 yards on 22 att. & 75-yd. TD run at Purdue...B1G Off. POW and B1G FOW 11/7... 18th most all-time...



# 78 MASON RICHMAN | SO | 6-6 | 308

- Leawood, Kansas (Blue Valley)
- 18 career starts/21 career games played
- All 18 career starts have been at LT
- 1 of 8 true freshmen to see action in 2020
- · Redshirted in 2020, saw action in three games · Sport and recreation major



LT

# 77 CONNOR COLBY | SO | 6-6 | 308

Cedar Rapids, Iowa (Kennedy) 20 career starts/23 career games played · Started first 7 games at RT... started at LG in Week 9-10... 1st time at LG Starting RG Week 4-14 in '21 • Freshman All-American (FWAA, Maxwell Club)



# 65 LOGAN JONES | SO | 6-3 | 283

- Council Bluffs, Iowa (Lewis Central)
- 9 career starts/9 career games played
- Moved from DL to OL during 2022 spring practice · Following similar path as AA center Tyler Linder-
- baum, wearing same No. 65



# 70 BEAU STEPHENS | RS FR | 6-6 | 307

Blue Springs, Mo. (Blue Springs) • 9 career starts/10 career games played • Has started at RG in all 9 games

- Played in 1 game as a true freshman in '21
- · Played prep basketball and wrestled



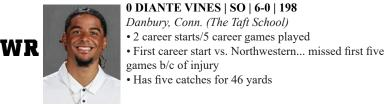
79 JACK PLUMB | SR | 6-7 | 297 Green Bay, Wisconsin (Bay Port) • 11 career starts/41 career games played • Started at RT in Week 9-10 ... started at RT Weeks 8-9, 12-14; started at LT 10-11 in '21 • 2 starts at RT in 2020

• 1 of 12 true freshmen to see action in 2018



# 10 ARLAND BRUCE IV | SO | 5-10 | 198

Olathe, Kansas (Ankeny/Olathe North) • 10 career starts/23 career games played • Has 17 rec. for 177 yards and 1 TD... 10.4 p/catch avg. • 23-yd TD run vs. Northwestern... had 3 rec./50 yards and 1 TD vs. Nevada... has 6 career TD (2 rec./4 rushing) • Iowa's punt returner - 17 returns, 125 yards







- East Haven, Conn. (Notre Dame/Avon Old Farms Prep) • 17 career starts/45 career games played
- 3 catches, 56 yards at Purdue, including 29-yd. TD... 100th
- career catch at ILL...has 21 rec. for 279 yds, 1 TD in '22
- Has 112 career rec. for 1,249 yards and 4 TDs
  - Graduated with a degree in sport and recreation mgmt.

# 84 SAM LAPORTA | SR | 6-4 | 249

- Highland, Illinois (Highland)
- 28 career starts/43 career games played
- Team-high 44 catches for 458 yds, 1 TD. in '22... most catches in B1G by
- at ILL (9-101)... 9 catches were career-high
- 139 rec. for 1,587 yards... most rec. and Žrd-most yds. all-time by Iowa TE
- Mackey Award preseason watch list for 2X year

# 38 MONTE POTTEBAUM | SR | 6-1 | 244

- Larchwood, Iowa (West Lyon)
- 12 career starts/43 career games played
- Moved to FB from LB in '19 fall camp
- 21 career rushing attempts (85 yards, 1 TD)
- 11 career receptions (88 yards)
- · Redshirted in '18 as a walk-on

# 85 LUKE LACHEY | SO | 6-6 | 252

- Columbus, Ohio (Grandview)
  - 8 career starts/22 career games played
- Has 20 career rec. for 324 yards with 2 TDs in 22 games
- Had 4 catches for career-high 84 yds. and 1st career
- TD vs. Michigan (10/1)... 6-yd TD vs. Northwestern
- 1 of 8 true freshmen to see action in 2020



- Chicago, Illinois (Richards)
- 4 career starts/11 career games played
- Has 312 yards on 85 att. with 2 TDs
- Had 83 all-purpose yards (64 rush/19 pass) with 1 TD
- at Rutgers... scored first career TD (9 yards) against ISU
- High school basketball and track & field letterwinner

# 18 DREW STEVENS | FR | 6-0 | 180

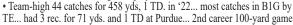
# North Augusta, S.C. (North Augusta)

• 12-for-14 on FG attempts... B1G Freshman of the Week (10/31) and Groza Star of the Week after making 4 FG vs. N'western, including a 54-yarder -- 7th longest in school history... made 51-yarder at Rutgers... tied for 11th longest all-time... made 49-yarder at OSU... 4-of-5 from 40+

Handles Iowa's kickoff duties... 24 TB/38 kickoffs



# TE













TE

RB

K







DT

DT

# 92 JOHN WAGGONER | SR | 6-5 | 267

- Des Moines, Iowa (Dowling)
- 23 career starts (consecutive)/37 career games played
- Has 23 tackles, 5 TFL and 1.5 sacks in 9 games
- Career-high 6 tackles, 0.5 sacks against NEV ... 2 TFL at ILL
- Had 25 tackles, 2.0 sacks in 2021
- 2021 Coaches Appreciation Award, Defense

#### 99 NOAH SHANNON | SR | 6-0 | 289

Aurora, Illinois (Oswego)

- 24 career starts/38 career games played
- Has 32 tackles, 5 TFL, 1 sack and 3 QH this season
- Had car.-high 8 tackles, 1.5 TFL at ILL... 5 at PUR
- Had 47 tackles, 2 sacks, 3 OBH in 2021
- Honorable mention All-Big Ten

# 85 LOGAN LEE | JR | 6-5 | 275

# Orion, Illinois (Orion)

- 23 career starts/25 career games played
- Has started 23 straight games at DT
- Has 32 tackles, 4.5 TFL and 2.5 sacks in '22
- Tied career-high with 8 tackles at ILL
- Had 48 tackles, 5 TFL, 3.0 sacks in 2021



# 13 JOE EVANS | SR | 6-2 | 246

Ames, Iowa (Ames)

- 9 career starts/39 career games played
- Has 31 tackles, 7 TFL & team-high 5 sacks in '22
- Had a sack, FF, FR and TD at Ohio State on 10/22 · Had 2 sacks and a safety against SD State
- Has 17 career sacks -- most on team



# 44 SETH BENSON | SR | 6-0 | 232 Sioux Falls, South Dakota (Washington)

- 30 career starts/46 career games played
- 2nd on team with 71 tackles, 4 QH, 3.5 TFL, 1 sack in '22
- Had 8th car. 10+ tack. game vs. MICH with career-high 14
- 105 tackles were 2nd on the team in 2021, 8 OBH were t1st
  - Has 234 career tackles... t44th all-time



# 31 JACK CAMPBELL | SR | 6-5 | 246

Cedar Falls, Iowa (Cedar Falls) • 24 career starts/47 career games played

Indianapolis, Ind. (Brebeuf Jesuit Prep)

• Has team-high 89 tack. in '22... 9.9 p/game 1st in B1G... midseason AA... semifinalist for Butkus, Lombardi & Bednarik... finalist Campbell Trophy. • Had 9 tackles and 1 INT at Ohio State (10/22)... 11 tackles vs. NU • 266 career tackles (t25 all-time)... had 12 vs. SD State, 10 vs. Nevada, 11 vs. UM and 12 at ILL ... had a safety vs. Jacks ... 5 games with 10+ tackles this season... 10 career games with 10+ tackles 34 JAY HIGGINS | JR | 6-2 | 229

· Had career-high 11 tackles vs. N'western - first game

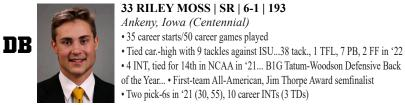


# • Has 31 tackles, 1.5 TFL, 0.5 sacks in '22 Saw action as a true FR in '20 29 SEBASTIAN CASTRO | JR | 5-11 | 207

29 career games played

with 10+ tackles

- Oak Lawn, Ill. (Richards)
- 5 career starts/23 career games played
- Has 19 tackles, 1 TFL, 1 FF, 3 PB in '22
- 1st career start at Rutgers... had a FF that led to a
- TD... also had 4 tackles
- Had 5 tackles vs. Michigan (10/1)



















# 26 KAEVON MERRIWEATHER | SR | 6-0 | 212

- Belleville, Michigan (Belleville)
- 21 career starts/42 career games played
- 38 tackles, 2 TFL, 3 INT in '22... 1st FF against ISU... INT in back-to-back games vs. NU and PUR.. 30-yd FR for TD at RU... also had INT with a 33-yd. return
- B1G Defensive Co-Player of the Week (9/26)

# 30 QUINN SCHULTE | JR | 6-1 | 208

- Cedar Rapids, Iowa (Xavier)
- 9 career starts/24 career games played
- Tied career-high with 9 tackles at ILL ... 8 tackles at OSU, 6 at PUR... also had 2nd career INT at ILL... 9 tackles vs. ISU
- t3rd on team with 50 tackles... has 6 PB, 1 INT in '22

# 3 COOPER DEJEAN | SO | 6-1 | 209

- Odebolt, Iowa (OA-BCIG)
- 9 career starts/16 career games played
- t3rd on team with 50 tackles... 3 INT, 7 PB
- Had INT in 3 straight games (ISU/NEV/at RU)... had career high 11 tackles and INT against ISU ... pick 6 at
- Rutgers (45 yd. return)... 7 tackles vs. UM • Saw action in 7 games as true freshman

# 91 LUKAS VAN NESS | SO | 6-5 | 269

- Barrington, Illinois (Barrington)
- 0 career starts/23 career games played
- Has 29 tackles, 9 TFL, 5.5 sacks and 4 QB hurries
- Tied school record with 2 punt blocks against ISU... B1G Spe-
- cial Teams POW on 9/12... 1 sack, 1.5 TFL vs. NU, 1 sack, 1 TFL at PUR... 12.5 career sacks

# 45 DEONTAE CRAIG | R-FR | 6-3 | 263

- Ft. Wavne, Indiana (Culver Academies)
- 0 career starts/15 career games played
- Has 19 tackles, 4 TFL, 3 sacks, 2 QH, 2 FF in '22
- •3 tack, 1 sack, 2.0 TFL, 1 FF vs. NW, 5 tackles, 1 TFL, 1 sack at PUR
  - 7 tackles, 1.5 tackles for loss in '21
  - Redshirted in 2020, did not see action

# 94 YAHYA BLACK | SO | 6-5 | 306

Marshall, Minnesota (Marshall)

- 0 career starts/22 career games played
- 5 tackles, 1 PB in '22... missed 5 games bc of injury
- 18 tackles, 2 QBH, 1 forced fumble in '21
- 1 of 8 true freshmen to see action in '20 (redshirted)
- Three-year letterwinner in high school basketball

# 9 TORY TAYLOR | JR | 6-4 | 230

- Melbourne, Australia (Haileybury College HS)
- B1G Special Teams POW (9/5 & 9/26); named to Ray's 8 on 9/5 & 9/19
- 45.9 avg. on 55 punts in '22, 1st in B1G, 5th in NCAA...
- 20 50+, 23 inside 20... career-long 70 yd. at PUR... midseason AA in '22... 8 punts, 51.8 yds. at Purdue • Career-high 10 punts, 47.9 avg... 7 inside 20 against SD State

• 46.1 yds. per punt, 4th in B1G; 80 punts 2nd in NCAA in '21 • All-Big Ten honorable mention Ray Guy semifinalist in '21

• Ray Guy Watch List ... preseason AA by Athlon

### **GENERAL INFORMATION**

Location: Iowa City, Iowa Founded: 1847 Enrollment: 30,448 President: Barb Wilson Director of Athletics: Gary Barta Conference: Big Ten (West Division) Nickname: Hawkeyes Mascot: Herky Colors: Black and Gold (PMS 116) First Year of Football: 1889 All-Time Record: 681-570-39 All-Time Bowl Record: 17-16-1 National Champions: 1921, '22 '56, '58, '60

#### STADIUM INFORMATION

Stadium: Kinnick Stadium Field: Duke Slater Field Opened: 1929 Capacity: 69,250 Playing Surface: Field Turf All-Time Record: 307-191-15

#### IOWA COACHES GAME DAY LOCATIONS

#### OFFENSE

Brian Ferentz (field)	Off. Coord./QBs	*1(
Ladell Betts (field)	Running Backs	11,
Kelton Copeland (booth	) Wide Receivers	*1
George Barnett (field)	Offensive Line	11,
Abdul Hodge (field)	Tight Ends	11, *1(
DEFENSE		11, *1(
Phil Parker (field)	Def. Coord./DBs	11
Kelvin Bell (field)	Defensive Line	*1(
Jay Niemann (booth)	Asst. Defensive Line	10,
Seth Wallace (field)	Asst. Def. Coord./LBs	*1(
		10,
SPECIAL TEAMS		*1(
		*1(

LeVar Woods (field)	ST Coordinator

#### **UI ATHLETIC COMMUNICATIONS**

Office: (319) 335-9411

Director (Contact): Steve Roe Email: .....steven-roe@uiowa.edu Associate (Secondary Contact): Matt Weitzel Email: ...... matthew-weitzel@uiowa.edu

Associate: James Allan Email: ...... james-allan@uiowa.edu Administrative Assistant: Rhonda Wetjen

Email: .....rhonda-wetjen@uiowa.edu

#### Mailing Address:

S300 Carver-Hawkeye Arena Iowa City, IA 52242-1020

#### THE SERIES

• Saturday will be the 96th meeting between Iowa and Wisconsin. Through 95 games, Wisconsin leads 49-44-2.

• Iowa is 25-20-1 all-time in games played in Iowa City. Iowa is 19-29-1 all-time in games played in Madison.

• The Hawkeyes snapped a five-game losing skid against the Badgers in 2020, winning 28-7 in lowa City before Wisconsin was victorious, 27-7, last season in Madison.

• The Badgers have won four of the last five meetings inside Kinnick Stadium.

SERIES RESULT	rs				
10/29/1894	L	0-44	*10/10/70	W	24-14
11/03/06	L	4-18	*10/30/71	W	20-16
*11/02/07	Ĺ	5-6	11/04/72	L	14-16
11/23/11	Ĺ	0-12	11/10/73	L	7-35
*11/04/12	Ĺ	10-28	*11/09/74	L	15-28
11/27/17	Ĺ	0-20	*11/08/75	Ŵ	45-28
11/15/24	Ŵ	21-7	11/06/76	L	21-38
11/13/26	L	10-20	11/12/77	Ŵ	24-8
*11/07/25	Ĺ	0-6	*11/18/78	Ŵ	38-24
11/12/27	Ŵ	16-0	10/27/79	Ŵ	24-13
*11/17/28	L	0-13	*11/01/80	W	22-13
10/26/29	Ŵ	14-0	11/14/81	W	17-7
10/08/32	L	0-34	*11/13/82	Ŵ	28-14
*10/21/33	Ŵ	26-7	11/05/83	Ŵ	34-14
10/16/37	L	6-13	*11/03/84	Т	10-10
*10/08/38	Ĺ	13-31	10/12/85	Ŵ	23-13
10/28/39	Ŵ	19-13	*10/11/86	Ŵ	17-6
*10/12/40	Ŵ	30-12	10/10/87	Ŵ	31-10
10/18/41	L	0-23	*10/08/88	Ŵ	31-6
*10/07/42	Ŵ	6-0	10/14/89	Ŵ	31-24
*10/02/43	L	5-7	*10/13/90	Ŵ	30-10
11/11/44	L	7-26	10/12/91	Ŵ	10-6
*11/03/45	L	7-27	*10/10/92	Ŵ	23-22
11/09/46	Ŵ	21-7	11/18/95	Ŵ	33-20
11/08/47	L	14-46	*11/16/96	Ŵ	31-0
*10/30/48	Ŵ	19-13	11/08/97	L	10-13
11/12/49	L	13-35	*10/24/98	L	31-0
*10/14/50	L	0-14	11/13/99	L	3-41
11/17/51	L	7-34	*10/28/00	L	7-13
*10/18/52	L	13-42	11/03/01	L	28-34
10/31/53	L	6-10	*11/2/02	Ŵ	20-3
*10/30/54	Ŵ	13-7	11/22/03	Ŵ	27-21
10/01/55	L	14-37	*11/20/04	Ŵ	30-7
*10/13/56	Ŵ	13-7	11/12/05	Ŵ	20-10
*10/19/57	Ŵ	21-7	*11/11/06	L	21-24
10/18/58	Ŵ	20-9	9/22/07	Ĺ	13-17
10/17/59	L	16-25	*10/18/08	Ŵ	38-16
*10/15/60	Ŵ	28-21	10/17/09	Ŵ	20-10
*10/12/61	Ŵ	47-15	*10/23/10	L	30-31
10/20/62	L	14-42	*11/2/13	L	9-28
*10/19/63	Ĺ	7-10	*11/22/14	L	24-26
10/17/64	Ĺ	21-31	10/3/15	Ŵ	10-6
10/02/65	Ĺ	13-16	*10/22/16	L	9-17
*10/01/66	Ĺ	0-7	11/11/17	L	14-38
10/21/67	T	21-21	*9/23/18	L	17-28
*10/19/68	Ŵ	41-0	11/9/19	Ĺ	22-24
10/11/69	L	17-23	*12/12/20	Ŵ	28-7
-, ,			10/30/21	L	7-27
*			-,,		

\*- - at Iowa City

#### HAWKEYE HISTORY

lowa has played 1,290 games since beginning football in 1889. Iowa's overall record is 681-570-39 (.544). That includes a 423-226-16 (.649) record in home games, a 258-344-23 (.432) record in games away from Iowa City, a 351-388-25 (.476) mark in Big Ten games and a 307-191-15 (.623) record in Kinnick Stadium.



# @HawkeyeFootball vs. Wisconsin

# HEAD COACH KIRK FERENTZ

Kirk Ferentz (pronounced FAIR-rintz, rhymes with parents) is in his 24th season as Moon Family Head Football Coach at Iowa. He is the dean of NCAA Division I football coaches and is Iowa's all-time winningest coach, surpassing Hayden Fry in 2019. His contract runs through the 2029 season.

- Named Big Ten Coach of the Year four times in his career (2002, 2004, 2009, 2015). Only Michigan's Bo Schembechler (6) has more conference coach of the year awards.
- Guided lowa to Big Ten titles in 2002 and 2004, and Big Ten West Division titles in 2015 and 2021.
- Named Woody Hayes, Eddie Robinson, and Bobby Dodd Coach of the Year in 2015. Was a finalist for the Maxwell Football Club, Paul "Bear" Bryant Coach of the Year award.
- Ferentz is fourth all-time with 183 overall wins as a member of the Big Ten. He has 113 Big Ten wins, which ranks fourth all-time.
- Named the 2002 Associated Press and Walter Camp National Coach of the Year and AFCA Regional Coach of the Year.
- Iowa has made two BCS bowl appearances, including a 24-14 win in the 2010 FedEx Orange Bowl, and one CFP Bowl (2016).
- Iowa has played in 12 January bowl games with five January bowl victories (2004 Outback Bowl, 2005 Capital One Bowl, 2009 Outback Bowl, 2010 FedEx Orange Bowl, 2019 Outback Bowl).
- Iowa has posted a 174-93 (.652) overall mark and a 109-68 (.616) Big Ten record since 2001. Ferentz has placed in the top one-half of the conference 15 times, including Big Ten titles in 2002 and 2004, a second-place finish in 2009, and West Division titles in 2015 and 2021.
- At Iowa, Ferentz holds an overall record of 183-114 (.616) and a 113-82 (.579) mark in Big Ten games. He is Iowa's all-time winningest football coach with 183 wins. In 26 seasons as a college head coach, he holds a career mark of 195-135 (.591), giving him the fourth most wins among active head coaches.
- The only Division I head coach to coach three sons at the same college. Brian, an assistant coach since 2012 and Iowa's offensive coordinator, was a Hawkeye letterman from 2003-05. James was a three-year starter on the Hawkeye offensive line before graduating in May, 2013. Steven was a senior offensive lineman in 2016.

YEAR	OVERALL	(PCT)	BIG TEN	(PCT)	BOWL
2022	<u>5-4</u>	.556	3-3	.500	DOWL
					Citruc
2021	10-4	.714	7-2	.778	Citrus
2020	6-2	.750	6-2	.750	Music City
2019	10-3	.769	6-3	.667	Holiday
2018	9-4	.692	5-4	.556	Outback
2017	8-5	.615	4-5	.444	Pinstripe
2016	8-5	.615	6-3	.667	Outback
2015	12-2	.857	8-0	1.000	Rose
2014	7-6	.538	4-4	.500	TaxSlayer
2013	8-5	.615	5-3	.625	Outback
2012	4-8	.333	2-6	.250	
2011	7-6	.538	4-4	.500	Insight
2010	8-5	.615	4-4	.500	Insight
2009	11-2	.846	6-2	.750	Orange
2008	9-4	.692	5-3	.625	Outback
2007	6-6	.500	4-4	.500	
2006	6-7	.462	2-6	.250	Alamo
2005	7-5	.583	5-3	.625	Outback
2004	10-2	.833	7-1	.875	Citrus
2003	10-3	.769	5-3	.625	Outback
2002	11-2	.846	8-0	1.000	Orange
2001	7-5	.583	4-4	.500	Alamo
2000	3-9	.250	3-5	.375	
1999	1-10	.091	0-8	.000	
Overall	183-114	.616	113-82	.579	

#### FERENTZ COACHING RECORD AT IOWA (24th season)



Moon Family Head Football Coach Kirk Ferentz has 113 Big Ten wins as Iowa's head coach, the fourth most of any coach in Big Ten Conference history. The Hawkeyes defeated Penn State, 41-21, on Nov. 21, 2020, to earn Ferentz' 100th conference win. • Ferentz' 183 wins in all games coached as a member of the Big Ten Conference rank fourth all-time in league history. He is one of five coaches in Big Ten Conference history to win at least 150 games as a member of the Big Ten Conference. The top five include Woody Hayes (202), Amos Alonzo Stagg (199), Bo Schembechler (194), Ferentz (182) and Joe Paterno (162).

• Ferentz (183-114) became Iowa's all-time winningest coach on Sept. 1, 2018. The Hawkeyes defeated Northern Illinois, 33-7. It was Ferentz's 144th win as Iowa's head coach, one more than his predecessor, Hayden Fry (143-89-6). Fry coached Iowa for 20 years (1979-98).

• Both Ferentz (183, 113) and Fry (143, 96) rank in the top 10 in overall wins and Big Ten wins. Only Iowa and Michigan have two coaches ranked in the top 10 of both win categories (Bo Schembechler 194, 143; and Lloyd Carr 122, 81).

Ferentz is fourth among active coaches with 195 career victories.
Iowa is the only school in the country to have just two head football coaches since 1979.

# FERENTZ TOPS IN LONGEVITY

Kirk Ferentz is in his 24th season as Iowa's head football coach. He is the longest tenured active head coach in college football. Ferentz was named Iowa head coach on Dec. 2, 1998. Among Big Ten coaches, only Pat Fitzgerald (2006) has been at his current school for 10 seasons or more.

• Defensive coordinator Phil Parker has been with Ferentz throughout his tenure, as he is in his 24th season on Iowa's staff, including his 11th as defensive coordinator. He is the longest tenured defensive coordinator in FBS.

• Ferentz is the only Division I coach to coach three sons. Brian Ferentz, a former Hawkeye letterman and captain (2003-05), is in his 11th season on Iowa's coaching staff. James Ferentz was a three-year starter on the Hawkeye offensive line and a team captain before graduating in 2013. Steven was an offensive lineman and letterwinner in 2015 and 2016. James Ferentz is currently a member of the NFL's New England Patriots, while Steven Ferentz is on the coaching staff of the NFL's Miami Dolphins.

#### LONGTIME ASSISTANTS

lowa's coaching staff boasts some of the top longevity in the nation with its assistant coaches. The Hawkeyes are one of five schools nationally with a minimum of five assistants that are entering their seventh-plus year of full-time coaching at the school in 2022.

Asst. Coaches | School

- 6 | Utah, Navy, Stanford
- 5 | Iowa, Wake Forest

#### **OUR HEAD ATHLETIC TRAINER**

Iowa football's head athletic trainer Kammy Powell is in her fourth season with the program. Powell is one of 12 females as the primary care provider in college football.





# **OVERALL WINS** (all games played as member of B1G)

	Coach, Team	Wins	Seasons	Years
1.	Woody Hayes, OSU	205	28	1951-78
2.	Amos Alonzo Stagg, CHI	199	37	1896-32
3.	Bo Schembechler, MICH	194	21	1969-89
4.	Kirk Ferentz, IOWA	183	22	1999-pr.
5.	Joe Paterno, PSU	162	19	1993-11
6.	Hayden Fry, IOWA	143	20	1979-98
7.	Henry Williams, MINN	136	22	1900-21
8.	Robert Zuppke, ILL	131	29	1913-41
9.	Lloyd Carr, MICH	122	13	1995-07
10.	Barry Alvarez, WIS	119	18	1990-05

#### **BIG TEN CONFERENCE WINS**

	Coach, Team	Wins	Seasons	Years
1.	Woody Hayes, OSU	153	28	1951-78
2.	Bo Schembechler, MICH	143	21	1969-89
3.	Amos Alonzo Stagg, CHI	115	37	1896-32
4.	Kirk Ferentz, IOWA	113	22	1999-pr.
5.	Hayden Fry, IOWA	96	20	1979-98
6.	Joe Paterno, PSU	95	19	1993-11
7.	Lloyd Carr, MICH	81	13	1995-07
8.	Robert Zuppke, ILL	76	29	1913-41
9.	Duffy Daugherty, MSU	72	19	1954-72
10.	John Cooper	70	13	1988-00

#### HAWKEYES UNDER FERENTZ

Overall	183-114
vs. ranked teams	33-50
vs. unranked teams	.149-64
vs. Big Ten teams	. 113-84
vs. Big Ten teams (home)	
vs. Big Ten teams (away)	
vs. Big Ten teams (neutral)	
When rushing for 150 yards or more	
When rushing for 200 yards or more	
When passing for 250 yards or more	48-26
When passing for 300 yards or more	
When Iowa player rushes for 100 yards	
When opponent has 100-yard rusher	24-53
When opponent has 300-yard passer	18-14
When scoring 30 points or more	98-9
When scoring 20 points or more	143-44
When opponent scores 25 points or more	19-66
When holding opponent to 10 pts or less	73-4
When Iowa scores first	.139-37
When Iowa leads at halftime	146-29
When Iowa trails at halftime	28-82
When game is tied at halftime	10-6
When Iowa leads after 3 quarters	155-20
When Iowa trails after 3 quarters	19-87
When game is tied after 3 quarters	9-7
Games decided by 10 points or less	60-59
Games decided by 7 points or less	49-57
Games decided by 3 points or less	22-37
When Iowa has a positive turnover margin	114-25
When opponent has a positive turnover margin	ı25-59
When the turnover margin is equal	40-27
When returning a punt/kickoff for a score	
Overtime games	7-5
When temperature is 50 degrees or above.	
When temperature is below 50 degrees	
When temperature is over 90 degrees	
When raining:	16-10

#### THE LAST MEETING – Wisconsin 27, Iowa 7 (Oct. 30, 2021 – Madison, Wis.)

Wisconsin built a 20-0 first-half lead en route to a 27-7 victory over lowa on Oct. 30 at Camp Randall Stadium. The Badgers limited the Hawkeyes to 156 yards of total offense and forced three turnovers. QB Spencer Petras (9-of-19, 93 yards) and QB Alex Padilla (3-of-6, 39 yards) combined for 132 yards passing, but Iowa's rushing attack gained just 24 yards on 30 attempts.

#### **TROPHY COLLECTION**

Iowa and Wisconsin will battle for the Heartland Trophy on Saturday in Iowa City. It is Iowa's second trophy game of the 2022 season, and it begins a stretch of three straight trophy games to close out the regular season.

• The Hawkeyes fell 10-7 to Iowa State in their first trophy game of the 2022 season. It was the Hawkeyes' first loss to the Cyclones since 2014.

• Iowa is 25-8 in its last 33 trophy games (includes bowl games and conference championships). The Hawkeyes are 22-7 in their last 29 rivalry trophy games (Iowa State, Minnesota, Nebraska, Wisconsin).

Trophy	Opponent	Date	Result	Streak
Cy-Hawk	at Iowa State	9/10/22	L, 7-10	lowa State-1
Heartland	at Wisconsin	10/30/21	L, 7-27	Wisconsin-1
Floyd of Rosedale	vs. Minnesot	a 11/13/21	W, 27-22	lowa-7
Heroes	vs. Nebraska	11/26/21	W, 28-21	lowa-7

#### IN THE RANKINGS

 Iowa has been ranked in the AP Top 25 at least once in each of the last seven seasons, the third-longest streak in school history.

 Iowa finished the 2021 season ranked 23rd in the coaches' poll and 23rd in the AP poll. It marked the 26th time in program history that Iowa finished the season ranked in the top 25. Iowa has finished ranked 15th or better in the AP poll six times in 23 completed seasons under head coach Kirk Ferentz.

• These are Iowa's most recent wins versus nationally ranked opponents:

Home:	23-20 over #4 Penn State 10/9/21
	34-6 over #17 Indiana 9/4/21
	28-7 over #25 Wisconsin 12/12/20
Road:	27-17 over #9 Iowa State, 9/11/21
	40-10 over #20 Northwestern, 10/17/15
	10-6 over #18 Wisconsin, 10/3/15
Neutral:	49-24 over #22 USC, Holiday Bowl, 12/27/19
	27-22 over #18 Mississippi State, Outback Bowl, 1/1/19
	27-24 over #12 Missouri, Insight Bowl, 12/28/10

#### CAMPBELL'S MIDSEASON RESUME

Along with being selected to five midseason All-America teams, LB Jack Campbell has been named a semifinalist for the 2022 Rotary Lombardi Award, Chuck Bednarik Award and Dick Butkus Award. The Cedar Falls, Iowa, native is also a finalist for the prestigious William V. Campbell Trophy.

#### LAPORTA BREAKS TIGHT END MARK

Senior TE Sam LaPorta became Iowa's career receptions leader amongst tight ends during the road game at No. 2 Ohio State when he totaled six catches for 55 yards. The Illinois native moved past the 1,500 career receiving yards mark against Northwestern; he has 139 receptions for 1,587 yards. LaPorta is 20th in program history in receiving yards and ranks second all-time amongst Hawkeye tight ends.

• LaPorta was targeted 16 times at Illinois on Oct. 8 and finished with a career-high nine receptions for 101 yards and he finished with three receptions for 71 yards and one touchdown - his first of the season - in the road win at Purdue. LaPorta has two career 100-yard receiving games as he also had seven catches for 122 yards and one touchdown against Kentucky in the Citrus Bowl.

 LaPorta is leading Big Ten tight ends in both receptions and receiving yards this season, as he has 44 receptions for 458 yards and one touchdown. His 44 receptions are tied for fourth most amongst tight ends nationally.

1. Marv Cook 126-1,825

2. Sam LaPorta 139-1,587



# IOWA CAREER PASSING YARDS

	Name	Comp-Yards	Years
1.	Chuck Long	792-10,461	1981-85
2.	Nate Stanley	673-8,302	2016-19
3.	Drew Tate	665-8,292	2003-06
4.	Ricky Stanzi	542-7,377	2007-10
5.	Chuck Hartlieb	512-6,934	1986-88
6.	Matt Rodgers	550-6,725	1988-91
7.	Matt Sherman	488-6,399	1994-97
8.	James VandenBerg	507-5,786	2009-12
9.	C.J. Beathard	454-5,562	2013-16
10.	Spencer Petras	438-4,875	2019-pres.
11.	Jake Rudock	417-4,819	2012-14

#### **IOWA CAREER TOTAL OFFENSE** Name Total Years 1981-85 1. Chuck Long 10,254 2. Drew Tate 8,427 2003-06 8,198 2016-19 3. Nate Stanley 4. **Ricky Stanzi** 7.373 2007-10 5. Matt Rodgers 6,855 1988-91 Chuck Hartlieb 6,570 1986-88 6. 7. C.J. Beathard 5,991 2013-16 Matt Sherman 5,948 1994-97 8. James VandenBerg 5,853 2009-12 9. 10. Jake Rudock 5,213 2012-14 11. Spencer Petras 4,644 2019-pres. 12. Kyle McCann 4,215 1998-01 1993-96 13. Sedrick Shaw 4,156

IOWA CAREER RECEIVING				
	Name	<b>Rec-Yards</b>	TD	Years
13.	K. Martin-Manley	174-1,799	12	2011-14
14.	Travis Watkins	108-1,765	10	1986-89
15.	Matt VandeBerg	134-1,686	10	2013-17
16.	Bill Happel	112-1,685	10	1982-85
17.	Al Bream	114-1,642	7	1966-68
18.	I. Smith-Marsette	110-1,615	14	2017-20
19.	Ed Hinkel	135-1,588	15	2002-05
20.	Sam LaPorta	139-1,587	52	019-pres.

• LaPorta has had at least one reception in 12 straight games and in 21 of his last 22 contests. He has been Iowa's top receiver in eight of nine games in 2022.

• LaPorta led the team in receptions, receiving yards and touchdowns (tied) in 2021 when he had 53 catches for 670 yards and three touchdowns. He led Big Ten tight ends in receptions, yards, yards after catch (299), yards after contact (206) and catches of 15+ yards (18) in 2021.

#### BACK-2-BACK

The Hawkeyes have put together their two best offensive performances in consecutive weeks, finishing with a season-high 33 points and 398 yards of total offense against Northwestern and 376 yards total offense at Purdue.

• lowa is averaging 28.5 points and 387 yards per game during the two-game winning streak. The team's rushing attack churned out 178 yards against the Wildcats and a season-high 184 yards in West Lafayette. Iowa is averaging 181 yards on the ground in the two wins.

• The 398 yards against Northwestern were the most for the team since gaining 428 yards at Maryland (W, 51-14) in 2021.

• Iowa had a season-long 91-yard scoring drive at Purdue, which was capped by Sam LaPorta's first touchdown reception of the season.

• The Hawkeyes scored on their first four offensive possessions to start the game (FG, TD, FG, TD) against Northwestern and on seven of their eight offensive possessions. (Iowa scored on nine straight offensive possessions at Maryland in 2021).

#### KJ2

Freshman RB Kaleb Johnson had his first career 200-yard game (second career 100-yard game), finishing with 200 yards on 22 attempts with one touchdown – his fourth of the season – in the road win at Purdue. The yardage and attempts were both career highs.

• The 200 rushing yards are the 18th-most in a single game in program history and the secondmost by a Hawkeye freshman all-time (Marcus Coker, 219 vs. Missouri, Insight Bowl). He is the first player to rush for 200 yards in a game since 2015.

• The 200 yards are the third-most by a Big Ten player this season and the third-most by all college freshmen.

• Johnson is the first Hawkeye freshman since Coker in 2010 to have two 100-yard rushing games (129 vs. Indiana; 219 vs. Missouri).

• Johnson had a career-long 75-yard touchdown run on the second play of the third quarter. It is lowa's longest rush since Tyler Goodson's 80-yard touchdown run against Wisconsin in 2020.

Johnson also had a career-best two receptions for 17 yards at Purdue.

• Johnson rushed for his first 100-yard game in his third career contest, finishing with 103 yards on seven carries and scoring two touchdowns against Nevada on Sept. 17. The Ohio native had touchdown runs of 40 and 55 yards to become the first Hawkeye in at least the last 20 years to have two rushing touchdowns of 40+ yards in a single game.

• Johnson is the first Iowa freshman to eclipse 100 yards since Tyler Goodson (13-116-1 TD) at Nebraska in 2019. Johnson is also the first Iowa freshman with 100+ yards and two touchdowns in a game since Coker in the 2010 Insight Bowl.

• He narrowly missed another 100-yard game, finishing with 93 yards on 14 carries in Iowa's 33-13 win over Northwestern.

• Through nine games, Johnson has a team-best 553 yards with four touchdowns. His 24 points are second on the team.

• Johnson is 85 yards shy of breaking Tyler Goodson's freshman rushing record of 638 yards in 2019.

• Johnson has a team-high 848 all-purpose yards, averaging 94.2 yards per game. He is averaging 24.6 yards per kickoff return.

#### PETRAS UNDER CENTER

• During lowa's two-game winning streak, QB Spencer Petras has completed 34-of-53 attempts for 412 yards and three touchdowns.

• In Iowa's five wins, Petras has completed 70-of-121 passes for 844 yards with four touchdowns and one interception. He is completing 57.9 percent of his passes and averaging 168.8 yards per game.

#### WELCOMED REINFORCEMENT

A week after making his 2022 season debut at Ohio State, sophomore WR Diante Vines made his first career start against Northwestern. The Connecticut native was targeted five times in the game, where he made a pair of catches for 22 yards. Vines missed the first six games with a wrist injury.

• Vines has five catches for 46 yards since returning Oct. 22 at Ohio State.



#### CAREER INTERCEPTIONS (Min. 8 INTs)

(				
		Name	INT	Yrs.
	1.	Devon Mitchell	18	1982-85
		Nile Kinnick	18	1937-39
	3.	Jovon Johnson	17	2002-05
	4.	Desmond King	14	2013-16
		Damien Robinson	14	1993-96
	6.	Tyler Sash	13	2008-10
	7.	Brett Greenwood	12	2007-10
		Steve Wilson	12	1966-68
		Plez Atkins	12	1994-97
		Brad Quast	12	1986-89
	11.	Riley Moss	11	2018-pres.

# NCAA INTERCEPTION LEADERS SINCE 2013

	<u>Name</u>	Ints	<u>TDs</u>
1.	lowa	151	21
2.	San Diego State	146	16
3.	Clemson	144	16
4.	Ohio State	142	25
5.	Louisiana Tech	140	23
6.	Alabama	137	27
7.	Appalachian State	134	17
	Oregon	134	15
9.	Houston	133	15
	Wisconsin	133	12

#### SCORING DEFENSE SINCE 2009

	<u>Name</u>	<u>G</u>	<u>Pts.</u>	PPG.
1.	Alabama	190	2,827	15.05
2.	Wisconsin	178	3,216	18.12
3.	lowa	174	3,313	19.04
4.	Clemson	188	3,582	19.05
5.	Ohio State	178	3,399	19.10
6.	Georgia	183	3,506	19.16
7.	Penn State	173	3,463	20.02
8.	LSU	176	3,580	20.34
9.	Appalachian State	113	2,330	20.62
10.	Boise State	175	3,619	20.68

#### YARDS PER PLAY SINCE 2009

	SINCE E005				
	<u>Name</u>	<u>G</u>	<u>Yards</u>	Y/Play	
1.	Alabama	190	53,968	4.45	
2.	Clemson	188	60,015	4.74	
3.	Iowa	174	57,137	4.83	
	Georgia	183	57,375	4.83	
5.	Ohio State	178	57,888	4.86	
6.	Penn State	174	58,608	4.87	
7.	Wisconsin	178	54,904	4.97	
8.	Michigan State	174	57,364	4.99	
	Florida	174	57,175	4.99	
10.	Appalachian State	113	37,168	5.00	
	TCU	173	59,201	5.00	

# collegepressbox

collegepressbox is the official media website for Division I football. Access and download game notes, quotes, statistics, media guides, headshots, logos and more for all FBS schools, conferences, postseason games, awards and the College Football Playoff. For access, please register for an account at collegepressbox. com/register.

# TURNOVER FREE

The Hawkeyes did not commit a turnover offensively for the second straight game and for the fifth time this season at Purdue. Iowa is 4-1 this season when it doesn't commit a turnover. The lone loss was the 27-14 home loss to No. 4 Michigan on Oct. 1.

### IOWA'S DEFENSE ...

- is No. 1 in FBS, allowing 3.85 yards per play.
- has given up 200 or fewer yards in five games this season.

• has held opponents to 13 or fewer points in seven of nine games, five opponents at 10 or fewer points and three at three or fewer points. (Iowa held eight opponents under 13 points in 1991 during the 10-1-1 season).

• has held six of nine opponents under 100 yards rushing. Iowa limited Northwestern to 18 yards on Oct. 29 – the fewest since holding Northern Iowa to six yards in 2018. They were the sixth-fewest rushing yards allowed in the Kirk Ferentz era and the fewest allowed against a Big Ten foe since limiting Minnesota to seven yards in 2008.

• has held eight of its nine opponents below their season scoring average and all nine opponents below their season total offense average.

• kept Purdue out of the end zone, allowing only a second quarter field goal. It was the first time in 62 games (dating back to 2017) that the Boilermakers didn't score a touchdown.

• is No. 3 nationally in total defense (264.4), fourth in defensive touchdowns (3), fifth in scoring defense (14.3), fifth in team passing efficiency defense (106.14), eighth in rushing defense (92.8) and 10th in passing yards allowed (171.7).

# **EVANS ON THE PROWL**

DL Joe Evans has registered a sack in each of Iowa's last three games, including a sack, forced fumble and touchdown at Ohio State on Oct. 22. Evans is second on the team with five sacks; DL Lukas Van Ness is leading the team with 5.5 sacks.

# SACK YOU VERY MUCH

2

2

2 2 2

2

2

Iowa registered a season-high seven sacks against Northwestern, with all seven sacks coming from different Hawkeyes – DL Lukas Van Ness, DL Deontae Craig, DL Ethan Hurkett, DL Logan Lee, DL Noah Shannon, LB Seth Benson and DL Joe Evans. The seven sacks are the most for the program against a Big Ten team since tallying seven sacks against Northwestern in 2000. (Iowa has seven sacks last season against Kent State.)

• Iowa also had 10 tackles for loss against Northwestern – its second game with 10+ TFL this season. Van Ness is leading the team with 8.5 TFL.

# **TRUE FRESHMEN STARTERS SINCE 1999**

Since 1999, Kirk Ferentz's first year as Iowa head coach, 32 true freshmen have started for the Hawkeyes.

2022 Kaleb Johnson, RB (3 games)	2012 Greg Garmon, RB (1 game)
2021 Connor Colby, OL (11 games) 2021 Keagan Johnson, WR (9 games)	2011 Jordan Canzeri, RB (1 game)
2021 Arland Bruce IV, WR (4 games)	2010 Marcus Coker, RB (2 games) 2010 James Morris, LB (4 games)
2019 Tyler Goodson, RB (2 games)	
2019 Dane Belton, DB (3 games) 2019 Jack Campbell, LB (1 game)	2009 Brandon Wegher, RB (2 games)
2019 Sam LaPorta, TE (1 game)	2007 Bryan Bulaga, LG (5 games) 2007 Dominique Douglas, WR (11 games)
2018 Riley Moss, CB (6 games)	
2018 Julius Brents, CB (5 games)	2006 A.J. Edds, LB (1 game)
2017 Matt Hankins, FS (2 games)	2003 Mike Jones, LG (7 games)
2017 Ihmir Smith-Marsette, WR (3 games) 2017 Tristan Wirfs, OL (7 RT, 1 LT)	2003 Champ Davis, FB (1 game)
	2000 Benny Sapp, CB (8 games)
2016 Manny Rugamba, CB (3 games)	2000 Bob Sanders, SS (4 games) 2000 Jonathan Babineaux, FB (3 games)
2015 Jerminic Smith, WR (2 games)	
2015 James Daniels, LG (2 games)	1999 Fred Barr, LB (6 games)
2013 Matt VandeBerg, WR (2 games)	
2013 Desmond King, CB (12 games)	

130

#### **CAPTAINS BY WEEK**

SDSU: Campbell, LaPorta, Merriweather, Moss ISU: Campbell, LaPorta, Merriweather, Moss NEV: Campbell, LaPorta, Merriweather, Moss RUT: Campbell, LaPorta, Merriweather, Moss MICH: Campbell, LaPorta, Merriweather, Moss OSU: Campbell, LaPorta, Merriweather, Moss NU: Campbell, LaPorta, Merriweather, Moss PUR: Campbell, LaPorta, Merriweather, Moss WIS: Campbell, LaPorta, Merriweather, Moss MIS: Campbell, LaPorta, Merriweather, Moss

NEB:

#### **CAREER TACKLES**

-	Name	Tackles	Yrs.
21.	Todd Simonsen	272	1979-81
22.	Anthony Hitchens	270	2010-13
	Rick Penney	270	1972-75
24.	Jeremiha Hunter	269	2007-10
25.	Pat Dean	266	1978-81
	Jack Campbell	266	2019-pr.
27.	Rod Barnhart	264	1967-69
28.	Desmond King	263	2013-16
29.	John Derby	262	1988-91
30.	Craig Clemons	261	1969-71
31.	Jared DeVries	260	1995-98
32.	Dave Simms	256	1971-72
33.	Dave Bryant	253	1872-75
34.	Pat Angerer	248	2006-09
	Merton Hanks	248	1987-90
36.	Dan LaFleur	247	1972-74
37.	Jim Johnson	245	1987-90
38.	Mel Cole	244	1978-81
39.	Leven Weiss	240	1976-79
40.		237	2009-12
	Vernon Rollins	237	1995-97
42.	Antwan Allen	235	2002-05
	Kevin Spitzig	235	1980-84
44.	Bo Bower	234	2014-17
	Matt Kroul	234	2005-08
	Seth Benson	234	2019-pr.
47.	Dave Droons	232	1969-70
	John Harty	232	1969-70
	Mark Bortz	231	1979-82
50.	Bobby Stoops	230	1979-82

#### MIDSEASON HONORS

LB Jack Campbell and P Tory Taylor earned multiple midseason All-America honors for their play during the first half of the 2022 season.

• Campbell was on the All-America teams selected by The Athletic, ESPN.com, SportingNews. com, CBSSports.com and Pro Football Focus, while Taylor was included on both The Athletic and CBSSports.com teams.

#### THE ACADEMIC HEISMAN

Senior LB Jack Campbell is a finalist for the 2022 William V. Campbell Trophy and a member of the National Football Foundation National Scholar-Athlete class. He is one of 15 players included on the list for the premier scholar-athlete award that annually recognizes an individual as the absolute best in the nation for their combined academic success, football performance and exemplary leadership.

• Campbell is the seventh Iowa football student-athlete to be named a NFF National Scholar-Athlete. He is the first since LB James Morris in 2013.

#### DYNAMO DREW

True freshman walk-on K Drew Stevens is 12-for-14 on field goal attempts this season – the most field goals by a Hawkeye freshman since Mike Meyer (14 FG) in 2010. The South Carolina native is 5-for-5 from 20-29 yards, 2-for-2 from 30-39 yards, 2-of-4 from 40-49 and 2-2 from 50+. • Stevens made a career-long 54-yard field goal in Iowa's 33-13 win over Northwestern. It was

one of a career-high four field goal makes against the Wildcats, which led to him earning Big Ten Freshman of the Week and Groza Stars of the Week honors on Oct. 31. The 54-yarder is tied for the seventh-longest in program history and it is the longest by a Hawkeye since Marshall Koehn drilled a 57-yarder in 2015.

• Stevens had his string of seven straight makes snapped at Purdue when he missed a 44-yarder in the 20+ mph windy conditions (hit the left upright).

• Stevens also drilled a 51-yarder on the road at Rutgers, which was tied for the 11th-longest all-time, and he converted from 49 yards at Ohio State.

• He is leading the team with 51 points via 12 field goals and 15 extra points. Stevens is Iowa's first true freshman kicker since Keith Duncan in 2016.

• On the year, Iowa's placekickers have made 13-for-17 field goals. Sophomore Aaron Blom made 1-of-3 attempts in the first two games with a make from 46 yards.

• Stevens also handles kickoff duties, where he has 24 touchbacks in 38 kickoffs.

#### **TRUE FRESHMAN STARTER**

RB Kaleb Johnson became the 32nd freshman of the Kirk Ferentz era to start a game when he was in the starting lineup at No. 2 Ohio State on Oct. 22. Johnson, who has started the last three games, is the sixth Hawkeye running back to start as a freshman under Ferentz, joining Brandon Wegher (2009), Marcus Coker (2010), Jordan Canzeri (2011), Greg Garmon (2012) and Tyler Goodson (2019).

#### FORCING TOs

The Hawkeyes have forced two or more turnovers in five games this season, including three against Iowa State, Rutgers and Illinois.

• Iowa has forced 15 turnovers in eight games (five fumble recoveries, 10 interceptions), and has scored 41 points off the miscues.

#### **NICO REACHES 100**

WR Nico Ragaini made his 100th career reception during Iowa's Oct. 8 road game at Illinois. The Connecticut native has 112 career receptions for 1,249 yards. Ragaini had his first touchdown of the season – a 29-yarder – at Purdue on Nov. 5.

#### LACHEY STEPS UP

Junior TE Luke Lachey is emerging as Iowa's second tight end weapon. The Columbus, Ohio native had a career-high four receptions for 84 yards against Michigan on Oct. 1, which included a 5-yard touchdown catch for his first career score. In consecutive games against Rutgers and Michigan, Lachey had six catches for 121 yards and one touchdown. He had a career-long 37-yard reception against the Scarlet Knights on Sept. 24.

• Lachey caught his second career touchdown in Iowa's win over Northwestern. He is fourth on the team with 12 receptions for 191 yards and two touchdowns.



#### HAWKEYE FOOTBALL BY THE NUMBERS

- 183 Ferentz's career wins as Iowa's Iowa's all-time winningest football coach
- 100 Ferentz won his 100th career Big Ten game at Penn State in 2020
- 81 NFL Draft picks under Kirk Ferentz
- 62 Calvin Jones' retired number, one of two in school history
- 55 Hawkeyes who have played in the Super Bowl
- **34** Bowl games (17-16-1)
- **31** Ferentz's career wins against AP-ranked opponents
- 29 Players have combined to earn Academic All-America honors
- 28 Consensus All-Americans (13 under Kirk Ferentz)
- 27 Times finished a season ranked
- 23 First-team All-America honors under Ferentz
- 24 Heisman Trophy winner (1939) Nile Kinnick's retired number
- 21 First or second round NFL draft picks under Kirk Ferentz
- 17 CFB Hall of Famers
- 17 Bowl Victories
- 13 Consensus All-Americans under Ferentz
- 12 School record 12 wins in 2015
- **11** Big Ten Championships
- 10 Former players recognized on Kinnick Stadium Wall of Honor
- 10 Players under Ferentz who have won national awards
- 9 Bowl wins under Kirk Ferentz
- 5 National Championships (1921, 1922, 1956, 1958, 1960)
- 5 Five times finished the year ranked in top 10 over the past 15 seasons
- 5 Former Hawkeyes in Pro Football Hall of Fame
- 4 Kirk Ferentz has been named B1G Coach of the Year
- 3 Three times won 11 games or more under Kirk Ferentz (2002, 2009, 2015)

# ON THE AVERAGE

DOWN First Down Second Down Third Down Fourth Down	PLAYS 228 177 119 8	<b>YARDS</b> 1,084 781 490 10	AVG. 4.8 4.4 4.1 1.3		
100		UARTERS			
QUARTER	IOWA	OPP	ONENTS		
First	51		29		
Second	46		28		
Third	22		28		
Fourth	36		48		
OT	0		0		
POINT	POINTS OFF TURNOVERS				
	T/O Gaine	ed Pt	s Scored		

	T/O Gained	Pts Score
wa	15	34
pponents	12	27

# **DEFENSIVE SCORING**

Iowa's defense extended its pick six streak to 15 consecutive years at Rutgers when sophomore DB Cooper DeJean made an over the shoulder catch and returned the interception 45 yards for his first career touchdown. It was the 30th longest interception return for a touchdown in school history and the 50th all-time.

• Iowa is leading the Big Ten and ranks fourth nationally with three defensive touchdowns (one interception, two fumble returns).

• Iowa's defense found the end zone a second time in Piscataway when DB Kaevon Merriweather scooped up a Rutgers fumble (forced on a hit by DB Sebastian Castro) and returned it 30 yards for a touchdown. It was the eighth fumble return for a touchdown in school history and the fifth longest in the record books.

• The Hawkeye defense scored its third touchdown at No. 2 Ohio State when DL Joe Evans sacked C.J. Stroud to force a fumble, recovered and returned it 11 yards for his first career touchdown. The score gave Iowa a 7-3 lead in Columbus.

• lowa's defense has scored 22 points this season via three touchdowns and two safeties.

# **MIGHTY D**

• The Hawkeyes gave up 59 points (9.8 per game) in the first six games. It was the lowest point total for the program through six games since 1956.

• The unit gave up just 20 points in the first four games -- the fewest points allowed for the program in 66 years.

Iowa held Purdue to season lows in points (3) and total yards (255), 189.6 below its season average (444.6). The unit held Purdue QB Aidan O'Connell to a season-low 168 yards and to a 46.5 completion percentage – his lowest of the season. Purdue was just 2-of-16 on third down.
The Hawkeyes gave up 360 yards and 66 rushing yards to No. 2 Ohio State, an offense that was averaging 543.7 yards and 228.0 rushing yards per game.

• Iowa gave up 151 yards of total offense to a Nevada offense that was averaging 336.3 yards per game. It was the second time this season Iowa allowed 151 yards or fewer (120 vs. South Dakota State). It was the first time since 1986 that Iowa's defense has given up 160 or fewer (125 at Iowa State, 159 vs. NIU, 150 vs. UTEP) in the team's first three games.

• Iowa's passing defense held the Wolfpack to 82 yards, tied for the 13th fewest in a game in the Kirk Ferentz era. The Hawkeyes have held two of their eight opponents under 100 yards passing (87 vs. South Dakota State).

# HEY, COOP

Sophomore DB Cooper DeJean has started all nine games – three at the CASH position and six at defensive back. DeJean recorded an interception in three consecutive games (vs. Iowa State, vs. Nevada, at Rutgers) – a first by a Hawkeye since junior DB Jermari Harris in 2021 season (at Nebraska, vs. Michigan, vs. Kentucky).

• DeJean had a career-high 11 tackles, recorded his first career interception and had two pass breakups against Iowa State on Sept. 10.

• In nine games, the Odebolt, Iowa, native is tied for third on the team with 50 tackles, is tied for the team-high with three interceptions and has seven pass breakups. He is fourth in the Big Ten and tied for 18th nationally in interceptions (along with DB Kaevon Merriweather).

#### JACK ATTACK

Senior linebacker Jack Campbell has a team-high 89 tackles -9.9 per game - in Iowa's first nine games, which leads the Big Ten and ranks 15th nationally. The Cedar Falls, Iowa, native has had eight or more tackles in eight of Iowa's nine games (12, 9, 10, 8, 11, 13, 9, 11) and he had 10+ stops in five contests, including a season-high 13 tackles at Illinois.

• Campbell had his first interception of the season (and fourth of his career) against No. 2 Ohio State on Oct. 22. He became the fifth Hawkeye to record an interception this season.

• Campbell has 10 career games with 10 or more tackles, which are the most on the team. His 10 double-digit tackle games came against: vs. Kent State (11), vs. Colorado State (18), vs. Minnesota (17), at Nebraska (16), vs. Kentucky (14), South Dakota State (12), Nevada (10), Michigan (11), at Illinois (13) and vs. Northwestern (11).

• Campbell surpassed the 200-career tackle mark in Iowa's 27-0 victory over Nevada on Sept. 17. He currently has 266 career tackles, which is tied for 25th all-time.

### A MARATHON W

lowa's 27-0 victory over Nevada kicked off at 6:40 p.m. (CT) on Sept. 17 inside Kinnick Stadium and ended at 1:39 a.m. early Sunday morning. There were three weather delays lasting 236 minutes and the game spanned 6:59 minutes from start to finish.



#### **2022 STATISTICAL COMPARISON**

	IOWA	WIS
Scoring Average	17.2	30.8
Scoring Defense	14.3	20.6
Rushing Yards	103.6	183.3
Passing Yards	159.2	202.7
Total Offense	262.8	386.0
Rushing Defense	92.8	113.8
Passing Defense	171.7	212.0
Total Defense	264.4	325.8
Punt Return Average	7.9	4.1
KO Return Average	22.4	22.9
Turnover Margin	+3	+6

PRONUNCIATION GUIDE			
(audio pronunciations availab	le on website roster)		
Head Coach Kirk Ferentz	FAIR-ints		
Head Coach Kirk Ferentz Assistant Coach Brian Ferentz	FAIR-ints		
96 Lucas Amaya	Ah-MAY-ah		
96 Lucas Amaya 94 Yahya Black 1 Aaron Blom	WHY-yay		
1 Aaron Blom	BLOMB		
86 Jeff Bowie	BO-ee		
14 Brody Brecht	BRECK-t		
15 Dallas Craddieth 45 Deontae Craig 73 David Davidkov	CRAD-ith		
45 Deontae Craig	dee-AUHN-tae		
17 Brenden Deasfernandes	DAVID-cough		
17 Brenden Deasternandes	_dee-E2-tur-nan-dez		
3 Cooper DeJean 56 Nick DeJong	DEE-Jean		
56 NICK DeJong			
71 Jack Dotzler 67 Gennings Dunker	DUAI-ZIEr		
44 Juko Elkin	Jennings L-kin		
44 Luke Elkin 69 Tyler Endres			
69 Tyler Endres 4 Koen Entringer	AUN-urez		
52 Achor Fahov	FAV-hoo		
19 Graham Friedrichsen	ERFED_rick-son		
41 Jaden Harrell	HAIR-uhl		
27 Jermari Harris	jir-MAR-ee		
20 Deavin Hilson	DEV-in		
48 Fthan Hurkett	HFRK-it		
48 Ethan Hurkett 20 Kael Kolarik	co-LAIR-ick		
72 Kale Krogh	CROW		
5 Joe Labas			
85 Luke Lachey	luh-SHAY		
49 Andrew Lentsch	LENT-sch		
59 Griffin Liddle	little		
42 Denin Limouris      48 Max Llewellyn	luh-MORE-us		
48 Max Llewellyn	lou-WELL-un		
26 Kaevon Merriweather	KAY-vohn		
53 Michael Myslinski 1 Xavier Nwankpa	miss-LIN-ski		
1 Xavier Nwankpa	WAUM-puh		
87 Addison Ostrenga	oh-STRAIN-guh		
8 Alex Padilla	puh-DEE-ah		
40 Turner Pallissard	PAL-is-ard		
82 Johnny Pascuzzi 9 Jaziun Patterson	pa-SKEW-zee		
9 Jaziun Patterson	JAZZ-ee-un		
7 Spencer Petras 38 Monte Pottebaum 89 Nico Ragaini	PEE-tris		
38 Monte Pottebaum	POT-uh-bomb		
89 Nico Ragaini	ray-guh-EE-knee		
30 Quinn Schulte      43 Karson Sharar	SHUL-tee		
43 Karson Sharar	SHIRE		
40 Josef Smith 86 Steven Stilianos	JOSEPH		
86 Steven Stillanos	STI-EE-ann-OS		
25 Kelby Telander			
42 Zach Twedt	tweet		
25 Kelby Telander 42 Zach Twedt 23 Landyn Van Kekerix 0 Diante Vines			
21 Kaden Wetjen			
18 Alec Wick	wick		
54 Dominic Wiseman	WICK		
54 Dominic Wiseman 86 Jameson Witte	WICL-IIIdII		

• It was the second weather delay in Kinnick Stadium history. Iowa's game against Tennessee Tech was delayed 84 minutes in 2011. Iowa's last game affected by a delay came at Iowa State in 2019. Iowa won both of those contests.

#### THE SHUUUUUUUUUUUUUUUUUU

Iowa's defense recorded its first shutout since 2019 with its 27-0 victory over Nevada on Sept.
17. Iowa posted two shutouts in 2019, a road win at Northwestern (20-0) and a home win over Rutgers (30-0). The shutout of Nevada was Iowa's 13th under head coach Kirk Ferentz.
Iowa has six shutouts since 2016, which are tied with Penn State, UAB and Virginia Tech for fourth most in the country over that span.

#### DON'T BEAT YOURSELF

lowa ranks in the top 15 in the nation as one of the least penalized teams. The Hawkeyes haven't been penalized for more than 50 yards in six of their nine games.

• The team is 10th in fewest penalty yards (330) and fewest penalty yards per game (36.67), 15th in fewest penalties (41) and 15th in fewest penalties per game (4.56).

• Iowa had just two penalties for 15 yards in the season-opening win over South Dakota State and had two penalties for 18 yards against Northwestern. Iowa has had three or fewer penalties in three games.

#### **SCORING EARLY**

The Hawkeyes allowed their first points in the first quarter of the season when Rutgers drove for a game-opening field goal on Sept. 24. Iowa is outscoring its opponents, 51-29, in the opening quarter this season.

#### **BLOCK THAT PUNT**

DL Lukas Van Ness tied a single-game school record, blocking a pair of punts against Iowa State on Sept. 10. It is the sixth time a Hawkeye has had multiple blocks in a single game and Van Ness is the fifth Hawkeye to accomplish the feat.

Ken Iwebema had two blocks against Syracuse in 2007 and against Illinois in 2005.

• Van Ness tied the school record for blocked punts in a game with two inside Iowa State territory. The only other Hawkeye to block two punts in the same game was Sean Considine at Iowa State in 2003.

• Van Ness' first block of the game set up the Hawkeyes' touchdown. It was Iowa's first punt block of the season and first since the 2021 regular season finale at Nebraska (Henry Marchese).

• Van Ness blocked his second punt in the third quarter, giving lowa possession at the lowa State 20. The possession ended with an lowa turnover at the goal line.

• Iowa is third in the Big Ten and 24th nationally in blocked kicks, while Van Ness is second in the Big Ten and third nationally.

#### **CREATIVE SCORING**

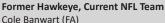
Senior LB Jack Campbell has found ways to put points on the scoreboard for the Iowa football team. In his Hawkeye career, Campbell has scored via a safety (vs. South Dakota State, 2022), interception return for a touchdown (vs. Illinois, 2021) and a fumble return for a touchdown (at Iowa State, 2021).

CAREER SACKS					
Name	2019	2020	2021	2022	TOTAL
Joe Evans	4	1	7	5	17
Lukas Van Ness			7	5	12
Logan Lee			3	2.5	5.5
Seth Benson		2	2	1	5
Deontae Craig			1.5	3.5	5
John Waggoner	1	0	2	1.5	4.5
Noah Shannon		0.5	2	1	3.5
Aaron Graves				2.5	2.5
Jack Campbell		1	1		2
Ethan Hurkett				1	1
Jay Higgins				0.5	0.5
Chris Reames				0.5	0.5



#### HAWKEYES IN THE NFL

Iowa football players have a long tradition of being well prepared for professional football following their college playing careers. Since 2010, 50 Hawkeyes have been selected in the NFL Draft. Today, 45 Hawkeyes are on NFL rosters as of Nov. 2.



C.J. Beathard, Jacksonville Jaguars Dane Belton, New York Giants Shaun Beyer, Green Bay Packers (PT) Austin Blythe, Seattle Seahawks Ike Boettger, Buffalo Bills (IR) Coy Cronk, Jacksonville Jaguars (PT) Carl Davis, New England Patriots James Daniels, Pittsburgh Steelers A.J. Epenesa, Buffalo Bills Noah Fant, Seattle Seahawks James Ferentz, New England Patriots Jake Gervase, Los Angeles Rams Chauncey Golston, Dallas Cowboys Tyler Goodson, Green Bay Packers (PT) Matt Hankins, Atlanta Falcons (PT) Jack Heflin, Green Bay Packers (PT) Parker Hesse, Atlanta Falcons T.J. Hockenson, Minnesota Vikings Amani Hooker, Tennessee Titans Micah Hyde, Buffalo Bills (IR) Desmond King, Houston Texas George Kittle, San Francisco 49ers Christian Kirksey, Houston Texans Casey Kreiter, New York Giants Alaric Jackson, Los Angeles Rams Josh Jackson, Pittsburgh Steelers (PT) Josey Jewell, Denver Broncos Jaleel Johnson, Atlanta Falcons (PT) Jack Koerner (FA) Tyler Linderbaum, Baltimore Ravens Greg Mabin (FA) Anthony Nelson, Tampa Bay Buccaneers Matt Nelson, Detroit Lions Ben Niemann, Arizona Cardinals Nick Niemann, San Diego Chargers Daviyon Nixon, Carolina Panthers Michael Ojemudia, Denver Broncos (IR) Riley Reiff, Chicago Bears Mekhi Sargent, Jacksonville Jaguars (PT) Brandon Scherff, Jasonville Jaguars Caleb Shudak, Tennessee Titans (PUP) Brandon Smith, Dallas Cowboys (PT) Ihmir Smith-Marsette, Kansas City Chiefs Geno Stone, Baltimore Ravens Zach ValValkenburg, Los Angeles Rams (PT) Barrington Wade (FA) Kristian Welch, Baltimore Ravens Tristian Wirfs, Tampa Bay Buccaneers

#### 2 X 2

lowa took the unconventional path to seven points via a field goal and two second-half safeties during the 7-3 victory over South Dakota State on Sept. 3. Following Tory Taylor's punt that pinned the Jacks at the 1, Jack Campbell's tackle for loss gave the Hawkeyes a 5-3 third-quarter lead. Taylor pinned SD State deep again in the fourth quarter and Joe Evans' sack accounted for lowa's final two points.

• It was the first time since 2018 at Penn State that the Hawkeyes had two safeties in the same game.

#### **UNCONVENTIONAL 7 WAS ENOUGH**

• The Hawkeyes' seven points are the fewest for a Big Ten team in a win since Iowa's 6-4 win at Penn State in 2004.

• Iowa is the first Big Ten team to win a game without scoring a touchdown since Nebraska in 2018 (beat Michigan State, 9-6). The Hawkeyes' last such win? The 6-4 win at Penn State in 2004.

#### FRESHMAN PT TRACKER

Iowa has had seven true freshmen play in the first nine games of the season. The list includes: DL Aaron Graves (8), DB T.J. Hall (9), RB Kaleb Johnson (9), DB Xavier Nwankpa (9), TE Addison Ostrenga (9), RB Jaziun Patterson (2) and K Drew Stevens (9).

#### OH MY TORY

Junior Tory Taylor is averaging 45.9 yards on 55 punts in nine games. The Australia native has 20 punts of 50+ yards and 23 punts have been downed inside the 20-yard line. His 45.9 average is third in the Big Ten and ninth nationally.

• Taylor punted a career-high 10 times for 479 yards, averaging 47.9 yards per attempt, against South Dakota State on Sept. 3. Taylor had punts downed at the 1, 2, 6, 8, 8 and 12-yard lines and seven of his punts were inside the 20.

• Taylor was named the Big Ten Special Teams Player of the Week and to the Rays 8 List on Sept. 5 for his efforts. It is his second career Big Ten weekly honor as he earned his first distinction last season following Iowa's 27-17 win at No. 9 Iowa State.

• He was also named to the Ray's 8 List following Week 3.

• Taylor was also named Big Ten Special Teams Player of the Week following Iowa's win at Rutgers, where he averaged 42.6 yards on five punts, with four of the five being downed inside the 20. He had a long of 51 yards and Rutgers had just one return for negative two yards.

• He had a career-long 70-yard punt at Purdue in a game where he punted eight times for 414 yards (51.8 avg.).

#### THE CALIFORNIA KID

• Spencer Petras owns an 18-10 record (.643) as Iowa's starting quarterback. Iowa has scored 23.18 points per game in Petras' 28 starts.

• Petras completed 13-of-23 attempts for 192 yards and a season-high two touchdowns in the road win at Purdue on Nov. 5. It came on the heels of a 220-yard output against Northwestern, where he completed 21-of-30 passes with one touchdown.

• He completed 21-of-31 attempts for 246 yards with one touchdown on Oct. 1 against Michigan. Petras is 127-of-228 for 1,401 yards with five touchdowns (and five interceptions) this season. Petras currently is 10th in program history with 4,875 yards.

• Petras led lowa to 12 consecutive victories from 2020-21, winning the final six games of 2020 and the first six games of 2021. He went 194-of-324 for 2,226 yards with 17 touchdown passes, four interceptions during the winning streak.

• He started 17 straight games from the 2020 season through Week 9 of 2021 before missing the Nov. 13 game against Minnesota because of injury in 2021.

• The Hawkeyes averaged 31.8 points per game in 2020, Petras' first year as the starting quarterback. It marked Iowa's highest point per game total since 2002 (36.5). The Hawkeyes won their final six games in 2020, outscoring their opposition, 214-83.

	CAREER DOUBLE DIGIT TACKLE GAMES					
Name	2019	2020	2021	2022	TOTAL	
Jack Campbell			5	5	10	
Seth Benson		1	5	2	8	
Cooper DeJean				1	1	
Jay Higgins				1	1	



#### NATIONAL RANKINGS

#### HAWKEYES IN THE POLLS

Date	АР	СР	S16	CFP
Pre.	RV (28)	RV (26)	RV	
9/6		RV (30)		
9/11				
9/18				
9/25				
10/2				
10/9				
10/16				
10/23				
10/30				
11/6				

#### AP=Associated Press; CP=Coaches;

S16=Super 16; CFP=College Football Poll

#### **IOWA IN OVERTIME**

lowa holds a 7-5 record in overtime games. Iowa won its first overtime contest, defeating Penn State 26-23 on Nov. 4, 2000, in State College, Pa. The Hawkeyes are 3-4 in single overtime, 3-0 in double overtime and 1-1 in triple overtime. Iowa is 2-2 in overtime in Kinnick Stadium and 5-3 in overtime road games. Following are Iowa's overtime games:

Date 11/4/00 9/28/02 10/22/05 9/09/06 10/27/07 11/14/09 9/10/11 10/13/12 10/26/13 11/28/14 9/9/17 10/21/17	Result W, 26-23 W, 42-35 L, 20-23 W, 20-13 W, 34-27 L, 24-27 L, 41-44 W, 19-16 W, 17-10 L, 34-37 W, 44-41 U, 10, 17	OT's Double Single Triple Double Single Triple Double Single Single Single	Opponent at Penn State at Penn State vs. Michigan at Syracuse vs. Michigan St. at Ohio State at lowa State at Michigan St. vs. Northwestern vs. Nebraska at Iowa State
10/21/17	L, 10-17	Single	at Northwestern

• Petras matched his career high with three touchdown passes and set a career high with two rushing touchdowns Week 5 at Maryland last season. He became the first Iowa quarterback with multiple passing touchdowns and multiple rushing touchdowns in a game since Brad Banks at Minnesota in 2002.

#### FROM THE ROCKIES

Colorado native Alex Padilla led Iowa to two wins in his first two career starts (27-22 vs. Minnesota in Week 10; 33-23 vs. Illinois in Week 11) during the 2021 season. Padilla went 3-0 as a starter.

• Padilla made his 2022 debut at No. 2 Ohio State on Oct. 22, finishing 5-for-10 for 32 yards with one interception, while playing the second half.

• Padilla made his first career start Week 10 against Minnesota and passed for career-high 206 yards. He ran for one touchdown (1) and threw for two (72, 27), both career firsts. He was 6-for-17 for 83 yards in his second career start, a Week 11 win against Illinois.

#### WILLIAMS SQUARED

Iowa has a 1-2 Williams punch in the backfield in 2022 in sophomores Gavin and Leshon Williams. The duo combined to rush for 374 yards on 86 carries during the 2021 season.

• Leshon Williams made his first career start in the season opener against South Dakota State, finishing with 72 yards on 24 carries, which were both career-bests. Leshon Williams is second on the team with 312 yards on 85 attempts in eight games. He scored his first career touchdown – from 9 yards out – against Iowa State on Sept. 10 and scored at Rutgers (9/24). He missed the Nevada game due to the passing of his father.

• Gavin Williams has started two games, where he has 106 yards on 34 attempts in seven games. He missed the opener because of injury and played sparingly against Iowa State and was injured early in the most recent win over Northwestern.

• Gavin Williams made his first career start in the 2022 Citrus Bowl against Kentucky, where he finished with 98 yards on 16 carries. Leshon Williams, meanwhile, had 10 carries for 42 yards against the Wildcats.

• Gavin and Leshon Williams are not related.

#### THE MAN IN THE MIDDLE

Senior linebacker Jack Campbell returns as the anchor of the Iowa defense after earning second-team All-America honors by the Football Writers Association of America (FWAA) and Phil Steele in 2021. The Cedar Falls, Iowa, native led the country with 143 tackles, including 57 solo and 86 assists. The total ranks fifth in a single season in school history and were the most by a Hawkeye since Pat Angerer had 145 in 2009.

• Campbell was the first Hawkeye to record 100 tackles in a single season since Josey Jewell, who had 100+ tackles each year from 2015-17. He posted five double-digit tackle performances (11, 18, 17, 16, 14) in 2021. Campbell has a team-high 89 tackles and 3.5 TFL through nine games this season. He was named the Lott IMPACT Player of the week for his efforts against South Dakota State.

• This season, Campbell is a preseason All-American by Athlon Sports, Phil Steele and The Sporting News. He has also been named to the Butkas Award, Nagurski, Bednarik and Lott IMPACT Trophy Watch Lists. He is a finalist for the National Football Foundation's William V. Campbell Trophy and was named to at least five midseason All-America teams.

#### TATUM-WOODSON BIG TEN DB OF THE YEAR RETURNS

Senior Riley Moss returns for his final season as a Hawkeye after earning second-team All-America honors by the Football Writers Association of America and third-team All-America honors by the AP.

100-YARD PERFORMANCES   2022 HAWKEYES							
<b>TE SAM LAP DATE</b> 1/1/22	ORTA (2) OPPONENT vs. Kentucky	REC 7	<b>YDS</b> 122	TDs 1	LONG 36		
10/8/22	at Illinois	9	100	0	32		
<b>RB KALEB JC</b> <b>DATE</b> 9/17/22 11/5/22	DHNSON (2) OPPONENT vs. Nevada at Purdue	<b>RUSH</b> 7 22	<b>YDS</b> 103 200	<b>TDs</b> 2 1	<b>LONG</b> 55 75		



# **2022 IOWA STATISTICS**

CATEGORY	INDIVIDUAL	STAT	<b>BIG TEN</b>	NCAA
Total Tackles	Jack Campbell	9.8	1	15
FG Percentage	Drew Stevens	.857	2	26
FG p/game	Drew Stevens	1.33	2	30
Blocked Kicks	Lukas Van Ness	2	2	3
Punting	Tory Taylor	45.9	3	9
Punt Returns	Arland Bruce VI	7.4	4	34
Kickoff Returns	Kaleb Johnson	24.6	4	19
Total Interceptions	Cooper DeJean	3	4	18
Combined KR Yards	Kaleb Johnson	271	5	58
Rush Yards p/carry	Kaleb Johnson	5.76	5 5	32
Int. Per Game	Cooper DeJean	0.3	5	25
Sacks	Joe Evans	0.56	6 7	69
Fumbles Recovered	Kaevon Merriweather	1		85
Passing Yds. p/comp.	Spencer Petras	11.03	9	91
Receptions p/game	Sam LaPorta	4.9	11	82
Completions p/game	Spencer Petras	14.11	11	94
Passing Yards	Spencer Petras	1,401	12	95
Yards per pass att.	Spencer Petras	6.14	12	104
Passing Efficiency	Spencer Petras	110.2	12	110
Passing Yards p/game	Spencer Petras	155.7	13	100
Completion %	Spencer Petras	.557	13	107
Receiving Yards	Sam LaPorta	458	13	144
Total Offense	Spencer Petras	142.4	14	113
Rush Yards p/game	Leshon Williams	61.4	14	92
Receiving Yds. p/game	Sam LaPorta	50.9	15	153
Rushing TDs	Kaleb Johnson	4	16	151
Scoring	Drew Stevens	5.7	19	159

CATEGORY (TEAM)	STAT	<b>BIG TEN</b>	NCAA
Defensive Touchdowns	3	1	4
Kickoff Return Defense	16.10	2	8
Total Defense	264.4	3	3
Fewest Penalty Yards p/game	36.67	3	10
Fewest Penalties	41	3	15
Fewest Penalties p/game	4.56	2 3 3 3 3 3 3 3 3 3 4	15
Blocked Kicks	2	3	24
Team Passing Eff. Defense	106.14	3	5
Rushing Defense	92.8	3	8
Passes Intercepted	10	3	20
Team Sacks	2.67	3	28
Kickoff Returns	22.41	4	23
Tackles for Loss	6.3	4	41
Scoring Defense	14.3	4	5
Punt Return Defense	3.50	4	19
Passing Yards Allowed	171.7		10
First Down Defense	148	5	16
Fumbles Recovered	5	6	63
Punt Returns	7.95	5 5 6 6	62
Net Punting	41.32	6	22
Third Down Conv. Defense	.306	6	14
Turnovers Lost	12	6	49
Turnover Margin	0.33	7	42
Winning Percentage	0.556	7	54
Red Zone Defense	.840	9	72
Red Zone Offense	.789	9	94
Passing Yards p/comp.	10.86	10	109
Fumbles Lost	6	10	63
Time of Possession	28:23	10	99
Fourth Down Conv. Defense	.667	11	111
Completion %	.552	12	114
Team Passing Efficiency	107.48	12	122
Tackles for Loss Allowed	7.00	13	113
Passing Offense	159.2	13	113
Scoring Offense	17.2	13	125
Sacks Allowed	3.00	13	107
Third Down Conversion	.286	14	107
First Downs Offense	.280	14 14	124
Total Offense	262.8	14	129
iotal Ollelise	202.0	14	129

• The Ankeny, Iowa, native was also named the Tatum-Woodson Big Ten Defensive Back of the Year in 2021 after finishing with 39 tackles and four interceptions in 11 games.

• Moss is the first Big Ten player since Iowa's Desmond King to return to school the season after winning the Tatum-Woodson Defensive Back of the Year honor.

• Moss tied for 14th in the country and fourth in the Big Ten with four interceptions in 2021. Moss had two interceptions returns for touchdowns in Iowa's opening win over Indiana. He is tied for 11th in career interceptions (10-239-3 TDs), is one of three players in program history with three interception returns for touchdowns and ranks second in career interception return yards.

#### **BALL HAWKS**

• Iowa led the country with a school-record 25 interceptions in 2021. The Hawkeyes have 99 interceptions since 2017, more than any team in the country.

• Six Hawkeyes have interceptions this season. DB/CASH Cooper DeJean recorded an interception in three consecutive games and he has a team-best three interceptions this season. His pick against Iowa State was his first career interception. Senior Terry Roberts had a thirdquarter pick against Iowa State (his second career interception) and he had an interception return for a touchdown wiped off the board against Nevada because of a penalty.

• Both DeJean and Kaevon Merriweather had interceptions at Rutgers, Iowa's fourth and fifth picks this season. DeJean returned his interception 45 yards for a pick six. Quinn Schulte had Iowa's sixth interception (his second career pick) at Illinois on Oct. 8 and Jack Campbell had his first pick (fourth career) at No. 2 Ohio State. Merriweather notched his second and third picks in consecutive wins against Northwestern and Purdue and LB Seth Benson had his first INT of the season (second of his career) against the Boilermakers.

• In 2021, Moss had two interception returns for a touchdown, both in Week 1 against Indiana. LB Jack Campbell returned an interception 32 yards for a touchdown against Illinois in Week 11.

• Iowa has had at least one interception return for a touchdown in each of the last 15 seasons and 20 of the last 22.

# YEP, THEY'RE FREAKS

Two Hawkeyes -- defensive back Riley Moss and fullback Monte Pottebaum -- have made Bruce Feldman's annual "Freaks" list for the 2022 season.

• Moss, who came in at No. 19, has vertical-jumped 42 inches and broad-jumped 10-8. The Ankeny, Iowa, native has clocked 3.85 seconds in the short shuttle time, which is the fastest time in the Ferentz era. It would have been the fastest time at this year's combine (no one has even cracked 3.90 at the combine since 2017).

• Pottebaum, who came it at No. 52, holds a Hawkeye position record with a 3.92 short shuttle time and a 435-pound power clean.

#### **BIG TEN PERFECTION**

University of Iowa head coach Kirk Ferentz has twice navigated the Big Ten regular season schedule with an undefeated record. The Hawkeyes were 8-0 in 2002 and shared the Big Ten championship with Ohio State. The Hawkeyes were 8-0 in 2015, winning the Big Ten West Division title.

• Since 1954, when the conference schedule expanded to seven games, only six Big Ten coaches, including Ferentz, have multiple undefeated Big Ten seasons.



# **2022 HONORS**

#### **Kirk Ferentz** Dodd Trophy Watch List

# Seth Benson

Butkas Award Watch List Phil Steele Preseason Second-Team All-Big Ten Athlon Sports Preseason Second-Team All-Big Ten

#### Jack Campbell

Butkas Award Watch List Nagurski Watch List Bednarik Award Watch List Lott IMPACT Trophy Watch List Associated Press Preseason First-Team All-America Athlon Sports Preseason First-Team All-America Phil Steele Preseason First-Team All-America The Sporting News Preseason First-Team All-America Phil Steele Preseason First-Team All-Big Ten Athlon Sports Preseason First-Team All-Big Ten **Big Ten Preseason Honors List** No. 71 on ESPN's top-100 Players for 2022 Lott Trophy Player of the Week - Sept. 7 NFF William V. Campbell Trophy Semifinalist The Athletic - Midseason All-American ESPN.com - Midseason All-American The Sporting News - Midseason All-American CBSSports.com - Midseason All-American William V. Campbell Trophy Finalist Bednarik Award Semifinalist **Butkus Award Semifinalist** Rotary Lombardi Award Semifinalist

#### Connor Colby

Phil Steele Preseason Second-Team All-Big Ten Athlon Sports Preseason Fourth-Team All-Big Ten

#### Joe Evans

Phil Steele Preseason Fourth-Team All-Big Ten

#### Jestin Jacobs

Butkas Award Watch List

#### **Kaleb Johnson**

Big Ten Offensive Player of the Week - Nov. 7 Big Ten Freshman of the Week - Nov. 7

#### Sam LaPorta

Mackey Award Preseason Watch List Athlon Sports Preseason Fourth-Team All-America Athlon Sports Preseason Third-Team All-America Phil Steele Preseason First-Team All-Big Ten Athlon Sports Preseason First-Team All-Big Ten

#### Coach (School)

Coach (School)	Record	Year
Duffy Daugherty (MSU)	7-0	1965
Duffy Daugherty (MSU)	7-0	1966
Kirk Ferentz (Iowa)	8-0	2002
Kirk Ferentz (Iowa)	8-0	2015
Woody Hayes (OSU)	7-0	1954
Woody Hayes (OSU)	7-0	1957
Woody Hayes (OSU)	7-0	1968
Woody Hayes (OSU)	7-0	1970
Woody Hayes (OSU)	8-0	1975
Urban Meyer (OSU)	8-0	2012
Urban Meyer (OSU)	8-0	2013
Urban Meyer (OSU)	8-0	2014
Bo Schembechler (Michigan)	8-0	1971
Bo Schembechler (Michigan)	8-0	1980
Bo Schembechler (Michigan)	8-0	1989
Jim Tressel (OSU)	8-0	2002
Jim Tressel (OSU)	8-0	2006

#### **BIG TEN BOWL GAMES SINCE 2001**

• The Hawkeves have been bowl eligible 20 times in the last 21 seasons. Iowa accepted an invitation to the 2020 Music City Bowl, but the game was canceled due to the COVID-19 pandemic.

• Iowa head coach Kirk Ferentz is one bowl win shy of tying Joe Paterno (10) for most bowl wins as a member of the Big Ten Conference. Ferentz has a 9-9 bowl record. His nine bowl wins tie Barry Alvarez for second in Big Ten history.

• Seventeen coaches have won 10 or more bowl games in their career. Among active coaches, only Nick Saban (17), Mack Brown (14), Kyle Whittingham (11), Mike Gundy (11) and Dabo Swinney (11) have more bowl wins than Ferentz.

 Since the 2001 season, only Ohio State (12) and Wisconsin (11) have more bowl wins (including FCS Playoffs and the BCS championship game), than Iowa. Iowa is 17-16-1 all-time in bowl games. The following are the records for Big Ten teams in bowl games since 2001:

Team	Rec.	Pct.	Team	Rec.	Pct.
Rutgers	6-4	.600	Penn State	8-9	.471
Ohio State	12-9	.571	Purdue	5-6	.454
Wisconsin	11-9	.550	Nebraska	6-8	.429
Maryland	6-5	.545	N'western	5-7	.417
Michigan St.	8-7	.533	Illinois	2-4	.333
Minnesota	8-7	.533	Michigan	4-13	.235
IOWA	9-9	.500	Indiana	0-4	.000

#### **YOUTHFUL HAWKEYES**

Iowa's 2022 roster features 85 underclassmen (55 freshmen and 30 sophomores), which are tied for the 12th most in the nation. Of Iowa's 125 player roster, 68 percent are underclassmen. The Hawkeyes are the second youngest team in the Big Ten.

#### A SPECIAL SPECIAL TEAMER

Melbourne, Australia, native Tory Taylor returns for his third season as Iowa's punter after ranking fourth in the Big Ten, averaging 46.1 yards per punt in 2021. The two-time Ray Guy Award semifinalist led the Big Ten and ranked second nationally with 80 punts. He had 27 punts of 50 or more yards, including a career-long 69-yard punt at Iowa State in Week 2. Thirty-nine of his punts were downed inside the 20.

• Taylor is a preseason All-American by Athlon Sports and a Ray Guy Award Watch List honoree leading into the 2022 season and he was named to two midseason All-America teams.

• Last season, Iowa owned the field position battle in each of its 10 wins. The Hawkeyes averaged 20-plus yards better in field position three times (+20 vs. Penn State; +22 at Maryland; +22 at Iowa State).

#### Logan Lee

Athlon Sports Preseason Second-Team All-Big Ten

#### **Kaevon Merriweather**

Athlon Sports Preseason Fourth-Team All-Big Ten Big Ten Co-Defensive Player of the Week - Sept. 26

#### **Riley Moss**

Paycom Jim Thorpe Award Watch List Bednarik Award Watch List Nagurski Watch List Lott IMPACT Trophy Watch List Associated Press Preseason First-Team All-America Phil Steele Preseason First-Team All-America Athlon Sports Preseason First-Team All-America The Sporting News Preseason First-Team All-America Walter Camp Preseason Second-Team All-America Phil Steele Preseason First-Team All-Big Ten Athlon Sports Preseason First-Team All-Big Ten No. 52 on ESPN's top-100 Players for 2022

#### **Spencer Petras**

Johnny Unitas Golden Arm Award Watch List

#### Noah Shannon

Athlon Sports Preseason Fourth-Team All-Big Ten

#### **Drew Stevens**

Big Ten Freshman of the Week - Oct. 31

#### **Tory Taylor**

Ray Guy Award Watch List

Athlon Sports Preseason Second-Team All-America Phil Steele Preseason Fourth-Team All-Big Ten Athlon Sports Preseason Second-Team All-Big Ten Big Ten Special Teams Player of the Week - Sept. 4 Ray's 8 List - Sept. 4 Ray's 8 List - Sept. 19 Big Ten Special Teams Player of the Week - Sept. 26

The Athletic - Midseason All-American CBSSports.com - Midseason All-American

#### Lukas Van Ness

Athlon Sports Preseason Fourth-Team All-Big Ten Big Ten Special Teams Player of the Week - Sept. 12

#### **Gavin Williams**

Athlon Sports Preseason Fourth-Team All-Big Ten

Page 17

 Taylor recorded three of the top nine single-game punting averages in the Ferentz era. Iowa's Week 2 punting average of 51.1 ranked No. 3 all-time in the Ferentz era. Its Week 1 punting average of 49.5 ranked No. 7 and the 49.0 average Week 8 tied for ninth. Taylor was Big Ten Co-Special Teams Player of the Week following Iowa's win at Iowa State. He averaged 51.1 yards on eight punts. Five of his punts were downed inside the 20, while Iowa State had just one punt return. His 45.6 average in 2022 is second in the Big Ten and ranks ninth nationally.

• In Iowa's 23-20 win over No. 4 Penn State, Taylor punted nine times, dropping six inside the 20, five inside the 10 and three punts inside the five.

#### **DUAL SPORT HAWKEYE**

Redshirt freshman wide receiver Brody Brecht is one of 15 players in the FBS that is a football/baseball dual-sport athlete. The Ankeny, Iowa, native was a Collegiate Baseball Freshman All-American in 2022 as a right-handed pitcher. Brecht, who has a 100+ mile per hour fastball, went 1-3 with a 3.18 ERA with 44 strikeouts over 22 2/3 innings.

#### **BACK ON CAMPUS**

Seven former players are on the University of Iowa football staff in 2022.

• Brian Ferentz, a three-year letterman from 2003-05, is in his 11th year on staff, his sixth as offensive coordinator and first as quarterbacks coach.

• LeVar Woods, a three-year letterman from 1998-2000, is in his 15th season on the lowa staff. Woods was named special teams coordinator in 2017. He coached tight ends from 2015-17 and linebackers from 2012-14. He rejoined the program as an administrative assistant in 2008.

 Kelvin Bell joined the lowa program as a defensive lineman in 2000, but had his career cut short due to injury. He returned to the program as a graduate assistant and served as director of on-campus recruiting from 2012-13. He was named recruiting coordinator and defensive assistant coach in February, 2016 and was named defensive line coach in 2019.

• Ladell Betts joined the Iowa coaching staff as running backs coach in 2021. Betts is the second leading rushing in Iowa football history, rushing for 3,686 yards from 1998-2001. He is the only running back in school history to lead the team in rushing four straight years.

• Abdul Hodge joined the staff as tight end/fullback coach in 2022. The three-time All-Big Ten linebacker lettered for the Hawkeyes from 2002-05, leading the team to 38 wins, two Big Ten titles and four straight January bowl games. Hodge ranks third all-time in career tackles (453).

 Former Hawkeyes Jason Manson and Sam Brincks lead Iowa's player development unit. Manson, the Hawkeyes' director of player development, was a two-year letterman as a quarterback and wide receiver in 2005 and 2006. Brincks is the assistant director of player development and a 2018 lowa graduate. He played defensive tackle for the Hawkeyes from 2015-18.

#### HAWKEYE GRADUATES

lowa has six student-athletes on its current roster that have earned their degrees. The graduates include: Matt Fagan (Public Health), Riley Moss (Sport and Recreation Management), Turner Pallissard (Business), Spencer Petras (Interdepartmental Studies), Nico Ragaini (Sport and Recreation Management) and Steven Stilianos (Lafayette, Engineering).

#### MR. & MRS. LEE

Junior defensive lineman Logan Lee proposed to longtime girlfriend Tori Verbeck on Dec. 30 at a Citrus Bowl event in Orlando, Florida. The couple were married on July 3 in Geneseo, Illinois.

#### HAWKEYE LEGACIES

 Iowa has five players on its 2022 roster whose father played for the Hawkeyes: LB Eric Epenesa (Epenesa, 1997), DE Joe Evans (Spence, 1989), DB Thomas Hartlieb (Jim, 1989-92), (John, 1985), LB Jayden Montgomery (Jerry, 1998-02) and LS Liam Reardon (Bill). • Epenesa is one of two players whose brothers played at Iowa: Eric (A.J. 2017-19) and FB Johnny Plewa (Macon in 2013-15).

• RB Max White is the great, great grandson of Max Hawkins, a member of University of Iowa's famed 'Ironmen" team in 1939 that included Iowa Heisman Trophy winner Nile Kinnick.



#### **2022 PLAYER COUNCIL**

Twenty-three players -- 12 seniors, six juniors and five sophomores -are on the 2022 Player Council. The purpose of the group is to assist in formulating policies and being involved in team decision-making throughout the year. Players were selected following coaching staff and player input.

The 12 seniors include Seth Benson, Jack Campbell, Joe Evans, Sam LaPorta, Kaevon Merriweather, Riley Moss, Spencer Petras, Monte Pottebaum, Nico Ragaini, Terry Roberts, Noah Shannon and John Waggoner. Junior members of the group include Kyler Fisher, Jermari Harris, Jay Higgins, Logan Lee, Alex Padilla and Tory Taylor. Sophomore members are Arland Bruce, IV, Connor Colby, Cooper DeJean, Mason Richman and Gavin Williams.

### IOWA FOOTBALL AND THE NFL

• The Hawkeyes have had 206 former players in the NFL since 1999,

Kirk Ferentz's first year as head coach (81 draft picks/125 free agents).
Iowa and Florida lead all schools with five offensive tackles currently active in the NFL.

• Iowa is tied with Miami, Florida, Notre Dame, Penn State and Stanford with the most tight ends active in the NFL (4).

• At least one Iowa Hawkeye has been selected in every NFL Draft since 1978 (44 consecutive years).

• Iowa has had 11 First Round NFL Draft picks under head coach Kirk Ferentz.

• Two former Hawkeyes -- Jake Gervase and Alaric Jackson -- were members of the Los Angeles Rams' 2022 Super Bowl champion team.

• OT Tristan Wirfs earned first-team All-Pro and was a Pro Bowl selection in 2021.

• TE T.J. Hockenson (eighth overall, Detroit) and TE Noah Fant (20th overall, Denver) became the first tight ends from the same school to be drafted in the first round of a single NFL Draft (2019).

• OL Brandon Scherff (Washington) was named first-team All-Pro in 2020. TE T.J. Hockenson (Detroit), TE George Kittle (San Francisco) and Scherff (Washington) were named to the 2020 Pro Bowl.

• TE George Kittle (San Francisco) was a first-team All-Pro in 2019. OL Marshal Yanda (Baltimore) was named second-team All-Pro that same season.

• DB Desmond King (Los Angeles Chargers), LS Casey Kreiter (Denver), TE George Kittle (San Francisco), and OL Marshal Yanda (Baltimore) were named All-Pro in 2018.

• Over the past 23 years, 199-of-238 (84 percent) of Iowa's senior starters have been drafted in the NFL or signed NFL free agent contracts.

• Over the past 14 years, Iowa has had 53 NFL Draft picks, the third most in the Big Ten -- Ohio State (83), Michigan (63), Wisconsin (52).

• Iowa has had eight first round picks in the last 12 NFL drafts -- OL Bryan Bulaga, 2010; DE Adrian Clayborn, 2011; OL Riley Reiff, 2012; OL Brandon Scherff, 2015, TE T.J. Hockenson, TE Noah Fant, 2019; OL Tristan Wirfs, 2020; OL Tyler Linderbaum, 2022.

• Iowa had six players drafted in the 2012 NFL Draft, which tied for the most in the Big Ten and tied for fourth in the country.

• Former Hawkeye Marshal Yanda (Baltimore OL) was an eight-time Pro-Bowler (2011-16, 2018, 2019) and was named NFL All-Pro in 2011, 2012, 2014, 2015, 2016, 2018, 2019. He retired following the 2019 season.

• In NFL 2011 regular season statistics, former Hawkeye linebackers Chad Greenway (Minnesota) and Pat Angerer (Indianapolis) finished third and fourth, respectively, in tackles. Greenway was named to the Pro Bowl in 2012 and 2013. • Three former Hawkeyes were involved in the 2012 Super Bowl. DB Tyler Sash played for the Super Bowl champion New York Giants, while LB Jeff Tarpinian was on the injured reserve roster of the New England Patriots. Former Iowa center Brian Ferentz, now is his 11th year on staff and sixth as Iowa's offensive coordinator, was New England's tight ends coach.

• Former Iowa DB Sean Considine and OL Marshal Yanda won Super Bowl rings with the 2012 Baltimore Ravens in the 2013 Super Bowl.

• Former Iowa LB James Morris (injured reserve) earned a Super Bowl ring with the New England Patriots in 2015. Former TE Tony Moeaki played for the Seattle Seahawks in the same game.

• Former center James Ferentz was a member of the 2016 Super Bowl champion Denver Broncos.

• Former DT Jonathan Babineaux played for the Atlanta Falcons in Super Bowl LI. Former DE Adrian Clayborn and former DB Charles Godfrey were on the Atlanta injured reserve roster.

• Former OL Cole Croston was on the New England Patriots roster in Super Bowl LII. Former C James Ferentz and WR Riley McCarron were on the Patriots practice squad.

• Former DL Adrian Clayborn (active), OL James Ferentz, WR Riley McCarron (injured reserve), and OL Cole Croston (practice squad) earned Super Bowl rings as members of the New England Patriots in Super Bowl LIII.

• Former LB Anthony Hitchens and LB Ben Niemann played for the Super Bowl champion Kansas City Chiefs in 2020. Former QB C.J. Beathard, TE George Kittle, and OL Ross Reynolds were on the NFC Champion San Francisco 49ers.

• Former OL Tristan Wirfs was the starting right tackle as a rookie for the 2021 Super Bowl champion Tampa Bay Buccaneers. Former DL Anthony Nelson was a reserve defensive end for the Bucs. Former LB Ben Niemann and LB Anthony Hitchens were on the AFC Champion Kansas City Chiefs.

• Entering the 2022 season, every lowa senior starting tight end (16) under Kirk Ferentz has been drafted in the NFL or signed by an NFL team. The NFL has employed 18 lowa tight ends since 1999 (11 drafted/7 free agents).

• All 11 members of Iowa's starting defensive unit in 2008 were either drafted or signed to NFL free agent contracts following the draft.

#### HAWK TALK WITH KIRK FERENTZ

Head coach Kirk Ferentz is featured on "Hawk Talk with Kirk Ferentz" each week during the regular season. The radio call-in show is hosted by Gary Dolphin, the play-by-play voice of the Iowa Hawkeyes. The show airs live each Wednesday from 6:30-8:30 p.m. (CT) from VUE Rooftop at the Hilton Garden Inn in Iowa City. Fans can attend shows in person, listen live on the Hawkeye Radio Network or watch on KCRG 9.2.

The Nov. 16 show will be moved to Nov. 15 because of the men's basketball game at Seton Hall.

#### **IOWA PROGRAM NOTES**

• The Hawkeyes earned bowl eligibility in 20 of the last 21 seasons. Iowa is 9-9 in bowl games since 2001. Only Ohio State (12) and Wisconsin (11) have more bowl wins among Big Ten teams since 2001. The Hawkeyes are 17-16-1 in 34 bowl games. Iowa has won five January bowl games under Ferentz.

• Iowa is the only school to have two head football coaches since 1979. Hayden Fry took over prior to the 1979 season and coached through the 1998 season, posting a record of 143-89-6. Current coach Kirk Ferentz (183-114) replaced Fry and is in his 24th season. Ferentz also served as Iowa's offensive line coach from 1981-89 under Fry.



• Iowa won the Big Ten West Division title in 2021 and made its second appearance in the Big Ten Championship game. The Hawkeyes played in the Big Ten title game for the first time in program history on Dec. 5, 2015. Iowa earned Big Ten Conference championships in 2002 and 2004 and placed second in 2009. Iowa (8-0, 2002; 8-0, 2015) is one of three Big Ten teams to post a perfect mark in conference play since 1998 (BCS era), joining Michigan State (1) and Ohio State (5).

• Iowa has ranked in the top 10 in the final Associated Press and CNN/USA Today coaches polls five times since 2002, including a ranking of seventh in both polls at the conclusion of the 2009 season. Iowa ranked eighth in 2002, 2003 and 2004. The Hawkeyes finished 2015 ranked ninth in the AP poll and 10th in the USA Today Coaches Poll. In the Big Ten, only Ohio State has more top 10 finishes since 2002.

• Since 1936 when the first AP poll was released, Iowa has appeared in the poll 354 times, the fifth highest total in the Big Ten (Ohio State, Michigan, Wisconsin, and MSU). Iowa has been the top-ranked team in the country 11 times.

• Iowa set a school record with 12 wins in 2015. The Hawkeyes won 11 games in 2002 (11-2), and 2009 (11-2). In 2009, Iowa started 9-0 and won 10 regular season games for just the fourth time in school history.

• lowa won 10 or more games in three consecutive years (2002-04) for the first time in school history.

• Kirk Ferentz has been named Big Ten Coach of the Year four times (2002, 2004, 2009, 2015) and was named National Coach of the Year in 2002 and 2015. Only Michigan's Bo Schembechler (6) has more conference coach of the year honors. Iowa's Hayden Fry and Penn State's Joe Paterno both won the award three times.

• Iowa has had 11 individual national award winners under head coach Kirk Ferentz. They include Brad Banks (2002 Davey O'Brien, Top Quarterback; 2002 Associated Press National Player of the Year); Dallas Clark (2002 Mackey, Top Tight End); Nate Kaeding (2002 Groza, Top Kicker); Robert Gallery (2003 Outland, Top Lineman); Shonn Greene (2008 Doak Walker, Top Running Back); Brandon Scherff (2014 Outland, Top Lineman), Desmond King (2015 Jim Thorpe), Josey Jewell (2017 Lott IMPACT), T.J. Hockenson (2018, Mackey, Top Tight End), Tyler Linderbaum, (Rimington, Top Center).

• Iowa's offensive line earned the Joe Moore Award in 2016, an honor bestowed upon the top offensive line unit in the country.

• Iowa's football record in the 2000 decade was 80-45 (.640), a record that ranks as the best decade in Iowa football history, based on total wins. Iowa posted a record of 77-40-4 (.652) during the 1980's and the Hawkeyes were 62-53-2 (.538) in the 1990's. Iowa was 81-49 (.623) from 2010-19.

• Iowa had 47 wins from 2015-19, the most of any five-year period in school history.

### FIND THE NFL-ER

The Hawkeyes have had NFL talent on their offensive line in each of Kirk Ferentz's 23 seasons. Nineteen Iowa offensive linemen have been selected in the NFL Draft, including six in the first round. Former Hawkeye linemen under Ferentz have combined for 14 Pro Bowl appearances. Below is a list of players, by year, that played on the Hawkeyes' offensive line prior to joining the NFL.

.		•		-	
1	Year	Player I	NFL Service	2009 Kyle Calloway	2010
	1999	Bruce Nelson	2003-05	2009 Adam Gettis	2012-19
1	1999	Eric Steinbach	2003-11	2009 Riley Reiff	2012-pr.
5	2000	Sam Aiello	2004	2009 J. Vandervelde	2011-16
ć	2000	Robert Gallery	2004-11	2010 James Ferentz	2014-pr.
	2000	Bruce Nelson	2003-05	2010 Adam Gettis	2012-19
1	2000	David Porter	2003-04	2010 Riley Reiff	2012-pr.
, \	2000	Eric Steinbach	2003-11	2010 J. Vandervelde	2011-16
'	2001	Robert Gallery	2004-11	2010 Markus Zusevics	2012-13
۱	2001	Bruce Nelson	2003-05	2011 James Ferentz	2014-pr.
)	2001	David Porter	2003-04	2011 Adam Gettis	2012-19
I	2001	Eric Steinbach	2003-11	2011 Riley Reiff	2012-pr.
	2002	Robert Gallery	2004-11	2011 Brandon Scherff	2015-pr.
)	2002	Bruce Nelson	2003-05	2011 Matt Tobin	2013-18
:	2002	David Porter	2003-04	2011 Markus Zusevics	2012-13
, ,	2002	Eric Steinbach	2003-11	2012 Connor Boffeli	2014-15
ذ	2003	Sam Aiello	2004	2012 James Ferentz	2014-pr.
۱	2003	Brian Ferentz	2007	2012 Austin Blythe	2016-pr.
	2003	Robert Gallery	2004-11	2012 Andrew Donnal	2015-20
1	2003	Mike Jones	2007-08	2012 Brandon Scherff	2015-pr.
	2003	Pete McMahon	2005-06	2012 Matt Tobin	2013-18
'	2003	Eric Rothwell	2004	2013 Austin Blythe	2016-pr.
'n	2004	Mike Elgin	2007-08	2013 Connor Boffeli	2014-15
f	2004	Brian Ferentz	2007	2013 Brandon Scherff	2015-pr.
,	2004	Mike Jones	2007-08	2014 Austin Blythe	2016-pr.
)	2004	Pete McMahon	2005-06	2014 Andrew Donnal	2015-20
	2005	Mike Elgin	2007-08	2014 Brandon Scherff	2015-pr.
1	2005	Brian Ferentz	2007	2015 Austin Blythe	2016-pr.
1	2005	Mike Jones	2007-08	2015 Cole Croston	2017-19
1	2005	Seth Olsen	2009-12	2015 James Daniels	2018-pr.
į		Marshal Yanda	2007-19	2016 Cole Croston	2017-19
1		Mike Elgin	2007-08	2016 James Daniels	2018-pr.
	2006	Mike Jones	2007-08	2017 James Daniels	2018-pr.
1		Seth Olsen	2009-12	2017 Ike Boettger	2018-pr.
		Marshal Yanda	2007-19	2017 Tristan Wirfs	2020-pr.
		Bryan Bulaga	2010-pr.	2018 Keegan Render	2019-20
		Kyle Calloway	2010	2018 Ross Reynolds	2019-pr.
		Seth Olsen	2009-12	2018 Tristan Wirfs	2020-pr.
		J. Vandervelde	2011-16	2019 Alaric Jackson	2021-pr.
		Rob Bruggeman		2019 Tristan Wirfs	2020-pr.
		Bryan Bulaga	2010-pr.	2019 Tyler Linderbaum	-
		Kyle Calloway	2010	2020 Cole Banwart	2021
		Seth Olsen	2009-12	2020 Alaric Jackson	2021-pr.
		J. Vandervelde		2020 Tyler Linderbaum	
	2000	Dryan Dulara	2010 mm	2021 Tular Lindarhaum	2022 05

2010-pr. 2021 Tyler Linderbaum 2022-pr.

2009 Bryan Bulaga



# **Team Results**

	Date	Opponent		Score	Overall	Conf	Time	Attend
	09/03/2022	South Dakota St.	W	7-3	1-0	0-0	3:33	69250
	09/10/2022	lowa St.	L	7-10	1-1	0-0	3:12	69250
	09/17/2022	Nevada	W	27-0	2-1	0-0	6:59	69250
*	09/24/2022	at Rutgers	W	27-10	3-1	1-0	3:11	53117
*	10/01/2022	Michigan	L	14-27	3-2	1-1	3:10	69250
*	10/08/2022	at Illinois	L	6-9	3-3	1-2	3:41	44910
*	10/22/2022	at Ohio St.	L	10-54	3-4	1-3	3:20	104848
*	10/29/2022	Northwestern	W	33-13	4-4	2-3	3:00	69250
*	11/05/2022	at Purdue	W	24-3	5-4	3-3	3:12	61320





# **Team Statistics**

	IOWA	OPP
Scoring	155	129
Points per game	17.2	14.3
Points Off Turnovers	34	27
First Downs	128	148
Rushing	54	66
Passing	61	72
Penalty	13	10
Rushing Yardage	932	835
Yards gained rushing	1212	1120
Yards lost rushing	280	285
Rushing attempts	293	317
Average per rush	3.2	2.6
Average per game	103.6	92.8
TDs Rushing	8	3
Passing Yardage	1433	1545
Comp-Att-Int	132-239-6	180-301-10
Average per pass	6.0	5.1
Average per catch	10.9	8.6
Average per game	159.2	171.7
TDs Passing	5	9
Total offense	2365	2380
Total plays	532	618
Average per play	4.4	3.9
Average per game	262.8	264.4
Kick returns: #-Yards	17-381	10-161
Punt returns: #-Yards	19-151	14-49
Int returns: #-Yards	10-78	6-61
Kick return average	22.4	16.1
Punt return average	7.9	3.5
Int return average	7.8	10.2
Fumbles-Lost	11-6	10-5
Penalties-Yards	41-330	50-405
Average per game	36.7	45.0
Punts-Yards	56-2563	57-2349
Average per punt	45.8	41.2
Net punt average	40.6	37.5
Kickoffs-Yards	38-2372	36-2183
Average per kick	62.4	60.6
Net kick average	39.9	39.2
Time of possession / game	28:23	31:51
3rd-down conversion	34/119	44/144
	57/115	
3rd-down pct	29%	31%





# 2022-23 Iowa Football Overall Team Statistics All games

	IOWA	OPP
4rd-down pct	25%	67%
Sacks by-Yards	24-178	27-180
Misc Yards	0	0
Touchdowns scored	16	13
Field goals - attempts	13-17	13-14
On-Side kicks	0-0	0-0
Red-zone scores	(15-19) 79%	(21-25) 84%
Red-zone touchdowns	(7-19) 37%	(11-25) 44%
PAT-attempts	(16-16) 100%	(12-12) 100%
2-point conversion-attempts	(0-0) 0%	(0-0) 0%
Attendance	346250	264195
Games / Avg per game	5/69250	4/66049
Neutral site games	-	0/0

# Score by Periods

Team	1st	2nd	3rd	4th	ОТ	тот
lowa	51	46	22	36	0	155
Opponents	29	28	28	44	0	129





# 2022-23 Iowa Football Individual Statistics All games

# Rushing

Player	gp	att	gain	loss	net	avg	td	lg	avg/g
Kaleb Johnson	9	96	586	33	553	5.8	4	75	61.4
Leshon Williams	8	85	330	18	312	3.7	2	21	39.0
Gavin Williams	8	34	120	14	106	3.1	0	18	13.3
Arland Bruce IV	9	11	65	18	47	4.3	1	23	5.2
Jaziun Patterson	2	10	24	0	24	2.4	0	6	12.0
Nico Ragaini	7	1	12	0	12	12.0	0	12	1.7
Monte Pottebaum	9	3	6	0	6	2.0	0	3	0.7
Tory Taylor	9	1	4	0	4	4.0	0	4	0.4
Brody Brecht	8	1	4	0	4	4.0	0	4	0.5
Alex Padilla	1	4	2	12	-10	-2.5	0	2	-10.0
Spencer Petras	9	43	59	178	-119	-2.8	1	16	-13.2
Team	9	4	0	7	-7	-1.8	0	0	-0.8
Total	9	293	1212	280	932	3.2	8	75	103.6
Opponents	9	317	1120	285	835	2.6	3	23	92.8

# Passing

Player	gp	effic	comp-att-int	pct	yds	td	lg	avg/g
Spencer Petras	9	110.2	127-228-5	55.7	1401	5	46	155.7
Alex Padilla	1	56.9	5-10-1	50.0	32	0	10	32.0
Team	9	0.0	0-1-0	0.0	0	0	0	0.0
Total	9	107.5	132-239-6	55.2	1433	5	46	159.2
Opponents	9	106.1	180-301-10	59.8	1545	9	79	171.7

# Receiving

Player	gp	no.	yds	avg	td	lg	avg/g
Sam LaPorta	9	44	458	10.4	1	42	50.9
Nico Ragaini	7	21	279	13.3	1	46	39.9
Arland Bruce IV	9	17	177	10.4	1	27	19.7
Luke Lachey	9	12	191	15.9	2	34	21.2
Leshon Williams	8	10	76	7.6	0	15	9.5
Brody Brecht	8	7	66	9.4	0	19	8.3
Gavin Williams	8	6	40	6.7	0	32	5.0
Diante Vines	3	5	46	9.2	0	11	15.3
Monte Pottebaum	9	3	37	12.3	0	17	4.1
Kaleb Johnson	9	3	24	8.0	0	14	2.7
Keagan Johnson	1	2	11	5.5	0	7	11.0
Alec Wick	7	2	31	15.5	0	17	4.4
Total	9	132	1433	10.9	5	46	159.2
Opponents	9	180	1545	8.6	9	79	171.7

# **Punt Returns**

Player	no.	yds	avg	td	lg
Arland Bruce IV	17	125	7.4	0	25
Cooper DeJean	1	17	17.0	0	17
Reggie Bracy	1	9	9.0	0	9
Total	19	151	7.9	0	25
Opponents	14	49	3.5	0	16

# Interceptions

Player	no.	yds	avg	td	lg
Kaevon Merriweather	3	33	11.0	0	33
Cooper DeJean	3	45	15.0	1	45
Seth Benson	1	0	0.0	0	0
Terry Roberts	1	0	0.0	0	0
Jack Campbell	1	0	0.0	0	0
Quinn Schulte	1	0	0.0	0	0
Total	10	78	7.8	1	45
Opponents	6	61	10.2	1	17

# **Kick Returns**

Player	no.	yds	avg	td	lg
Kaleb Johnson	11	271	24.6	0	42
Riley Moss	4	93	23.3	0	31
Gavin Williams	2	17	8.5	0	12
Total	17	381	22.4	0	42
Opponents	10	161	16.1	0	32

# **Fumble Returns**

Player	no.	yds	avg	td	lg
Joe Evans	1	11	11.0	1	11
Kaevon Merriweather	1	0	0.0	1	0
Seth Benson	1	0	0.0	0	0
Logan Klemp	1	0	0.0	0	0
Jack Campbell	1	0	0.0	0	0
Total	5	11	2.2	2	11
Opponents	6	5	0.8	0	5





# 2022-23 Iowa Football Individual Statistics All games

#### Scoring

				PAT					
Player	td	fg	kick	rush	rcv	pass	dxp	saf	pts
Drew Stevens	-	12-14	15-15	-	-	-	-	-	51
Kaleb Johnson	4	-	-	-	-	-	-	-	24
Leshon Williams	2	-	-	-	-	-	-	-	12
Luke Lachey	2	-	-	-	-	-	-	-	12
Arland Bruce IV	2	-	-	-	-	-	-	-	12
Joe Evans	1	-	-	-	-	-	-	1	8
Kaevon Merriweather	1	-	-	-	-	-	-	-	6
Spencer Petras	1	-	-	-	-	-	-	-	6
Nico Ragaini	1	-	-	-	-	-	-	-	6
Sam LaPorta	1	-	-	-	-	-	-	-	6
Cooper DeJean	1	-	-	-	-	-	-	-	6
Aaron Blom	-	1-3	1-1	-	-	-	-	-	4
Jack Campbell	-	-	-	-	-	-	-	1	2
Total	16	13-17	16-16	0	0	0	0	2	155
Opponents	13	13-14	12-12	0	0	0	0	0	129

	Total Offense						
	Player	g	plays	rush	pass	total	avg/g
s	Spencer Petras	9	271	-119	1401	1282	142.4
	Kaleb Johnson	9	96	553	0	553	61.4
ł	Leshon Williams	8	85	312	0	312	39.0
2	Gavin Williams	8	34	106	0	106	13.3
2	Arland Bruce IV	9	11	47	0	47	5.2
2	Jaziun Patterson	2	10	24	0	24	12.0
3	Alex Padilla	1	14	-10	32	22	22.0
5	Nico Ragaini	7	1	12	0	12	1.7
5	Monte Pottebaum	9	3	6	0	6	0.7
5	Tory Taylor	9	1	4	0	4	0.4
5	Brody Brecht	8	1	4	0	4	0.5
5	Team	9	0	-7	0	-7	-0.8
1	Total	9	532	932	1433	2365	262.8
2	Opponents	9	618	835	1545	2380	264.4

# 9 Punting

Fiel	ld	Goal	ls

Player	fg	pct.	01-19	20-29	30-39	40-49	50-99	lg	blk
Drew Stevens	12-14	85.7	0-0	6-6	2-2	2-4	2-2	54	0
Aaron Blom	1-3	33.3	0-0	0-0	0-0	1-3	0-0	46	0
Opponents	13-14	92.9	0-0	4-4	5-5	4-4	0-1	46	0

Player	no.	yds	avg	lg	tb	fc	i20	50+	blk
Tory Taylor	55	2522	45.9	70	10	14	23	20	0
Team	1	41	41.0	0	0	0	0	0	1
Total	56	2563	45.8	70	10	14	23	20	1
Opponents	57	2349	41.2	66	3	14	18	12	2

### **FG Sequence**

Team Name	lowa	Opponents
South Dakota St.	40,(46)	(44)
lowa St.	48	(22)
Nevada	(43),(33)	57
Rutgers	(25),(51)	(28)
Illinois	(32),45,(27)	(27),(36),(37)
Ohio St.	(49)	(46),(41),(35),(26)
Northwestern	(29),(24),(54),(25)	
Purdue	(26),44	(34)
Michigan		(44),(35)

Numbers in (parentheses) indicate field goal was made

# Kickoffs

Player	no.	yds	avg	tb	ob	retn	net	ydln
Drew Stevens	38	2372	62.4	24	1			
Total	38	2372	62.4	24	1	10	39.9	25
Opponents	36	2183	60.6	15	0	18	39.2	25





# All Purpose

Player	g	rush	rcv	pr	kr	ir	total	avg/g
Kaleb Johnson	9	553	24	0	271	0	848	94.2
Sam LaPorta	9	0	458	0	0	0	458	50.9
Leshon Williams	8	312	76	0	0	0	388	48.5
Arland Bruce IV	9	47	177	125	0	0	349	38.8
Nico Ragaini	7	12	279	0	0	0	291	41.6
Luke Lachey	9	0	191	0	0	0	191	21.2
Gavin Williams	8	106	40	0	17	0	163	20.4
Riley Moss	9	0	0	0	93	0	93	10.3
Brody Brecht	8	4	66	0	0	0	70	8.8
Cooper DeJean	9	0	0	17	0	45	62	6.9
Diante Vines	3	0	46	0	0	0	46	15.3
Monte Pottebaum	9	6	37	0	0	0	43	4.8
Kaevon Merriweather	9	0	0	0	0	33	33	3.7
Alec Wick	7	0	31	0	0	0	31	4.4
Jaziun Patterson	2	24	0	0	0	0	24	12.0
Keagan Johnson	1	0	11	0	0	0	11	11.0
Reggie Bracy	9	0	0	9	0	0	9	1.0
Tory Taylor	9	4	0	0	0	0	4	0.4
Alex Padilla	1	-10	0	0	0	0	-10	-10.0
Spencer Petras	9	-119	-3	0	0	0	-122	-13.6
Team	9	-7	0	0	0	0	-7	-0.8
Total	9	932	1433	151	381	78	2975	330.6
Opponents	9	835	1545	49	161	61	2651	294.6





# 2022-23 Iowa Football Overall Defense Statistics All games

# **Team Defense**

			Tackles			Sacks	Pass	se	Fumbl	blkd				
##	Player	gp	ua	а	tot	tfl/yds	no-yds	int-yds	brup	qbh	fr-yds	ff	kick	saf
31	Jack Campbell	9	35	54	89	3.5-6		1-0	1	4	1-0			1
44	Seth Benson	9	26	45	71	3.5-14	1-5	1-0		4	1-0			
3	Cooper DeJean	9	35	15	50			3-45	7			•		
30	Quinn Schulte	9	31	19	50			1-0	6			•	•	
26	Kaevon Merriweather	9	27	11	38	2-6		3-33	1		1-0	1		
33	Riley Moss	9	25	13	38	1-9			7	1		2		
85	Logan Lee	9	11	21	32	4.5-24	2.5-20		2	1				
99	Noah Shannon	9	17	15	32	5-20	1-7			3				
13	Joe Evans	9	11	20	31	7-44	5-38		•	3	1-11	1		1
34	Jay Higgins	9	15	16	31	1.5-3	0.5-3		•			•		
91	Lukas Van Ness	9	14	16	30	9-38	5.5-30			4			2	
92	John Waggoner	9	10	13	23	5-16	1.5-8					•		
45	Deontae Craig	9	5	14	19	4-44	3-41		1	2		2		
29	Sebastian Castro	9	12	7	19	1-1			3			1		
95	Aaron Graves	8	5	8	13	5-25	2.5-14							
2	Terry Roberts	5	9	4	13			1-0	2					
49	Ethan Hurkett	9	8	3	11	1-10	1-10			1				
5	Jestin Jacobs	2	2	4	6	1-1			1					
46	Logan Klemp	9	1	5	6				•		1-0	•		
94	Yahya Black	4	1	4	5				1					
98	Chris Reames	6	1	3	4	1.5-2	0.5-2		•	1		•	•	
1	Xavier Nwankpa	9	4		4				•			•		
50	Louie Stec	9	1	3	4									
55	Jeremiah Pittman	3	3	1	4	1-1								
16	Jamison Heinz	9	3		3				•					
6	TJ Hall	9	2	1	3									
7	Reggie Bracy	9	2	1	3				•			•		
48	Max Llewellyn	3	1	2	3	0.5-1	•			1				
37	Kyler Fisher	9	1	2	3				•					
38	Monte Pottebaum	9		2	2									
39	Luke Elkin	9	1	1	2							•		
20	Deavin Hilson	4	2		2									
84	Sam LaPorta	9	2		2									
43	Karson Sharar	7		1	1							•		
4	Leshon Williams	8	1		1									
89	Nico Ragaini	7	1		1									
85	Luke Lachey	9	1		1				•					
	Totals	9	328	324	652	57-265	24-178	10-78	32	25	5-11	7	2	2
	Opponents	9	334	182	516	63-288	27-180	6-61	26	25	6-5	6	1	0





# Iowa Inside Opponent Red-Zone

				Times	Times	Total		Rush	Pass	FGs	F	ailed t	o se	core in	side	RZ
Date	Opponent		Score	In RZ	Scored	Pts	TDs	TDs	TDs	Made	FGA	Down	Int	Fumb	Half	Game
09/03/2022	South Dakota St.	W	7-3	1	0	0	0	0	0	0	0	0	0	1	0	0
09/10/2022	lowa St.	L	7-10	2	1	7	1	1	0	0	0	0	0	1	0	0
09/17/2022	Nevada	W	27-0	1	1	3	0	0	0	1	1	0	0	0	0	0
09/24/2022	at Rutgers	W	27-10	2	2	10	1	1	0	1	1	0	0	0	0	0
10/01/2022	Michigan	L	14-27	3	2	14	2	1	1	0	0	1	0	0	0	0
10/08/2022	at Illinois	L	6-9	3	2	6	0	0	0	2	3	0	0	0	0	0
10/22/2022	at Ohio St.	L	10-54	0	0	0	0	0	0	0	0	0	0	0	0	0
10/29/2022	Northwestern	W	33-13	5	5	23	2	1	1	3	3	0	0	0	0	0
11/05/2022	at Purdue	W	24-3	2	2	10	1	0	1	1	1	0	0	0	0	0
	Totals 15 of 19	(78	.9%)	19	15	73	7	4	3	8	9	1	0	2	0	0

# **Opponents Inside Iowa Red-Zone**

				Times	Times	Total		Rush	Pass	FGs	F	ailed t	0 S	core in	side	RZ
Date	Opponent		Score	In RZ	Scored	Pts	TDs	TDs	TDs	Made	FGA	Down	Int	Fumb	Half	Game
09/03/2022	South Dakota St.	W	7-3	0	0	0	0	0	0	0	0	0	0	0	0	0
09/10/2022	lowa St.	L	7-10	4	2	10	1	0	1	1	1	0	1	1	0	0
09/17/2022	Nevada	W	27-0	0	0	0	0	0	0	0	0	0	0	0	0	0
09/24/2022	Rutgers	W	27-10	3	2	10	1	0	1	1	1	1	0	0	0	0
10/01/2022	Michigan	L	14-27	4	4	24	3	2	1	1	1	0	0	0	0	0
10/08/2022	Illinois	L	6-9	4	3	9	0	0	0	3	3	0	1	0	0	0
10/22/2022	Ohio St.	L	10-54	7	7	37	4	1	3	3	3	0	0	0	0	0
10/29/2022	Northwestern	W	33-13	2	2	13	2	0	2	0	0	0	0	0	0	0
11/05/2022	Purdue	W	24-3	1	1	3	0	0	0	1	1	0	0	0	0	0
	Totals 21 of 25	(84	.0%)	25	21	106	11	3	8	10	10	1	2	1	0	0





# **Team Defense**

			Tackles			Sacks	se	Fumble	blkd					
##	Player	gp	ua	а	tot	tfl/yds	no-yds	int-yds	brup	qbh	fr-yds	ff	kick	saf
31	Jack Campbell	6	22	36	58	1-3		1-0	1	1	1-0			
44	Seth Benson	6	21	29	50	3.5-14	1-5	1-0		2	1-0			
30	Quinn Schulte	6	19	15	34			1-0	2					
3	Cooper DeJean	6	25	8	33			1-45	3					
34	Jay Higgins	6	15	13	28	1.5-3	0.5-3							
99	Noah Shannon	6	13	12	25	3-13	1-7			1				
26	Kaevon Merriweather	6	18	6	24	1-3		3-33	1		1-0			
33	Riley Moss	6	14	10	24	1-9			6	1		1		
91	Lukas Van Ness	6	10	9	19	5-25	3.5-21		•	4				
13	Joe Evans	6	7	12	19	4-31	3-27		•	1	1-11	1		
85	Logan Lee	6	7	10	17	2-13	1-10		1					
29	Sebastian Castro	6	9	7	16				3			1		
45	Deontae Craig	6	5	10	15	3.5-42	2.5-39		1	2		2		
92	John Waggoner	6	8	4	12	2-3								
49	Ethan Hurkett	6	7	3	10	1-10	1-10		•	1				
95	Aaron Graves	6	4	4	8	3-18	1-8		•					
94	Yahya Black	3	1	3	4		•				•			
46	Logan Klemp	6	1	3	4		•							
98	Chris Reames	5	1	2	3	1-2	0.5-2	•	•		•			
1	Xavier Nwankpa	6	3		3		•							
38	Monte Pottebaum	6		2	2		•		•					
55	Jeremiah Pittman	2	1	1	2		•	•	•					
6	TJ Hall	6	2		2		•		•					
37	Kyler Fisher	6		2	2				•					
20	Deavin Hilson	4	2		2									•
48	Max Llewellyn	2		1	1	0.5-1			•					
5	Jestin Jacobs	1	1		1	1-1			•	•				
89	Nico Ragaini	6	1	•	1				•					
16	Jamison Heinz	6	1		1		•		•					
7	Reggie Bracy	6		1	1		•	•	•					
2	Terry Roberts	2	1		1									
50	Louie Stec	6		1	1									
84	Sam LaPorta	6	1		1									
	Totals	6	222	204	426	34-191	15-132	7-78	18	13	4-11	5	0	0
	Opponents	6	228	124	352	48-219	21-134	4-31	17	19	3-0	3	1	0



@HawkeyeFootball vs. Wisconsin

**Game-By-Game Statistics** 



		First	Rushing	Pass.	Passing	Total	Punts-	Fum	Pen.
Game	Score	Downs	Att-Net	Yards	ComAttInt	Offense	Avg.	Lost	Yds.
South Dakota St.	3	6	31-33	87	10-26-0	120	11-41.5	2-0	12-66
at lowa	7	10	36-57	109	11-25-1	166	10-47.9	2-1	2-15
Iowa State	10	21	41-129	184	25-38-2	313	6-33.0	1-1	5-45
at lowa	7	11	25-58	92	12-27-1	150	6-50.7	2-2	4-25
Nevada	0	10	36-69	82	14-28-1	151	10-44.6	0-0	3-35
at lowa	27	15	35-162	175	14-26-0	337	7-46.7	0-0	5-25
lowa	27	15	38-129	148	11-17-0	277	6-42.3	0-0	6-50
at Rutgers	10	20	24-61	300	29-50-2	361	4-42.0	1-1	5-37
Michigan	27	24	42-172	155	18-24-0	327	4-43.0	1-0	5-50
at Iowa	14	16	24-35	246	21-31-0	281	5-48.2	0-0	5-59
lowa	6	13	30-52	170	18-36-1	222	8-40.9	1-0	8-67
at Illinois	9	18	45-200	116	19-30-1	316	6-41.5	3-2	7-60
lowa	10	8	35-77	81	11-24-3	158	5-41.0	4-3	3-11
at Ohio State	54	16	30-66	294	22-32-1	360	3-45.3	1-1	5-45
Northwestern	13	16	37-18	159	23-30-1	177	6-43.2	1-0	4-40
at Iowa	33	25	36-173	220	21-30-0	393	1-12	0-0	2-18
lowa	24	15	35-184	192	13-23-0	376	8-51.8	0-0	6-60
at Purdue	3	17	31-87	168	20-43-2	255	7-37.7	0-0	4-31



**Solution Interview Interv** 

34 Bowl Games 11 Big Ten Championships 30 Consensus All-America Honors 17 CFB Hall of Fame Inductees

# Individual

Points **Rushing Attempts** Yards Rushing Pass Attempts Pass Completions Yards Passing Receptions Yards Receiving Yards Total Offense All-Purpose Yards Yards Punt Returns Yards Kickoff Returns Field Goals Made **Extra Points** Interceptions Tackles Sacks TFI's

# Team Offense (Iowa highs)

Points Rushing Attempts Net Yards Rushing Pass Attempts Pass Completions Yards Passing Yards Total Offense Total Plays First Downs

# Team Defense (Opponents lows)

Points Rushing Attempts Net Yards Rushing Pass Attempts Pass Completions Yards Passing Yards Total Offense Total Plays First Downs

# **Longest Plays**

0 /	
Run	75
Reception	46
Field Goal	54
Interception Return	45
Fumble Return	33
Punt Return	25
Kickoff Return	42
Scoring drive	91 (9 plays
Non-scoring drive	78 (13 play

15, Drew Stevens vs. Northwestern, 10/29/22 24, Leshon Williams vs. South Dakota State, 9/3/22 200, Kaleb Johnson at Purdue, 11/5/22 36 (18 comp.), Spencer Petras at Illinois, 10/8/22 21, 2X, last Spencer Petras vs. Northwestern, 10/29/22 246 (21-of-31), Spencer Petras vs. Michigan, 10/1/22 9, Sam LaPorta at Illinois, 10/8/22 100, Sam LaPorta at Illinois, 10/8/22 221, Spencer Petras vs. Northwestern, 10/29/22 217, Kaleb Johnson at Purdue, 11/5/22 41, Arland Bruce IV vs. Nevada, 9/17/22 118, Kaleb Johnson at Ohio State, 10/22/22 4, Drew Stevens vs. Northwestern, 10/29/22 3, 4X, Drew Stevens, last at Purdue, 11/5/22 1, 10X, last by Seth Benson at Purdue, 11/5/22 14, Seth Benson vs. Michigan, 10/1/22 2.0, Joe Evans vs. South Dakota State, 9/3/22 2.5, 2X, last, Lukas Van Ness vs. Nevada, 9/17/22

33 vs. Northwestern, 10/29/22
38 at Rutgers, 9/24/22
184 at Purdue, 11/5/22
36 (18 comp.) at Illinois, 10/8/22
21, 2X, last vs. Northwestern, 10/29/22
246 (21-of-31) vs. Michigan, 10/1/22
393 vs. Northwestern, 10/29/22
66, 2X, last vs. Northwestern, 10/29/22
25 vs. Northwestern, 10/29/22

0 vs. Nevada, 9/17/22 24 at Rutgers, 9/24/22 18 vs. Northwestern, 10/29/22 24 (18 comp.) vs. Michigan, 10/1/22 10 (26 att.) vs. South Dakota State, 9/3/22 82 (14-of-28) vs. Nevada, 9/17/22 120 vs. South Dakota State, 9/3/22 57 vs. South Dakota State, 9/3/22 6 vs. South Dakota State, 9/3/22

ıs, 4:17, TD)	Kaleb Johnson at Purdue, 11/5/22 Nico Ragaini vs. Nevada, 9/17/22 Drew Stevens vs. Northwestern, 10/29/22 Cooper DeJean at Rutgers, 9/24/22 Kaevon Merriweather at Rutgers, 9/24/22 Arland Bruce IV vs. Nevada, 9/17/22 Kaleb Johnson at Rutgers, 9/24/22 at Purdue, 11/5/22
/s, 4:17, TD) ays, 6:56)	at Purdue, 11/5/22 vs. Michigan 10/1/22





34 Bowl Games 11 Big Ten Championships 30 Consensus All-America Honors 17 CFB Hall of Fame Inductees

#### OFFENSE

#### A player rushed for 200+ yards . . . By Iowa - - Kaleb Johnson (22-200), at Purdue, 11/5/22 By an opponent - - Jonathan Taylor (31-250), at Wisconsin, 11/9/19

lowa had two 100-yard receivers... T.J.Hockenson (4-107-2), Noah Fant (4-101-1), at Indiana, 10/13/18

**Iowa had 10 or more receivers catch a pass...** By Iowa -- at Maryland, 2021 (12) By an opponent -- vs. Michigan, 2021 (12)

#### Had two 100-yard rushers...

By Iowa -- vs. Nebraska, 2016 (Daniels - 158 & Wadley – 105) By an opponent -- at Ohio State, 2013 (Hyde – 149 & Miller – 102)

#### A player passed for over 300 yards . . .

Bby Iowa - - Nate Stanley (308), vs. Illinois, 11/23/19 By an opponent - - Evan Simon @ Rutgers, 9/24/22

#### A player scored four TDs . . .

By Iowa - - Akrum Wadley (4 rush), at Northwestern, 10/17/15 By an opponent - - Darnell Autry (3 rush, 1 rec.), Northwestern, 11/9/96

#### A team rushed for over 400 yards ...

By Iowa - - vs. Tulsa (408 yards), 9/13/97 By an opponent - - Indiana (433 yards), 9/30/00

A team passed for over 400 yards . . . By Iowa - - vs. Indiana (426 yards), 10/23/99 By an opponent - - Purdue (458 yards), 10/15/16

#### A team gained over 600 yards of total offense . . . By Iowa - - vs. Middle Tennessee (644 yards), 9/28/19

By an opponent - - Wisconsin (604 yards), 11/13/99

#### A team scored over 50 points . . .

By Iowa - - at Maryland (51 points), 10/1/21 By an opponent - - at Ohio State (54 points), 10/22/22

#### A team was held under 75 yards rushing . . . By Iowa - - vs Northwestern, 37-18 yards, 10/29/22 By an opponent - - at Illinois, 30-52 yards, 10/8/22

A team was held under 100 yards passing . . . By Iowa - - Nevada (82 yards), 9/17/22 By an opponent - - at Ohio State (81 yards), 10/22/22

#### A team was held at/under 200 yards of total offense . . . By Iowa - - Northwestern (177 yards), 10/29/22 By an opponent - - at Ohio State (158 yards), 10/22/22

#### Scored a two-point conversion...

By Iowa -- vs. Wisconsin, 2020 (Brandon Smith from Spencer Petras) By an opponent -- at Penn State, 2020 (Keyvone Lee from Sean Clifford)

#### Scored on the first play of the game...

By Iowa -- vs. Ohio State, 2017 (Amani Hooker – 30-yard interception) By an opponent -- vs. Stanford, 2016 (Christian McCaffrey – 75-yard rush)

#### Won the game on the final offensive play of regulation:

By Iowa -- at Michigan State, 2009 (WR Marvin McNutt, 7-yard TD pass from QB Ricky Stanzi) By an opponent -- vs. Penn State, 2017 (WR Juwan Johnson, 7-yard pass from QB Trace McSorley)

#### Won the game on a FG in final five seconds of regulation...

By Iowa -- at Nebraska, 2019 (Keith Duncan, 48 yards – 0:01) By an opponent -- vs. Iowa State, 2014 (Cole Netten, 42 yards – 0:02)

# LARGEST MARGINS

#### Iowa Victories

Opponent, Year	Score	Mar.
Iowa Teachers, 1914		95
Coe, 1908	92-0	92
Iowa Wesleyan, 1890	. 91-0	91
Cornell, 1904		88
Cornell, 1913	. 76-0	76
Des Moines, 1905		72
Northwestern, 1913	. 78-6	72
Grinnell, 1904	. 69-0	69
Iowa Teachers, 1900	. 68-0	68
Northern Iowa, 1997	. 66-0	66
Northwestern, 1981	64-0	64
at Illinois, 2018	63-0	63
Cornell, 1920		63
Indiana, 1997		62
UTEP, 1986		62
Grinnell, 1900		61
Washington ( Mo.), 1902		61
Knox, 1922		61
Cornell, 1894		60
Indiana, 1913		60
North Dakota St., 1947		59
Illinois, 1985		59
Cornell, 1891	64-6	58
Illinois, 1899		58
Drake, 1985		58
Upper Iowa, 1900		57
Western Michigan, 2013		56
Ball State, 2005		56
		56
Coe, 1893 Purdue, 1922	50-0	56
		56
Utah State, 1957		55
Minnesota, 2008	. 55-0	
Ripon, 1928	. 61-6	55
Iowa State, 1985		54
Northern Illinois, 1986		54
Cincinnati, 1990	. 63-10	53
Kansas State, 1959		53
Northwestern, 2002		52
Kent State, 2001		51
Minnesota, 1983	. 61-10	51
Northern Illinois, 1991	. 58-7	51

# Iowa Defeats

Opponent, year	Score	Mar.
Michigan, 1902	0-107	107
Illinois, 1902		80
Minnesota, 1903	0-75	75
Minnesota, 1916	0-67	67
Ohio State, 1950		62
Denver A.C., 1893	0-58	58
Nebraska, 1980	0-57	57
Michigan, 1971	7-63	56
Michigan, 1970	0-55	55
USC, 1976	0-55	55
Kansas, 1895		54
Minnesota, 1936	0-52	52
Notre Dame, 1967	6-56	50
Illinois, 1973	0-50	50





34 Bowl Games 11 Big Ten Championships 30 Consensus All-America Honors 17 CFB Hall of Fame Inductees

DEFENSE

An interception was returned for a TD . . . By Iowa - - Cooper DeJean (45 yards) at Rutgers, 9/24/22 By an opponent - - Tommy Eichenberg (15 yards) at Ohio State, 10/22/22

Two interceptions were returned for a TD... By Iowa (individual) - - Riley Moss (30 yards, 55 yards) vs. Indiana, 9/4/21 By Iowa (team) -- Josey Jewell (34 yards), Bo Bower (88 yards) vs. North Texas, 9/26/15

A fumble was returned for a TD... By Iowa - - Joe Evans (11 yards) at Ohio State, 10/22/22 By an opponent - - Blake Dueitt (35 yards) vs. Ball State, 9/6/14

Intercepted 5 or more passes... By Iowa -- at Maryland, 2021 (6) By an opponent -- vs. Indiana, 2009 (5)

Forced 6 or more turnovers... By Iowa -- at Maryland, 2021 (7 – 6 INTs, 1 fumble) By an opponent -- at Ohio State, 2022 (3 INTs, 3 fumbles)

Had 6 or more sacks... By lowa -- vs. Northwestern, 2022 (7) By an opponent -- at Wisconsin, 2022 (6)

Had three or more players with 10 or more tackles... By Iowa -- vs. Minnesota, 2021 (Campbell (17), Hankins (10), VanValkenburg (10)) By an opponent -- vs. Northwestern, 2020 (Bergin (12), Fisher (11), Gallagher (11))

A blocked PAT attempt was returned for a score . . . By Iowa - - D.J. Johnson (99 yards), at Penn State, 9/28/02 By an opponent - - Jason Simmons (85 yards), at Ohio State, 11/2/91

A safety was scored . . . By Iowa - - Joe Evans sack, Jack Campbell TFL vs. South Dakota State, 9/3/22 By an opponent - - Shareef Miller TFL on Akrum Wadley rush vs. Penn State, 9/23/17

SPECIAL TEAMS

A kickoff was returned for a TD... By Iowa - - Charlie Jones (100 yards) vs. Illinois, 11/20/21 By an opponent - - Will Likely (100 yards), Maryland, 10/31/15

**Iowa returned a game-opening kickoff for a TD...** C.J. Jones (100 yards) vs. USC, 2003

A punt was returned for a TD... By Iowa - - Charlie Jones (returned 54 yards on PR), vs. Michigan State, 11/7/20 By Iowa - - Paki O'Meara (returned 42 yards after block), vs. Eastern Illinois, 9/4/10 By an opponent - - Christian McCaffrey (63 yards), Stanford, 1/1/16 By an opponent - - Tremaine McCollum (returned six yards after block), Florida, 1/2/06

Two punts were returned for a TD... By Iowa - - Kevonte Martin-Manley (83 and 63 yards), vs. Western Michigan, 9/21/13

A punt was blocked . . . By Iowa - - Lukas Van Ness vs. Iowa State, 9/10/22 By an opponent - - M. Melton at Rutgers, 9/24/22

There were two blocks in the same game... By Iowa -- Lukas Van Ness (2 punt blocks) vs. Iowa State, 9/10/22

A punt was blocked and returned for a TD... By Iowa -- Henry Marchese (block), Kyler Fisher (return TD) at Nebraska, 11/26/21 By an opponent -- Ryan Lewis (block), Pat Amara, Jr., return (TD) vs. Pitt, 9/19/15 A field goal was blocked... By Iowa - - Logan Lee vs. Minnesota, 11/13/21 By an opponent - - Rickey Neal vs. Northern Iowa, 9/15/18

**Did not punt...** By Iowa -- vs. Akron, 2002

**Iowa recovered an onside kick . . .** By Iowa - - first quarter vs. Illinois, 10/7/17 By an opponent -- at Ohio State, 2013

#### MISCELLANEOUS

lowa scored 3 or more non-offensive touchdowns... By Iowa - - vs. Western Michigan (2 punts, 2 interceptions), 9/21/13

**Iowa rallied from 20+ points to win...** vs. Pittsburgh, 2011 (down 21 – won 31-27)

Did not commit a penalty... By Iowa -- vs. Mississippi State, 2019 By an opponent -- vs. Wisconsin, 2016

Won an overtime game... By Iowa -- at Iowa State, 2017 (44-41) By an opponent -- at Northwestern, 2017 (10-17)

Was shutout... Iowa -- at Illinois, 2000 (L, 0-31) An opponent -- at Northwestern, 2019 (W, 20-0)

Was shutout in Kinnick Stadium... Iowa – vs. Wisconsin, 1998 (L, 0-31) An opponent -- vs. Rutgers, 2019 (W, 30-0)

Forced 2 or more safeties... Iowa -- vs South Dakota State, 9/3/22, (2) (Jack Campbell TFL; Joe Evans sack)

Did not score an offensive touchdown and won Iowa -- vs. South Dakota State, 9/3/22 Iowa -- at Penn State, 10/23/04





A FOOTB

34 Bowl Games 11 Big Ten Championships 30 Consensus All-America Honors 17 CFB Hall of Fame Inductees

# **OFFENSE**

<b>Opponent</b> South Dakota St. Iowa State Nevada at Rutgers Michigan at Illinois at Ohio St. N'western at Purdue Wisconsin at Minnesota Nebraska	WR Bruce IV Bruce IV Bruce IV Brecht Bruce IV Brecht Bruce IV Ragaini	TE/WR LaPorta LaPorta LaPorta LaPorta LaPorta LaPorta LaPorta LaPorta	LT Richman Richman Richman Richman Richman Richman Richman Richman	LG DeJong DeJong DeJong DeJong Elsbury Elsbury Colby Colby	C Jones Jones Jones Jones Jones Jones Jones Jones	RG Stephens Stephens Stephens Stephens Stephens Stephens Stephens Stephens	RT Colby Colby Colby Colby Colby Colby Colby Plumb Plumb	<b>QB</b> Petras Petras Petras Petras Petras Petras Petras Petras	L. Williams G. Williams G. Williams L. Williams L. Williams K. Johnso K. Johnso	Lachey Lachey Lachey	WR/TE Wick Wick Brecht Ragaini Ragaini Ragaini Vines Vines
Consec. Starts	1	21	12	20	9	9	2	11	3	2	2
Career Starts	16	29	21	20	9	9	11	28	3	13	2
DEFENSE											
Opponent	RE	DT	DT	LE	WLB	MLB	LEO/CASH	СВ	СВ	SS	FS/LB
South Dakota St.	Evans	Lee	Shannon	Waggoner		Campbell	Jacobs	Moss	DeJean	Merriweather	Schulte
Iowa State	Evans	Lee	Shannon	Waggoner		Campbell	DeJean	Moss	Roberts	Merriweather	Schulte
Nevada	Evans	Lee	Shannon	Waggoner		Campbell	DeJean	Moss	Roberts	Merriweather	Schulte
at Rutgers	Evans	Lee	Shannon	Waggoner		Campbell	Castro	Moss	DeJean	Merriweather	Schulte
Michigan	Evans	Lee	Shannon	Waggoner		Campbell	Castro	Moss	DeJean	Merriweather	Schulte
at Illinois at Ohio St.	Evans Evans	Lee Lee	Shannon Shannon	Waggoner Waggoner		Campbell Campbell	DeJean Castro	Moss Moss	Roberts DeJean	Merriweather Merriweather	Schulte Schulte
N'western	Evans	Lee	Shannon	Waggoner		Campbell	Castro	Moss	DeJean	Merriweather	Schulte
at Purdue	Evans	Lee	Shannon	Waggoner		Campbell	Castro	Moss	DeJean	Merriweatter	Schulte
Wisconsin at Minnesota Nebraska	Lvuns		Shannon	Waggoner	Denson	campben	custro	WI055	Descuir	Welliwedter	Schulte
Consec. Starts	9	23	23	23	30	23	3	14	9	9	9
Career Starts	9	23	24	23	30	24	5	34	9	22	9

Offense Ca	reer Starts	Tight End	Luke Lachey (8) Sam LaPorta (29)	Linebacker	Seth Benson (30)
Quarterback	Alex Padilla (3) Spencer Petras (28)	Offensive Line	Justin Britt (3) Connor Colby (20)		Jack Campbell (24) Sebastian Castro (5) Cooper DeJean (3)
Wide Receiver	Brody Brecht (3) Arland Bruce IV (10)		Nick DeJong (14) Tyler Elsbury (2)		Jestin Jacobs (10)
	Keagan Johnson (9) Jackson Ritter (1) Nico Ragaini (16) Diante Vines (2)		Logan Jones (9) Jack Plumb (11) Mason Richman (21) Beau Stephens (9)	Defensive Back	Cooper DeJean (6) Jermari Harris (7) Kaevon Merriweather (22) Riley Moss (34) Terry Roberts (4)
	Alec Wick (2)	Defense Ca	reer Starts		Quinn Schulte (9)
Running Back	Kaleb Johnson (3) Gavin Williams (3) Leshon Williams (4)	Defensive End	John Waggoner (23) Joe Evans (9)		
Fullback	Monte Pottebaum (13)	Defensive Line	Logan Lee (23) Noah Shannon (24)		



VA FOOTB

34 Bowl Games 11 Big Ten Championships 30 Consensus All-America Honors 17 CFB Hall of Fame Inductees

Opponent	Plays	Yards	т.о.р.	Result	Qtr.	Play
S. Dakota St. (1)	4	5	1:13	FG	1	Blom, 46-yarder
<u>lowa Avg. Drive</u>	4	5.0	<u>1:13</u>			
Iowa State (1)	2	16	0:41	TD	1	L. Williams, 9-yard run
<u>Iowa Avg. Drive</u>	2	16.0	<u>0:41</u>			
Nevada (5)	2 4 11 5 1	40 41 69 46 55	0:18 2:20 4:21 2:38 0:11	TD TD FG FG TD	1 1 2 3 4	Kaleb Johnson, 40-yard run Bruce IV, 21-yard reception Stevens, 43-yarder Stevens, 33-yarder Kaleb Johnson, 55-yard run
<u>Iowa Avg. Drive</u>	4.6	50.2	2:22			
Rutgers (3) Iowa Avg. Drive	12 9 9 <b>10.0</b>	87 75 42 <b>68</b>	4:39 4:45 5:07 <b>4:50</b>	FG TD FG	2 3 4	Stevens, 25-yarder L. Williams, 2-yard run Stevens, 51-yarder
Michigan (2)	7 5	44 75	2:37 1:11	TD TD	4 4	K. Johnson, 2-yard run Lachey, 5-yard reception
<u>Iowa Avg. Drive</u>	6.0	59.5	2:14			
Illinois (2)	10 4	59 -4	5:07 1:28	FG FG	1 2	Stevens, 32-yarder Stevens, 28-yarder
<u>lowa Avg. Drive</u>	7.0	27.5	<u>3:18</u>			
Ohio State (1)	10	44	4:53	FG	2	Stevens, 49-yarder
<u>Iowa Avg. Drive</u>	10.0	44.0	<u>4:53</u>			

DRIVE ANALYSIS												
Distance	Оррс	onent										
Length	TD	FG	TD	FG								
(minus)	0	1										
0-9	0	1	0	2								
10-19	1	0	1	1								
20-29	0	0	1	2								
30-39	1	1	1	1								
40-49	3	3	1	0								
50-59	4	1	1	2								
60-69	0	3	2	3								
70-79	3	1	3	1								
80-89	0	2	0	0								
90-99	1	0	2	0								

#### GAME OPENING DRIVES

		lowa		O	opone	ent
Game	Pts	Plys	Yds	Pts	Plys	Yds
SD State	0	6	6	0	3	2
ISU	7	2	16	0	3	0
Nevada	0	6	13	0	3	8
Rutgers	0	4	10	3	12	66
Michigan	0	3	6	7	11	75
Illinois	3	10	59	3	17	66
Ohio St.	0	1	0	3	4	1
N'western	3	9	63	0	6	2
Purdue	0	6	13	0	6	34
Wisconsin						
Minnesota						
Nebraska						

SECOND HALF OPENING DRIVES												
		lowa		Opponent								
Game	Pts	Plys	Yds	Pts	Plys	Yds						
SD State	0	3	3	0	7	19						
ISU	0	3	5	0	4	23						
Nevada	0	3	9	0	6	18						
Rutgers	7	9	75	0	8	40						
Michigan	0	3	-1	7	10	67						
Illinois	0	3	-4	0	3	0						
Ohio St.	0	1	-1	0	1	0						
N'western	0	3	2	0	11	22						
Purdue	7	2	75	0	3	7						
Wisconsin												
Minnesota												
Nebraska												

3rd Down and																										
IOWA OPPONENTS																										
Yards	SDSU	ISU	NEV RU	UM	ILL	OSU	NU	PUR	WIS	MINN	NEB	Total	Yards	SDSU	ISU	NEV	RU	UM	ILL	OSU	NU	PUR	WIS	MINN	NEB	Total
1-3	3-4	1-1	4-7 0-1	2-2	2-2	0-2	2-4	2-3				16-26	1-3	1-1	5-8	3-7	2-4	3-5	2-6	3-7	4-6	1-5				24-49
4-6	0-6	1-5	1-1 0-0	0-2	2-3	1-2	1-2	1-4				7-25	4-6	1-4	3-6	2-6	2-6	0-1	2-6	0-3	2-3	1-4				13-39
7-9	1-2	0-2	1-3 1-5	1-1	1-3	0-4	2-5	1-4				8-29	7-9	0-5	2-5	1-3	0-2	1-2	0-2	0-3	1-6	0-3				5-31
10-14	0-4	1-3	1-3 0-2	0-3	0-4	0-4	0-0	0-3				2-26	10-14	1-4	0-1	0-2	1-3	0-2	0-1	0-0	0-0	0-3				2-16
15+	0-1	0-0	0-2 0-1	1-3	0-5	0-1	0-0	0-0				1-13	15+	0-2	0-0	0-1	0-1	0-1	0-1	0-0	0-2	0-1				0-9
TOTALS	4-17	3-11	7-16 1-9	4-11	5-17	1-13	5-11	4-14				34-119	TOTALS	3-16	10-20	6-19	5-16	4-11	4-16	3-13	7-17	2-16				44-144



youtube.com/gohawkstv

@HawkeyeFootball vs. Wisconsin

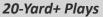


Northwestern (7)	9	63	4:59	FG	1	Stevens, 29-yarder
	14	54	6:40	TD	1	Petras, 1-yard run
	15	85	6:43	FG	2	Stevens, 24-yarder
	6	50	1:07	TD	2	Lachey, 6-yard reception
	10	39	4:57	FG	3	Stevens, 54-yarder
	10	64	4:49	FG	4	Stevens, 25-yarder
	3	36	1:30	TD	4	Bruce IV, 23-yard run
<u>Iowa Avg. Drive</u>	9.6	55.9	<u>4:12</u>			
Purdue (4)	9	91	4:17	TD	2	LaPorta, 16-yard reception
	3	51	0:38	TD	2	Ragaini, 29-yard reception
	10	77	5:21	FG	2	Stevens, 26-yarder
	2	75	0:17	TD	3	K. Johnson, 75-yard run
<u>Iowa Avg. Drive</u>	6.0	73.5	2:58			
Season Avg. (26)	7.2	53.0	3:00			

#### LONGEST DRIVES

**Plays:** 15 plays (85 yards, 6:43) vs. Northwestern, 10/29/22 **Yards:** 91 yards (9 plays, 4:17) at Purdue, 11/5/22 **Time of Possession:** 6:56 (13 plays, 78 yards) vs. Michigan, 10/1/22





TA FOOTB

34 Bowl Games 11 Big Ten Championships 30 Consensus All-America Honors 17 CFB Hall of Fame Inductees

Yards	Туре	Player(s)	Opponent						
75	Run	Kaleb Johnson (TD)	Purdue	В	Y LENGTH		BY PLAY	TYPE	
55	Run	Kaleb Johnson (TD)	Nevada	Yards	No.	TD	Туре	No.	TD
46	Pass	Spencer Petras to Nico Ragaini	Nevada	20-29	17	3	Rushing	7	4
45	Interception Return	Cooper DeJean (TD)	Rutgers	30-39	8	0	Passing	21	2
44	Run	Kaleb Johnson	Purdue	40-49	7	2	Ũ		
42	Pass	Spencer Petras to Sam LaPorta	Rutgers	50-59	1	1	Punt Returns	1	0
42	Kick Return	Kaleb Johnson	Rutgers	60-69	0	0	Kick Returns	8	0
41	Pass	Spencer Petras to Sam LaPorta	Purdue	70-79	1	1	Int. Returns	1	1
40	Run	Kaleb Johnson (TD)	Nevada	80-89	0	0	Fumble Returns	1	1
34	Pass	Spencer Petras to Luke Lachey	Michigan	90+	0	0	Other	0	0
33	Kick Return	Kaleb Johnson	Ohio State	TOTAL	39	8	TOTAL	39	8
32	Pass	Spencer Petras to Sam LaPorta	Illinois	TOTAL	33	0	IUIAL	33	Ŭ
32	Pass	Spencer Petras to Gavin Williams	Nevada						
31	Pass	Spencer Petras to Sam LaPorta	Illinois		LON	IGEST PL	AYS OF 2022		
31	Kick Return	Riley Moss	Iowa State	RUSHING					
30	Kick Return	Kaleb Johnson	Ohio State		Johnson at Pu	urdue 11/ª	5/22		
30	Pass	Spencer Petras to Sam LaPorta	Illinois	, s, naies :		11000, 11/0	,		
30	Fumble Return	Kaevon Merriweather (TD)	Rutgers	RUSHING	тоисноом	N			
29	Pass	Spencer Petras to Nico Ragaini (TD)	Purdue	75, Kaleb	Johnson at Pu	urdue, 11/5	5/22		
28	Pass	Spencer Petras to Nico Ragaini	Michigan						
27	Kick Return	Kaleb Johnson	Illinois	RECEIVING	G				
27	Pass	Spencer Petras to Arland Bruce IV	South Dakota State	46, Nico R	againi vs. Nev	vada, 9/17,	/22		
26	Pass	Spencer Petras to Luke Lachey	Michigan						
26	Pass	Spencer Petras to Arland Bruce IV	South Dakota State	RECEIVING	G TOUCHDOV	VN			
25	Kick Return	Kaleb Johnson	Ohio State	29, Nico R	againi at Puro	due, 11/5/2	22		
25	Punt Return	Arland Bruce IV	Nevada						
24	Pass	Spencer Petras to Nico Ragaini	Purdue	PUNT RET					
24	Pass	Spencer Petras to Nico Ragaini	Northwestern	25, Arland	Bruce IV vs.	Nevada, 9/	/17/22		
23	Run	Arland Bruce IV (TD)	Northwestern						
22	Pass	Spencer Petras to Luke Lachey	Purdue	KICK RETU					
21	Run	Leshon Williams	Illinois	42, Kaleb .	Johnson at Ru	utgers, 9/2	4/22		
21	Run	Leshon Williams	Rutgers		TION RETUR				
21	Kick Return	Riley Moss	South Dakota State		r DeJean at R		1/22		
21	Pass	Spencer Petras to Arland Bruce IV (TD)	Nevada	45, Coope	i Dejedil di K	utgers, 9/2	24/22		
21	Pass	Spencer Petras to Arland Bruce IV	Nevada	FUMBLE R					
20	Pass	Spencer Petras to Nico Ragaini	Northwestern		n Merriweath	ner at Ruto	ers 9/24/22		
20	Pass	Spencer Petras to Nico Ragaini	Northwestern	50, Raevol	wichtwedu	ier at nutgi	Ci 5, 5/ 27/ 22		
20	Pass	Spencer Petras to Luke Lachey	Rutgers	PUNT					
20	Kick Return	Riley Moss	South Dakota State		aylor at Purdu	ue. 11/5/22	)		
				. c, .c. y it	.,	,, _/			

FIELD GOAL

54, Drew Stevens vs Northwestern, 10/29/22

IOWA						
Yds	Opponent					
27	South Dakota State					
31	Iowa State					
55	Nevada					
45	Rutgers					
34	Michigan					
32	Illinois					
33	Ohio State					

24 Northwestern 75 Purdue

#### Player(s) Arland Bruce IV rece 20 ntic

**GAME-BY-GAME LONGEST PLAYS** 

Ananu bruce iv, reception
Riley Moss, kickoff return
Kaleb Johnson, run (TD)
Cooper DeJean INT Return (TD)
Luke Lachey, reception
Sam LaPorta, reception
Kaleb Johnson, kickoff return
Nico Ragaini, reception
Kaleb Johnson, run (TD)

OPI	PONEN
Vdc	Onnon

Yds	Opponent
20	South Dakota State
24	Iowa State
32	Nevada
33	Rutgers
29	Michigan
34	Illinois
79	Ohio State
17	Northwestern
41	Purdue

#### Player(s)

Jax. Janke, reception Xavier Hutchinson, reception Jamaal Bell, kickoff return Shameen Jones, reception Andrel Anthony, reception Brian Hightower, reception Julian Fleming, reception (TD) Marshall Lang, reception Charlie Jones, reception



@HawkeyeFootball vs. Wisconsin



IOWA BIG PLAYS										
Rushing			Passing				Special Tea	Special Teams		
OPPONENT	20-29	30-39	40+	20-29	30-39	40-49	50+	FG BLK	ΧΡΤ ΒΙΚ	PUNT BLK
South Dakota St.	0	0	0	2	0	0	0	0	0	0
Iowa State	0	0	0	0	0	0	0	0	0	2
Nevada	0	0	2	2	1	1	0	0	0	0
at Rutgers	1	0	0	1	0	1	0	0	0	0
Michigan	0	0	0	2	1	0	0	0	0	0
at Illinois	1	0	0	3	0	0	0	0	0	0
at Ohio State	0	0	0	0	0	0	0	0	0	0
Northwestern	1	0	0	3	0	0	0	0	0	0
at Purdue	0	0	2	3	0	1	0	0	0	0
Wisconsin										
at Minnesota										
Nebraska										
TOTALS	3	0	4	16	2	3	0	0	0	2

# **OPPONENT BIG PLAYS**

Rushing				Passing				Special Teams		
OPPONENT	20-29	30-39	40+	20-29	30-39	40-49	50+	FG BLK	ΧΡΤ Βικ	PUNT BLK
South Dakota St.	0	0	0	1	0	0	0	0	0	0
Iowa State	0	0	0	2	0	0	0	0	0	0
Nevada	0	0	0	0	0	0	0	0	0	0
at Rutgers	0	0	0	1	2	0	0	0	0	1
Michigan	1	0	0	1	0	0	0	0	0	0
at Illinois	2	0	0	1	1	0	0	0	0	0
at Ohio State	0	0	0	3	0	0	1	0	0	0
Northwestern	0	0	0	0	0	0	0	0	0	0
at Purdue Wisconsin at Minnesota Nebraska	0	0	0	1	0	1	0	0	0	0
TOTALS	3	0	0	10	3	1	1	0	0	1

# **TURNOVERS FORCED**

	Iowa Opponent								
OPPONENT	FUM	INT	Тот	PTS OFF	MARGIN	FUM	INT	Тот	PTS OFF
South Dakota St.	0	0	0	0	-2	1	1	2	3
Iowa State	1	2	3	0	0	2	1	3	7
Nevada	0	1	1	7	1	0	0	0	0
at Rutgers	1	2	3	14	3	0	0	0	0
Michigan	0	0	0	0	0	0	0	0	0
at Illinois	2	1	3	3	2	0	1	0	0
at Ohio State	1	1	2	7	-4	3	3	6	17
Northwestern	0	1	1	0	1	0	0	0	0
at Purdue	0	2	2	10	2	0	0	0	0
Wisconsin									
at Minnesota									
Nebraska									
TOTALS	5	10	15	41	3	6	6	12	27



7a footba

34 Bowl Games 11 Big Ten Championships 30 Consensus All-America Honors 17 CFB Hall of Fame Inductees

		1011/1									-
		IOWA	DRIVE CH	ARTS				OPPONEI	NT DRIVE	CHART	5
	<b>ΔΑΚΟΤΑ S</b>						<b>DAKOTA S</b>				
QTR.	START	TIME	PLAYS-YDS	TOP	RESULT	QTR.	START	TIME	PLAYS-YDS	TOP	RESULT
1st	IA 25 SDSU 27	15:00 11:01	6-6 4-5	2:21 1:30	Punt Missed FG	1st	SDSU 12 SDSU22	12:39 9:31	3-2 5-26	1:38 2:52	Punt Punt
	IA 20	6:39	5-19	2:34	Punt		SDSU22	4:05	3-1	1:41	Punt
	SDSU 33		4-5	1:13	FIELD GOAL		SDSU 17		3-(-2)	1:17	Punt
2nd	IA 41	14:48	4-22	2:14	Punt	2nd	SDSU 2	12:34	6-7	4:13	Punt
	SDSU 49	8:21	3-(-9)	1:52	Punt		SDSU 18	6:29 3:06	3-2	1:01	Punt
3rd	IA 35 IA 27	5:28 9:59	6-10 3-3	2:22 1:29	Interception Punt	3rd	IA 38 SDSU 19	3:06 14:54	7-11 7-19	2:51 4:55	FIELD GOAL Punt
510	IA 20	6:48	4-30	2:38	Punt	510	SDSU 20	8:30	3-(-1)	1:42	Punt
	IA 36	3:58	7-57	3:31	Fumble		SDSU 1	4:10	1-(-1)	0:07	SAFETY
4th	IA 30	13:22	3-10	0:44	Punt		SDSU 7	0:27	5-23	2:05	Punt
	IA 50	10:20	3-6	2:14	Punt	4th	SDSU 4	12:38	3-0	2:18	Punt
	IA 44 IA 43	6:20 3:51	3-0 6-20	1:33 3:14	Punt Punt		SDSU 20 SDSU 8	8:06 4:47	3-(-8) 2-(-8)	1:46 0:49	Punt SAFETY
	17 43	5.51	0.20	5.14	i unit		SDSU 20		4-6	0:22	Downs
IOWA S		_	-		-						
<b>QTR.</b> 1st	<b>Start</b> ISU 16	<b>Тіме</b> 13:02	PLAYS-YDS 2-16	<b>TOP</b> 0:41	<b>Result</b> TOUCHDOWN	IOWA S Qtr.	STATE	Тіме	PLAYS-YDS	ТОР	RESULT
151	IA 19	9:52	2-10 4-15	1:57	Punt	1st	ISU 25	15:00	3-0	1:58	Punt
	IA 20	4:29	8-34	3:56	Fumble	130	ISU 25	12:21	4-17	2:29	Punt
2nd	IA 20	12:17	6-26	3:26	Punt		ISU 15	7:55	8-38	3:26	Punt
	IA 26	3:40	3-5	1:03	Punt		IA 49	0:33	8-49	3:16	Fumble
	IA 16	1:53	3-2 2-3	0:20	Interception	2nd	ISU 20	8:51	14-76	5:06	FIELD GOAL
3rd	IA 20 IA 32	0:57 15:00	2-3 3-5	0:57 2:17	HALF Punt		ISU 27 IA 12	2:37 1:33	3-5 2-0	0:44 0:36	Punt Interception
510	IA 49	11:11	3-1	1:44	Punt	3rd	ISU 20	12:43	4-23	1:32	Interception
	ISU 20	7:44	5-19	2:28	Fumble		ISU 5	9:27	3-3	1:43	Punt
4th	IA 25	8:27	3-5	1:25	Punt		ISU 1	5:16	21-99	11:49	TOUCHDOWN
	IA 22 IA 27	3:06 0:38	5-11 6-43	0:48 0:38	Downs Missed FG	4th	ISU 29 IA 33	7:02 2:18	6-12 4-6	3:56 1:40	Punt Downs
	IA 27	0.58	0-43	0.58	WIISSEU I O		IA 33	2.10	4-0	1.40	DOWIIS
NEVAD		_				NEVAD		_			_
QTR.	START		PLAYS-YDS	TOP	RESULT	QTR.	START	TIME	PLAYS-YDS	<b>TOP</b>	RESULT
1st	IA 25 IA 35	15:00 9:44	6-13 5-20	3:48 2:33	Punt Punt	1st	NEV 20 NEV 3	11:12 7:11	3-8 3-8	1:28 2:17	Punt Punt
	NEV 40	4:54	2-40	0:18	TOUCHDOWN		NEV 25	4:36	5-10	1:53	Interception
	NEV 41	2:43	4-41	2:20	TOUCHDOWN		<b>NEV 25</b>	0:23	3-3	1:20	Punt
2nd	IA 6	14:03	11-69	4:21	FIELD GOAL	2nd	NEV 25	9:42	6-17	2:45	Punt
	IA 35 IA 30	6:57 0:04	9-21 1-(-2)	4:35 0:04	Punt HALF	Ord	NEV 2 NEV 35	2:22 15:00	6-18 6-18	2:18 2:49	Punt
3rd	IA 30 IA 9	0:04 12:11	1-(-2) 3-9	0:04 2:09	Punt	3rd	NEV 35 NEV 38	10:02	0-18 11-23	2:49 4:44	Punt Missed FG
510	IA 39	5:18	5-46	2:38	FIELD GOAL		NEV 25	2:40	3- (-6)	2:01	Punt
	IA 37	0:39	3-(-1)	0:52	Punt	4th	NEV 21	14:47	6-16	2:31	Punt
4th	IA 24	12:16	6-11	2:50	Punt		NEV 13	9:26	3-2	8:33	Punt
	IA 45 IA 15	8:33 6:04	1-55 7-35	0:11 3:18	TOUCHDOWN Punt		NEV 25 NEV 14	8:22 2:46	5-21 5-23	2:18 2:46	Punt END
	IA 15	0.04	7-33	5.10	Func			2.40	5-25	2.40	LIND
RUTGE						RUTGER					
QTR.	START	TIME	PLAYS-YDS	TOP	RESULT	QTR.	START	TIME	PLAYS-YDS	TOP	RESULT
1ST	IA 42 IA 21	10:06 2:35	4-10 4-1	1:55 2:04	Punt Punt	1ST	RUT 25 RUT 4	15:00 8:11	12-66 5-14	4:46 2:45	FIELD GOAL
2nd	IA 16	14:07	8-42	4:49	PUNT		RUT 25	5:26	6-17	2:45	PUNT
	IA 6	5:00	12-87	4:39	FIELD GOAL		RUT 37	0:31	3-2	1:24	PUNT
3rd	IA 25	14:54	9-75	4:45	TOUCHDOWN	2nd	RUT 7	9:18	3-23	0:50	FUMBLE
4	RUT 45	5:42	3-(-1)	1:59	PUNT		RUT 25	8:28	5-23	3:28	PUNT
4тн	IA 7 IA 25	13:46 11:15	3-6 9-42	1:29 5:07	PUNT FIELD GOAL	3rd	RUT 25 RUT 23	0:17 10:04	1-(-5) 8-40	0:17 4:22	HALF INTERCEPTION
	IA 23 IA 42	3:49	3-42 3-1	1:02	PUNT	510	RUT 11	3:43	8-40 16-82	4:57	DOWNS
	RUT 44	1:19	2-6	1:19	END	4тн	RUT 37	12:17	5-63	1:02	TOUCHDOWN
							RUT 25	6:08	8-33	2:19	Downs
							RUT 6	2:47	3-(-2)	1:28	Punt



a footba

34 Bowl Games 11 Big Ten Championships 30 Consensus All-America Honors 17 CFB Hall of Fame Inductees

		IOWA	DRIVE CH	ARTS				OPPONE	NT DRIVE	CHART	s
											-
MICHIG QTR.	START	Тіме	PLAYS-YDS	TOP	RESULT	MICHIC QTR.	START	Тіме	PLAYS-YDS	ТОР	RESULT
1ST	IA 21 IA 9	9:47 3:07	3-6 7-49	1:28 2:39	Punt Punt	1ST	UM 25 UM 21	15:00 8:19	11-75 8-35	5:07 5:12	TOUCHDOWN PUNT
2nd	IA 25 IA 25	8:28 0:09	7-15	4:59	Punt HALF	2ND	UM 20 UM 22 UM 33 UM 21 UM 25 UM 25	0:28	13-54	7:00	FIELD GOAL FIELD GOAL
3rd	IA 25 IA 25 IA 25	15:00	3-(-1) 5-(-7) 7-44	1:37	PUNT PUNT	3RD	UM 33 UM 21	13:23	10-67 3-(-13)	3:20 5:32 2:15 2:19	TOUCHDOWN PUNT
4тн	UM 44 IA 17	7:51 2:33 12:37	7-44 13-78	2:37	TOUCHDOWN Downs	4тн	UM 25	4:48 14:56 5:41	3-8	2:19 1:40	PUNT PUNT
4111	IA 42 IA 25	4:01 1:19	4-(-14) 5-75	0.09 1:37 3:03 2:37 6:56 1:31 1:11	Downs TOUCHDOWN		IA 28 UM 25	2:30 0:06	13-61 10-67 3-(-13) 3-8 3-3 3-28 1-(-2)	1:11 0:06	TOUCHDOWN
		1.19	5-75	1.11	IOOCIDOWN	ILLINOI		0.00	1-(-2)	0.00	LND
ILLINOIS QTR.	START	TIME	PLAYS-YDS	TOP	RESULT	QTR. 1ST	START	TIME	PLAYS-YDS	TOP	RESULT
1st 2nd	IA 27 IA 2	8:58 13:33	10-59 3-6	1:28	FIELD GOAL PUNT		ILL 25 ILL 25	3:51	12-36	5:57 5:18	FIELD GOAL
	IA 2 IA 27 ILL 35	8:58 13:33 7:55 6:16	3-6 3-(-11) 3-(-6) 4(-4) 10-52	5:07 1:28 1:39 1:49	Punt Punt	2nd	ILL 44 ILL 14	15:00 3:51 12:05 4:27	17-66 12-36 9-37 2-(-9) 3-8	4:05 0:11	FIELD GOAL Fumble
	ILL 5 IA 21	4:16 1:38	4(-4) 10-52	1:45 1:28 1:26 1:32 1:31 1:31 4:03	FIELD GOAL MISSED FG		ILL 14 ILL 25 ILL 27 ILL 32 ILL 45 ILL 9 ILL 15	2:48 0:12 13:26 10:56	3-8 1-(-1) 3-0 3-(-9) 7-47	1:10 0:12	Punt HALF
3rd	IA 21 IA 21 IA 30	14:58 12:27	3-(-4) 4-(-19) 7-26 9-52	1:32 1:31	Punt Punt	3rd	ILL 32 ILL 45	13:26 10:56	3-0 3-(-9)	0:12 0:59 1:16 3:38 3:25 4:30	Punt Punt
	IA 25 IA 2	9:40 2:24	7-26 9-52	1:31 4:03	PUNT PUNT	4тн	ILL 9 II I 15	6:02 13:21 7:19 1:36	7-47′ 9-81	3:38 3:25	PUNT INTERCEPTION
4тн	IA 1 IA 22	9:56 2:46	3-5 4-25	2:37 1:10	PUNT		IA 45 ILL 33	7:19	9-81 9-26 3-4	4:30 0:24	FIELD GOAL PUNT
	IA 16	1:12	6-4	1:12	END		ILL 55	1.50	54	0.24	TONT
OHIO SI		Tures	Di ave Voe	TOD	Decuur	OHIO S	TATE	T	Di ave Vec	TOD	Decum
<b>QTR.</b> 1ST	START IA 32	<b>Тіме</b> 14:55	PLAYS-YDS 1-0 3-3 3-1 4-8 10-44 3-1 1-0 6-24 1-(-1) 2-1 7-20 7-19 4-9	<b>TOP</b> 0:09	RESULT INTERCEPTION	<b>QTR.</b> 1ST	START IA 29	<b>TIME</b> 14:46	PLAYS-YDS 4-1 1- (-13) 10-75 4-4 5-17 5-22 8-24 1- (-2) 1-0 3-5 4-15 4-55 3-90	0:44	RESULT FIELD GOAL
	IA 32 IA 25 IA 26	14:02 8:09	3-3 3-1	0:55 1:29	Punt Fumble		IA 29 OSU 24 OSU 25	13:07 13:00	1- (-13) 10-75	0:07 4:45	FUMBLE TOUCHDOWN
2nd	IA 26 IA 25 IA 2	4:24 15:00	4-8 10-44	2:00 4:53	DOWNS FIELD GOAL		IA 27 IA 34	6:40 2:24 10:07	4-4 5-17	2:10 2:24	FIELD GOAL FIELD GOAL
	IA 13	8:18 3:33	3-1 1-0	1:40 0:08	PUNT INTERCEPTION	2nd	OSU 25 IA 32	10:07 6:38	5-22 8-24	1:49 3:00	PUNT FIELD GOAL
3rd	IA 25 OSU 44	3:25 14:52	6-24 1- (-1)	2:46 0:03	Punt Fumble	3rd	030 23 IA 27 IA 34 OSU 25 IA 32 OSU 22 OSU 22 OSU 25 OSU 45	6:38 0:39 15:00	1- (-2) 1-0	2:10 2:24 1:49 3:00 0:39 0:08	HALF INTERCEPTION
	IA 6 IA 35	12:32 9:29	2-1 7-20	0:48	INTERCEPTION DOWNS		OSU 45 IA 15	14:49 11:44	3-5 4-15	2:17 2:08	PUNT TOUCHDOWN
4тн	IA 25	4:43	7-19	4:51	PUNT DOWNS	4тн	OSU 45 OSU 10	6.37	4-55	1:54	TOUCHDOWN
4111	IA 31 IA 25 IA 21	13:20 7:59 3:10	4-9 5-31 3-7	0:48 2:52 4:51 1:53 2:23 1:49	FUMBLE PUNT	4111	IA 40 OSU 44 OSU 35	14:52 11:27 5:26	8-40	3:28	TOUCHDOWN TOUCHDOWN PUNT
	IA ZI	5.10	5-7	1.49	PUNI		OSU 35	5:36 1:21	3-9 2-13	2:26 1:21	END
	WESTERN	_	-		_		WESTERN		-		_
<b>QTR.</b> 1ST	START IA 26	<b>Тіме</b> 15:00	PLAYS-YDS 9-63 13-59 15-85 6-50 3-2 10-39 10-64	4:59	RESULT FIELD GOAL	<b>QTR.</b> 1ST	START NW 25	<b>TIME</b> 10:01	<b>PLAYS-YDS</b> 6-2 12-24	2:50	<b>Result</b> Punt
2nd	IA 41 IA 9	7:11 9:28 1:29	13-59 15-85	6:40 6:43	TOUCHDOWN FIELD GOAL TOUCHDOWN	2nd	NW 25 NW 25 NW 25 NW 25 NW 25	0:31 2:45	12-24 3- (-8) 2-7 11-22 8-34 2-3	6:03 1:16	PUNT PUNT
3rd	NW 50 IA 20 IA 25 IA 29 NW 36	10:40	6-50 3-2	1:07 0:59		3rd	NW 25 NW 25	0:22 15:00	2-7 11-22	1:16 0:22 4:20	INTERCEPTION PUNT
4тн	IA 25 IA 29	6:17 15:00 6:43		4:57 4:49	FIELD GOAL FIELD GOAL		IA 34 NW 24	9:41 1:12	8-34 3-3	1.12	TOUCHDOWN Punt
	NW 36	6:43	3-36	4:49 1:30	TOUCHDOWN	4тн	IA 34 NW 24 NW 25 NW 25 NW 25	10:11 5:13	3-3 7-3 15-75	3:28 5:13	Punt TOUCHDOWN
Purdue	=					Purdu	F				
<b>QTR.</b> 1ST	START	<b>Тіме</b> 12:42	PLAYS-YDS 6-13	<b>TOP</b>	<b>Result</b> Punt	QTR. 1ST	START	TIME 15:00	<b>PLAYS-YDS</b> 6-34 4-24	<b>TOP</b>	RESULT PLINT
131	IA 20 IA 23	7:54	5-18	2:11 2:03	Punt	1.31	PUR 20	10:31	4-24	2:37	PUNT PUNT PUNT
2nd	IA 25 IA 9 IA 15 IA 25 IA 25 IA 37 IA 11 IA 38	3:40 13:31	9-91 3-51	4:17 0:38	TOUCHDOWN	2nd	PUR 20 PUR 4 PUR 23 PUR 35 PUR 30 PUR 20 PUR 14 PUR 20	5:51 14:16	5-47 2-2 4-39	2:11 0:45	PUNT INTERCEPTION INTERCEPTION
	IA 15 IA 25	11:32 1:40	10-77 3-9	0:38 5:21 0:52 0:17 0:58 2:08 3:27 2:12	FIELD GOAL		PUR 35 PUR 30	12:53 6:07	11-53	0:45 1:21 4:27 0:48 1:24 4:53	FIELD GOAL
3rd	IA 25 IA 37	15:00 13:12	3-9 2-75 3-5 3-5	0:17 0:58	TOUCHDOWN Punt	3rd	PUR 20 PUR 14	0:48 14:36	4-4 3-7	0:48 1:24	Downs Punt Punt
	IA 11 IA 38	13:12 7:21 3:27	5-12	2:08 3:27	Punt Punt		IA 45	12:14 5:13	10-36 5-7	4:53 1:46	Punt Downs
4тн	IA 32 PUR 28	12:25 8:56	3- (-2) 4-2	2:12 1:25	PUNT MISSED FG	4тн	PUR 17	15:00 10:13	7-20 4-8	2:35 1:17	PUNT DOWNS
	IA 33	4:44	4-11	2:13	PUNT		PUR 20 PUR 26 PUR 20	7:31 2:31	5- (-6) 5-10	2:47 2:31	PUNT END
							1 0/1 20	2.31	5 10	2.31	





34 Bowl Games 11 Big Ten Championships 30 Consensus All-America Honors 17 CFB Hall of Fame Inductees

# PASSING

Alex Padilla (Jr.)

Att: 28 at Northwestern (11/6/21) Comp: 18 at Northwestern (11/6/21) Yards: 206 vs. Minnesota (11/13/21) Long: 72 vs. Minnesota (11/13/21) TD: 2 vs. Minnesota (11/13/21)

#### Spencer Petras (Sr.)

Att: 50 vs. Northwestern (10/31/20) Comp: 26 vs. Northwestern (10/31/20) Yards: 265 at Purdue (10/24/20) Long: 67 at Maryland (10/1/21) TD: 3, 2X, last at Maryland (10/1/21)

#### Tory Taylor (Jr.)

Att: 1 vs. Kent State (9/18/21) Comp: 1 vs. Kent State (9/18/21) Yards: 3 vs. Kent State (9/18/21) Long: 3 vs. Kent State (9/18/21)

# Gavin Williams (So.)

Att: 1 vs. Michigan (12/4/21)

# **RUSHING**

#### Brody Brecht (So.)

Att: 1 vs. Northwestern (10/29/22) Yards: 4 vs. Northwestern (10/29/22) Long: 4 vs. Northwestern (10/29/22)

# Arland Bruce VI (So.)

Att: 5 vs. Illinois (11/20/21) Yards: 27 vs. Northwestern (10/29/22) Long: 23 vs. Northwestern (10/29/22) TD: 1, 4X, last vs. Northwestern (10/29/22)

#### Kaleb Johnson (Fr.)

Att: 22 at Purdue (11/5/22) Yards: 200 at Purdue (11/5/22) Long: 75 at Purdue (11/5/22) TD: 2 vs. Nevada (9/17/22)

Keagan Johnson (So.)

Att: 1, 3X, last at Nebraska (11/26/21) Yards: 12 at Wisconsin (10/30/21) Long: 12 at Wisconsin (10/30/21)

## Alex Padilla (Jr.)

Att: 6 vs. Illinois (11/20/21) Yards: 7 vs. Michigan State (11/7/20) Long: 6, 2X, last vs. Illinois (11/20/21) TD: 1 vs. Minnesota (11/13/21)

Turner Pallissard (Sr.) Att: 1 vs. MTSU (9/28/19)

## Jaziun Patterson (Fr.)

Att: 6 vs. Nevada (9/17/22) Yards: 20 vs. Nevada (9/17/22) Long: 6 vs. Nevada (9/17/22)

Spencer Petras (Sr.) Att: 10 at Illinois (10/8/22) Yards: 15 vs. Indiana (9/4/21) Long: 16 at Illinois (10/8/22) TD: 2 at Maryland (10/1/21)

#### Monte Pottebaum (Sr.)

Att: 3, 3X, last at Wisconsin (10/30/21) Yards: 29 at Nebraska (11/26/21) Long: 26 at Nebraska (11/26/21) TD: 1 at Maryland (10/1/21)

#### Nico Ragaini (Sr.)

Att: 1, 3X, last vs. Northwestern (10/29/22) Yards: 12 vs. Northwestern (10/29/22) Long: 12 vs. Northwestern (10/29/22) TD: 1 at Minnesota (11/13/20)

Tory Taylor (Jr.) Att: 1 at Ohio State (10/22/22) Yards: 4 at Ohio State (10/22/22)

#### Gavin Williams (So.)

Att: 16, 2X, last vs. Nevada (9/17/22) Yards: 98 vs. Kentucky (1/1/22) Long: 19 vs. Kentucky (1/1/22)

Leshon Williams (So.) Att: 24 vs. South Dakota State (9/3/22) Yards: 72 vs. South Dakota State (9/3/22) Long: 21, 2X, last at Illinois (10/8/22) TD: 1 vs. Iowa State (9/10/22)

# RECEIVING

Brody Brecht (So.) Catches: 3 vs. Northwestern (10/29/22) Yards: 38 vs. Michigan (10/1/22)

**Arland Bruce VI (So.)** Catches: 6 at Maryland (10/1/21) Yards: 68 vs. South Dakota State (9/3/22) Long: 28 vs. Illinois (11/20/21) TD: 1, 2X, last vs. Nevada (9/17/22)

## Kaleb Johnson (Fr.)

Catches: 2 at Purdue (11/5/22) Yards: 17 at Purdue (11/5/22) Long: 14 at Purdue (11/5/22)

Keagan Johnson (So.) Catches: 5 at Northwestern (11/6/21) Yards: 92 vs. Colorado State (9/25/21) Long: 49 vs. Colorado State (9/25/21) TD: 1, 2X, last vs. Minnesota (11/13/21)

Luke Lachey (So.) Catches: 4 vs. Michigan (10/1/22) Yards: 84 vs. Michigan (10/1/22) Long: 34 vs. Michigan (10/1/22) TD: 1, 2X, last vs. Northwestern (10/29/22)

Sam LaPorta (Sr.) Catches: 9 at Illinois (10/8/22) Yards: 122 vs. Kentucky (1/1/22) Long: 42 at Rutgers (9/24/22) TD: 1, 5X, last at Purdue (11/5/22)

## Monte Pottebaum (Sr.)

Catches: 2 vs. Kent State (9/18/21) Yards: 20 at Illinois (12/5/20) Long: 20 at Illinois (12/5/20)

Nico Ragaini (Sr.) Catches: 7, 2X, last at Illinois (10/8/22) Yards: 73 vs. Penn State (10/9/21) Long: 48 vs. Kent State (9/18/21) TD: 1, 4X, last at Purdue (11/5/22)

Jackson Ritter (Jr.) Catches: 1, 2X, last vs. Kent State (9/18/21) Yards: 9 at Iowa State (9/11/21) Long: 9 at Iowa State (9/11/21)

#### Diante Vines (So.)

Catches: 2, 2X, last at Purdue (11/5/22) Yards: 22 vs Northwestern (10/29/22) Long: 11 vs Northwestern (10/29/22)

#### Alec Wick (RS Fr.)

Catches: 1, 2X, last vs. Michigan (10/1/22) Yards: 17 vs. Michigan (10/1/22) Long: 17 vs. Michigan (10/1/22)

# Gavin Williams (So.)

Catches: 3, 2X, last vs. Nevada (9/17/22) Yards: 34 vs. Nevada (9/17/22) Long: 32 vs. Nevada (9/17/22)

# Leshon Williams (So.)

Catches: 3, vs. Northwestern (10/29/22) Yards: 23 vs. South Dakota State (9/3/22) Long: 15 vs. South Dakota State (9/3/22)

# DEFENSE

Seth Benson (Sr.) Tackles: 14 vs. Michigan (10/1/22) Solo: 10, 2X, last vs. Purdue (10/16/21) Asst: 9, vs. Iowa State (9/10/22) Sack: 1, 5X, last vs. Northwestern (10/29/22) INT: 1, 2X, last at Purdue (11/5/22) TFL: 1.5, 3X, last vs. Northwestern (10/29/22) QH: 2, 2X, last vs. South Dakota State (9/3/22) PB: 2 vs. Illinois (11/20/21) FR: 1 at Illinois (10/8/22)

Yahya Black (So.) Tackles: 4 vs. Colorado State (9/25/21) Solo: 2 vs. Colorado State (9/25/21) Asst: 2, 4X, last vs. Kentucky (1/1/22) TFL: 0.5 at Penn State (11/21/20) FF: 1 vs. Colorado State (9/25/21) PB: 1, 3X, last vs. South Dakota State (9/3/22)

**Reggie Bracy (Jr.)** Tackles: 2, 4X, last vs. Nevada (9/17/22) Solo: 2, 2X, last vs. Nevada (9/17/22) Asst: 2 vs. Indiana (9/4/21) PB: 1 at Minnesota (11/13/20)

Arland Bruce IV (So.) Tackles: 1 vs. Penn State (10/9/21) Asst: 1 vs. Penn State (10/9/21)

## Jack Campbell (Sr.)

Tackles: 18 vs. Colorado State (9/25/21) Solo: 7, 3X, last at Illinois (10/8/22) Asst: 14 at Nebraska (11/26/21) Sacks: 1 at Penn State (11/21/20) TFL: 2.0 vs. Nebraska (11/27/20) FF: 1, 2X, last vs. Kent State (9/18/21) FR: 1, 3X, last at Illinois (10/8/22) Fumble TD: 1 at Iowa State (9/11/21 INT: 1, 4X, last at Ohio State (10/22/22) INT TD: 1 vs. Illinois (11/20/21) QH: 2 vs. Purdue (10/16/21) PB: 3 vs. Wisconsin (12/12/20) Safety: 1 vs. South Dakota State (9/3/22)

#### Sebastian Castro (Jr.)

Tackles: 5 vs. Michigan (10/1/22) Solo: 3 vs. Michigan (10/1/22) Asst: 2, 2X last vs. Michigan (10/1/22) FF: 1, 2X, last at Rutgers (9/24/22) PB: 1, 3X, last at Purdue (11/5/22)





34 Bowl Games 11 Big Ten Championships 30 Consensus All-America Honors 17 CFB Hall of Fame Inductees

## Dallas Craddieth (Sr.)

Tackles: 1 vs. Purdue (10/16/21) Asst: 1 vs. Purdue (10/16/21)

#### Deontae Craig (So.)

Tackles: 5, at Purdue (11/5/22) Solo: 3, at Purdue (11/5/22) Asst.: 3 vs. Michigan (12/4/21) Sacks: 1, 4X, last at Purdue (11/5/22) TFL: 2, vs. Northwestern (10/29/22) QH: 2 at Rutgers (9/24/22) PB: 1 at Illinois (10/8/22) FF: 1, 2X, last vs. Northwestern (10/29/22)

#### Cooper DeJean (So.)

Tackles: 11 vs. Iowa State (9/10/22) Solo: 6, 2X, last at Illinois (10/8/22) Asst: 5 vs. Iowa State (9/10/22) INT: 1, 2X, at Rutgers (9/24/22) INT TD: 1 at Rutgers (9/24/22) PB: 2, 2X, last vs. Nevada (9/17/22)

#### Luke Elkin (So.)

Tackles: 1, 2X, last vs. Nevada (9/17/22) Asst: 1, vs. Nevada (9/17/22) Solo: 1, vs. South Dakota State (9/3/22)

Joe Evans (Sr.) Tackles: 5, 2X, last vs. Northwestern (10/29/22) Solo: 3, 2X, last vs. Northwestern (10/29/22) Asst: 3, 7X, last at Illinois (10/8/22) Sacks: 2, 2X, last vs. South Dakota St. (9/3/22) TFL: 2.5 vs. South Dakota State (9/3/22) QH: 3 vs. Michigan State (11/7/20) PB: 1, 2X, last at Iowa State (9/11/21) FF: 1, 2X, last at Ohio State (10/22/22) FR: 1 at Ohio State (10/22/22) FR TD: 1 at Ohio State (10/22/22) Safety: 1 vs. South Dakota State (9/3/22)

#### Kyler Fisher (Jr.)

Tackles: 1, 10X, last vs. N'western (10/29/22) Solo: 1, 6X, last vs. South Dakota State (9/3/22) Asst: 1, 4X, last vs. Northwestern (10/29/22) Punt Block TD: 1 at Nebraska (11/26/21)

#### Aaron Graves (Fr.)

Tackles: 4 vs. Nevada (9/17/22) Solo: 3, at Purdue (11/5/22) Asst: 3 vs. Nevada (9/17/22) TFL: 2 at Purdue (11/5/22) Sacks: 1.5 at Rutgers (9/24/22)

#### TJ Hall (Fr.)

Tackles: 1, 3X, last at Purdue (11/5/22) Solo: 1, 2X, last at Purdue (11/5/22) Asst: 1 vs. Nevada (9/17/22)

#### Jermari Harris (Jr.)

Tackles: 7 at Wisconsin (10/30/21) Solo: 6 at Wisconsin (10/30/21) Asst: 3 vs. Kentucky (1/1/22) INT: 1, 4X, last vs. Kentucky (1/1/22) TFL: 1.0 vs. Michigan (12/4/21) PB: 2 vs. Kentucky (1/1/22)

#### Jamison Heinz (So.)

Tackles: 2 vs. Nevada (9/17/22) Solo: 2 vs. Nevada (9/17/22)

#### Deavin Hilson (RS Fr.)

Tackles: 1, 2X, last at Purdue (11/5/22) Solo: 1, 2X, last at Purdue (11/5/22)

#### Jay Higgins (Jr.)

Tackles: 11 vs. Northwestern (10/29/22) Solo: 6 vs. Northwestern (10/29/22) Asst: 5, vs. Northwestern (10/29/22) TFL: 0.5, 2X, last vs. Michigan (10/1/22) Sack: 0.5 at Rutgers (9/24/22) FR: 1 at Maryland (10/1/21)

#### Ethan Hurkett (So.)

Tackles: 3, 3X, last at Purdue (11/5/22) Solo: 3 at Purdue (11/5/22) Asst: 2 vs. Indiana (9/4/21) Sack: 1 vs. Northwestern (10/29/22) TFL: 1 vs. Northwestern (10/29/22) QH: 1, 2X, last at Rutgers (9/24/22)

#### Jestin Jacobs (Jr.)

Tackles: 8, 2X, last vs. Colorado State (9/25/21) Solo: 4, 3X, last vs. Illinois (11/20/21) Asst: 5 vs. Kent State (9/18/21) TFL: 0.5 vs. Indiana (9/4/21) INT: 1 vs. Penn State (10/9/21) FF: 1 at Iowa State (9/11/21) QH: 1 vs. Illinois (11/20/21) PB: 1, 3X, last vs. South Dakota State (9/3/22)

#### Keagan Johnson (So.)

Tackles: 1 vs. Penn State (10/9/21) Solo: 1 vs. Penn State (10/9/21)

#### Logan Klemp (Sr.)

Solo: 1, 2X, last at Rutgers (9/24/22) Solo: 1, 2X, last at Rutgers (9/24/22) Asst: 2 vs. Iowa State (9/10/22) FR: 1 vs. Iowa State (9/10/22)

#### Luke Lachey (So.)

Tackles: 1 vs. Iowa State (9/10/22) Solo: 1 vs. Iowa State (9/10/22)

#### Sam LaPorta (Sr.)

Tackles: 1, 5X, last at Ohio State (10/22/22) Solo: 1, 5X, last at Ohio State (10/22/22)

Logan Lee (Jr.) Tackles: 8, 2X, last at Illinois (10/8/22) Solo: 3, 2X, last at Wisconsin (10/30/21) Asst: 6, 2X, last at Illinois (10/8/22) TFL: 1.5 2X, last vs. So. Dakota State (9/3/22) All 13 Lin Start Start Start (9/3/22) QH: 1, 2X, last vs. lowa State (9/10/22) FR: 1 at Nebraska (11/26/21) PB: 1, 3X, last at Purdue (11/5/22) FG Block: 1 vs. Minnesota (11/13/21)

## Max Llewellyn (RS Fr.)

Tackles: 2 vs. Nevada (9/17/22) Solo: 1 vs. Nevada (9/17/22) Asst: 1, 2X, last vs. Northwestern (10/29/22) TFL: 0.5 vs. Northwestern (10/29/22) QBH: 1 vs. Nevada (9/17/22)

#### Kaevon Merriweather (Sr.)

Tackles: 6, 2X, last vs. Michigan (12/4/21) Solo: 5, 2X, last at Illinois (10/8/22) Asst: 4 vs. Minnesota (11/13/21) TFL: 1, 2X, last at Ohio State (10/22/22) HINT: 1, 4X, last at Purdue (11/5/22) PB: 1, 6X, last at Rutgers (9/24/22) FF: 1 vs. lowa State (9/10/22) FR: 1 at Rutgers (9/24/22) FR TD: 1 at Rutgers (9/24/22)

#### Riley Moss (Sr.)

Tackles: 9, 2X, last vs. Iowa State (9/10/22) Solo: 7, 3X, last vs. Iowa State (9/10/22) Asst: 3, 2X, last at Illinois (10/8/22) TFL: 1, 4X, last at Illinois (10/8/22) INT: 2, 2X, last vs. Indiana (9/4/21) PB: 3, at Purdue (11/5/22) INT TD: 2 vs. Indiana (9/4/21) FR: 1 vs. Kent State (9/18/21) FF: 1, 2X, last at Illinois (10/8/22) QH: 1, 2X, last vs. Northwestern (10/29/22)

#### Xavier Nwampka (Fr.)

Tackles: 1, 4X, last vs. Northwestern (10/29/22) Solo: 1, 4X, last vs. Northwestern (10/29/22)

#### Turner Pallissard (Sr.) Tackles: 1 at Northwestern (11/6/21)

Solo: 1 at Northwestern (11/6/21)

#### Jeremiah Pittman (RS Fr.)

Tackles: 2 vs. Nevada (9/17/22) Solo: 2 vs. Nevada (9/17/22) TFL: 1 vs. Nevada (9/17/22)

#### Monte Pottebaum (Sr.)

Tackles: 1, 3X, last vs. Northwestern (10/29/22) Solo: 1 at Illinois (12/5/20) Asst: 1, 2X last vs. Northwestern (10/29/22)

## Nico Ragaini (Sr.)

Tackles: 1 at Ohio State (10/22/22) Solo: 1 at Ohio State (10/22/22)

#### Chris Reames (So.)

Tackles: 2, vs. Northwestern (10/29/22) Solo: 1 vs. Northwestern (10/29/22) Asst: 1, 2X, last vs. Northwestern (10/29/22) TFL: 0.5 vs. Northwestern (10/29/22) QH: 1 vs. Colorado State (9/25/21)

#### Terry Roberts (Sr.)

Tackles: 6 vs. Iowa State (9/10/22) Solo: 5 vs. Iowa State (9/10/22) Asst: 2, 4X, last vs. Nevada (9/17/22) INT: 1, 2X, last vs. Iowa State (9/10/22) FR: 1, 2X, last vs. Nebraska (11/27/20) PB: 2 vs. South Dakota State (9/3/22)

## Quinn Schulte (Jr.)

Tackles: 9, 2X, last at Illinois (10/8/22) Solo: 7 vs. Iowa State (9/10/22) Asst: 6 at Illinois (10/8/22) INT: 1, 2X, last at Illinois (10/8/22) PB: 4 vs. South Dakota State (9/3/22)





34 Bowl Games 11 Big Ten Championships 30 Consensus All-America Honors 17 CFB Hall of Fame Inductees

Noah Shannon (Sr.)

Tackles: 8 at Illinois (10/8/22) Solo: 5 at Northwestern (11/6/21) Asst: 5 at Illinois (10/8/22) Sack: 1, 3X, last vs. Northwestern (10/29/22) TFL: 2 vs. South Dakota State (9/3/22) FF: 1 vs. Rutgers (9/7/19) PB: 1 at Penn State (11/21/20) QH: 1, 3X, last at Northwestern (11/6/21)

#### Karson Sharar (RS Fr.)

Tackles: 1 vs. South Dakota State (9/3/22) Ast: 1 vs. South Dakota State (9/3/22)

## Louie Stec (Jr.)

Tackles: 2, vs. Nevada (9/17/22) Solo: 1, 3X, last vs. Nevada (9/17/22) Asst: 1, 4X, last vs. Northwestern (10/29/22) TFL: 1 at Iowa State (9/11/21)

#### Lukas Van Ness (So.)

Tackles: 8 vs. Nevada (9/17/22) Solo: 5 at Nebraska (11/26/21) Asst: 6 vs. Kent State (9/18/21) Sack: 2.0 vs. Kent State (9/18/21) TFL: 2.5, 2X, last vs. Nevada (9/17/22) PB: 1 at Iowa State (9/11/21) QH: 2, at Illinois (10/8/22) Punt Block: 2 vs. Iowa State (9/10/22)

#### John Waggoner (Sr.)

Tackles: 6, vs. Nevada (9/17/22) Asst: 6 vs. Nevada (9/17/22) Solo: 2, 8X, last vs. Northwestern (10/29/22) Asst: 2, 5X, last vs. Iowa State (9/10/22) TFL: 2 at Illinois (10/8/22) Sack: 1, 4X, last vs. Iowa State (9/10/22) QH: 3 vs. Michigan (12/4/21) PB: 2 at Iowa State (9/11/21)

#### Gavin Williams (So.)

Tackles: 1 at Maryland (10/1/21) Solo: 1 at Maryland (10/1/21)

# Leshon Williams (So.)

Tackles: 1 vs. South Dakota State (9/3/22) Solo: 1 vs. vs. South Dakota State (9/3/22)

# **PUNT RETURNS**

Arland Bruce IV (So.) Returns: 5 vs. South Dakota State (9/3/22) Yards: 41 vs. Nevada (9/17/22) Long: 25 vs. Nevada (9/17/22)

#### Cooper DeJean (So.)

Returns: 1 at Purdue (11/5/22) Yards: 17 at Purdue (11/5/22) Long: 17 at Purdue (11/5/22)

#### Nico Ragaini (Sr.)

Returns: 4 at Michigan (10/5/19) Yards: 54 at Michigan (10/5/19) Long: 17 at Michigan (10/5/19)

# **KICKOFF RETURNS**

#### Cooper DeJean (So.)

Returns: 1 at Wisconsin (10/30/21) Yards: 20 at Wisconsin (10/30/21) Long: 20 at Wisconsin (10/30/21)

#### Kaleb Johnson (Fr.)

Returns: 5 at Ohio State (10/22/22) Yards: 118 at Ohio State (10/22/22) Long: 42 at Rutgers (9/24/22)

Sam LaPorta (Sr.) Returns: 1, 2X, last vs. Nebraska (11/27/20)

#### Riley Moss (Sr.)

Returns: 2, 2X, last vs. Iowa State (9/10/22) Yards: 52 vs. Iowa State (9/10/22) Long: 31 vs. Iowa State (9/10/22)

#### Monte Pottebaum (Sr.)

Returns: 1 at Nebraska (11/29/19) Yards: 10 at Nebraska (11/29/19) Long: 10 at Nebraska (11/29/19)

#### Gavin Williams (So.)

Returns: 1, 2X, last at Ohio State (10/22/22) Yards: 18 at Wisconsin (10/30/21) Long: 18 at Wisconsin (10/30/21)

# SPECIALISTS

#### Tory Taylor (Jr.)

Punts: 10 vs. South Dakota State (9/3/22) Yards: 479 vs. South Dakota State (9/3/22) Avg. 51.8 at Purdue (11/5/22) Long: 70 at Purdue (11/5/22)

#### Aaron Blom (So.)

PAT: 1 vs. Iowa State (9/10/22) PAT Attempts: 1 vs. Iowa State (9/10/22) FG: 1 vs. South Dakota State (9/3/22) FGA: 2 vs. South Dakota State (9/3/22) Long: 46 vs. South Dakota State (9/3/22)

## Drew Stevens (Fr.)

PAT: 3, 4X, last at Purdue (11/5/22) PAT Attempts: 3, 4X, last at Purdue (11/5/22) FG: 4 vs. Northwestern (10/29/22) FGA: 4 vs. Northwestern (10/29/22) Long: 54 vs. Northwestern (10/29/22)



Superlatives Under Coach Ferentz

34 Bowl Games 11 Big Ten Championships 30 Consensus All-America Honors 17 CFB Hall of Fame Inductees

WA FOOT

	ST POINTS	44 47 40
1. 2.	63 at Illinois 62 vs. North Texas	
Ζ.	62 vs. Northwestern	
4.	59 vs. Western Michigan	
	59 vs. Northwestern	
6.	57 vs. Akron	
7.	56 at Nebraska	
	56 vs. Ball State	
	56 vs. Buffalo	9-6-03
<b>FF</b> \A	EST POINTS ALLOWED	
1.	0 vs. Nevada	9-17-22
1.	0 at Northwestern	
	0 vs. Rutgers	
	0 at Illinois	
	0 vs. Maryland	
	0 at Illinois	
	0 vs. Ball State	
	0 vs. Minnesota	
	0 at Minnesota 0 vs. Florida International	
	0 vs. Syracuse	
	0 vs. Ball State	
	0 vs. Kent State	
	0 vs. Northern Illinois	9-18-99
MO: 1.	ST FIRST DOWNS 30 vs. Middle Tennessee	0,20 10
1.	30 vs. Kent State	
3.	29 at Iowa State	
0.	29 vs. Indiana	
	29 vs. Indiana	
6.	28 vs. North Texas	
	28 at Purdue	
	28 vs. Louisiana-Monroe	
	28 vs. Ball State 28 at Indiana	
	28 vs. Minnesota	
	28 vs. Buffalo	
	EST FIRST DOWNS ALLOWED	
1.	5 vs. Rutgers	
1.	5 vs. Rutgers 5 vs. Syracuse	9-8-07
	5 vs. Rutgers 5 vs. Syracuse 6 vs. South Dakota State	9-8-07 <b>9-3-22</b>
1.	5 vs. Rutgers 5 vs. Syracuse 6 vs. South Dakota State 6 vs. Eastern Illinois	9-8-07 <b>9-3-22</b> 9-4-10
1.	5 vs. Rutgers 5 vs. Syracuse 6 vs. South Dakota State	9-8-07 9-3-22 9-4-10 11-22-08
1. <b>3.</b> 6.	5 vs. Rutgers 5 vs. Syracuse 6 vs. South Dakota State 6 vs. Eastern Illinois 6 at Minnesota 6 vs. Penn State 7 vs. Maryland	9-8-07 9-3-22 9-4-10 11-22-08 10-23-04 10-20-18
1. <b>3.</b>	5 vs. Rutgers	9-8-07 9-3-22 9-4-10 11-22-08 10-23-04 10-20-18 9-26-10
1. <b>3.</b> 6. 7.	5 vs. Rutgers 5 vs. Syracuse	9-8-07 9-3-22 9-4-10 11-22-08 10-23-04 10-20-18 9-26-10 9-19-09
1. <b>3.</b> 6.	5 vs. Rutgers 5 vs. Syracuse 6 vs. South Dakota State 6 vs. Eastern Illinois 6 at Minnesota 6 vs. Penn State 7 vs. Maryland 8 vs. Ball State 8 vs. Arizona 9 at Purdue	9-8-07 9-4-10 11-22-08 10-23-04 10-20-18 9-26-10 9-19-09 9-27-14
1. <b>3.</b> 6. 7.	5 vs. Rutgers	9-8-07 9-4-10 11-22-08 10-23-04 10-20-18 9-26-10 9-19-09 9-27-14 9-21-13
1. <b>3.</b> 6. 7.	5 vs. Rutgers 5 vs. Syracuse 6 vs. South Dakota State 6 vs. Eastern Illinois 6 at Minnesota 6 vs. Penn State 7 vs. Maryland 8 vs. Ball State 8 vs. Arizona 9 at Purdue	9-8-07 9-3-22 9-4-10 11-22-08 10-23-04 0-20-18 9-26-10 9-19-09 9-27-14 9-21-13 1-5-10
1. <b>3.</b> 6. 7. 9.	5 vs. Rutgers 5 vs. Syracuse	9-8-07 9-3-22 9-4-10 11-22-08 10-23-04 0-20-18 9-26-10 9-19-09 9-27-14 9-21-13 1-5-10
<ol> <li>1.</li> <li>3.</li> <li>6.</li> <li>7.</li> <li>9.</li> </ol>	5 vs. Rutgers	9-8-07 9-3-22 9-4-10 .11-22-08 10-23-04 10-20-18 9-26-10 9-27-14 9-21-13 1-5-10 10-25-03
1. <b>3.</b> 6. 7. 9.	5 vs. Rutgers 5 vs. Syracuse	9-8-07 9-3-22 9-4-10 11-22-08 10-23-04 0-26-10 9-26-10 9-26-10 9-27-14 9-27-14 9-27-14 15-10 10-25-03
<ol> <li>1.</li> <li>3.</li> <li>6.</li> <li>7.</li> <li>9.</li> <li>MO<sup>2</sup></li> <li>1.</li> </ol>	5 vs. Rutgers 5 vs. Syracuse	
<ol> <li>1.</li> <li>3.</li> <li>6.</li> <li>7.</li> <li>9.</li> </ol>	5 vs. Rutgers	9-8-07 
<ol> <li>1.</li> <li>3.</li> <li>6.</li> <li>7.</li> <li>9.</li> <li>MO<sup>2</sup></li> <li>1.</li> <li>3.</li> </ol>	5 vs. Rutgers 5 vs. Syracuse	9-8-07 9-3-22 9-4-10 11-22-08 10-23-04 9-26-10 9-26-10 9-27-14 9-27-14 9-27-13 9-21-13 9-21-13 9-21-43 9-14-13 9-4-04 9-4-04 9-46-17 11-10-01
1. 3. 6. 7. 9. 9. <b>MO</b> 1. 3. 5.	5 vs. Rutgers	9-8-07 9-3-22 9-3-22 10-23-04 10-20-18 9-26-10 9-26-10 9-27-14 9-27-14 9-27-14 9-27-13 9-14-13 9-14-13 9-14-04 9-16-17 11-10-01 9-21-13
1. 3. 6. 7. 9. <b>MO</b> 1. 3. 5. 7.	5 vs. Rutgers	$\begin{array}{c}9-8-07\\9-3-22\\9-4-10\\1-22-08\\10-22-08\\9-12-03\\9-12-03\\9-12-03\\9-12-03\\9-12-13\\9-22-14\\9-22-13\\10-25-03\\9-14-13\\9-14-13\\9-16-17\\9-16-17\\9-16-17\\9-16-17\\9-7-13\\$
1. 3. 6. 7. 9. <b>MO</b> 1. 3. 5. 7. 8.	5 vs. Rutgers 5 vs. Syracuse	$\begin{array}{c}9-8-07\\9-3-22\\9-4-10\\9-4-10\\9-26-10\\9-26-10\\9-26-10\\9-20-14\\9-21-13\\9-21-13\\9-21-13\\9-4-04\\9-16-17\\9-16-17\\9-21-13\\9-7-13\\$
1. 3. 6. 7. 9. <b>MO</b> 1. 3. 5. 7.	5 vs. Rutgers 5 vs. Syracuse	$\begin{array}{c}9-8-07\\9-3-22\\9-4-10\\10-23-04\\10-20-18\\9-26-10\\9-26-10\\9-26-10\\9-27-14\\9-27-14\\9-27-14\\9-27-13\\9-4-04\\9-14-13\\9-4-04\\9-4-04\\9-16-17\\9-21-13\\9-7-13\\9-7-13\\9-7-13\\11-16-02\\9-7-13\\11-15-14\\10-15-16\end{array}$
1. 3. 6. 7. 9. 9. <b>MO</b> 1. 3. 5. 7. 8. 9.	5 vs. Rutgers	$\begin{array}{c}9-8-07\\9-3-22\\9-4-10\\11-22-08\\10-20-18\\9-26-10\\9-19-09\\9-27-14\\9-227-14\\9-227-13\\10-25-03\\9-14-13\\9-4-04\\9-14-13\\9-4-04\\9-16-17\\11-10-01\\9-21-13\\9-7-13\\11-16-02\\11-15-16\\11-17-01\\ \end{array}$
1. 3. 6. 7. 9. <b>MO</b> 1. 3. 5. 7. 8.	5 vs. Rutgers	$\begin{array}{c}9-8-07\\9-3-22\\9-4-10\\9-26-10\\9-26-10\\9-26-10\\9-26-10\\9-20-18\\9-27-14\\9-27-13\\9-27-13\\9-27-13\\9-27-13\\9-14-13\\9-16-17\\9-16-17\\9-16-17\\9-11-10-01\\9-21-13\\9-7-13\\ $
1. 3. 6. 7. 9. 9. <b>MO</b> 1. 3. 5. 7. 8. 9.	5 vs. Rutgers	$\begin{array}{c}9-8-07\\9-3-22\\9-4-10\\10-23-04\\10-20-18\\9-26-10\\9-26-10\\9-26-10\\9-27-14\\9-27-14\\9-27-14\\9-27-14\\9-27-14\\9-27-13\\9-27-14\\9-27-13\\9-14-13\\9-4-04\\9-16-17\\9-21-13\\9-7-13\\11-15-14\\11-17-01\\11-7-01\\1$
1. <b>3.</b> <b>6.</b> <b>7.</b> <b>9.</b> <b>MO</b> <b>1.</b> <b>3.</b> <b>5.</b> <b>7.</b> <b>8.</b> <b>9.</b> <b>11.</b>	5 vs. Rutgers	$\begin{array}{c}9-8-07\\9-3-22\\9-4-10\\10-23-04\\10-20-18\\9-26-10\\9-26-10\\9-26-10\\9-27-14\\9-27-14\\9-27-14\\9-27-14\\9-27-14\\9-27-13\\9-27-14\\9-27-13\\9-14-13\\9-4-04\\9-16-17\\9-21-13\\9-7-13\\11-15-14\\11-17-01\\11-7-01\\1$
1. <b>3.</b> 6. 7. 9. <b>MO</b> <sup>2</sup> 1. 3. 5. 7. 8. 9. 11. <b>FEW</b>	5 vs. Rutgers	$\begin{array}{c}9.8-07\\9.3-22\\9.4-10\\10-23-04\\10-23-04\\10-20-18\\9-26-10\\9.27-14\\9.27-14\\9.27-14\\9.27-13\\9.27-14\\9.$
1. <b>3.</b> <b>6.</b> <b>7.</b> <b>9.</b> <b>MO</b> <b>1.</b> <b>3.</b> <b>5.</b> <b>7.</b> <b>8.</b> <b>9.</b> <b>11.</b>	5 vs. Rutgers	$\begin{array}{c}9-8-07\\9-3-22\\9-4-10\\10-23-04\\10-20-18\\9-26-10\\9-26-10\\9-26-10\\9-27-14\\9-27-14\\9-27-14\\9-27-13\\15-10\\9-27-13\\9-14-13\\9-4-04\\9-16-17\\9-16-17\\9-21-13\\9-7-13\\11-10-01\\9-21-13\\9-7-13\\11-5-14\\10-15-16\\11-7-01\\11-21-21\\10-20-18\\11-9-13\\10-1-21\end{array}$
1. <b>3.</b> 6. 7. 9. <b>MO</b> <sup>2</sup> 1. 3. 5. 7. 8. 9. 11. <b>FEW</b>	5 vs. Rutgers	
1. <b>3.</b> 6. 7. 9. <b>MO</b> <sup>2</sup> 1. 3. 5. 7. 8. 9. 11. <b>FEW</b>	5 vs. Rutgers	$\begin{array}{c} -9.8-07\\ -9.3-22\\ -9.4-10\\10-23-04\\10-23-04\\10-20-18\\9-26-10\\9-26-10\\9-26-10\\9-27-14\\9-21-13\\1-5-10\\10-25-03\\9-14-13\\9-14-13\\9-16-17\\11-10-01\\9-21-13\\9-7-13\\9-7-13\\11-16-02\\11-15-14\\10-15-16\\11-7-01\\11-21-21\\10-20-18\\11-9-13\\10-1-21\\9-7-02\\9-7-02\\9-7-02\\9-7-02\\9-10-121\\9-7-02\\9-10-121\\9-7-02\\9-10-121\\9-7-02\\9-10-121\\9-7-02\\9-10-121\\9-7-02\\9-10-121\\9-7-02\\9-10-121\\9-7-02\\9-10-121\\9-7-02\\9-10-121\\9-10-121\\9-10-121\\9-10-121\\9-10-121\\9-7-02\\9-10-121\\9-10-12$
1. <b>3.</b> 6. 7. 9. <b>MO</b> 1. 3. 5. 7. 8. 9. 11. <b>FEW</b> 1.	5 vs. Rutgers	
1. <b>3.</b> 6. 7. 9. <b>MO</b> 1. 3. 5. 7. 8. 9. 11. <b>FEW</b> 1.	5 vs. Rutgers	$\begin{array}{c} -9.8-07\\ -9.3-22\\ -9.4-10\\10-23-04\\10-23-04\\10-20-18\\9-26-10\\9-26-10\\9-26-10\\9-26-10\\9-21-13\\1-5-10\\10-25-03\\9-14-13\\9-14-13\\9-16-17\\11-10-01\\9-21-13\\9-7-13\\9-7-13\\9-7-13\\10-20-18\\11-5-14\\10-15-16\\11-7-01\\11-21-21\\10-20-18\\11-9-13\\10-1-21\\9-16-17\\9-7-02\\12-27-19\\9-14-19\\9-14-19\end{array}$
1. <b>3.</b> 9. <b>MO</b> <sup>2</sup> 1. 3. 5. 7. 8. 9. 11. <b>FEW</b> 1. 4. 6.	5 vs. Rutgers	$\begin{array}{c} -9.8-07\\ -9.3-22\\ -9.4-10\\10-23-04\\10-22-08\\10-22-04\\10-20-18\\9-26-10\\9-26-10\\9-26-10\\9-26-10\\9-21-13\\9-21-13\\9-21-13\\9-14-13\\9-14-13\\9-14-13\\9-14-13\\9-14-13\\9-14-13\\9-16-17\\11-10-01\\9-21-13\\11-16-02\\11-15-14\\10-15-16\\11-17-01\\11-21-21\\10-20-18\\11-9-13\\9-16-17\\9-16-17\\9-7-02\\12-27-19\\9-14-19\\9-14-19\\9-14-19\\9-14-19\\9-14-05\\ \end{array}$
1. <b>3.</b> 9. <b>MO</b> <sup>2</sup> 1. 3. 5. 7. 8. 9. 11. <b>FEW</b> 1. 4.	5 vs. Rutgers	
1. <b>3.</b> 9. <b>MO</b> <sup>2</sup> 1. 3. 5. 7. 8. 9. 11. <b>FEW</b> 1. 4. 6.	5 vs. Rutgers	$\begin{array}{c}9-8-07\\9-3-22\\9-4-10\\10-20-18\\9-26-10\\9-26-10\\9-26-10\\9-26-10\\9-27-14\\9-27-14\\9-27-14\\9-27-13\\9-16-17\\9-4-04\\9-4-04\\9-16-17\\9-21-13\\9-7-13\\11-10-01\\9-21-13\\9-7-13\\11-15-16\\11-15-16\\11-15-16\\11-15-16\\11-15-16\\11-9-13\\9-7-02\\10-19-19\\9-21-13\\9-10-19-19\\9-21-13\\9-4.05\\9-4.05\\9-$
1. <b>3.</b> 9. <b>MO</b> <sup>2</sup> 1. 3. 5. 7. 8. 9. 11. <b>FEW</b> 1. 4. 6.	5 vs. Rutgers	$\begin{array}{c} -9.8-07\\ -9.3-22\\ -9.4-10\\10-23-04\\10-23-04\\10-20-18\\9-26-10\\9-26-10\\9-26-10\\9-26-10\\9-27-14\\9-21-13\\1-5-10\\10-25-03\\9-14-13\\9-14-13\\9-16-17\\11-10-01\\9-21-13\\9-7-13\\9-7-13\\9-7-13\\10-15-16\\11-15-14\\10-15-16\\11-15-14\\10-20-18\\11-9-13\\9-16-17\\9-16-17\\9-16-17\\9-16-17\\9-16-17\\9-16-17\\9-16-17\\9-16-17\\9-16-17\\9-16-17\\9-16-17\\9-10-21\\9-14-19\\9-405\\9-21-13\\$
1. <b>3.</b> 9. <b>MO</b> <sup>2</sup> 1. 3. 5. 7. 8. 9. 11. <b>FEW</b> 1. 4. 6.	5 vs. Rutgers	

MO	ST RUSHING YARDS	
1.	376 vs. Akron	8-31-02
2.	365 at Purdue	
	365 vs. Minnesota	11-16-02
4.	351 vs. Middle Tennessee	9-28-19
5.	318 at Purdue	11-9-13
6.	313 at Nebraska	11-24-17
7.	304 at Illinois	11-15-14
8.	301 vs. Illinois	
9.	300 vs. Utah State	9-21-02
10.	298 vs. Missouri State	9-7-13

#### FEWEST RUSHING YARDS ALLOWED

1.	-13 vs. Kent State	9-4-04
2.	6 vs. Northern Iowa	9-15-18
3.	7 at Minnesota	
4.	10 vs. Montana	9-2-06
5.	14 vs. Miami (Ohio)	9-7-02
6.	18 vs. Northwestern	10-29-22
7.	19 vs. Iowa State	9-8-18
	19 vs. Wisconsin	
9.	22 vs. USC	12-27-19

#### MOST PASSES ATTEMPTED

1	61 vs. Indiana	10-23-99
2.	56 at Maryland	10-18-14
3.	55 vs. Ball State	9-6-14
	55 vs. Florida	1-1-06
5.	50 at Penn State	10-27-18
6.	51 vs. Northwestern	10-31-20
	51 vs. Minnesota	11-20-99
8.	48 vs. Pittsburgh	9-17-11
9.	47 vs. Michigan State	
10.	46 vs. Michigan State	10-5-13
	46 vs. Purdue	11-6-04

## MOST PASSES COMPLETED

1.	36 vs. Indiana	9-30-99
2.	35 vs. Ball State	9-6-14
3.	32 at Maryland	
	32 vs. Florida	1-1-06
5.	31 vs. Northern Iowa	8-30-14
	31 vs. Pittsburgh	9-17-11
7.	30 vs. Indiana	9-30-00
8.	29 vs. Ohio State	
9.	28 vs. Minnesota	11-20-99

#### FEWEST PASSES ATT., OPPONENT 1

1.	9 by Georgia Tech	1-5-10
2.	10 by Northwestern	10-27-12
3.	13 by Nebraska	9-23-00
	13 by Iowa State	9-11-99
5.	14 by Wisconsin	11-22-14
	14 by Minnesota	11-8-14
	14 by Northwestern	10-26-13
	14 by Nebraska	11-23-12
9.	15 by Nebraska	9-4-99
10.	16 by Maryland	10-20-18
	16 by Northern Illinois	9-1-12
	16 by Wisconsin	11-13-99
	•	

#### FEWEST PASSES COMP., OPPONENT

1.	2 by Georgia Tech	1-5-10
2.	6 by Maryland	
	6 by Northern Illinois	9-1-12
	6 by Iowa State	
5.	7 by LSU	
	7 by Indiana	
	7 by Northwestern	
	7 by Syracuse	
	7 by Buffalo	
10.	8 by Nebraska	
20.	8 by Ball State	9-26-10
12.	9 by Minnesota	
	9 by Northwestern	
	9 by Maine	
	9 by Penn State	11-13-04
	9 by Minnesota	
	5 by winnesota	10-23-04

MO	ST PASSING YARDS	
1.	426 vs. Indiana	
2.	399 vs. Pittsburgh	
3.	380 vs. Indiana	
4.	377 vs. Minnesota	
5.	364 at Minnesota	
6.	357 vs. Purdue	

#### FEWEST PASSING YARDS ALLOWED

-----

1.	12 vs. Georgia Tech	1-5-10
2.	47 vs. Rutgers	9-7-19
	47 vs. Maryland	10-20-18
4.	54 vs. Northern Illinois	
5.	56 vs. Ball State	9-26-10
6.	58 vs. Buffalo	
7.	63 vs. Nebraska	11-23-12
8.	72 at Purdue	9-27-14
9.	73 vs. Minnesota	11-20-04
10.	74 vs. Maryland	10-31-15
11.	75 vs. Northwestern	
12.	79 vs. Syracuse	
13.	82 vs. Nevada	
	82 at Illinois	

#### MOST TOTAL OFFENSE

1.	644 vs. Middle Tennessee	9-28-19
2.	613 vs. Minnesota	11-19-05
3.	602 vs. Northwestern	11-10-01
4.	593 vs. Akron	8-31-02
5.	587 at Illinois	11-14-14
6.	562 vs. Ball State	9-26-10
7.	552 vs. Indiana	10-23-99
8.	546 at Minnesota	11-18-06
9.	545 vs. Northern Iowa	9-15-18

#### FEWEST TOTAL YARDS ALLOWED

1.	103 vs. Syracuse	9-8-07
2.	110 vs. Kent State	
3.	112 vs. Ball State	
4.	115 vs. Maryland	
5.	120 vs. South Dakota State	9-3-22
6.	125 vs. Rutgers	9-7-19
7.	134 at Minnesota	
8.	144 vs. Montana	

#### PUNTING AVERAGE (MIN. OF 4)

FOR		
1.	53.0 at Northwestern	
2.	51.8 at Purdue	
3.	51.5 vs. Western Michigan	9-9-00
4.	51.1 at Iowa State	9-11-21
5.	51.0 vs. Arizona	9-19-09
6.	50.7 vs. lowa State	9-10-22
7.	50.2 vs. Penn State	11-4-00
8.	50.0 vs. Kentucky	1-1-22
	50.0 vs. Wisconsin	11-13-99
10.	49.5 vs. Indiana	9-4-21
11.	49.2 vs. LSU	1-1-05
12.	49.0 at Wisconsin	
	49.0 vs. Northwestern	
	49.0 vs. Miami (Ohio)	9-7-02

#### MOST TIME OF POSSESION

1.	41:53 vs. Kent State	
2.	40:55 vs. Maryland	
3.	40:45 vs. North Texas	
4.	39:00 at Maryland	
5.	38:42 vs. Northern Illinois	
6.	38:27 vs. Michigan	
7.	38:18 vs. Missouri State	
8.	38:07 at Indiana	
9.	38:03 at Iowa State	
10.	37:56 vs. Arizona	
11.	37:38 vs. Rutgers	
12.	37:37 at Minnesota	
13.	37:36 vs. Nebraska	

Bold denotes 2022



SOUTH DAKOTA STA	TE (0-1) at IOWA (1-0)	
		_

SATURDAY, SEPT. 3, 2022 DUKE SLATER FIELD AT KINNICK STADIUM								
	1	2	3	4	FINAL	<b>ATTENDANCE:</b> 69,250		
South Dakota State	0	3	0	0	3	TEMPERATURE: 77 Degrees		
Iowa	3	0	2	2	7	TIME OF GAME: 3:32		

# **IOWA NOTES**

• The Hawkeyes' seven points are the fewest for a Big Ten team in a win since Iowa's 6-4 win at Penn State in 2004.

## INDIVIDUAL NOTES

• LB Jack Campbell had a team high 12 tackles (4 solo, 8 assists). It is his sixth career game with 10 or more tackles, which are tied for the most on the team. Campbell now has 189 career tackles.

• Iowa finished with four sacks in the game. DE Joe Evans tied a career high with two sacks and DT Logan Lee had a career-best 1.5 sacks.

• DB Cooper DeJean finished with a career high four tackles in his first career start; DB Quinn Schulte had a career-high four pass breakups in his first career start.

- RB Leshun Williams had career-highs in carries (24) and yards (72).
- WR Arland Bruce VI had five catches for a career-high 68 yards.
- Bruce had a team-high 96 all-purpose yards.

• P Tory Taylor had punts downed at the 1, 2, 6, 8, 8 and 12 yard lines. Taylor had a career-high 10 punts for 479 yards, averaging 47.9 yards per punt. Seven of his 10 punts were downed inside the 20-yard line and three went 50 or more yards.

• K Aaron Blom connected on 1-of-2 field goal attempts (good from 46, miss from 40) for his first career points.

## MISCELLANEOUS

• Iowa's defense scored four points on two safeties – Jack Campbell had a 1-yard tackle for loss on Isaiah Davis in the third quarter and Joe Evans' sack accounted for the game's final points on a safety in the fourth quarter.

• The Hawkeyes have three safeties in their last two regular season games -- (Lukas Van Ness sack on an intentional grounding at Nebraska, 11/26/21).

• Iowa's defense allowed 120 total yards, which are the fewest in a season-opening game since 2004 (110 vs. Kent State). The 120 yards are the fewest surrendered by the Hawkeye defense since 2018 against Maryland (115 yards).

• Iowa is the first Big Ten team to win a game without scoring a touchdown since Nebraska in 2018 (beat Michigan State, 9-6). The Hawkeyes' last such win? The 6-4 win at Penn State in 2004.

• Iowa had seven first-time starters in the game: Offense: Logan Jones (OL), Beau Stephens (OL), Alec Wick (WR), Leshun Williams (RB); Defense: Cooper DeJean (DB), Joe Evans (DL), Quinn Schulte (DB).

• Five true freshmen saw the first action of their careers. They include: T.J. Hall (DB), Kaleb Johnson (RB), Xavier Nwankpa (DB), Addison Ostrenga (TE) and Drew Stevens (K).

• Iowa is 99-33-2 in season-opening games, including an 20-4 mark under coach Kirk Ferentz.

• Iowa won the toss and elected to receive. The Hawkeyes have played 289 games under head coach Kirk Ferentz. Iowa has opened the game on offense 215 times (137-78). The Hawkeyes have opened the game on defense 74 times (42-32).

# SCORING SUMMARY

## First Quarter

1:11 - Iowa - Aaron Blom, 46-yd. FG (4 plays, 5 yds., 1:13)

## Second Quarter

0:15 - SDSU - Dustman, 44-yd. FG (7 plays, 11 yds., 2:51)

Third Quarter 4:03 - Iowa - Jack Campbell safety

Fourth Quarter 3:58 - Iowa - Joe Evans safety

#### **TEAM STATS SD STATE** TEAM STATS IOWA First Downs 10 6 31-33 **Rushes-Yards** 36-57 **Passing Yards** 87 109 10-26-0 Com-Att-Int 11-25-1 57-120 **Total Offense** 61-166 11-41.5 Punts-Avg. 10-47.9 0-0 Fumbles-Lost 1-1 12-66 Penalties-Yards 2-15 29:16 Possession Time 30:09

# **INDIVIDUAL LEADERS**

## RUSHING:

SD STATE: Davis 18-50; Johnson 2-3 IOWA: L. Williams 24-72; Bruce 1-11

## PASSING:

SD STATE: Gronowski 10-26-87, 0 TD, 0 INT IOWA: Petras 11-25-109, 0 TD, 1 INT

# RECEIVING:

SD STATE: Davis 5-32; J. Janke 2-24; Wolf 1-18 IOWA: Bruce IV 5-68; L. Williams 2-23; LaPorta 2-9

# TACKLES:

SD STATE: Bock 13; Stalbird, 6, Huerter/Sanders, 5 IOWA: Campbell, 12; Lee 6; Jacobs 5



# IOWA STATE (2-0) at IOWA (1-1) | IOWA CORN CY-HAWK SERIES

			SATURD	AY, SEPT.	10, 2022	DUK
	1	2	3	4	FINAL	
Iowa State	0	3	0	7	10	
lowa	7	0	0	0	7	

ATTENDANCE: 69,250 TEMPERATURE: 70 Degrees TIME OF GAME: 3:12

# IOWA NOTES

• The Hawkeyes attempted a game-tying field goal as time expired, but the kick hooked left, giving Iowa State its first win in the series since 2015. Iowa had won six straight in the series; Iowa State's last three wins over the Hawkeyes have all come by a field goal.

#### INDIVIDUAL NOTES

• DE Lukas Van Ness blocked two Iowa State punts, tying a school record. It is the sixth time a Hawkeye has had multiple blocks in a single game and Van Ness is the fifth Hawkeye to accomplish the feat.

Ken Iwebema had two blocks against Syracuse in 2007 and against Illinois in 2005.

• Van Ness tied the school record for blocked punts in a game with two inside lowa State territory. The only other Hawkeye to block two punts in the same game was Sean Considine at Iowa State in 2003.

• His first block of the game set up the Hawkeyes' first touchdown. It was lowa's first punt block of the season and first since the 2021 regular season finale at Nebraska (Henry Marchese).

Van Ness blocked his second punt in the third quarter, giving lowa possession at the lowa State 20. The possession ended with an lowa turnover at the goal line.
RB Leshon Williams had a 9-yard touchdown run in the first quarter for his first career touchdown. Williams led the Hawkeye rushing attack with 34 yards on 14 attempts.

DB Cooper DeJean had his first career interception in the second quarter. The interception occurred in the end zone and was downed for a touchback. DeJean had a career high 11 tackles (six solo), one interception and two pass break-ups.
DB Terry Roberts had his first interception of the season (second of his career)

on Iowa State's opening drive of the second half.

• LB Seth Benson finished with 10 tackles – second most on the team. It was his seventh career game with 10 or more tackles.

• DB Quinn Schulte (9), DT Logan Lee (8) and DB Terry Roberts (6) each tallied career highs in tackles. DB Riley Moss tied a career high with nine tackles. LB Jack Campbell also had nine tackles, moving his career total to 198.

• TE Sam LaPorta's 2-yard catch in the second quarter was the 100th of his career. He had a career-high eight receptions for 55 yards.

• WR Alec Wick had his first career reception for 14 yards on the game's final drive.

## MISCELLANEOUS

• lowa scored on its first offensive possession, going 16 yards on two plays following the first blocked punt. It was the first game since last season against Minnesota (10 plays, 39 yards, FG) that the Hawkeyes scored on their first possession of the game.

Iowa's defense forced three turnovers – two interceptions, one forced fumble.
The defense notched its first turnover of the season in the second quarter with a forced fumble at its own goal line. DB Kaevon Merriweather had his first career forced fumble, jarring the ball loose from ISU RB Jirehl Brock. LB Logan Klemp

recovered in the end zone for the touchback. • Iowa had interceptions on consecutive possessions in the second and third quarter. Cooper DeJean had an interception in the end zone with 57 seconds left in the first half. Terry Roberts intercepted Dekkers at midfield on the first possession of the second half.

• lowa State had three possessions in the red zone (0, 4, 12) in the first half, but came away with just a field goal. The Hawkeye defense did not allow a touch-down in the first seven quarters of the season.

• Freshman Aaron Graves became the sixth Hawkeye freshman to see action this season. He joins a list that includes: T.J. Hall (DB), Kaleb Johnson (RB), Xavier Nwankpa (DB), Addison Ostrenga (TE) and Drew Stevens (K).

• Iowa won the toss and elected to defer. The Hawkeyes have played 290 games under head coach Kirk Ferentz. Iowa has opened the game on offense 215 times (137-78). The Hawkeyes have opened the game on defense 75 times (42-33).

# SCORING SUMMARY

#### First Quarter

12:21 - Iowa - Leshon Williams, 9-yd. rush (2 plays, 16 yds., 12:21)

#### Second Quarter

3:45 - ISU - Gilbert, 20-yd. FG (14 plays, 76 yds., 5:06)

**KE SLATER FIELD AT KINNICK STADIUM** 

#### Fourth Quarter

8:27 - ISU - Hutchinson - 8-yd. pass from Dekkers (21 plays, 99 yds., 11:49)

#### **TEAM STATS** ISU TEAM STATS IOWA First Downs 21 11 41-129 **Rushes-Yards** 25-58 184 Passing Yards 92 25-38-2 Com-Att-Int 12-27-1 79-313 **Total Offense** 52-150 6-33.0 Punts-Avg. 6-50.7 1-1 Fumbles-Lost 2-2 5-45 Penalties-Yards 4-25 38:15 Possession Time 21:45

# **INDIVIDUAL LEADERS**

#### RUSHING:

ISU: Brock 27-100, Dekkers 9-14 IOWA: L. Williams 14-34, Johnson 4-13

## PASSING:

ISU: Dekkers 25-38-184, 1 TD, 2 INT IOWA: Petras 12-26-92, 0 TD, 1 INT

# RECEIVING:

ISU: Hutchinson 11-98, Brock 5-18 IOWA: LaPorta 8-55, Lachey 2-14

## TACKLES:

ISU: Vance 6, Purchase 5 IOWA: DeJean 11, Benson 10, Schulte/Moss/Campbell 9



# **NEVADA (2-2) AT IOWA (2-1)**

	SATURDAY, SEPT. 17, 2022 DUKE SLATER FIELD AT KINNICK STADIUM								
	1	2	3	4	FINAL	ATTENDANCE: 69,7			
Nevada	0	0	0	0	0	TEMPERATURE: 72 Degrees, R			
lowa	14	3	3	7	27	TIME OF GAME: 6			

# **IOWA NOTES**

The game started at 6:40 p.m. (CT) on Saturday and ended at 1:39 a.m. Sunday. There were three weather delays lasting 236 minutes in the contest that spanned 6:59 minutes from start to finish.

#### INDIVIDUAL NOTES

• RB Kaleb Johnson tallied his first career 100-yard game, finishing with 103 yards and two touchdowns on seven attempts for a 14.7 yard average. He scored his first career touchdown from 40 yards out on his first carry of the game and he had a 55-yarder in the fourth quarter.

• Johnson is the first Hawkeye freshman to rush for 100 yards in a game since Tyler Goodson (13-116-1 TD) at Nebraska in 2019.

• QB Spencer Petras completed 14-of-26 attempts for a season-high 175 yards and one touchdown. Petras moved into 12th place on the Iowa career passing yards list with 3,850 yards.

• WR Arland Bruce IV caught a 21-yard touchdown pass in the first quarter for his second career receiving touchdown (fifth TD overall). Bruce IV had a team-high three catches for 50 yards.

• WR Nico Ragaini and WR Keagan Johnson made their season debuts after missing the first two games because of injury. Ragaini had two catches for 56 yards, including a 46-yarder in the third quarter. Johnson had one catch for seven yards and was targeted five times.

• RB Jaziun Patterson became the seventh true freshman to see action this season. He rushed six times for 20 yards.

• DB Cooper DeJean intercepted a pass in the first quarter for his second interception in as many games and second of his career. DeJean also had two tackles and two pass breakups.

LB Jack Campbell had a game high 10 tackles. It is his second game this season and seventh career contest with 10 or more tackles. Campbell surpassed the 200-career tackle mark in the game; he now has 208 tackles, which puts him in 68th in program history. He moved past the likes of Leroy Smith, Ben Niemann and Ed Miles.
DL Lukas Van Ness had a career-high eight tackles and DL John Waggoner had a career-high six tackles. Van Ness also had 2.5 TFL and 1.5 sacks, giving him nine career sacks.

• DL Aaron Graves had his first career sack in the third quarter. Graves finished with a career-high four tackles and 1.5 TFL in the game.

• K Drew Stevens went 2-for-2 on field goal attempts in the first two attempts of his career. He made a 43-yard field goal on his first attempt in the second quarter and connected on a 32-yarder in the third quarter.

#### MISCELLANEOUS

• Saturday's game included three weather delays -- 80-minutes (8:36 p.m. to 9:56 p.m.), 110 minutes (10:05 p.m. to 11:55 p.m.) and 46 minutes (11:57 p.m. to 12:43 a.m.) – for a total of 3:56.

• It is the second weather delay in Kinnick Stadium tory. Iowa's game against Tennessee Tech was delayed 84 minutes on Sept. 3, 2011.

• lowa's last game that included a weather delate came on Sept. 14, 2019, at Iowa State. There was a 2:55 delay at Jack Trice Stadium in Ames, Iowa.

• lowa had a season-high 337 yards of total offense, rushing for a season-high 162 yards on 35 attempts, averaging 4.6 yards per carry. Seven different receivers caught a pass in the game and the passing attack had a season-high 175 yards and one touchdown.

• lowa's defense posted its first shutout since 2019 – a 20-0 win at Northwestern (10/26/19). It was the Hawkeyes' first shutout in Kinnick Stadium since defeating Rutgers, 30-0, on Sept. 7, 2019.

• The Hawkeye defense limited Nevada to 151 yards of total offense. The Wolfpack entered the game averaging 336.3 yards.

• lowa has limited two of its first three opponents to 151 yards or less. (South Dakota State, 120 yards; Nevada, 151 yards). It is the first time since 1986 that the Hawkeye defense has held two of the first three opponents to 160 yards or fewer (125 at Iowa State; 159 vs. NIU; 150 at UTEP).

• Iowa improves to 14-7 all-time in night games at Kinnick Stadium.

# **SCORING SUMMARY**

,250 Rain 6:59

#### First Quarter

4:36 - Iowa - Kaleb Johnson, 40-yd. run (2 plays, 40 yds., 0:18) 0:23 - Iowa - Arland Bruce IV, 21-yd. pass from Petras (4 plays, 41 yds., 2:20)

#### Second Quarter

9:42 - Iowa - Drew Stevens, 43-yd. FG (11 plays, 69 yds., 4:21)

#### Third Quarter

2:40 - Iowa - Drew Stevens, 33-yd. FG (5 plays, 46 yds., 2:38)

#### Fourth Quarter

8:22 - Iowa - Kaleb Johnson, 55-yd. run (1 play, 55 yds., 0:11)

NEVADA	TEAM STATS	IOWA
10	First Downs	15
36-69	Rushes-Yards	35-162
82	Passing Yards	175
14-28-1	Com-Att-Int	14-26-0
64-151	Total Offense	61-337
10-44.6	Punts-Avg.	7-46.7
0-0	Fumbles-Lost	0-0
3-35	Penalties-Yards	5-25
30:03	Possession Time	29:57

# **INDIVIDUAL LEADERS**

## RUSHING:

NEV: Lee 9-33, Taua 17-31 IOWA: K. Johnson 7-103, G. Williams 16-57

#### PASSING:

NEV: Illingworth 14-28-82, 0 TD, 1 INT IOWA: Petras 14-26-175, 1 TD

## **RECEIVING:**

NEV: Campbell 3-21, Bell 3-19 IOWA: Bruce IV 3-50, G. Williams 3-39

## TACKLES:

NEV: Dedman 7, Mateialona 7 IOWA: Campbell 10, Van Ness 8, Benson 7



# IOWA (3-1, 1-0) at RUTGERS (3-1, 0-1)

			SATURDAY, SEPT. 24, 2022 SHI STADIUM					
	1	2	3	4	FINAL			
lowa	7	10	7	3	27			
Rutgers	3	0	0	7	10			

ATTENDANCE: 53,117 TEMPERATURE: 68 Degrees TIME OF GAME: 3:10

# IOWA NOTES

• The Hawkeyes have won eight of their last 11 Big Ten openers. Iowa is now 3-0 all-time against Rutgers.

#### INDIVIDUAL NOTES

• DB Cooper DeJean intercepted a pass for a third straight game and returned it 45 yards for his first career touchdown. The 45-yard touchdown return is the 30th longest in school history and it is the 50th pick six in school history.

• lowa has had at least one interception return for a touchdown in each of the last 15 seasons and 20 of the last 22.

• The last Hawkeye to have an interception in three straight games was Jermari Harris in 2021 (at Nebraska, vs. Michigan, vs. Kentucky).

• DB Kaevon Merriweather returned a fumble 30 yards for a touchdown in the second quarter. It is the eighth fumble return for a touchdown in school history and the fifth longest in the record books. CASH Sebastian Castro forced the fumble – the second forced fumble of his career.

• Merriweather also had a third quarter interception – the second of his career – and he returned it 33 yards into Rutgers territory.

• LB Jack Campbell had eight tackles. Campbell now has 216 tackles, which puts him in 61st in program history.

• CASH Sebastian Castro made his first career start. Castro finished with four tackles, one forced fumble and one pass break up in the game.

• RB Leshon Williams had a 2-yard touchdown run in the third quarter to cap a nine play, 75-yard scoring drive – the team's longest of the season. Williams had 40 yards rushing on the scoring drive.

• TE Sam LaPorta had a career long 42-yard reception on lowa's final drive of the first half. He finished with a team-high four catches for 77 yards.

• K Drew Stevens converted a 25-yard field goal in the second quarter and a career-long 51 yarder in the fourth quarter. The 51-yarder is tied for the 11th longest in school history. Stevens is now 4-for-4 on field goal attempts this season.

#### MISCELLANEOUS NOTES

• Iowa's defense has allowed 23 points in the first four games of the season, the fewest points allowed in the last 66 years. The Hawkeyes gave up 20 points in the first four games in 1956.

Iowa's defense scored two touchdowns against Rutgers via a Cooper DeJean pick six in the first quarter and a Kaevon Merriweather scoop and score in the second quarter. It is the first time since the 2021 season opener against Indiana that Iowa's defense has scored two touchdowns in the same game (Riley Moss, two INTs for TDs).
With the two defensive touchdowns, the Hawkeye defense has now scored 16 points this season via two touchdowns and two safeties.
Iowa didn't commit a turnover for a second straight game. The Hawkeyes were +3 in the turnover battle, converting the Rutgers mis-

cues into 14 points. For the season, the Hawkeyes are +2 in turnover margin and they have a 21-10 advantage in points off turnovers.
The Hawkeyes have two games with multiple interceptions and have all five picks have come in the last three games.

• Iowa led 7-3 at the end of the first quarters. Rutgers field goal was the first points allowed in the first quarter this season by the Iowa defense. The Hawkeyes are outscoring their opponents, 31-3, in the opening quarter and 12-0 in the third quarter.

# **SCORING SUMMARY**

#### **First Quarter**

10:14 - RU - J. McAtamney, 28-yd. FG (12 plays, 66 yds., 4:46) 5:26 - Iowa - Cooper DeJean - 45-yd. INT return

#### Second Quarter

8:28 - Iowa - Kaevon Merriweather - 30-yd. fumble return 0:21 - Iowa - Drew Stevens - 25-yd. FG (12 plays, 87 yds., 4:39)

#### Third Quarter

10:09 - Iowa - Leshon Williams - 2-yd run (9 plays, 75 yds., 4:45)

#### Fourth Quarter

11:15 - RU - A. Cruickshank - 18-yd. pass from Simon (5 plays, 63 yds., 1:02) 6:08 - Iowa - Drew Stevens - 51-yd. FG (9 plays, 42-yds., 5:07)

#### **TEAM STATS IOWA** TEAM STATS RU First Downs 20 15 **Rushes-Yards** 38-129 25-86 Passing Yards 148 300 11-17-0 Com-Att-Int 29-50-2 Total Offense 55-277 74-361 6-42.3 Punts-Avg. 7-42.0 0-0 Fumbles-Lost 1-1 Penalties-Yards 6-50 5-37 29:22 Possession Time 30:38

# **INDIVIDUAL LEADERS**

#### RUSHING:

IOWA: L. Williams 11-64, K. Johnson 15-58 RU: Brown 6-34, Monangai 6-25

## PASSING:

IOWA: Petras 11-17-148, 0 TD, 0 INT RU: Simon 28-49-300, 1 TD, 2 INT

## RECEIVING:

IOWA: LaPorta 4-77, Lachey 2-37 RU: Cruickshank - 7-55, Jones 5-71

## TACKLES:

IOWA: Benson 9, Campbell 8, DeJean/Schulte 7 RU: Izien 16, Jennings 10, Powell 7



# #4 MICHIGAN (5-0, 2-0) at IOWA (3-2, 1-1)

				SATURDAY, OCT. 1, 2		
	1	2	3	4	FINAL	
#4 Michigan	7	6	7	7	27	
lowa	0	0	0	14	14	

ATTENDANCE: 69,250 TEMPERATURE: 65 Degrees TIME OF GAME: 3:09

# **IOWA NOTES**

• The loss is just the second Hawkeye defeat against an AP topfive team at home in Iowa's last seven games.

# INDIVIDUAL NOTES

• QB Spencer Petras completed 21-of-31 passes for a season-high 246 yards and one touchdown. The 246 yards are the most for Petras since the 2021 season in a road game at Maryland (259 yards).

• Petras completed passes to a season-high nine different receivers. TE Luke Lachey had a career-high four catches for 84 yards and his first career touchdown in the fourth quarter – a 5-yard reception.

• RB Kaleb Johnson had 32 rushing yards on 12 attempts and one touchdown – a 2-yard score on the first play of the fourth quarter. It was Johnson's third career touchdown.

• LB Seth Benson finished with a career high 14 tackles, his second game with 10+ stops this season. It is his eighth career game with 10 or more tackles.

• LB Jack Campbell had 11 tackles, his third game with 10+ tackles this season and the eighth of his career. He has had eight or more tackles in all five games this season.

• Campbell moved up nine spots into 52nd place on Iowa's career tackles list with 227 career stops.

# MISCELLANEOUS

• Michigan's touchdown in the third quarter was the first points Iowa's defense has allowed in the third quarter this season.

• The Hawkeyes did not commit a turnover for a third straight game – a first since the 2019 season (vs. Rutgers, at Iowa State, vs. MTSU).

# SCORING SUMMARY

#### First Quarter

9:53 - UM - Ronnie Bell - 16-yard rush (11 plays, 75 yards, 5:07)

## Second Quarter

2022 -- KINNICK STADIUM

8:28 - UM - Jake Moody - 44-yd. FG (13 plays, 54 yards, 7:00) 0:09 - UM - Jake Moody - 35-yd. FG (13 plays, 61 yards, 3:20)

#### Third Quarter

7:51 - UM - Donovan Edwards - 12-yard rec. from McCarthy (10 plays, 67 yds., 5:32)

## Fourth Quarter

14:56 - IOWA - Kaleb Johnson - 2-yd. run (7 plays, 44 yds., 2:37) 1:19 - UM - Blake Corum - 20-yd. run (3 plays, 28 yards, 1:11) 0:08 - IOWA - Luke Lachey - 5-yd. rec. from Petras (5 plays, 75 yds., 1:11)

	TEAM STATS	
им	TEAM STATS	IOWA
24	First Downs	16
42-172	Rushes-Yards	24-35
155	Passing Yards	246
18-24-0	Com-Att-Int	21-31-0
66-327	Total Offense	55-281
4-43.0	Punts-Avg.	5-48.2
1-0	Fumbles-Lost	0-0
5-50	Penalties-Yards	5-59
33:44	Possession Time	26:16
1		

# **INDIVIDUAL LEADERS**

#### RUSHING:

UM: Corum 29-133, Edwards 5-29 IOWA: L. Williams 8-34, K. Johnson 12-32

## PASSING:

UM: McCarthy 18-24-155 1 TD, 0 INT IOWA: Petras 21-31-246, 1 TD 0 INT

## RECEIVING:

UM: Schoonmaker 4-45, Wilson 4-28, Edwards 4-21 IOWA: LaPorta 5-24, Lachey 4-84, Ragaini 4-55

## TACKLES:

UM: Colson 7, Barrett 5, Graham/Moore 4 IOWA: Benson 14, Campbell 11, DeJean/Higgins 7



# IOWA (3-3, 1-2) at ILLINOIS (5-1, 2-1)

				SATURDAY, OCT. 8, 2022 MEMORIA			
	1	2	3	4	FINAL		
lowa	3	3	0	0	6		
Illinois	3	3	0	3	9		

ATTENDANCE: 44,910 TEMPERATURE: 56 degrees TIME OF GAME: 3:41

# **IOWA NOTES**

Illinois' win snapped Iowa's eight-game winning streak in the series. It was the Illini's first win over Iowa since 2008.
The 15 combined points scored are the lowest in the series since 1948 – a 14-0 Illinois win.

# INDIVIDUAL NOTES

• TE Sam LaPorta made a career-high nine catches for 100 yards. It is his second career 100-yard receiving game (7-122-1 TD vs. Kentucky in Citrus Bowl).

• WR Nico Ragaini made his 100th career catch with a 15-yard completion in the second quarter. Ragaini made seven catches for 46 yards in the game, giving him 104 career receptions for 1,125 yards.

• RB Leshon Williams tied a career-long with a 21-yard rush in the third quarter. He was lowa's leading rusher with 32 yards on seven attempts.

LB Jack Campbell had 12 tackles, his fourth game with 10+ tackles this season and the ninth of his career. He has had eight or more tackles in all six games this season. Campbell is now tied for 38th place on the all-time tackles list with 239.
DB Quinn Schulte tied a career high with nine tackles and had his second career interception.

• DL Noah Shannon finished with a career-high eight tackles, including 1.5 tackles for loss, and DL Logan Lee tied a career-high with eight tackles.

• K Drew Stevens went 2-for-3 on field goal attempts, converting from 32 and 27 yards (and missing from 45 – his first career miss). Stevens is 6-for-7 on field goal attempts this season.

• OL Tyler Elsbury made his first career start.

# MISCELLANEOUS

The Hawkeyes drove 59 yards over 10 plays on their first drive, leading to Drew Stevens' 33-yard field goal. It is the team's longest game-opening drive of the season, and it is the second time lowa scored points on its first drive (lowa State).
Iowa forced three turnovers in the game – on consecutive possessions in the second quarter and a fourth-quarter interception. They were the team's eighth, ninth and 10th forced turnovers this season.

- Illinois muffed a punt and Jack Campbell recovered the fumble (his third career fumble recovery.)

- DB Riley Moss forced a fumble on WR Isaiah Williams (his second career forced fumble) and LB Seth Benson recovered (his first career fumble recovery) at the Illinois 5.

- DB Quinn Schulte notched his second career interception (at Maryland, '21) on second-and-goal from the 4.

• Iowa turned the three turnovers into three points.

• Iowa's fourth quarter interception was the team's first turnover since Week 2 against Iowa State.

# **SCORING SUMMARY**

#### **First Quarter**

9:03 - ILL - Fabrizio Pinton - 27-yd. FG (17 plays, 66 yards, 5:57) 3:51 - IOWA - Drew Stevens - 32-yd. FG (10 plays, 59 yards, 5:07)

STADIUM

## Second Quarter

8:00 - ILL - Fabrizio Pinton - 37-yd. FG (9 plays, 37 yards, 4:05) 2:48 - IOWA - Drew Stevens - 27-yd. FG (4 plays, -4 yards, 1:28)

## Fourth Quarter

2:49 - ILL - Fabrizio Pinton - 36-yd. FG (9 plays, 26 yards, 4:30)

	TEAM STATS	
IOWA	TEAM STATS	ILL
13	First Downs	18
30-52	Rushes-Yards	45-200
170	Passing Yards	116
18-36-1	Com-Att-Int	19-30-1
66-222	Total Offense	75-316
8-40.9	Punts-Avg.	6-41.5
1-0	Fumbles-Lost	3-2
8-67	Penalties-Yards	7-60
28:55	Possession Time	31:05

# **INDIVIDUAL LEADERS**

## RUSHING:

IOWA: L. Williams 7-32, K. Johnson 9-26 ILL: Brown 31-146, Devito 4-21

## PASSING:

IOWA: Petras 18-36-170, 0 TD, 1 INT ILL: Sitkowski 13-19-74, 0 TD, 1 INT, Devito 6-11-42, 0 TD, 0 INT

# RECEIVING:

IOWA: LaPorta 9-101, Ragaini 7-44 ILL: Hightower 5-68, Brown 4-17

## TACKLES:

IOWA: Campbell 12, Schulte 9, Shannon/Lee 8 ILL: Newton 7, Martin/Brown/Coleman/Barnes 5

**MA FOOTBALL** 

# IOWA (3-4, 1-3) at #2 OHIO STATE (7-0, 4-0)

					SATUF	RDAY, OCT. 22, 2022 OHIO STADIUM
		1	2	3	4	FINAL
lo	owa	7	3	0	0	10
#	2 Ohio State	16	10	14	14	54

ATTENDANCE: 104,848 TEMPERATURE: 63 degrees TIME OF GAME: 3:20

# **IOWA NOTES**

## **INDIVIDUAL NOTES**

• DL Joe Evans' sack forced a fumble of C.J. Stroud on the first play of Ohio State's second series. Evans recovered the fumble and returned it 13 yards for his first career touchdown, giving Iowa a 7-3 lead. It was Evans' third sack of the season and second career forced fumble (vs. Minnesota, 2021).

• LB Jack Campbell had an interception on the first play of the third quarter. It was his first interception of the season and fourth career pick. Campbell has forced a turnover in consecutive games.

- Campbell finished with a team high nine tackles. He has eight or more tackles in all seven games and has 71 tackles this season.

• QB Alex Padilla made his season debut, finishing 5-for-10 for 32 yards and one interception. He played the second half.

• TE Sam LaPorta made six catches for 55 yards to lead the team and become the Iowa leader in career receptions amongst Hawkeye tight ends, passing Marv Cook (126). LaPorta has 131 receptions for 1,462 yards. The yardage total ranks 25th all-time -- third-most amongst Iowa tight ends.

• WR Diante Vines made his season debut after missing the first six games because of injury. Vines made his first career catch in the second quarter.

• K Drew Stevens connected on a 49-yard field goal in the second quarter. It was the second-longest field goal of his career; he is now 2-of-3 beyond 40 yards this season.

# MISCELLANEOUS

Iowa's defense allowed four first-half field goals after Ohio State started drives in Hawkeye territory (29, 23, 34, 32-yard lines). Ohio State's second touchdown came via a pick six.
The Hawkeyes limited Ohio State to 360 yards and just 66 on

the ground. The Buckeyes entered the game averaging 543.7 yards of total offense and 228.0 rushing yards per game.Iowa's defense has now scored three touchdowns (DeJean

pick six and Merriweather fumble return at Rutgers) and recorded two safeties this season for 22 total defensive points.

# SCORING SUMMARY

#### First Quarter

14:02 - OSU - Ruggles - 46-yd. FG (4 plays, 1 yard, 0:44) 13:00 - IOWA - Evans - 11-yd. fumble return 8:15 - OSU - Williams - 2-yd. rush (10 plays, 75 yards, 4:45) 4:30 - OSU - Ruggles - 41-yd. FG (4 plays, 4 yards, 2:10) 0:00 - OSU - Ruggles - 35-yd. FG (5 plays, 17 yards, 2:24)

## Second Quarter

10:07 - IOWA - Stevens - 49-yd. FG (10 plays, 44 yards, 4:53) 3:38 - OSU - Ruggles - 26-yd. FG (8 plays, 24 yards, 3:00) 3:25 - OSU - Eichenberg - 15-yd. INT return

#### Third Quarter

9:36 - OSU - Egbuka - 13-yd. pass from Stroud (4 plays, 55 yards, 1:54) 4:43 - OSU - Fleming - 79-yd. pass from Stroud (3 plays, 90 yards, 1:26)

## Fourth Quarter

7:59 - OSU - Rossi - 3-yd. pass from Stroud (8 plays, 40 yards, 3:28)

	TEAM STATS	
IOWA	TEAM STATS	OSU
8	First Downs	16
35-77	Rushes-Yards	30-66
81	Passing Yards	294
11-24-3	Com-Att-Int	22-32-1
59-158	Total Offense	62-360
5-41.0	Punts-Avg.	3-45.3
4-3	Fumbles-Lost	1-1
3-11	Penalties-Yards	5-45
29:14	Possession Time	30:46

# **INDIVIDUAL LEADERS**

## RUSHING:

IOWA: L. Williams 9-31; K. Johnson 11-28 OSU: Henderson 11-38; Williams 10-19

## PASSING:

IOWA: Petras 6-14-49, 0 TD, 2 INT; Padilla 5-10-32, 0 TD, 1 INT OSU: Stroud 20-30-286, 4 TD, 1 INT; McCord 2-2-8, 0 TD, 0 INT

# RECEIVING:

IOWA: LaPorta 6-55 OSU: Harrison Jr. 7-62, Egbuka 6-80, Fleming 2-105

## TACKLES:

IOWA: Campbell 9, Schulte 8, Benson 6 OSU: Ransom 8, Eichenberg 7, Simon 6



# NORTHWESTERN (1-7, 1-4) at IOWA (4-4, 2-3)

				SATURDAY, OCT. 29, 2022 KINNICK STADIUM				
	1	2	3	4	FINAL			
Northwestern	0	0	7	6	13			
Iowa	10	10	3	10	33			

ATTENDANCE: 69,250 TEMPERATURE: 66 degrees TIME OF GAME: 3:00

# **IOWA NOTES**

#### INDIVIDUAL NOTES

• RB Kaleb Johnson rushed for a team-high 93 yards on 14 attempts, averaging 7.2 yards per carry. It is the second time Johnson has led the team in rushing this season.

• QB Spencer Petras completed 21-of-30 passes for 220 yards and one touchdown – his third of the season. The 220 yards are his second-most this season.

• Petras also had a 1-yard touchdown run in the first quarter – his first of the season and ninth of his career.

• TE Sam LaPorta had a team-high five receptions for 53 yards, moving him past the 1,500-yard mark into the top 20 in program history in career receiving yards. He has 136 receptions for 1,516 yards.

• TE Luke Lachey had a 6-yard touchdown reception late in the second quarter. It was his second career touchdown catch.

• WR Arland Bruce IV had a career-high 27 rushing yards, including a 23yard touchdown run in the fourth quarter. It was a career-long rush and his fourth career rushing touchdown.

• LB Jay Higgins had a career-high 11 tackles, including six solo stops (also a career-high). Higgins is the fourth player this season to have 10 or more tackles (Seth Benson, Jack Campbell, Cooper DeJean). The four players have nine 10+ tackle games.

LB Jack Campbell finished with 11 tackles, his fifth game with 10+ tackles this season (10th of his career. He has had eight or more tackles in all eight games. He is now 31st in program history with 259 career tackles.
DB Kaevon Merriweather had his second interception of the season (third of his career) on the final play of the first half. It was lowa's eighth interception this season.

• K Drew Stevens made a career-high four field goals, connecting from 29, 24, 54 and 25 yards. The 54-yarder is tied for the seventh-longest in program history and is the longest by a Hawkeye since 2015 (Marshall Koehn, 57 yards).

• Stevens is 11-of-12 on field goal attempts this season, the most field goals by a true freshman kicker since Mike Meyer in 2010 (14 FG).

#### MISCELLANEOUS

• The Hawkeyes scored a season-high 33 points and finished with a season-high 398 yards of total offense. Iowa had a season-high 178 rushing yards and 220 passing yards – second-most this season.

o The 398 yards of total offense are the most since gaining 428 yards at Maryland (W, 51-14) in 2021.

• Iowa scored on its opening drive for the third time this season, going 63 yards over nine plays to start the game. K Drew Stevens connected on a 29-yard field goal, giving Iowa a 3-0 lead.

• The Hawkeyes scored on their first four possessions to start the game (FG, TD, FG, TD). It is the first time since the game at Maryland during the 2021 season that Iowa has scored on four straight possessions. (Iowa scored on nine straight possessions in College Park.)

o lowa drove 85 yards on 15 plays before Stevens made a 24-yard field goal to make the score 13-0. The 15-play drive was the longest of the season, while the 85 yards were second-most.

• lowa did not commit a turnover for the fourth game this season. The Hawkeyes are 3-1 when they don't commit a turnover.

The Hawkeyes limited Northwestern to 177 yards of total offense. Iowa's defense has held three opponents under 200 yards this season.
Iowa's defense allowed 13 points. The Hawkeyes have allowed 13 or fewer points in six games.

• Iowa registered a season-high seven sacks (by Lukas Van Ness, Deontae Craig, Ethan Hurkett, Logan Lee, Noah Shannon, Seth Benson and Joe Evans.)

o The seven sacks are the most against a Big Ten team since tallying seven sacks against Northwestern in 2000. Iowa also had seven sacks last season against Kent State.

• The Hawkeyes finished with 10 tackles for loss – its second game with 10+ TFL (11 vs. Nevada). Craig led the team with 2.0 TFL.

# **SCORING SUMMARY**

#### **First Quarter**

10:01 - IOWA - Stevens - 29-yd. FG (9 plays, 63 yards, 4:59) 0:31 - IOWA - Petras - 1-yd. TD run (14 plays, 54 yards, 6:40)

#### Second Quarter

2:45 - IOWA - Stevens - 24-yd. FG (15 plays, 85 yards, 6:43) 0:22 - IOWA - Lachey - 6-yd TD pass from Petras (6 plays, 50 yards, 1:07)

#### Third Quarter

6:17 - NU - Olges - 1-yd TD pass from Sullivan (8 plays, 34 yards, 3:24) 1:20 - IOWA - Stevens - 54-yd FG (10 plays, 39 yards, 4:57)

#### Fourth Quarter

10:11 - IOWA - Stevens - 25-yd FG (10 plays, 64 yards, 4:49)

- 5:13 IOWA Bruce 23-yd. rush (3 plays, 36 yards, 1:30)
- 0:00 NU Niro III 7-yd. pass from Sullivan (15 plays, 75 yards, 5:13)

# **TEAM STATS**

NU	TEAM STATS	IOWA
16	First Downs	25
37-18	Rushes-Yards	36-178
159	Passing Yards	220
23-30-1	Com-Att-Int	21-30-0
67-177	Total Offense	66-398
6-43.2	Punts-Avg.	1-12.0
1-0	Fumbles-Lost	0-0
4-40	Penalties-Yards	2-18
28:16	Possession Time	31:44
1		

# **INDIVIDUAL LEADERS**

## RUSHING:

NU: Hull 11-32; Tyus III 6-15 IOWA: K. Johnson 14-93, L. Williams 11-43

#### PASSING:

NU: Sullivan 23-30-159, 2 TD, 1 INT IOWA: Petras 21-30-220, 1 TD, 0 INT

#### RECEIVING:

NU: Kirtz 5-35, Hull 5-25, Washington, 3-22 IOWA: LaPorta 5-53, Ragaini 4-66

#### TACKLES:

NU: Gallagher 9, Mueller 9, Lewis 8 IOWA: Higgins 11, Campbell 11, Benson 9



# IOWA (5-4, 3-3) at PURDUE (5-4, 3-3)

				SATURDAY, NOV. 5, 2022 ROSS-ADE STADIUN				
	1	2	3	4	FINAL			
Iowa	0	17	7	0	24			
Purdue	0	3	0	0	3			

ATTENDANCE: 61,320 TEMPERATURE: 63 degrees TIME OF GAME: 3:12

# **IOWA NOTES**

#### INDIVIDUAL NOTES

• RB Kaleb Johnson had his first career 200-yard game (second career 100-yard game), finishing with 200 yards on 22 attempts with one touchdown – his fourth of the season. The yardage and attempts were both career highs.

o The 200 rushing yards are the 18th-most in a single game in program history and the second-most by a Hawkeye freshman all-time (Marcus Coker, 219 vs. Missouri, Insight Bowl).

o It was lowa's first 200-yard game since Akrum Wadley (26-204) at Northwestern in 2015.

o Johnson is the first Hawkeye freshman since Coker in 2010 to have two 100-yard rushing games (129 vs. Indiana; 219 vs. Missouri).

o Johnson had a career-long 75-yard touchdown run on the second play of the second half. It is Iowa's longest rush since Tyler Goodson's 80yard touchdown run against Wisconsin in 2020.

o Johnson also had a career-best two receptions for 17 yards.

• QB Spencer Petras completed 13-of-23 passes for 192 yards and a season-high two touchdowns. It was his sixth career game with two or more touchdown passes.

• TE Sam LaPorta had a 16-yard touchdown reception in the second quarter – his first TD reception of the season and fifth of his career – to give the Hawkeyes a 7-0 lead. LaPorta had 71 yards receiving (on three receptions) during Iowa's nine-play, 91-yard scoring drive.

• WR Nico Ragaini had a 29-yard touchdown reception in the second quarter to give Iowa a 14-0 lead. It was his first touchdown of the season and fifth receiving touchdown of his career. He finished with three receptions for 56 yards.

• DB Kaevon Merriweather had his third interception of the season (and second in as many games) in the second quarter. It was Merriweather's fourth career pick. He also had four tackles in the game.

• LB Seth Benson had his first interception of the season (second of his career) in the second quarter.

• K Drew Stevens was 1-for-2 on field goal attempts with a make from 26 yards. He is 12-of-14 this season with the 12 makes being the most by a Hawkeye freshman since Mike Meyer in 2010 (14).

• P Tory Taylor had a career-long 70-yard punt in the fourth quarter. Taylor had eight punts for 414 yards (51.8 avg.) in the game. Three punts were downed inside the 20 and five went 50+ yards.

#### MISCELLANEOUS

• lowa's 91-yard (nine-play) scoring drive spanning the first and second quarters was a season long.

• Iowa had a season-high 184 rushing yards – the most since the regular season finale at Nebraska in 2021.

• The Hawkeyes had their ninth and 10th interceptions of the season in the second quarter. Iowa turned the turnovers into 10 points, giving them a 41-27 advantage in points off turnovers this season.

o It is Iowa's third game this season with two interceptions in 2022. • Iowa's defense held Purdue to season lows in points (3) and total yards (255), 189.6 below its season average (444.6).

o The Boilermakers finished 2-of-16 on third down.

o The Hawkeyes held Purdue QB Aidan O'Connell to a season-low 168 yards passing (20-of-43). He completed 46.5 percent of his attempts – a season low and it was the first time he didn't hit the 50 percent mark this season.

The Hawkeyes have held seven of their nine opponents to 13 or fewer points, five at 10 or fewer points and three at three or fewer points.
The Hawkeyes did not commit a turnover for the fifth game this season. Iowa is 4-1 when it doesn't commit a turnover.

# SCORING SUMMARY

#### Second Quarter

14:23 - IOWA - LaPorta - 16-yd. TD pass from Petras (9 plays, 91 yards, 4:17 12:53 - IOWA - Ragaini - 29-yd. TD pass from Petras (3 plays, 51 yards, 0:38) 6:11 - IOWA - Stevens - 26-yd. FG (10 plays, 77 yards, 5:21) 1:40 - PUR - Fineran - 34-yd. FG (11 plays, 53 yards, 4:27)

#### Third Quarter

14:43 - IOWA - K. Johnson - 75-yd. run (2 plays, 75 yards, 0:17)

# **TEAM STATS**

IOWA	TEAM STATS	PUR
15	First Downs	17
35-184	Rushes-Yards	31-87
192	Passing Yards	168
13-23-0	Com-Att-Int	20-43-2
58-376	Total Offense	74-255
8-51.8	Punts-Avg.	7-37.7
0-0	Fumbles-Lost	0-0
6-60	Penalties-Yards	4-31
28:02	Possession Time	31:58

# **INDIVIDUAL LEADERS**

#### RUSHING:

IOWA: K. Johnson 22-200, Patterson 4-4 PUR: Mockobee 14-65, Downing 9-35

## PASSING:

IOWA: Petras 13-23-192, 2 TD, 0 INT PUR: O'Connell 20-43-168, 0 TD, 2 INT

## RECEIVING:

IOWA: LaPorta 3-71, Ragaini 3-56 PUR: Jones 11-104, Durham 2-35

## TACKLES:

IOWA: Campbell 7, Schulte 6, Shannon 5, Craig 5 PUR: Kane 6, 7 players 3



# IOWA FOOTBALL

2022 Numerical Roster

No.	Name Pos.	No.
-	* Diante VinesWR	23
1	Aaron Blom K	25
1	Nolan DonaldRB	25
1	Xavier NwankpaDB	26 ***
	Kaleb JohnsonRB	27
2 2 **		27
	* Cooper DeJean ^DB	29
3	Carson MayQB	30
4	Koen EntringerDB	31 ***
	* Leshon WilliamsRB	31
	* Jestin Jacobs LB	32
5	Joe LabasQB	33***
6	TJ HallDB	34
	* Keagan Johnson ^WR	34 **
-	* Reggie Bracy ^DB	35
7 *	* Spencer Petras QB	36
8	Deshaun LeeDB	37 *
8 *		38
9	Jaziun PattersonRB	38 ***
9 *		39
10	* Arland Bruce, IV ^WR	39
11	AJ LawsonDB	40 **
12	Jaxon RexrothDB	40
13 **	* Joe EvansDE	41
13	Reese OsgoodWR	42
14	Brody BrechtWR	42
15	Jacob BostickWR	43
15	* Dallas CraddiethDB	44 ***
16	Jamison HeinzDB	45
16	Jordan KummWR	45
17	Brenden DeasfernandesDB	46
17	Max WhiteRB	48
18	Drew StevensK	49
18	Alec WickWR	49
19	Gaven CookeWR	50
20	Deavin HilsonRB	51
20	Kael KolarikDB	52
21	Thomas HartliebDB	53
21	Kaden WetjenWR	54
22	Carter EricksonDB	55
23	Graham FriedrichsenWR	56 *

NO.	NamePos.	
3	Landyn Van Kekerix LB	
25	Kelby TelanderLB	
.5 25 *	Gavin WilliamsRB	
26 *** 27 *	Kaevon MerriweatherDB	
27	Jermari HarrisDB	
	Jack JohnsonWR	
.9	Sebastian CastroDB	
80 * 81 ***	Quinn SchulteDB	
•	Jack Campbell ^LB	
81	Eli MillerFB	
2	Johnny PlewaFB	
3****	Riley Moss <sup>^</sup> DB	
34 84 **	Zach BrandRB	
-+	Jay Higgins ^LB	
5	Justice Sullivan LB	
6	Jayden MontgomeryLB	
) [	Kyler Fisher LB	
8	Greg Fagan LB	
0	Monte PottebaumFB	
9 0 *	Eric EpenesaLB	
99	Luke Elkin ^LS	
0	Turner PallissardFB	
0	Josef Smith LB	
1	Jaden HarrellLB	
2	Denin LimourisFB	
	Zach TwedtLB	
3	Karson Sharar LB	
4	Seth BensonLB	
5	Deontae CraigDL	
5	Nick Phelps P	
6 *	Logan Klemp LB	
8	Max LlewellynDL	
.9	Ethan Hurkett DL	
.9 :0 *	Andrew LentschTE	
0	Louie StecDT	
51	Luke GaffneyDL	
52 53	Asher FaheyOL	
	Michael MyslinskiOL	
54	Matt Fagan OL	
5	Jeremiah PittmanDL	
6 **	Nick DeJongOL	

No.	Name Pos.
57	Will HubertDL
58	Taylor FoxOL
59	Griffin Liddle OL
65	Logan JonesOL
66	Jeremy ChaplinOL
67	Gennings Dunker OL
69	Tyler Endres OL
70	Beau StephensOL
71	Jack DotzlerOL
72	Kale KroghOL
75	Josh VolkOL
76 *	Tyler ElsburyOL
77 *	Connor Colby ^OL
78 *	Mason RichmanOL
79 ***	Jack PlumbOL
80	Kyson Van VugtTE
81	Cael VanderbushTE
82	Johnny Pascuzzi TE
83	Alex EichmannWR
83	Jameson Witte DL
84 ***	Sam LaPorta ^TE
85 *	Luke LacheyTE
85 *	Logan Lee DL
86	Jeff BowieDL
86	Steven Stilianos TE
87	Andrew KrausDL
87	Addison Ostrenga TE
88	Jackson Frericks TE
89 ***	Nico RagainiWR
90	Brian AllenDE
91 *	Lukas Van Ness DL
92 ***	John WaggonerDL
93	Anu DokunDE
94 *	Yahya Black DL
95	Aaron Graves DL
96	Lucas AmayaK
97	Caden Crawford DL
97	Liam Reardon LS
98	Chris Reames DL
99	Max HoskinsP
99 ***	Noah Shannon DL

\* - - indicates letters won

	1					<b>JTBALL</b>
34 Bowl G	ames	11 Big Ten Champi	onships	30 Conse	nsus All-A	mericans 17 CFB Hall of Fame Inductees
<b>Offense</b>						
PosNo.		Name	Ht.	Wt.	Yr.	Hometown (Previous School)
WR 10	*	Arland Bruce, IV ^	5-10	198	So.	Olathe, Kan. (Ankeny/Olathe North)
89	*** ***	Nico Ragaini	6-0	196	Sr.	East Haven, Conn. (Notre Dame/Avon Old Farms Prep)
TE 84 85	*	Sam LaPorta ^ Luke Lachey	6-4 6-6	249 252	Sr. So.	Highland, Ill. (Highland) Columbus, Ohio (Grandview)
ەم 17 78	*	Mason Richman	6-6	308	So.	Leawood, Kan. (Blue Valley)
79	***	Jack Plumb	6-7	297	Sr.	Green Bay, Wis. (Bay Port)
LG 77	*	Connor Colby ^	6-6	308	So.	Cedar Rapids, Iowa (Kennedy)
76	*	Tyler Elsbury	6-5	308	So.	Byron, Ill. (Byron)
C 65		Logan Jones	6-3	283	So.	Council Bluffs, Iowa (Lewis Central)
53		Michael Myslinski	6-3	287	#Fr.	Jacksonville, Fla. (Bishop Kenny)
RG70	**	Beau Stephens	6-6	307	#Fr.	Blue Springs, Mo. (Blue Springs)
56 RT 79	***	Nick DeJong Jack Plumb	6-6 6-7	300 297	Jr. Sr.	Pella, Iowa (Pella) Groop Bay Wis (Bay Bert)
56	**	Nick DeJong	6-6	300	Jr.	Green Bay, Wis. (Bay Port) Pella, Iowa (Pella)
WR0	*	Diante Vines	6-0	198	So.	Danbury, Conn. (The Taft School)
14		Brody Brecht	6-4	217	#Fr.	Ankeny, Iowa (Ankeny)
QB7	**	Spencer Petras	6-5	231	Sr.	San Rafael, Calif. (Marin Catholic)
8	**	Alex Padilla	6-1	200	Jr.	Greenwood Village, Co. (Cherry Creek)
RB 2		Kaleb Johnson ^	6-0	212	Fr.	Hamilton, Ohio (Hamilton)
4	*	Leshon Williams	5-10	210	So.	Chicago, Ill. (Richards)
25	* ***	Gavin Williams	6-0	214	So.	Altoona, Iowa (Dowling)
FB 38 40	**	Monte Pottebaum Turner Pallissard	6-1 6-0	244 243	Sr. Sr.	Larchwood, Iowa (West Lyon) Frankfort, III. (Lincoln-Way East)
40			0-0	243	51.	Flankion, III. (Encon-way Last)
Defense						
PosNo.		Name	Ht.	Wt.	Yr.	Hometown (Previous School)
LE	***	John Waggoner	6-5	267	Sr.	Des Moines, Iowa (Dowling)
49		Ethan Hurkett	6-3	252	So.	Cedar Rapids, Iowa (Xavier)
LT 99	***	Noah Shannon	6-0	289	Sr.	Aurora, III. (Oswego)
91	*	Lukas Van Ness	6-5	275	So.	Barrington, Ill. (Barrington)
RT 85	*	Logan Lee	6-5	275	Jr.	Orion, Ill. (Orion)
94 RE 13	***	Yahya Black	6-5	306	So.	Marshall, Minn. (Marshall)
KE 13 45	*	Joe Evans Deontae Craig	6-2 6-3	246 266	Sr. So.	Ames, Iowa (Ames) Ft. Wayne, Ind. (Culver Academies)
Leo/Cash 44	***	Seth Benson	6-0	232	30. Sr.	Sioux Falls, S.D. (Washington)
29	*	Sebastian Castro	5-11	207	Jr.	Oak Lawn, Illinois (Richards)
MLB 31	***	Jack Campbell ^	6-5	246	Sr.	Cedar Falls, Iowa (Cedar Falls)
34	**	Jay Higgins ^	6-2	229	Jr.	Indianapolis, Ind. (Brebeuf Jesuit Prep)
WLB 34	**	Jay Higgins ^	6-2	229	Jr.	Indianapolis, Ind. (Brebeuf Jesuit Prep)
37	**	Kyler Fisher	5-11	229	Jr.	Farnhamville, Iowa (SE Valley)
LC 3	*	Cooper DeJean ^	6-1	209	So.	Odebolt, Iowa (OA-BCIG)
16 SS26	***	Jamison Heinz Kaevon Merriweather	6-0 6-0	205 212	So. Sr.	Humboldt, Iowa (Humboldt) Belleville, Mich. (Belleville)
7	*	Reggie Bracy ^	6-0	209	Jr.	Mobile, Ala. (St. Paul's Episcopal)
FS 30	*	Quinn Schulte	6-1	208	Jr.	Cedar Rapids, Iowa (Xavier)
1		Xavier Nwankpa ^	6-2	210	Fr.	Pleasant Hill, Iowa (Southeast Polk)
RC 33	****	Riley Moss ^	6-1	193	Sr.	Ankeny, Iowa (Centennial)
6		TJ Hall ^	6-0	183	Fr.	Fresno, Calif. (San Juaquin Memorial)
<b>a</b>						
Specialists				100	_	
PK 18 PT 9	**	Drew Stevens ^	6-0	180	Fr.	North Augusta, S.C. (North Augusta)
PT 9 KOR2	-11-	Tory Taylor ^ Kaleb Johnson ^	6-4 6-0	230 212	Jr. Fr.	Melbourne, Australia (Haileybury College) Hamilton, Ohio (Hamilton)
25	*	Gavin Williams	6-0	212	So.	Altoona, Iowa (Dowling)
PR 10	*	Arland Bruce, IV ^	5-10	198	So.	Olathe, Kan. (Ankeny/Olathe North)
3	*	Cooper DeJean ^	6-1	209	So.	Odebolt, Iowa (OA-BCIG)
Snaps 39	*	Luke Elkin ^	6-1	227	So.	Neenah, Wis. (Neenah)
Holder9	**	Tory Taylor ^	6-4	230	Jr.	Melbourne, Australia (Haileybury College)

\* - - Letters won

@HawkeyeFootball vs. Wisconsin

s won ^ - - Redshirt year still available

# - - Indicates redshirt freshman



Depth Chart