# @HawkeyeFootball at #2 Ohio State

IOM	/A	HA	w	KE	YES
	(3-	-3,	1-3	2)	

Ì			
	9/3	South Dakota State	W, 7-3
	9/10	Iowa State	L, 7-10
	9/17	Nevada	W, 27-0
	9/24	*at Rutgers	W, 27-10
	10/1	*#4 Michigan	L, 14-27
	10/8	*at Illinois	L, 6-9
	10/22	*at #2 Ohio State	11:05 a.m./FOX
	10/29	*Northwestern	2:30 p.m./ESPN2
	11/5	*at Purdue	TBA
	11/12	*Wisconsin	TBA
	11/19	*at Minnesota	TBA
	11/25	*Nebraska	3 p.m./BTN

\*B1G Conference game

# #2 OHIO STATE BUCKEYES (6-0, 3-0)

9/3	Notre Dame	W, 21-10
9/10	Arkansas State	W, 45-12
9/17	Toledo	W, 77-21
9/24	*Wisconsin	W, 52-21
10/1	*Rutgers	W, 49-10
10/8	*at Michigan State	W, 49-20
10/22	*lowa	11:05 a.m./FOX
<b>10/22</b> 10/29	*lowa *at Penn State	<b>11:05 a.m./FOX</b> TBA
		-
10/29	*at Penn State	ТВА
10/29 11/5	*at Penn State *at Northwestern	TBA TBA
10/29 11/5 11/12	*at Penn State *at Northwestern *Indiana	TBA TBA TBA

\*Big Ten Conference game

# 2022 BIG TEN STANDINGS

#### WEST DIVISION

WEST DIVIS	WEST DIVISION				
<u>Team</u>	<u>Big Ten</u>	Pct.	<u>Overall</u>	Pct.	
Illinois	3-1	.750	6-1	.857	
Purdue	3-1	.750	5-2	.714	
Nebraska	2-2	.500	3-4	.429	
Minnesota	1-2	.333	4-2	667	
IOWA	1-2	.333	3-3	.500	
Northwester	n 1-2	.333	1-5	.167	
Wisconsin	1-3	.250	3-4	.429	
EAST DIVISI	ON				
<u>Team</u>	<u>Big Ten</u>	Pct.	<u>Overall</u>	Pct.	
Michigan	4-0	1.000	7-0	1.000	
Ohio State	3-0	1.000	6-0	1.000	
Penn State	2-1	.667	5-1	.833	
Maryland	2-2	.500	5-2	.714	
Indiana	1-3	.250	3-4	.429	
Michigan St	1-3	.250	3-4	.429	
Michigan St Rutgers	1-3 0-3	.250 .000	3-4 3-3	.429 .500	



# IOWA HAWKEYES Record: 3-3, 1-2 Coaches Poll: --

WA FOOT

AP Poll: --Head Coach: Kirk Ferentz Alma Mater: Connecticut Overall Record: 193-134 (27th Yr.) Record at Iowa: 181-113 (24th Yr.)



#2 OHIO STATE BUCKEYES Record: 6-0, 3-0 Coaches Poll: 2 AP Poll: 2 Head Coach: Ryan Day Alma Mater: New Hampshire Overall Record: 40-4 (5th Yr.) Record at School: 40-4 (5th Yr.)

#### Date: Saturday, Oct. 22 Location: Columbus, Ohio Stadium: Ohio Stadium (102,780) Surface: Field Turf Kickoff: 11:05 a.m. (CT) Series: Ohio State leads 45-15-3. TV: FOX

THE SETTING

Gus Johnson, play-by-play Joel Klatt, color analyst Jenny Taft, sideline Radio: Hawkeye Radio Network / KRUI Gary Dolphin, play-by-play Ed Podolak, color analyst Rob Brooks, sideline reporter Live Audio: <u>hawkeyesports.com</u> Live Stats: <u>hawkeyesports.com</u> Twitter: @HawkeyeFootball / @IowaFBLive Satellite Radio: Sirius XM 98 or 196 (958 app)



The Hawkeyes are facing their second top five opponent this season when they travel to Columbus to face No. 2 Ohio State (Michigan, #4). Iowa competed against three top six opponents in 2017 (No. 4 PSU, No. 3 Ohio State, No. 6 Wisconsin), including downing the Buckeyes, 55-24, in Iowa City. It is the second straight year Iowa has faced a No. 2 ranked foe (Michigan, 2021 Big Ten Championship Game).

TE Sam LaPorta had his second career 100-yard game when he had a career-high nine catches for 101 yards at Illinois on Oct. 8. The Illinois native has a team-high 30 receptions for 279 yards this season. LaPorta's 30 receptions are second-most amongst Big Ten tight ends this season.

The Hawkeye defense has allowed 10 points or fewer in five of the team's first six games – a first for the program since 1933. Iowa has allowed 59 points in its first six games, the fewest for the program since 1956 (57 points).



200 X 2... lowa has two senior linebackers that each have more than 200 career tackles. LB Jack Campbell has 239 career stops, which are 39th all-time, and LB Seth Benson has 214 career tackles, ranking 63rd all-time.

The Hawkeyes are third nationally in scoring defense (9.8). Iowa is also second in passing efficiency defense (97.20), third in passing yards allowed (154.0), seventh in total defense (265.0) and 13th in red zone defense (.733).



LB Jack Campbell is second in the Big Ten and 10th nationally, averaging 10.3 tackles per game. The Cedar Falls, Iowa, native has 23 tackles in the last two games and has 10+ tackles in four games this season. Both Campbell and LB Seth Benson rank in the top five in the Big Ten in tackles.

lowa is one of the least penalized teams in the nation, ranking ninth in fewest penalty yards (241), 15th in fewest penalties (30), 16th in fewest penalty yards per game (40.17) and 20th in fewest penalties per game (5.00).



P Tory Taylor is second in the Big Ten and fifth nationally with a 46.0 punting average on 40 punts. Taylor, a two-time Big Ten Specialist of the Week honoree, has 15 punts of 50+ yards and 20 have been downed inside the 20.



RB Kaleb Johnson is fourth in the Big Ten in kickoff returns, averaging 25.5 yards per return. The Ohio native is second on the team in rushing with 232 yards and a team-high three touchdowns.



DB/CASH Cooper DeJean is second in the Big Ten and 11th nationally with three interceptions. DeJean has eight passes defended (three INT, five breakups) to go along with 37 tackles – third-most on the team.

# IOWA at No. 2 OHIO STATE

# Page 2



# 7 SPENCER PETRAS | SR | 6-5 | 231 San Rafael, California (Marin Catholic)

- 25 career starts/31 career games played
- 87-of-161, 939 yds., 2 TDs... 246 yds., 1 TD vs. MICH
- 16-9 record (.640) as starting QB, 11th in school history
- 4,394 career passing yards, 12th all-time • Attended Manning Passing Academy in 2022



RB

# 8 ALEX PADILLA | JR | 6-1 | 200

- Greenwood Village, Colorado (Cherry Creek)
- 3 career starts/11 career games played • First career start vs. MINN in '21, car.-high 206 yards
- 2 passing TDs (72, 27), 1 rush TD (1) vs. MINN
- 55-112, 636 yards in 2021 (2 TD, 2 INT)
- 2020 Leadership Group as a freshman

# 4 LESHON WILLIAMS | SO | 5-10 | 210

- Chicago, Illinois (Richards)
- 4 career starts/8 career games played
- Has 236 yards on 64 att with 2 TDs

• Had 83 all-purpose yards (64 rush/19 pass) with 1 TD at Rutgers... scored first career TD (9 yards) against ISU



# 78 MASON RICHMAN | SO | 6-6 | 308

- Leawood, Kansas (Blue Valley) • 15 career starts/18 career games played
- All 15 career starts have been at LT
- 1 of 8 true freshmen to see action in 2020
- · Redshirted in 2020, saw action in three games
- · Sport and recreation major



# 56 NICK DEJONG | JR | 6-6 | 300

Pella, Iowa (Pella) • 14 career starts/27 games played • Started first 5 games at LG ... all other starts were at tackle in '21 • Joined team as a walk-on in 2019



# 65 LOGAN JONES | SO | 6-3 | 283

- Council Bluffs, Iowa (Lewis Central)
- 6 career starts/6 career games played
- Moved from DL to OL during 2022 spring practice · Following similar path as AA center Tyler Linder-
- baum, wearing same No. 65



# 77 BEAU STEPHENS | RS FR | 6-6 | 307

- Blue Springs, Mo. (Blue Springs) • 6 career starts/7 career games played • Has started at RG in all 6 games
- Played in 1 game as a true freshman in '21
- Played prep basketball and wrestled



- 77 CONNOR COLBY | SO | 6-6 | 308 Cedar Rapids, Iowa (Kennedy) • 17 career starts/20 career games played
- Has started all 6 games at LT in 2022
- Starting RG Week 4-14 in 2021
- Freshman All-American (FWAA, Maxwell Club)
- Sixth true freshman OL to start in Ferentz era



# 10 ARLAND BRUCE IV | SO | 5-10 | 198

Olathe, Kansas (Ankeny/Olathe North) • 9 career starts/20 career games played • Has 14 rec. for 151 yards and 1 TD... 10.7 p/catch avg. • Had 3 catches/50 yards and 1 TD vs. Nevada... 3 PR for 41 yds. -- it was 5th career TD (2 rec./3 rushing)

• Had 2 catch for 38 yards vs. Michigan... 1st start vs. Nev.

• Dual sport Hawkeye ... also a RHP on Iowa baseball team

East Haven, Conn. (Notre Dame/Avon Old Farms Prep)

• Had 7 catches, 44 yards at ILL, including 100th career

• Iowa's punt returner - 12 returns, 70 yards

14 BRODY BRECHT | RS FR | 6-4 | 217



# WR



# 84 SAM LAPORTA | SR | 6-4 | 249

• 15 career starts/42 career games played

catch... has 13 rec. for 155 yards in '22

- Team-high 30 catches for 278 yds. in '22... 2nd-most catches in B1G amongst TE... 2nd career 100-yard game at ILL (9-101)... 9 catches were
- 125 catches for 1,407 yards... third-most receptions all-time by Iowa TE
- Mackey Award preseason watch list for 2X year



TE

RB

K

# 38 MONTE POTTEBAUM | SR | 6-1 | 244

- Larchwood, Iowa (West Lyon)
- 10 career starts/40 career games played
- Moved to FB from LB in '19 fall camp
- 21 career rushing attempts (85 yards, 1 TD)
- 10 career receptions (71 yards)
- Redshirted in '18 as a walk-on

# 85 LUKE LACHEY | SO | 6-6 | 252

- Columbus, Ohio (Grandview)
  - 7 career starts/19 career games played
  - Has 17 career rec. for 290 yards with 1 TD in 19 games
- Had 4 catches for career-high 84 yds. and 1st career
- TD vs. Michigan (10/1)
- 1 of 8 true freshmen to see action in 2020

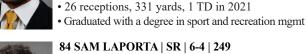
# 2 KALEB JOHNSON | FR | 6-2 | 212

- Hamilton, Ohio (Hamilton)
- 6 career games played
- 2nd on team with 232 yards with 3 TDs on 50 att... 4.6 avg.
- 103 yards on 7 carries vs. Nevada... 2 TDs (40, 55 yds.)... first FR with 100+ yards since Tyler Goodson in 2019

# 18 DREW STEVENS | FR | 6-0 | 180

North Augusta, S.C. (North Augusta) • 6-for-7 on FG attempts... went 2-for-2 vs. Nevada and RU... made career-long 51-yarder at Rutgers... tied for 11th longest all-time

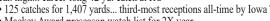
- Handles Iowa's kickoff duties... 16 TB/22 kickoffs
- · Joined program as a walk-on



Highland, Illinois (Highland) • 25 career starts/40 career games played

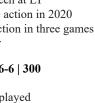
• Throws 100+ mph

car. high... career-long 42 yd. catch at RU











DT

### 92 JOHN WAGGONER | SR | 6-5 | 267

- Des Moines, Iowa (Dowling)
- 20 career starts (consecutive)/34 career games played
- Has 18 tackles, 5 TFL and 1.5 sacks in 6 games
- Career-high 6 tackles, 0.5 sacks against NEV ... 2 TFL at ILL
- Had 25 tackles, 2.0 sacks in 2021 • 2021 Coaches Appreciation Award, Defense

# 99 NOAH SHANNON | SR | 6-0 | 289

- Aurora, Illinois (Oswego)
- 21 career starts/35 career games played
- Has 23 tackles, 3.5 TFL and 2 QH this season
- Had career-high 8 tackles, 1.5 TFL at ILL
- Had 47 tackles, 2 sacks, 3 OBH in 2021
- Honorable mention All-Big Ten



# 85 LOGAN LEE | JR | 6-5 | 275

Orion, Illinois (Orion) • 20 career starts/22 career games played

- Has started 20 straight games at DT
- Has 27 tackles, 2.5 TFL and 1.5 sacks in '22
- Tied career-high with 8 tackles at ILL
- Had 48 tackles, 5 TFL, 3.0 sacks in 2021



# 13 JOE EVANS | SR | 6-2 | 246

Ames, Iowa (Ames)

- 6 career starts/36 career games played
- Has 23 tackles, 4 TFL, 2 sacks in '22

44 SETH BENSON | SR | 6-0 | 232

Sioux Falls, South Dakota (Washington)

• 27 career starts/43 career games played

• 2nd on team with 51 tackles, 3 QH, 3 TFL in '22

• Had 8th car. 10+ tack. game vs. MICH with career-high 14

- Had two sacks and a safety against SD State
- 7.0 sacks (47 yards) tied for team lead in 2021 • Has 14 career sacks -- most on the team



# • Has 214 career tackles... 63rd all-time LB

# 31 JACK CAMPBELL | SR | 6-5 | 246

- Cedar Falls, Iowa (Cedar Falls)
- 21 career starts/44 career games played

46 LOGAN KLEMP | SR | 6-2 | 235

Jewell, Iowa (South Hamilton)

• 3X Dean's List honoree

• Has appeared in 22 career games

• Has 6 tackles in '22 with one FR

• Academic All-Big Ten selection

- Has team-high 62 tack. in '22... 10.3 p/game 2nd in B1G • 239 career tackles (39th all-time in school history)... had 12 vs.
- SD State, 10 vs. Nevada, 11 vs. UM and 12 at ILL... had a safety vs. Jacks... 9 career games with 10+ tackles





# 29 SEBASTIAN CASTRO | JR | 5-11 | 207

- Oak Lawn, Ill. (Richards) • 2 career starts/20 career games played
- Has 13 tackles, 1 TFL and 2 PB in '22
- 1st career start at Rutgers... had a FF that led to a
- TD... also had 4 tackles
- Had 5 tackles vs. Michigan (10/1)











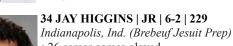






P





- 26 career games played
- Had career-high 7 tackles vs. Michigan
- Has 16 tackles, 1.5 TFL, 0.5 sacks in '22
- Saw action as a true FR in '20

# 9 TORY TAYLOR | JR | 6-4 | 230

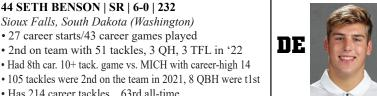
- Melbourne, Australia (Haileybury College HS)
- B1G Special Teams POW (9/5 & 9/26); named to Ray's 8 on 9/5 & 9/19
- 46.1 average on 40 punts in '22, 1st in B1G, 5th in
- NCAA... 15 50+, 20 inside 20... long of 63
- Career-high 10 punts, 47.9 avg... 7 inside 20 against SD State
- Ray Guy Watch List ... preseason AA by Athlon
- 46.1 vds. per punt, 4th in B1G; 80 punts 2nd in NCAA in '21 • All-Big Ten honorable mention Ray Guy semifinalist in '21
- Big Ten Punter of the Year in 2020











# • First-team All-American, Jim Thorpe Award semfinalist 26 KAEVON MERRIWEATHER | SR | 6-0 | 212 Belleville, Michigan (Belleville) • 18 career starts/39 career games played



RU... also had INT with a 33-yd. return • B1G Defensive Co-Player of the Week (9/26) • Had 42 tackles, 4 breakups, 1 interception in '21 30 QUINN SCHULTE | JR | 6-1 | 208

- Cedar Rapids, Iowa (Xavier) • 6 career starts/21 career games played
  - Tied career-high with 9 tackles at ILL... also had 2nd career INT... tied car. high 9 tackles against ISU

33 RILEY MOSS | SR | 6-1 | 193

• 32 career starts/47 career games played

• 4 INT, tied for 14th in NCAA in '21

• Tied car.-high with 9 tackles against ISU... 28 tack. in '22

· Big Ten Tatum-Woodson Defensive Back of the Year

• 28 tackles in '22... 1st FF against ISU... 30-yd FR for TD at

Ankeny, Iowa (Centennial)

- 4th on team with 34 tackles... has 5 PB in '22
- 1st career INT at Maryland in 2021

## 3 COOPER DEJEAN | SO | 6-1 | 209

- Odebolt, Iowa (OA-BCIG)
- 6 career starts/13 career games played
- 3rd on team with 37 tackles... 3 INT, 5 PB
- Had INT in 3 straight games (ISU/NEV/at RU)... had career high 11 tackles and INT against ISU ... pick 6 at
- Rutgers (45 yd. return)... 7 tackles vs. UM
- Saw action in 7 games as true freshman

# 91 LUKAS VAN NESS | SO | 6-5 | 269

- Barrington, Illinois (Barrington)
- 0 career starts/20 career games played
- Has 18 tackles, 6 TFL, 3 sacks and 4 QB hurries
- Tied school record with 2 punt blocks against ISU... B1G Spe-
- cial Teams POW on 9/12... 10 career sacks

# 45 DEONTAE CRAIG | R-FR | 6-3 | 263

- Ft. Wavne, Indiana (Culver Academies)
- 0 career starts/12 career games played
- Has 9 tackles, 2 TFL, 2 sacks in '22
- 7 tackles, 1.5 tackles for loss in '21
- Redshirted in 2020, did not see action · High school record holder for career tackles and sacks

## **GENERAL INFORMATION**

Location: Iowa City, Iowa Founded: 1847 Enrollment: 30,448 President: Barb Wilson Director of Athletics: Gary Barta Conference: Big Ten (West Division) Nickname: Hawkeyes Mascot: Herky Colors: Black and Gold (PMS 116) First Year of Football: 1889 All-Time Record: 679-569-39 All-Time Bowl Record: 17-16-1 National Champions: 1921, '22 '56, '58, '60

#### STADIUM INFORMATION

Stadium: Kinnick Stadium Field: Duke Slater Field Opened: 1929 Capacity: 69,250 Playing Surface: Field Turf All-Time Record: 306-191-15

#### IOWA COACHES GAME DAY LOCATIONS

#### OFFENSE

Brian Ferentz (field)	Off. Coord./QBs	. 1
· · · ·	, -	11
Ladell Betts (field)	Running Backs	*1
Kelton Copeland (booth)	Wide Receivers	11
George Barnett (field)	Offensive Line	*1
Abdul Hodge (field)	Tight Ends	
		11
		*1
DEFENSE		11
Phil Parker (field)	Def. Coord./DBs	*1
Kelvin Bell (field)	Defensive Line	
Jay Niemann (booth)	Asst. Defensive Line	11
Seth Wallace (field)	Asst. Def. Coord./LBs	*1
- ( /	,	11
SPECIAL TEAMS		*1
		9/
LeVar Woods (field)	ST Coordinator	-1

# UI ATHLETIC COMMUNICATIONS

Office: (319) 335-9411

Director (Contact): Steve Roe

Email: .....steven-roe@uiowa.edu Associate (Secondary Contact): Matt Weitzel Email: ...... matthew-weitzel@uiowa.edu Associate: James Allan

Email: ..... james-allan@uiowa.edu Administrative Assistant: Rhonda Wetjen

Email: .....rhonda-wetjen@uiowa.edu

#### Mailing Address:

S300 Carver-Hawkeye Arena Iowa City, IA 52242-1020

#### THE SERIES

Saturday's game is the 65th all-time meeting in a series that began in 1922. Ohio State leads the all-time series, 46-15-3, and the Buckeyes have won 13 of the last 15 contests. Iowa won the most recent meeting, 55-24, in 2017 in Kinnick Stadium. This is Iowa's first trip to Columbus since 2013. The Hawkeyes' last win in Columbus came in 1991 (16-9).

• Ohio State has been ranked in the top 10 in each of the last six meetings.

• This is the first time Iowa has faced Buckeye head coach Ryan Day.

#### Ohio State leads 45-15-3

Ohio State lea	ads 45-	15-3			
11/18/22	W	12-9	9/16/72	L	0-21
11/27/23	W	20-0	11/17/73	L	13-55
*10/14//24	Т	0-0	*11/16/74	L	10-35
10/24/25	W	15-0	10/11/75	L	0-49
*10/23/26	L	6-23	*10/09/76	L	14-34
10/08/27	L	6-13	*10/15/77	L	6-27
11/10/28	W	14-7	10/21/78	L	7-31
10/13/29	L	6-7	11/10/79	L	7-34
11/24/34	L	7-40	*11/15/80	L	7-41
10/07/44	L	0-34	*9/24/83	W	20-14
10/06/45	L	0-42	9/22/84	L	26-45
10/18/47	Т	13-13	11/02/85	L	13-22
10/09/48	W	14-7	*11/01/86	L	10-31
10/28/50	L	21-83	11/14/87	W	29-27
10/27/51	L	21-47	*11/12/88	Т	24-24
*10/25/52	W	8-0	11/11/89	L	0-28
10/16/54	L	14-20	*11/10/90	L	26-27
11/12/55	L	10-20	11/02/91	W	16-9
*11/17/56	W	6-0	*10/31/92	L	15-38
11/16/57	L	13-17	10/28/95	L	35-56
*11/15/58	L	28-38	*10/26/96	L	26-38
11/14/59	W	16-7	10/04/97	L	7-23
*11/12/60	W	35-12	*11/14/98	L	14-45
11/04/61	L	13-29	10/30/99	L	11-41
*11/03/62	W	28-14	*10/21/00	L	10-38
11/02/63	L	3-7	10/18/03	L	10-19
*10/31/64	L	19-21	*10/16/04	W	33-7
11/13/65	L	0-38	9/24/05	L	6-31
*11/12/66	L	10-14	*9/30/06	L	17-38
11/18/67	L	10-21	11/14/09	L	24-27 (OT)
*11/16/68	L	27-33	*11/20/10	L	20-17
9/11/71	L	21-52	10/19/13	L	24-34
			*11/4/17	W	55-24

#### \* - - at Iowa City

#### THE LAST MEETING – Iowa 55, No. 3 Ohio State 24 (11/4/17)

Senior QB Nate Stanley threw for 226 yards and five touchdowns and RB Akrum Wadley had 118 rushing yards to lead Iowa to a 55-24 win over third-ranked Ohio State in 2017. DB Josh Jackson had three interceptions and Iowa got a pick six from DB Amani Hooker on the game's first play.

#### HAWKEYE HISTORY

Iowa has played 1,287 games since beginning football in 1889. Iowa's overall record is 679-569-39 (.544). That includes a 422-226-16 (.649) record in home games, a 257-343-23 (.432) record in games away from Iowa City, a 349-387-25 (.476) mark in Big Ten games and a 306-191-15 (.623) record in Kinnick Stadium.



# @HawkeyeFootball at #2 Ohio State

# Page 5

# HEAD COACH KIRK FERENTZ

Kirk Ferentz (pronounced FAIR-rintz, rhymes with parents) is in his 24th season as Moon Family Head Football Coach at Iowa. He is the dean of NCAA Division I football coaches and is Iowa's all-time winningest coach, surpassing Hayden Fry in 2019. His contract runs through the 2029 season.

- Named Big Ten Coach of the Year four times in his career (2002, 2004, 2009, 2015). Only Michigan's Bo Schembechler (6) has more conference coach of the year awards.
- Guided lowa to Big Ten titles in 2002 and 2004, and Big Ten West Division titles in 2015 and 2021.
- Named Woody Hayes, Eddie Robinson, and Bobby Dodd Coach of the Year in 2015. Was a finalist for the Maxwell Football Club, Paul "Bear" Bryant Coach of the Year award.
- Ferentz is fourth all-time with 181 overall wins as a member of the Big Ten. He has 111 Big Ten wins, which ranks fourth all-time.
- Named the 2002 Associated Press and Walter Camp National Coach of the Year and AFCA Regional Coach of the Year.
- Iowa has made two BCS bowl appearances, including a 24-14 win in the 2010 FedEx Orange Bowl, and one CFP Bowl (2016).
- Iowa has played in 12 January bowl games with five January bowl victories (2004 Outback Bowl, 2005 Capital One Bowl, 2009 Outback Bowl, 2010 FedEx Orange Bowl, 2019 Outback Bowl).
- Iowa has posted a 172-92 (.652) overall mark and a 107-67 (.615) Big Ten record since 2001. Ferentz has placed in the top one-half of the conference 15 times, including Big Ten titles in 2002 and 2004, a second-place finish in 2009, and West Division titles in 2015 and 2021.
- At Iowa, Ferentz holds an overall record of 181-113 (.616) and a 111-81 (.578) mark in Big Ten games. He is Iowa's all-time winningest football coach with 181 wins. In 26 seasons as a college head coach, he holds a career mark of 193-134 (.590), giving him the fourth most wins among active head coaches.
- The only Division I head coach to coach three sons at the same college. Brian, an assistant coach since 2012 and Iowa's offensive coordinator, was a Hawkeye letterman from 2003-05. James was a three-year starter on the Hawkeye offensive line before graduating in May, 2013. Steven was a senior offensive lineman in 2016.

FERENTZ COACHING RECORD AT IOWA (24th season)				onj	
YEAR	OVERALL	(PCT)	BIG TEN	(PCT)	BOWL
2022	3-3	.500	1-2	.333	
2021	10-4	.714	7-2	.778	Citrus
2020	6-2	.750	6-2	.750	Music City
2019	10-3	.769	6-3	.667	Holiday
2018	9-4	.692	5-4	.556	Outback
2017	8-5	.615	4-5	.444	Pinstripe
2016	8-5	.615	6-3	.667	Outback
2015	12-2	.857	8-0	1.000	Rose
2014	7-6	.538	4-4	.500	TaxSlayer
2013	8-5	.615	5-3	.625	Outback
2012	4-8	.333	2-6	.250	
2011	7-6	.538	4-4	.500	Insight
2010	8-5	.615	4-4	.500	Insight
2009	11-2	.846	6-2	.750	Orange
2008	9-4	.692	5-3	.625	Outback
2007	6-6	.500	4-4	.500	
2006	6-7	.462	2-6	.250	Alamo
2005	7-5	.583	5-3	.625	Outback
2004	10-2	.833	7-1	.875	Citrus
2003	10-3	.769	5-3	.625	Outback
2002	11-2	.846	8-0	1.000	Orange
2001	7-5	.583	4-4	.500	Alamo
2000	3-9	.250	3-5	.375	
1999	1-10	.091	0-8	.000	
Overall	181-113	.616	111-81	.578	

# FERENTZ COACHING RECORD AT IOWA (24th season)



Moon Family Head Football Coach Kirk Ferentz has 111 Big Ten wins as Iowa's head coach, the fourth most of any coach in Big Ten Conference history. The Hawkeyes defeated Penn State, 41-21, on Nov. 21, 2020, to earn Ferentz' 100th conference win. • Ferentz' 181 wins in all games coached as a member of the Big Ten Conference rank fourth all-time in league history. He is one of five coaches in Big Ten Conference history to win at least 150 games as a member of the Big Ten Conference. The top five include Woody Hayes (202), Amos Alonzo Stagg (199), Bo Schembechler (194), Ferentz (181) and Joe Paterno (162).

• Ferentz (181-113) became Iowa's all-time winningest coach on Sept. 1, 2018. The Hawkeyes defeated Northern Illinois, 33-7. It was Ferentz's 144th win as Iowa's head coach, one more than his predecessor, Hayden Fry (143-89-6). Fry coached Iowa for 20 years (1979-98).

• Both Ferentz (181, 111) and Fry (143, 96) rank in the top 10 in overall wins and Big Ten wins. Only Iowa and Michigan have two coaches ranked in the top 10 of both win categories (Bo Schembechler 194, 143; and Lloyd Carr 122, 81).

• Ferentz is fourth among active coaches with 193 career victories.

• Iowa is the only school in the country to have just two head football coaches since 1979.

## FERENTZ TOPS IN LONGEVITY

Kirk Ferentz is in his 24th season as Iowa's head football coach in 2022. He is the longest tenured active head coach in college football. Ferentz was named Iowa head coach on Dec. 2, 1998. Among Big Ten coaches, only Pat Fitzgerald (2006) has been at his current school for 10 seasons or more.

• Defensive coordinator Phil Parker has been with Ferentz throughout his tenure, as he is in his 24th season on Iowa's staff, including his 11th as defensive coordinator. He is the longest tenured defensive coordinator in FBS.

• Ferentz is the only Division I coach to coach three sons. Brian Ferentz, a former Hawkeye letterman and captain (2003-05), is in his 11th season on Iowa's coaching staff. James Ferentz was a three-year starter on the Hawkeye offensive line and a team captain before graduating in 2013. Steven was an offensive lineman and letterwinner in 2015 and 2016.

#### LONGTIME ASSISTANTS

lowa's coaching staff boasts some of the top longevity in the nation with its assistant coaches. The Hawkeyes are one of five schools nationally with a minimum of five assistants that are entering their seventh-plus year of full-time coaching at the school in 2022.

# Asst. Coaches | School

- 6 | Utah, Navy, Stanford
- 5 | Iowa, Wake Forest

# OUR HEAD ATHLETIC TRAINER

lowa football's head athletic trainer Kammy Powell is in her fourth season with the program. Powell is one of 12 females as the primary care provider in college football.





# @HawkeyeFootball at #2 Ohio State

#### OVERALL WINS (all games played as member of B1G)

	Coach, Team	Wins	Seasons	Years
1.	Woody Hayes, OSU	205	28	1951-78
2.	Amos Alonzo Stagg, CHI	199	37	1896-32
3.	Bo Schembechler, MICH	194	21	1969-89
4.	Kirk Ferentz, IOWA	181	22	1999-pr.
5.	Joe Paterno, PSU	162	19	1993-11
6.	Hayden Fry, IOWA	143	20	1979-98
7.	Henry Williams, MINN	136	22	1900-21
8.	Robert Zuppke, ILL	131	29	1913-41
9.	Lloyd Carr, MICH	122	13	1995-07
10.	Barry Alvarez, WIS	119	18	1990-05

#### **BIG TEN CONFERENCE WINS**

	Coach, Team	Wins	Seasons	Years
1.	Woody Hayes, OSU	153	28	1951-78
2.	Bo Schembechler, MICH	143	21	1969-89
3.	Amos Alonzo Stagg, CHI	115	37	1896-32
4.	Kirk Ferentz, IOWA	111	22	1999-pr.
5.	Hayden Fry, IOWA	96	20	1979-98
6.	Joe Paterno, PSU	95	19	1993-11
7.	Lloyd Carr, MICH	81	13	1995-07
8.	Robert Zuppke, ILL	76	29	1913-41
9.	Duffy Daugherty, MSU	72	19	1954-72
10.	John Cooper	70	13	1988-00

#### HAWKEYES UNDER FERENTZ

Overall	181-113
vs. ranked teams	33-49
vs. unranked teams	.147-64
vs. Big Ten teams	
vs. Big Ten teams (home)	61-32
vs. Big Ten teams (away)	50-49
vs. Big Ten teams (neutral)	0-2
When rushing for 150 yards or more	. 111-19
When rushing for 200 yards or more	69-6
When passing for 250 yards or more	48-26
When passing for 300 yards or more	16-8
When Iowa player rushes for 100 yards	.100-25
When opponent has 100-yard rusher	24-53
When opponent has 300-yard passer	18-14
When scoring 30 points or more	97-9
When scoring 20 points or more	.141-44
When opponent scores 25 points or more	19-65
When holding opponent to 10 pts or less	71-4
When Iowa scores first	.137-37
When Iowa leads at halftime	.144-29
When Iowa trails at halftime	
When game is tied at halftime	
When Iowa leads after 3 quarters	.153-20
When Iowa trails after 3 quarters	19-86
When game is tied after 3 quarters	
Games decided by 10 points or less	
Games decided by 7 points or less	
Games decided by 3 points or less	
When Iowa has a positive turnover margin	
When opponent has a positive turnover margin	
When the turnover margin is equal	
When returning a punt/kickoff for a score	
Overtime games	
When temperature is 50 degrees or above.	
When temperature is below 50 degrees	
When temperature is over 90 degrees	
When raining:	16-10

## MIDSEASON LOMBARDI AWARD LIST DUO

Senior LB Jack Campbell and senior TE Sam LaPorta have been named to the Rotary Lombardi Award Midseason Watch List. They are two of 88 players nationally named to the list. The award goes to the college football offensive or defensive lineman, who in addition to outstanding performance and ability, best exemplifies the character and discipline of NFL Hall of Fame head coach Vince Lombardi.

#### SAM GOES FOR ONE HUNDO

TE Sam LaPorta was targeted 16 times at Illinois, and he finished with a career-high nine receptions for 101 yard. It was his second career 100 yard receiving game as he made seven catches for 122 yards and one touchdown against Kentucky in the Citrus Bowl.

• LaPorta has a team-high 30 catches for 279 yards in six games. His 30 receptions are second-most amongst all Big Ten tight ends.

#### TOs

The Hawkeyes forced three turnovers in their road loss at Illinois on Oct. 8. It was the third time this season lowa's defense has forced three turnovers (vs. Iowa State, at Rutgers, at Illinois). • Iowa has forced 10 turnovers in six games (four fumble recoveries, six interceptions), and has scored 24 points off the miscues.

#### **NICO REACHES 100**

WR Nico Ragaini made his 100th career reception during Iowa's Oct. 8 road game at Illinois. The Connecticut native has 104 career receptions for 1,123 yards in his career.

#### LACHEY STEPS UP

Junior Luke Lachey is emerging as Iowa's second tight end weapon. The Columbus, Ohio native had a career-high four receptions for 84 yards against Michigan on Oct. 1, which included a 5-yard touchdown catch for his first career score. In consecutive games against Rutgers and Michigan, Lachey had six catches for 121 yards and one touchdown. He had a career-long 37-yard reception against the Scarlet Knights on Sept. 24.

• Lachey is the son of former Ohio State All-American Jim Lachey, who is also the analyst on Ohio State football radio broadcasts.

#### **MIGHTY D**

Iowa's defense is the nation's third-best scoring defense as the Hawkeyes have given up just 59 points (9.8 per game) in the first six games. It is the lowest point total for the program through six games since 1956.

• The unit gave up just 20 points in the first four games -- the fewest points allowed for the program in 66 years.

• Iowa has given up 10 or fewer points in five of its first six games – a first for the program since 1933.

• Iowa gave up 151 yards of total offense to a Nevada offense that was averaging 336.3 yards per game. It was the second time this season Iowa allowed 151 yards or fewer (120 vs. South Dakota State). It was the first time since 1986 that Iowa's defense has given up 160 or fewer (125 at Iowa State, 159 vs. NIU, 150 vs. UTEP) in the team's first three games.

• Iowa's passing defense held the Wolfpack to 82 yards, tied for the 13th fewest in a game in the Kirk Ferentz era. The Hawkeyes have held two of their six opponents under 100 yards passing (87 vs. South Dakota State).

• Along with ranking third in scoring defense, the unit is second in passing efficiency defense (97.20), third in passing yards allowed (154.0), sixth in blocked punts (2), seventh in total defense (265.0) and defensive TDs (2), 12th in first down defense (99) and 13th in red zone defense (.733).

#### **DEFENSIVE SCORING**

Iowa's defense extended its pick six streak to 15 consecutive years at Rutgers when DB Cooper DeJean made an over the shoulder catch and returned the interception 45 yards for his first career touchdown. It was the 30th longest interception return for a touchdown in school history and the 50th all-time.



#### IOWA CAREER PASSING YARDS

	Name	Att-Yards	Years
1.	Chuck Long	792-10,461	1981-85
2.	Nate Stanley	673-8,302	2016-19
3.	Drew Tate	665-8,292	2003-06
4.	Ricky Stanzi	542-7,377	2007-10
5.	Chuck Hartlieb	512-6,934	1986-88
6.	Matt Rodgers	550-6,725	1988-91
7.	Matt Sherman	488-6,399	1994-97
8.	James VandenBerg	507-5,786	2009-12
9.	C.J. Beathard	454-5,562	2013-16
10.	Jake Rudock	417-4,819	2012-14
11.	Spencer Petras	446-4,414	2019-pres.
12.	Kyle McCann	357-4,349	1998-01

	IOWA CAREER TOTAL OFFENSE					
Name Total Years						
1.	Chuck Long	10,254	1981-85			
2.	Drew Tate	8,427	2003-06			
3.	Nate Stanley	8,198	2016-19			
4.	Ricky Stanzi	7,373	2007-10			
5.	Matt Rodgers	6,855	1988-91			
6.	Chuck Hartlieb	6,570	1986-88			
7.	C.J. Beathard	5,991	2013-16			
8.	Matt Sherman	5,948	1994-97			
9.	James VandenBerg	5,853	2009-12			
10.	Jake Rudock	5,213	2012-14			
11.	Kyle McCann	4,215	1998-01			
12.	Spencer Petras	4,208	2019-pres.			
13.	Sedrick Shaw	4,156	1993-96			

**IOWA CAREER** RECEIVING Rec-Yards TD Years Name 15. Matt VandeBerg 2013-17 134-1,686 10 16. Bill Happel 112-1,685 10 1982-85 17. Al Bream 114-1,642 7 1966-68 2017-20 18. I. Smith-Marsette 110-1,615 14 19. Ed Hinkel 135-1,588 15 2002-05 84-1,515 15 20. Maurice Brown 2000-03 21. Tevaun Smith 102-1,500 7 2012-15 22. Karl Noonan 102-1,478 4 1963-65 23. Keenan Davis 112-1,470 7 2009-12 24. Scott Chandler 117-1,467 10 2003-06 25. Robert Smith 69-1,438 16 1983-86 26. Sam LaPorta 125-1,408 4 2019-pres.

• Iowa's defense found the end zone a second time in Piscataway when DB Kaevon Merriweather scooped up a Rutgers fumble (forced on a hit by DB Sebastian Castro) and returned it 30 yards for a touchdown. It was the eighth fumble return for a touchdown in school history and the fifth longest in the record books.

• Iowa's defense has scored 16 points this season via two touchdowns and two safeties.

### HEY, COOP

Sophomore DB Cooper DeJean has started all six games – three at the CASH position and three at defensive back. DeJean recorded an interception in three consecutive games (vs. Iowa State, vs. Nevada, at Rutgers). The last Hawkeye to accomplish the feat was junior DB Jermari Harris when he had interceptions in three straight games to close out the 2021 season (at Nebraska, vs. Michigan, vs. Kentucky).

• DeJean had a career-high 11 tackles, recorded his first career interception and had two pass breakups against Iowa State on Sept. 10.

• In six games, the Odebolt, Iowa, native is third on the team with 37 tackles, has a team-high three interceptions and has five pass breakups. He is second in the Big Ten and 11th nationally in interceptions and is sixth in the Big Ten and 19th in the NCAA in passes defended (8).

## JACK ATTACK

Senior linebacker Jack Campbell has a team-high 62 tackles - 10.3 per game - in Iowa's first six games, which are second in the Big Ten and 10th nationally. Campbell has had eight or more tackles in all six of Iowa's games (12, 9, 10, 8, 11, 12) and he had 10+ stops in four contests, including a season-high 12 tackles at Illinois.

• Campbell has nine career games with 10 or more tackles, which are the most on the team. His nine double-digit tackle games came against: vs. Kent State (11), vs. Colorado State (18), vs. Minnesota (17), at Nebraska (16), vs. Kentucky (14), South Dakota State (12), Nevada (10), Michigan (11) and at Illinois (12).

• Campbell surpassed the 200-career tackle mark in Iowa's 27-0 victory over Nevada on Sept. 17. He currently has 239 career tackles, which is 39th all-time. Campbell is 21 tackles shy of the top 30 in program history.

# KALEB'S BREAKOUT

Freshman RB Kaleb Johnson rushed for his first 100-yard game in his third career contest, finishing with 103 yards on seven carries and scoring two touchdowns against Nevada on Sept. 17. The Ohio native had touchdown runs of 40 and 55 yards to become the first Hawkeye in at least the last 20 years to have two rushing touchdowns of 40+ yards in a single game.

• Johnson is the first Iowa freshman to eclipse 100 yards since Tyler Goodson (13-116-1 TD) at Nebraska in 2019. Johnson is also the first Iowa freshman with 100+ yards and two touchdowns since Marcus Coker in the 2010 Insight Bowl.

• Through six games, Johnson has 232 yards on 50 carries for a 4.6 average with three touchdowns. His 18 points are second on the team.

• Johnson has a team-high 392 all-purpose yards, averaging 65.3 yards per game. He is averaging 25.5 yards per kickoff return.

#### A MARATHON W

lowa's 27-0 victory over Nevada kicked off at 6:40 p.m. (CT) on Sept. 17 inside Kinnick Stadium and ended at 1:39 a.m. early Sunday morning. There were three weather delays lasting 236 minutes and the game spanned 6:59 minutes from start to finish.

• It was the second weather delay in Kinnick Stadium history. Iowa's game against Tennessee Tech was delayed 84 minutes in 2011. Iowa's last game affected by a delay came at Iowa State in 2019. Iowa won both of those contests.

# THE SHUUUUUUUUUUUUUUUUUUUUU

Iowa's defense recorded its first shutout since 2019 with its 27-0 victory over Nevada on Sept.
17. Iowa posted two shutouts in 2019, a road win at Northwestern (20-0) and a home win over Rutgers (30-0). The shutout of Nevada was Iowa's 13th under head coach Kirk Ferentz.
Iowa has six shutouts since 2016, which are tied with Penn State, UAB and Virginia Tech for fourth most in the country over that span.

#### CAREER INTERCEPTIONS (Min. 8 INTs)

	(		,
	Name	INT	Yrs.
1.	Devon Mitchell	18	1982-85
	Nile Kinnick	18	1937-39
3.	Jovon Johnson	17	2002-05
4.	Desmond King	14	2013-16
	Damien Robinson	14	1993-96
6.	Tyler Sash	13	2008-10
7.	Brett Greenwood	12	2007-10
	Steve Wilson	12	1966-68
	Plez Atkins	12	1994-97
	Brad Quast	12	1986-89
11.	Riley Moss	11	2018-pres.

#### NCAA INTERCEPTION LEADERS SINCE 2013

	Name	Ints	<u>TDs</u>
1.	Iowa	149	21
2.	Clemson	143	16
	San Diego State	143	16
4.	Louisiana Tech	140	23
5.	Alabama	137	27
6.	Ohio State	136	23
7.	Appalachian State	132	17
8.	Houston	131	15
	Oregon	131	15
10.	Wisconsin	130	11

#### SCORING DEFENSE SINCE 2009

		Name	G	Pts.	PPG.
1		Alabama	188	2,821	15.01
2	2.	Wisconsin	176	3,192	18.14
З	3.	Clemson	186	3,526	18.96
4	<b>I.</b>	Iowa	171	3,243	18.96
5	5.	Ohio State	175	3,351	19.15
6	5.	Georgia	181	3,473	19.19
7	<i>'</i> .	Penn State	170	3,388	19.93
8	3.	LSU	174	3,529	20.28
9	).	Florida	173	3,559	20.57
1	.0.	Appalachian State	110	2,275	20.68



collegepressbox is the official media website for Division I football. Access and download game notes, quotes, statistics, media guides, headshots, logos and more for all FBS schools, conferences, postseason games, awards and the College Football Playoff. For access, please register for an account at collegepressbox. com/register.

# DON'T BEAT YOURSELF

lowa ranks in the top 15 as one of the least penalized teams in the nation in 2022. The Hawkeyes haven't been penalized for more than 50 yards in four of their first six games.

The team is ninth in the NCAA in fewest penalty yards (241), 15th in fewest penalties (30), 16th in fewest penalty yards per game (40.17), and 20th in fewest penalties per game (5.00).
Iowa had just two penalties for 15 yards in the season-opening win over South Dakota State.

### SCORING EARLY

The Hawkeyes allowed their first points in the first quarter of the season when Rutgers drove for a game-opening field goal on Sept. 24. Iowa is outscoring its opponents, 34-13, in the opening quarter this season.

## STEVENS STEPS IN

True freshman walkon K Drew Stevens is 6-for-7 on field goal attempts this season. The South Carolina native made his Hawkeye field goal kicking debut against Nevada, connecting from 43 and 33 yards. Stevens kicked two more field goals at Rutgers, which includes a career-long 51 yarder. It is tied for the 11th longest in program history.

• Stevens is leading the team with 26 points via six field goals and eight extra points.

• Iowa's placekickers are 7-for-10 on field goal attempts this season. Sophomore Aaron Blom made 1-of-3 attempts in the first two games with a make from 46 yards.

• Stevens also handles kickoff duties, where he has 16 touchbacks in 22 kickoffs.

#### **BLOCK THAT PUNT**

DL Lukas Van Ness tied a single-game school record, blocking a pair of punts against lowa State on Sept. 10. It is the sixth time a Hawkeye has had multiple blocks in a single game and Van Ness is the fifth Hawkeye to accomplish the feat.

Ken Iwebema had two blocks against Syracuse in 2007 and against Illinois in 2005.

• Van Ness tied the school record for blocked punts in a game with two inside Iowa State territory. The only other Hawkeye to block two punts in the same game was Sean Considine at Iowa State in 2003.

• Van Ness' first block of the game set up the Hawkeyes' touchdown. It was lowa's first punt block of the season and first since the 2021 regular season finale at Nebraska (Henry Marchese).

• Van Ness blocked his second punt in the third quarter, giving Iowa possession at the Iowa State 20. The possession ended with an Iowa turnover at the goal line.

# **TRUE FRESHMEN STARTERS SINCE 1999**

Since 1999, Kirk Ferentz's first year as Iowa head coach, 31 true freshmen have started for the Hawkeyes.

2021 Connor Colby, OL (11 games) 2021 Keagan Johnson, WR (9 games) 2021 Arland Bruce IV, WR (4 games)	2012 Greg Garmon, RB (1 game) 2011 Jordan Canzeri, RB (1 game)
	2010 Marcus Coker, RB (2 games)
2019 Tyler Goodson, RB (2 games) 2019 Dane Belton, DB (3 games)	2010 James Morris, LB (4 games)
2019 Jack Campbell, LB (1 game) 2019 Sam LaPorta, TE (1 game)	2009 Brandon Wegher, RB (2 games)
	2007 Bryan Bulaga, LG (5 games)
2018 Riley Moss, CB (6 games)	
2018 Julius Brents, CB (5 games)	2006 Dominique Douglas, WR (11 games) 2006 A.J. Edds, LB (1 game)
2017 Matt Hankins, FS (2 games)	
2017 Ihmir Smith-Marsette, WR (3 games)	2003 Mike Jones, LG (7 games)
2017 Tristan Wirfs, OL (7 RT, 1 LT)	2003 Champ Davis, FB (1 game)
2016 Manny Rugamba, CB (3 games)	2000 Benny Sapp, CB (8 games) 2000 Bob Sanders, SS (4 games)
2015 Jerminic Smith, WR (2 games)	2000 Jonathan Babineaux, FB (3 games)
2015 James Daniels, LG (2 games)	
	1999 Fred Barr, LB (6 games)
2013 Matt VandeBerg, WR (2 games) 2013 Desmond King, CB (12 games)	

130

SD STATE: Campbell, LaPorta, Merriweather, Moss ISU: Campbell, LaPorta, Merriweather, Moss NEV: Campbell, LaPorta, Merriweather, Moss RUT: Campbell, LaPorta, Merriweather, Moss MICH: Campbell, LaPorta, Merriweather, Moss ILL: Campbell, Laporta, Merriweather, Moss OSU: NU: PUR:

wis:

MINN:

NEB:

## **CAREER TACKLES**

ł		Name	Tackles	Yrs.
-	27.	Desmond King	263	2013-16
	28.	0	262	1988-91
	29.	,	261	1969-71
	30.		260	1995-98
-	31.		256	1971-72
3	32.	Dave Bryant	253	1872-75
3	33.	Pat Angerer	248	2006-09
		Merton Hanks	248	1987-90
	35.	Dan LaFleur	247	1972-74
	36.	Jim Johnson	245	1987-90
10	37.	Mel Cole	244	1978-81
	38.	Leven Weiss	240	1976-79
10	39.	Jack Campbell	239	2019-pr.
2	40.	Micah Hyde	237	2009-12
		Vernon Rollins	237	1995-97
2	12.	Antwan Allen	235	2002-05
		Kevin Spitzig	235	1980-84
4	14.	Bo Bower	234	2014-17
		Matt Kroul	234	2005-08
4	16.	Dave Brooks	232	1969-70
		John Harty	232	1969-70
	18.	Mark Bortz	231	1979-82
	19.	<i>,</i> ,	230	1979-82
5	50.	Brett Greenwood	229	2007-10
		Roger Meyer	229	1998-01
		Mitch King	228	2005-08
	53.		224	2004-07
5	54.		222	2010-13
		Matt Bowen	222	1996-99
5	56.	A.J. Edds	221	2006-09
_		Earl Douthitt	221	1972-74
	58.	Lyne McDowell	220	1968-70
	59.		219	1990-93
	50.		217	2018-21
	51.		217	2008-10
	52.		215	1973-77
e	53.	Seth Benson	214	2019-pr.

• Iowa is third in the Big Ten and 13th nationally in blocked kicks, while Van Ness is leading the Big Ten and second nationally behind Temple's De'Von Fox's three blocks.

#### **CREATIVE SCORING**

Senior LB Jack Campbell has found ways to put points on the scoreboard for the Iowa football team. In his Hawkeye career, Campbell has scored via a safety (vs. South Dakota State, 2022), interception return for a touchdown (vs. Illinois, 2021) and a fumble return for a touchdown (vs. Iowa State, 2021).

# 2 X 2

lowa took the unconventional path to seven points via a field goal and two second-half safeties during the 7-3 victory over South Dakota State on Sept. 3. Following Tory Taylor's punt that pinned the Jacks at the 1, Jack Campbell's tackle for loss gave the Hawkeyes a 5-3 third-quarter lead. Taylor pinned SD State deep again in the fourth quarter and Joe Evans' sack accounted for lowa's final two points.

• It was the first time since 2018 at Penn State that the Hawkeyes had two safeties in the same game.

#### **UNCONVENTIONAL 7 WAS ENOUGH**

• The Hawkeyes' seven points are the fewest for a Big Ten team in a win since Iowa's 6-4 win at Penn State in 2004.

• Iowa is the first Big Ten team to win a game without scoring a touchdown since Nebraska in 2018 (beat Michigan State, 9-6). The Hawkeyes' last such win? The 6-4 win at Penn State in 2004.

## FRESHMAN PT TRACKER

Iowa has had seven true freshmen play in the first six games of the 2022 season. The list includes: DL Aaron Graves (5), DB T.J. Hall (6), RB Kaleb Johnson (6), DB Xavier Xwankpa (6), TE Addison Ostrenga (6), RB Jaziun Patterson (1) and K Drew Stevens (6).

# OH MY TORY

Junior Tory Taylor is averaging 46.0 yards on 40 punts in six games. The Australia native has 15 punts of 50+ yards and 20 punts have been downed inside the 20-yard line. His 46.0 average is second in the Big Ten and fifth nationally.

• Taylor punted a career-high 10 times for 479 yards, averaging 47.9 yards per attempt, against South Dakota State on Sept. 3. Taylor had punts downed at the 1, 2, 6, 8, 8 and 12-yard lines and seven of his punts were inside the 20.

• Taylor was named the Big Ten Special Teams Player of the Week and to the Rays 8 List on Sept. 5 for his efforts. It is his second career Big Ten weekly honor as he earned his first distinction last season following Iowa's 27-17 win at No. 9 Iowa State.

• He was also named to the Ray's 8 List following Week 3.

• Taylor was also named Big Ten Special Teams Player of the Week following Iowa's win at Rutgers, where he averaged 42.6 yards on five punts, with four of the five being downed inside the 20. He had a long of 51 yards and Rutgers had just one return for negative two yards.

#### THE CALIFORNIA KID

• Spencer Petras owns a 16-9 record (.640) as Iowa's starting quarterback, the 11th-best percentage by a starting quarterback in program history. Iowa has scored 23.3 points per game in Petras' 25 starts.

• Petras completed 21-of-31 attempts for 246 yards with one touchdown on Oct. 1 against Michigan. It was his highest passing output since the 2021 season at Maryland (259 yards). He is 87-of-161 for 939 yards with two touchdowns (and three interceptions) this season. Petras currently is 11th in program history with 4,414 yards.

• Petras led lowa to 12 consecutive victories from 2020-21, winning the final six games of 2020 and the first six games of 2021. He went 194-of-324 for 2,226 yards with 17 touchdown passes, four interceptions during the winning streak.

• He started 17 straight games from the 2020 season through Week 9 of 2021 before missing the Nov. 13 game against Minnesota because of injury in 2021.

• The Hawkeyes averaged 31.8 points per game in 2020, Petras' first year as the starting quarterback. It marked Iowa's highest point per game total since 2002 (36.5). The Hawkeyes won their final six games in 2020, outscoring their opposition, 214-83.



#### HAWKEYE FOOTBALL BY THE NUMBERS

181	Ferentz's career wins as lowa's
	Iowa's all-time winningest football
	coach

- **100** Ferentz won his 100th career Big Ten
- game at Penn State in 202081 NFL Draft picks under Kirk Ferentz
- 62 Calvin Jones' retired number, one of two in school history
- 55 Hawkeyes who have played in the Super Bowl
- **34** Bowl games (17-16-1)
- **31** Ferentz's career wins against AP-ranked opponents
- 29 Players have combined to earn Academic All-America honors
- 28 Consensus All-Americans
- (13 under Kirk Ferentz)
- 27 Times finished a season ranked
   23 First-team All-America honors under Ferentz
- 24 Heisman Trophy winner (1939) Nile Kinnick's retired number
- 21 First or second round NFL draft picks under Kirk Ferentz
- 17 CFB Hall of Famers
- 17 Bowl Victories
- 13 Consensus All-Americans under Ferentz
- 12 School record 12 wins in 2015
- **11** Big Ten Championships
- 10 Former players recognized on Kinnick Stadium Wall of Honor
- 10 Players under Ferentz who have won national awards
- 9 Bowl wins under Kirk Ferentz
- 5 National Championships (1921, 1922, 1956, 1958, 1960)
- 5 Five times finished the year ranked in top 10 over the past 15 seasons
- 5 Former Hawkeyes in Pro Football Hall of Fame
- 4 Kirk Ferentz has been named B1G Coach of the Year
- 3 Three times won 11 games or more under Kirk Ferentz (2002, 2009, 2015)

# ON THE AVERAGE PLAYS YARDS

DOWN	PLATS	TAKDS	AVG.	
First Down	151	724	4.8	
Second Down	115	390	3.4	
Third Down	81	318	3.9	
Fourth Down	3	1	0.3	
101	WA BY QL	JARTERS	;	
QUARTER	IOWA	OP	PONENTS	
First	34		13	
Second	16		15	
Third	12		7	
Fourth	26		24	
ОТ	0		0	
POIN	TS OFF TU	JRNOVE	RS	
lowa	<b>T/O Gaine</b> 10	d Pi	ts Scored 24	

lowa 10 Opponents 6 • Petras matched his career high with three touchdown passes and set a career high with two rushing touchdowns Week 5 at Maryland last season. He became the first Iowa quarterback with multiple passing touchdowns and multiple rushing touchdowns in a game since Brad Banks at Minnesota in 2002.

#### FROM THE ROCKIES

Colorado native Alex Padilla led Iowa to two wins in his first two career starts (27-22 vs. Minnesota in Week 10; 33-23 vs. Illinois in Week 11) during the 2021 season. Padilla went 3-0 as a starter. • Padilla made his first career start Week 10 against Minnesota and passed for career-high 206 yards. He ran for one touchdown (1) and threw for two (72, 27), both career firsts. He was 6-for-17 for 83 yards in his second career start, a Week 11 win against Illinois.

#### THE NEXT GREAT HAWKEYE TIGHT END?

Senior Sam LaPorta returns as Iowa's featured tight end after leading the team in receptions, receiving yards and touchdowns (tied) in 2021. The Illinois native had 53 catches for 670 yards and three touchdowns a season ago.

• LaPorta, who has been named to the John Mackey Award Watch List in each of the past two seasons, led Big Ten tight ends in receptions, yards, yards after catch (299), yards after contact (206) and catches of 15+ yards (18) in 2021.

• LaPorta concluded his junior season with the best game of his career, finishing with seven catches for 122 yards and a touchdown in the Citrus Bowl against Kentucky.

• For his career, LaPorta has 125 catches for 1,407 yards and four touchdowns. He ranks 26th in school history in receiving yards. Amongst Iowa tight ends, LaPorta is the third all-time in career receiving yards.

- 1. Marv Cook 126-1,825
- 2. Scott Chandler 117-1,467
- 3. Sam LaPorta 125-1,407

#### WILLIAMS SQUARED

Iowa has a 1-2 Williams punch in the backfield in 2022 in sophomores Gavin and Leshon Williams. The duo combined to rush for 374 yards on 86 carries during the 2021 season.

• Leshon Williams made his first career start in the season opener against South Dakota State, finishing with 72 yards on 24 carries, which were both career-bests. Leshon Williams is leading the team with 236 yards on 64 attempts in five games. He scored his first career touchdown – from 9 yards out – against Iowa State on Sept. 10 and scored at Rutgers (9/24). He missed the Nevada game due to the passing of his father.

• Gavin Williams has started two games, where he has 88 yards on 29 attempts in five games. He missed the opener because of injury and played sparingly against lowa State.

• Gavin Williams made his first career start in the 2022 Citrus Bowl against Kentucky, where he finished with 98 yards on 16 carries. Leshon Williams, meanwhile, had 10 carries for 42 yards against the Wildcats.

• Gavin and Leshon Williams are not related.

#### THE MAN IN THE MIDDLE

Senior linebacker Jack Campbell returns as the anchor of the Iowa defense after earning secondteam All-America honors by the Football Writers Association of America (FWAA) and Phil Steele in 2021. The Cedar Falls, Iowa, native led the country with 143 tackles, including 57 solo and 86 assists. The total ranks fifth in a single season in school history and were the most by a Hawkeye since Pat Angerer had 145 in 2009.

• Campbell was the first Hawkeye to record 100 tackles in a single season since Josey Jewell, who had 100+ tackles each year from 2015-17. He posted five double-digit tackle performances (11, 18, 17, 16, 14) in 2021. Campbell has a team-high 50 tackles and 2.5 TFL through the first five weeks of the season. He was named the Lott IMPACT Player of the week for his efforts against South Dakota State.

• This season, Campbell is a preseason All-American by Athlon Sports, Phil Steele and The Sporting News. He has also been named to the Butkas Award, Nagurski, Bednarik and Lott IMPACT Trophy Watch Lists. He is also a semifinal candidate for the National Football Foundation's William V. Campbell Trophy.



10

#### 2022 STATISTICAL COMPARISON

	IOWA	OSU
Scoring Average	14.7	48.8
Scoring Defense	9.8	15.7
Rushing Yards	82.2	228.0
Passing Yards	156.5	315.7
Total Offense	238.7	543.7
Rushing Defense	110.7	93.2
Passing Defense	154.0	160.3
Total Defense	264.7	253.5
Punt Return Average	6.8	6.1
KO Return Average	22.8	10.8
Turnover Margin	+4	+1

	71
PRONUNCIATIOI (audio pronunciations availabl	le on website roster)
Head Coach Kirk Ferentz	FAIR-ints
Assistant Coach Brian Ferentz	FAIR-ints
Assistant Coach Brian Ferentz 96 Lucas Amaya	Ah-MAY-ah
94 Yahya Black	WHY-vav
1 Aaron Blom	BLOMB
96 Loff Pourio	PO oo
14 Brody Brecht	BRECK_t
14       Brody Brecht         15       Dallas Craddieth         45       Deontae Craig         73       David Davidkov	
45 Deeptee Craig	
45 Debilde Craig	
73 David Davidkov 17 Brenden Deasfernandes	DAVID-COUGII
17 Brenden Deasternandes	_dee-EZ-Tur-nan-dez
3 Cooper DeJean 56 Nick DeJong	DEE-Jean
56 Nick DeJong	dee-YOUNG
71 Jack Dotzler	DOAT-zler
67 Gennings Dunker	Jennings
44 Luke Elkin	L-kin
69 Tyler Endres	AUN-drez
44       Luke Elkin         69       Tyler Endres         4       Koen Entringer         52       Asher Fahey         19       Graham Friedrichsen         11       Jadon Harroll	_CO-uhn IN-tring-ur
52 Asher Fahey	FAY-hee
19 Graham Friedrichsen	FREED-rick-son
41 Jaden Harrell	HAIR-uhl
27 Jermari Harris	jir-MAR-ee
20 Deavin Hilson	DEV-in
48 Ethan Hurkett	HERK-it
20 Kael Kolarik	nErick
72 Kale Krogh	
5 Joe Labas	LAY-bis
S JUE Labas	luh-SHAY
85 Luke Lachey 49 Andrew Lentsch	
49 Andrew Lentsch	LEIN I-SCII
59 Griffin Liddle	little
42 Denin Limouris      48 Max Llewellyn	
48 Max Liewellyn	IOU-WELL-UN
26       Kaevon Merriweather         53       Michael Myslinski	KAY-vohn
53 Michael Myslinski	miss-LIN-ski
1 Xavier Nwankpa 87 Addison Ostrenga	WAUM-puh
87 Addison Ostrenga	oh-STRAIN-guh
8 Alex Padilla	puh-DEE-ah
40 Turner Pallissard	PAL-is-ard
82 Johnny Pascuzzi	pa-SKEW-zee
9 Jaziun Patterson	JAZZ-ee-un
7 Spencer Petras 38 Monte Pottebaum 89 Nico Ragaini	PEE-tris
38 Monte Pottebaum	POT-uh-bomb
89 Nico Ragaini	ray-guh-EE-knee
30 Quinn Schulte	SHUL-tee
43 Karson Sharar	SHIRE
40 Josef Smith	JOSEPH
86 Steven Stilianos	stil-FF-ahn-os
25 Kelby Telander	TEA-land-ir
42 Zach Twedt	tweet
23 Landyn Van Kekerix	van KECK-ur-x
	dee-AUHN-tae
0 Diante Vines	
21 Kaden Wetjen	
18 Alec Wick	wick
54 Dominic Wiseman	WICE-man
86 Jameson Witte	WHIT-ee

#### TATUM-WOODSON BIG TEN DB OF THE YEAR RETURNS

Senior Riley Moss returns for his final season as a Hawkeye after earning second-team All-America honors by the Football Writers Association of America and third-team All-America honors by the AP.

• The Ankeny, Iowa, native was also named the Tatum-Woodson Big Ten Defensive Back of the Year in 2021 after finishing with 39 tackles and four interceptions in 11 games.

• Moss is the first Big Ten player since Iowa's Desmond King to return to school the season after winning the Tatum-Woodson Defensive Back of the Year honor.

• Moss tied for 14th in the country and fourth in the Big Ten with four interceptions in 2021. Moss had two interceptions returns for touchdowns in Iowa's opening win over Indiana. He is tied for 11th in career interceptions (10-239-3 TDs), is one of three players in program history with three interception returns for touchdowns and ranks second in career interception return yards.

#### **BALL HAWKS**

• Iowa led the country with a school-record 25 interceptions in 2021. The Hawkeyes have 95 interceptions since 2017, more than any team in the country.

• Four Hawkeyes have interceptions this season. DB/CASH Cooper DeJean recorded an interception in three of Iowa's last five games had he has a team-best three interceptions this season. His pick against Iowa State was his first career interception. Senior Terry Roberts had a third-quarter pick against Iowa State (his second career interception) and he had an interception return for a touchdown wiped off the board against Nevada because of a penalty.

• Both DeJean and Kaevon Merriweather had interceptions at Rutgers, Iowa's fourth and fifth picks this season. DeJean returned his interception 45 yards for a pick six. Quinn Schulte had Iowa's sixth interception (his second career pick) at Illinois on Oct. 8.

• In 2021, Moss had two interceptions returned for a touchdown, both in Week 1 against Indiana. LB Jack Campbell returned an interception 32 yards for a touchdown against Illinois in Week 11.

• Iowa has had at least one interception return for a touchdown in each of the last 15 seasons and 20 of the last 22.

#### YEP, THEY'RE FREAKS

Two Hawkeyes -- defensive back Riley Moss and fullback Monte Pottebaum -- have made Bruce Feldman's annual "Freaks" list for the 2022 season.

• Moss, who came in at No. 19, has vertical-jumped 42 inches and broad-jumped 10-8. The Ankeny, lowa, native has clocked 3.85 seconds in the short shuttle time, which is the fastest time in the Ferentz era. It would have been the fastest time at this year's combine (no one has even cracked 3.90 at the combine since 2017).

• Pottebaum, who came it at No. 52, holds a Hawkeye position record with a 3.92 short shuttle time and a 435-pound power clean.

#### **YOUTHFUL HAWKEYES**


Iowa's 2022 roster features 85 underclassmen (55 freshmen and 30 sophomores), which are tied for the 12th most in the nation. Of Iowa's 125 player roster, 68 percent are underclassmen. The Hawkeyes are the second youngest team in the Big Ten.

		CARE	ER SACK	S	
Name	2019	2020	2021	2022	TOTAL
Joe Evans	4	1	7	2	14
Lukas Van Ness			7	3	10
Logan Lee			3	1.5	4.5
John Waggoner	1	0	2	1.5	4.5
Seth Benson		2	2		4
Deontae Craig			1.5	2	3.5
Noah Shannon		0.5	2		2.5
Aaron Graves				2	2
Jack Campbell		1	1		2
Jay Higgins				0.5	0.5
Chris Reames				0.5	0.5



#### HAWKEYES IN THE NFL

Iowa football players have a long tradition of being well prepared for professional football following their college playing careers. Since 2010, 50 Hawkeyes have been selected in the NFL Draft. Today, 45 Hawkeyes are on NFL rosters as of Oct. 16.



C.J. Beathard, Jacksonville Jaguars Dane Belton, New York Giants Shaun Beyer, Green Bay Packers (PT) Austin Blythe, Seattle Seahawks Ike Boettger, Buffalo Bills (IR) Coy Cronk, Jacksonville Jaguars (PT) Carl Davis, New England Patriots James Daniels, Pittsburgh Steelers A.J. Epenesa, Buffalo Bills Noah Fant, Seattle Seahawks James Ferentz, New England Patriots Jake Gervase, Los Angeles Rams Chauncey Golston, Dallas Cowboys Tyler Goodson, Green Bay Packers (PT) Matt Hankins, Atlanta Falcons (PT) Jack Heflin, Green Bay Packers (PT) Parker Hesse, Atlanta Falcons T.J. Hockenson, Detroit Lions Amani Hooker, Tennessee Titans Micah Hyde, Buffalo Bills (IR) Desmond King, Houston Texas George Kittle, San Francisco 49ers Christian Kirksey, Houston Texans Casey Kreiter, New York Giants Alaric Jackson, Los Angeles Rams Josh Jackson, Pittsburgh Steelers (PT) Josey Jewell, Denver Broncos Jaleel Johnson, Atlanta Falcons (PT) Jack Koerner (FA) Tyler Linderbaum, Baltimore Ravens Greg Mabin (FA) Anthony Nelson, Tampa Bay Buccaneers Matt Nelson. Detroit Lions Ben Niemann, Arizona Cardinals Nick Niemann, San Diego Chargers Daviyon Nixon, Carolina Panthers Michael Ojemudia, Denver Broncos (IR) Riley Reiff, Chicago Bears Mekhi Sargent, Jacksonville Jaguars (PT) Brandon Scherff, Jasonville Jaguars Caleb Shudak, Tennessee Titans (PUP) Brandon Smith, Dallas Cowboys (PT) Ihmir Smith-Marsette, Chicago Bears Geno Stone, Baltimore Ravens Zach ValValkenburg, Los Angeles Rams (PT) Barrington Wade (FA) Kristian Welch, Baltimore Ravens Tristian Wirfs, Tampa Bay Buccaneers



Melbourne, Australia, native Tory Taylor returns for his third season as Iowa's punter after ranking fourth in the Big Ten, averaging 46.1 yards per punt in 2021. The two-time Ray Guy Award semifinalist led the Big Ten and ranked second nationally with 80 punts. He had 27 punts of 50 or more yards, including a career-long 69-yard punt at Iowa State in Week 2. Thirty-nine of his punts were downed inside the 20.

• Taylor is a preseason All-American by Athlon Sports and a Ray Guy Award Watch List honoree leading into the 2022 season.

• Last season, Iowa owned the field position battle in each of its 10 wins. The Hawkeyes averaged 20-plus yards better in field position three times (+20 vs. Penn State; +22 at Maryland; +22 at Iowa State).

• Taylor recorded three of the top nine single-game punting averages in the Ferentz era. Iowa's Week 2 punting average of 51.1 ranked No. 3 all-time in the Ferentz era. Its Week 1 punting average of 49.5 ranked No. 7 and the 49.0 average Week 8 tied for ninth.

• Taylor was Big Ten Co-Special Teams Player of the Week following lowa's win at Iowa State. He averaged 51.1 yards on eight punts. Five of his punts were downed inside the 20, while Iowa State had just one punt return. His 47.3 average in 2022 is leading the Big Ten and ranks fifth nationally.

• In Iowa's 23-20 win over No. 4 Penn State, Taylor punted nine times, dropping six inside the 20, five inside the 10 and three punts inside the five.

#### **DUAL SPORT HAWKEYE**

Redshirt freshman wide receiver Brody Brecht is one of 15 players in the FBS that is a football/baseball dual-sport athlete. The Ankeny, Iowa, native was a Collegiate Baseball Freshman All-American in 2022 as a right-handed pitcher. Brecht, who has a 100+ mile per hour fastball, went 1-3 with a 3.18 ERA with 44 strikeouts over 22 2/3 innings.

#### **BIG TEN BOWL GAMES SINCE 2001**

• The Hawkeyes have been bowl eligible 20 times in the last 21 seasons. Iowa accepted an invitation to the 2020 Music City Bowl, but the game was canceled due to the COVID-19 pandemic.

• Iowa head coach Kirk Ferentz is one bowl win shy of tying Joe Paterno (10) for most bowl wins as a member of the Big Ten Conference. Ferentz has a 9-9 bowl record. His nine bowl wins tie Barry Alvarez for second in Big Ten history.

• Seventeen coaches have won 10 or more bowl games in their career. Among active coaches, only Nick Saban (17), Mack Brown (14), Kyle Whittingham (11), Mike Gundy (11) and Dabo Swinney (11) have more bowl wins than Ferentz.

• Since the 2001 season, only Ohio State (12) and Wisconsin (11) have more bowl wins (including FCS Playoffs and the BCS championship game), than Iowa. Iowa is 17-16-1 all-time in bowl games. The following are the records for Big Ten teams in bowl games since 2001:

Team	Record	Pct.	Team	Record	Pct.
Rutgers	6-4	.600	Penn State	8-9	.471
Ohio State	12-9	.571	Purdue	5-6	.454
Wisconsin	11-9	.550	Nebraska	6-8	.429
Maryland	6-5	.545	Northwestern	5-7	.417
Michigan State	8-7	.533	Illinois	2-4	.333
Minnesota	8-7	.533	Michigan	4-13	.235
IOWA	9-9	.500	Indiana	0-4	.000

CAREER DOUBLE DIGIT TACKLE GAMES					
Name	2019	2020	2021	2022	TOTAL
Jack Campbell			5	4	9
Seth Benson		1	5	2	8
Cooper DeJean				1	1



#### NATIONAL RANKINGS

AP Poll	Coaches Poll
Week 6	Week 6
1. Georgia (31)	1. Georgia (43)
2. Ohio State (17)	2. Ohio State (17)
3. Tennessee (15)	3. Michigan (1)
4. Michigan	4. Tennessee
5. Clemson	5. Clemson
6. Alabama	6. Alabama
7. Ole Miss	7. Ole Miss
8. TCU	8. TCU
9. UCLA	9. Oregon
10. Oregon	10. UCLA
11. Oklahoma State	11. Oklahoma State
12. USC	12. USC
13. Wake Forest	13. Wake Forest
14. Syracuse	14. Syracuse
15. Utah	15. Utah
16. Penn State	16. Penn State
17. Kansas State	17. Kansas State
18. Illinois	18. Kentucky
19. Kentucky	19. Cincinnati
20. Texas	20. Illinois
21. Cincinnati	21. Texas
22. North Carolina	22. North Carolina
20. Texas	20. Illinois
22. North Carolina	22. North Carolina
23. NC State	23. NC State
24. Miss. State	24. Miss. State
25. Tulane	25. Tulane

#### HAWKEYES IN THE POLLS

Date	АР	СР	S16	CFP
Pre.	RV (28)	RV (26)	RV	
9/6		RV (30)		
9/11				
9/18				
9/25				
10/2				
10/9				
10/16				
10/23				

AP=Associated Press; CP=Coaches; S16=Super 16; CFP=College Football Poll

#### **IOWA IN OVERTIME**

lowa holds a 7-5 record in overtime games. Iowa won its first overtime contest, defeating Penn State 26-23 on Nov. 4, 2000, in State College, Pa. The Hawkeyes are 3-4 in single overtime, 3-0 in double overtime and 1-1 in triple overtime. Iowa is 2-2 in overtime in Kinnick Stadium and 5-3 in overtime road games. Following are Iowa's overtime games:

#### **TROPHY COLLECTION**

lowa fell 10-7 to lowa State in its first trophy game of the 2022 season. It was the Hawkeyes' first loss to the Cyclones since 2014. Iowa is 25-8 in its last 33 trophy games (includes bowl games and conference championships).

Iowa is 22-7 in its last 29 rivalry trophy games (Iowa State, Minnesota, Nebraska, Wisconsin).
Last season, the Hawkeyes defeated Nebraska, 28-21, to capture the Heroes Trophy for the seventh straight year. Iowa retained possession of Floyd of Rosedale with a 27-22 win against Minnesota on Nov. 13. The Hawkeyes lost possession of the Heartland Trophy on Oct. 30 at Wisconsin. The Hawkeyes defeated No. 9 Iowa State, 27-17, on Sept. 11, 2021, to win the Iowa Corn Cy-Hawk Series game for the sixth consecutive time.

Trophy	Opponent Date	Result	Streak
Cy-Hawk	at Iowa State 9/10/22	L, 7-10	Iowa State-1
Heartland	at Wisconsin 10/30/21	L, 7-27	Wisconsin-1
Floyd of Rosedale	vs. Minnesota 11/13/21	W, 27-22	lowa-7
Heroes	vs. Nebraska 11/26/21	W, 28-21	lowa-7

#### IN THE RANKINGS

• Iowa has been ranked in the AP Top 25 at least once in each of the last seven seasons, the third-longest streak in school history.

• Iowa finished the 2021 season ranked 23rd in the coaches' poll and 23rd in the AP poll. It marked the 26th time in program history that Iowa finished the season ranked in the top 25. Iowa has finished ranked 15th or better in the AP poll six times in 23 completed seasons under head coach Kirk Ferentz.

• These are Iowa's most recent wins versus nationally ranked opponents:

Home:	23-20 over #4 Penn State 10/9/21 34-6 over #17 Indiana 9/4/21
	28-7 over #25 Wisconsin 12/12/20
Road:	27-17 over #9 Iowa State, 9/11/21
	40-10 over #20 Northwestern, 10/17/15
	10-6 over #18 Wisconsin, 10/3/15
Neutral:	49-24 over #22 USC, Holiday Bowl, 12/27/19
	27-22 over #18 Mississippi State, Outback Bowl, 1/1/19
	27-24 over #12 Missouri, Insight Bowl, 12/28/10

#### **CELEBRATING #300**

The Hawkeyes' 30-7 win against Kent State on Sept. 18, 2021, was their 300th win at Kinnick Stadium since the stadium opened in 1929. The first game played at Kinnick Stadium was Oct. 5, 1929, a 46-0 Hawkeye win against Monmouth. Iowa's 100th win at Kinnick was a 31-19 victory over Arizona on Oct. 4, 1969. The 200th win at Kinnick Stadium was a 44-19 victory against Miami, Ohio, on Sept. 8, 2001. Iowa became the seventh Big Ten school to celebrate at least 300 wins in its home stadium.

100-YARD PERFORMANCES   2022 HAWKEYES						
<b>TE SAM LAP DATE</b> 1/1/22	ORTA (2) OPPONENT vs. Kentucky	REC 7	<b>YDS</b> 122	TDs 1	LONG 36	
10/8/22	at Illinois	9	100	0	32	
<b>RB KALEB JC</b> DATE 9/17/22	DHNSON (1) OPPONENT vs. Nevada	RUSH 7	<b>YDS</b> 103	TDs 2	<b>LONG</b> 55	



# **2022 IOWA STATISTICS**

CATEGORY	INDIVIDUAL	STAT	<b>BIG TEN</b>	NCAA
Blocked Kicks	Lukas Van Ness	2	1	2
FG Percentage	Drew Stevens	.857	1	33
Total Tackles	Jack Campbell	10.5	1	10
Total Interceptions	Cooper DeJean	3	2	10
Interceptions Per Game	Cooper DeJean	0.5	2	11
Punting	Tory Taylor	46.0	2	5
Forced Fumbles	Riley Moss	.33	3	9
Fumbles Recovered	Kaevon Merriweather	1	5	47
Punt Returns	Arland Bruce VI	5.8	5	43
Passes Defended	Cooper DeJean	1.3	6	19
FG p/game	Drew Stevens	1.00	6	61
Combined KR Yards	Kaleb Johnson	153	9	94
Receptions p/game	Sam LaPorta	5.0	10	69
Sacks	Lukas Van Ness	0.50	10	76
Passing Yds. p/comp.	Spencer Petras	10.79	11	95
Completions p/game	Spencer Petras	14.50	12	95
Passing Yards	Spencer Petras	939	13	106
Passing Yards p/game	Spencer Petras	156.5	13	103
Yards per pass att.	Spencer Petras	5.83	13	115
<b>Completion Percentage</b>	Spencer Petras	.540	14	112
Passing Efficiency	Spencer Petras	103.4	14	118
Total Offense	Spencer Petras	140.8	14	114
Receiving Yards p/game	Sam LaPorta	46.3	17	195
Rush Yards p/carry	Leshon Williams	3.69	17	139
Rush Yards p/game	Leshon Williams	47.2	17	164
Rushing Touchdowns	Kaleb Johnson	3	22	156

CATEGORY (TEAM)	STAT	<b>BIG TEN</b>	NCAA
Defensive Touchdowns	2	1	7
Passing Yards Allowed	154.0	2	3
Red Zone Defense	.733	2	13
Scoring Defense	9.8	2	3
Team Passing Eff. Defense	97.20	2	2
Kickoff Return Defense	16.00	2	12
Passes Intercepted (Off.)	3	2	17
Turnover Margin	0.67	3	26
Turnovers Lost	6	3 3 3 3 3 3 3 4	19
Fewest Penalty Yards p/game	40.17	3	16
Blocked Kicks	2	3	13
Fewest Penalties	30	3	15
Punt Return Defense	2.54	3	15
Kickoff Returns	22.82	4	30
Fewest Penalties p/game	5	4	20
First Down Defense	99	4	12
Net Punting	42.20	4	14
Tackles for Loss	6.2	4	46
Total Defense	265.0	5	7
Fumbles Lost	3	5 6	26
Fumbles Recovered	4	7	59
Winning Percentage	0.500	8	65
Rushing Defense	111.0	8	24
Third Down Conv. Defense	.327	8	30
Team Sacks	2.17	9	60
Fourth Down Conv. Defense	.636	10	102
Passing Yards p/comp.	10.79	11	106
Punt Returns	6.08	11	90
Time of Possession	27:44	12	113
Sacks Allowed	3.00	13	109
Tackles for Loss Allowed	6.67	13	109
Completion Percentage	.537	14	119
Team Passing Efficiency	102.76	14	126
Third Down Conversion	.296	14	124
First Downs Offense	80	14	131
Passing Offense	156.5	14	120
Red Zone Offense	.667	14	126
Scoring Offense	14.7	14	127
Total Offense	238.7	14	131
Rushing Offense	82.2	14	127

# **BIG TEN PERFECTION**

University of Iowa head coach Kirk Ferentz has twice navigated the Big Ten regular season schedule with an undefeated record. The Hawkeyes were 8-0 in 2002 and shared the Big Ten championship with Ohio State. The Hawkeyes were 8-0 in 2015, winning the Big Ten West Division title.

• Since 1954, when the conference schedule expanded to seven games, only six Big Ten coaches, including Ferentz, have multiple undefeated Big Ten seasons.

Coach (School)	Record	Year
Duffy Daugherty (MSU)	7-0	1965
Duffy Daugherty (MSU)	7-0	1966
Kirk Ferentz (Iowa)	8-0	2002
Kirk Ferentz (Iowa)	8-0	2015
Woody Hayes (OSU)	7-0	1954
Woody Hayes (OSU)	7-0	1957
Woody Hayes (OSU)	7-0	1968
Woody Hayes (OSU)	7-0	1970
Woody Hayes (OSU)	8-0	1975
Urban Meyer (OSU)	8-0	2012
Urban Meyer (OSU)	8-0	2013
Urban Meyer (OSU)	8-0	2014
Bo Schembechler (Michigan)	8-0	1971
Bo Schembechler (Michigan)	8-0	1980
Bo Schembechler (Michigan)	8-0	1989
Jim Tressel (OSU)	8-0	2002
Jim Tressel (OSU)	8-0	2006

#### BACK ON CAMPUS

Seven former players are on the University of Iowa football staff in 2022.

• Brian Ferentz, a three-year letterman from 2003-05, is in his 11th year on staff, his sixth as offensive coordinator and first as quarterbacks coach.

• LeVar Woods, a three-year letterman from 1998-2000, is in his 15th season on the lowa staff. Woods was named special teams coordinator in 2017. He coached tight ends from 2015-17 and linebackers from 2012-14. He rejoined the program as an administrative assistant in 2008.

• Kelvin Bell joined the Iowa program as a defensive lineman in 2000, but had his career cut short due to injury. He returned to the program as a graduate assistant and served as director of on-campus recruiting from 2012-13. He was named recruiting coordinator and defensive assistant coach in February, 2016, and was named defensive line coach in 2019.

• Ladell Betts joined the Iowa coaching staff as running backs coach in 2021. Betts is the second leading rushing in Iowa football history, rushing for 3,686 yards from 1998-2001. He is the only running back in school history to lead the team in rushing four straight years.

• Abdul Hodge joined the staff as tight end/fullback coach in 2022. The three-time All-Big Ten linebacker lettered for the Hawkeyes from 2002-05, leading the team to 38 wins, two Big Ten titles and four straight January bowl games. Hodge ranks third all-time in career tackles (453).



# 2022 HONORS

#### Kirk Ferentz Dodd Trophy Watch List

····

# Seth Benson

Butkas Award Watch List Phil Steele Preseason Second-Team All-Big Ten Athlon Sports Preseason Second-Team All-Big Ten

#### Jack Campbell

Butkas Award Watch List Nagurski Watch List Bednarik Award Watch List Lott IMPACT Trophy Watch List Associated Press Preseason First-Team All-America Athlon Sports Preseason First-Team All-America Phil Steele Preseason First-Team All-America The Sporting News Preseason First-Team All-America Phil Steele Preseason First-Team All-Big Ten Athlon Sports Preseason First-Team All-Big Ten Big Ten Preseason Honors List No. 71 on ESPN's top-100 Players for 2022 Lott Trophy Player of the Week - Sept. 7 NFF William V. Campbell Trophy Semifinalist

#### **Connor Colby**

Phil Steele Preseason Second-Team All-Big Ten Athlon Sports Preseason Fourth-Team All-Big Ten

Joe Evans

Phil Steele Preseason Fourth-Team All-Big Ten

Jestin Jacobs

Butkas Award Watch List

#### Sam LaPorta

Mackey Award Preseason Watch List Athlon Sports Preseason Fourth-Team All-America Athlon Sports Preseason Third-Team All-America Phil Steele Preseason First-Team All-Big Ten Athlon Sports Preseason First-Team All-Big Ten

#### Logan Lee

Athlon Sports Preseason Second-Team All-Big Ten

#### Kaevon Merriweather

Athlon Sports Preseason Fourth-Team All-Big Ten Big Ten Co-Defensive Player of the Week - Sept. 26

#### **Riley Moss**

Paycom Jim Thorpe Award Watch List Bednarik Award Watch List Nagurski Watch List Lott IMPACT Trophy Watch List Associated Press Preseason First-Team All-America Phil Steele Preseason First-Team All-America Athlon Sports Preseason First-Team All-America The Sporting News Preseason First-Team All-America Walter Camp Preseason Second-Team All-America Phil Steele Preseason First-Team All-America Phil Steele Preseason First-Team All-Big Ten Athlon Sports Preseason First-Team All-Big Ten No. 52 on ESPN's top-100 Players for 2022 • Former Hawkeyes Jason Manson and Sam Brincks lead Iowa's player development unit. Manson, the Hawkeyes' director of player development, was a two-year letterman as a quarterback and wide receiver in 2005 and 2006. Brincks is the assistant director of player development and a 2018 Iowa graduate. He played defensive tackle for the Hawkeyes from 2015-18.

### HAWKEYE GRADUATES

Iowa has six student-athletes on its current roster that have earned their degrees. The graduates include: Matt Fagan (Public Health), Riley Moss (Sport and Recreation Management), Turner Pallissard (Business), Spencer Petras (Interdepartmental Studies), Nico Ragaini (Sport and Recreation Management) and Steven Stilianos (Lafayette, Engineering).

## MR. & MRS. LEE

Junior defensive lineman Logan Lee proposed to longtime girlfriend Tori Verbeck on Dec. 30 at a Citrus Bowl event in Orlando, Florida. The couple was married on July 3 in Geneseo, Illinois.

## HAWKEYE LEGACIES

• Iowa has five players on its 2022 roster whose father played for the Hawkeyes: LB Eric Epenesa (Epenesa, 1997), DE Joe Evans (Spence, 1989), DB Thomas Hartlieb (Jim, 1989-92), (John, 1985), LB Jayden Montgomery (Jerry, 1998-02) and LS Liam Reardon (Bill).

• Epenesa is one of two players whose brothers played at Iowa: Eric (A.J. 2017-19) and FB Johnny Plewa (Macon in 2013-15).

• RB Max White is the great, great grandson of Max Hawkins, a member of University of Iowa's famed 'Ironmen" team in 1939 that included Iowa Heisman Trophy winner Nile Kinnick.

# 2022 PLAYER COUNCIL

Twenty-three players -- 12 seniors, six juniors and five sophomores -- are on the 2022 Player Council. The purpose of the group is to assist in formulating policies and being involved in team decision-making throughout the year. Players were selected following coaching staff and player input.

The 12 seniors include Seth Benson, Jack Campbell, Joe Evans, Sam LaPorta, Kaevon Merriweather, Riley Moss, Spencer Petras, Monte Pottebaum, Nico Ragaini, Terry Roberts, Noah Shannon and John Waggoner. Junior members of the group include Kyler Fisher, Jermari Harris, Jay Higgins, Logan Lee, Alex Padilla and Tory Taylor. Sophomore members are Arland Bruce, IV, Connor Colby, Cooper DeJean, Mason Richman and Gavin Williams.

# IOWA FOOTBALL AND THE NFL

• The Hawkeyes have had 206 former players in the NFL since 1999, Kirk Ferentz's first year as head coach (81 draft picks/125 free agents).

• Iowa and Florida lead all schools with five offensive tackles currently active in the NFL.

• Iowa is tied with Miami, Florida, Notre Dame, Penn State and Stanford with the most tight ends active in the NFL (4).

• At least one Iowa Hawkeye has been selected in every NFL Draft since 1978 (44 consecutive years).

• Iowa has had 11 First Round NFL Draft picks under head coach Kirk Ferentz.

• Two former Hawkeyes -- Jake Gervase and Alaric Jackson -- were members of the Los Angeles Rams' 2022 Super Bowl champion team.



#### **Spencer Petras**

Johnny Unitas Golden Arm Award Watch List

#### Noah Shannon

Athlon Sports Preseason Fourth-Team All-Big Ten

#### **Tory Taylor**

#### Ray Guy Award Watch List

Athlon Sports Preseason Second-Team All-America Phil Steele Preseason Fourth-Team All-Big Ten Athlon Sports Preseason Second-Team All-Big Ten Big Ten Special Teams Player of the Week - Sept. 4 Ray's 8 List - Sept. 4 Ray's 8 List - Sept. 19 Big Ten Special Teams Player of the Week - Sept. 26

#### Lukas Van Ness

Athlon Sports Preseason Fourth-Team All-Big Ten Big Ten Special Teams Player of the Week - Sept. 12

#### **Gavin Williams**

Athlon Sports Preseason Fourth-Team All-Big Ten

• OT Tristan Wirfs earned first-team All-Pro and was a Pro Bowl selection in 2021.

• TE T.J. Hockenson (eighth overall, Detroit) and TE Noah Fant (20th overall, Denver) became the first tight ends from the same school to be drafted in the first round of a single NFL Draft (2019).

• OL Brandon Scherff (Washington) was named first-team All-Pro in 2020. TE T.J. Hockenson (Detroit), TE George Kittle (San Francisco) and Scherff (Washington) were named to the 2020 Pro Bowl.

• TE George Kittle (San Francisco) was a first-team All-Pro in 2019. OL Marshal Yanda (Baltimore) was named second-team All-Pro that same season.

• DB Desmond King (Los Angeles Chargers), LS Casey Kreiter (Denver), TE George Kittle (San Francisco), and OL Marshal Yanda (Baltimore) were named All-Pro in 2018.

• Over the past 23 years, 199-of-238 (84 percent) of Iowa's senior starters have been drafted in the NFL or signed NFL free agent contracts.

• Over the past 14 years, Iowa has had 53 NFL Draft picks, the third most in the Big Ten -- Ohio State (83), Michigan (63), Wisconsin (52).

• Iowa has had eight first round picks in the last 12 NFL drafts -- OL Bryan Bulaga, 2010; DE Adrian Clayborn, 2011; OL Riley Reiff, 2012; OL Brandon Scherff, 2015, TE T.J. Hockenson, TE Noah Fant, 2019; OL Tristan Wirfs, 2020; OL Tyler Linderbaum, 2022.

• Iowa had six players drafted in the 2012 NFL Draft, which tied for the most in the Big Ten and tied for fourth in the country.

• Former Hawkeye Marshal Yanda (Baltimore OL) was an eight-time Pro-Bowler (2011-16, 2018, 2019) and was named NFL All-Pro in 2011, 2012, 2014, 2015, 2016, 2018, 2019. He retired following the 2019 season.

• In NFL 2011 regular season statistics, former Hawkeye linebackers Chad Greenway (Minnesota) and Pat Angerer (Indianapolis) finished third and fourth, respectively, in tackles. Greenway was named to the Pro Bowl in 2012 and 2013.

• Three former Hawkeyes were involved in the 2012 Super Bowl. DB Tyler Sash played for the Super Bowl champion New York Giants, while LB Jeff Tarpinian was on the injured reserve roster of the New England Patriots. Former Iowa center Brian Ferentz, now is his 11th year on staff and sixth as Iowa's offensive coordinator, was New England's tight ends coach.

• Former Iowa DB Sean Considine and OL Marshal Yanda won Super Bowl rings with the 2012 Baltimore Ravens in the 2013 Super Bowl.

• Former Iowa LB James Morris (injured reserve) earned a Super Bowl ring with the New England Patriots in 2015. Former TE Tony Moeaki played for the Seattle Seahawks in the same game.

• Former center James Ferentz was a member of the 2016 Super Bowl champion Denver Broncos.

• Former DT Jonathan Babineaux played for the Atlanta Falcons in Super Bowl LI. Former DE Adrian Clayborn and former DB Charles Godfrey were on the Atlanta injured reserve roster.

• Former OL Cole Croston was on the New England Patriots roster in Super Bowl LII. Former C James Ferentz and WR Riley McCarron were on the Patriots practice squad.

• Former DL Adrian Clayborn (active), OL James Ferentz, WR Riley McCarron (injured reserve), and OL Cole Croston (practice squad) earned Super Bowl rings as members of the New England Patriots in Super Bowl LIII.

• Former LB Anthony Hitchens and LB Ben Niemann played for the Super Bowl champion Kansas City Chiefs in 2020. Former QB C.J. Beathard, TE George Kittle, and OL Ross Reynolds were on the NFC Champion San Francisco 49ers.

• Former OL Tristan Wirfs was the starting right tackle as a rookie for the 2021 Super Bowl champion Tampa Bay Buccaneers. Former DL Anthony Nelson was a reserve defensive end for the Bucs. Former LB Ben Niemann and LB Anthony Hitchens were on the AFC Champion Kansas City Chiefs.

• Entering the 2022 season, every lowa senior starting tight end (16) under Kirk Ferentz has been drafted in the NFL or signed by an NFL team. The NFL has employed 18 lowa tight ends since 1999 (11 drafted/7 free agents).

• All 11 members of Iowa's starting defensive unit in 2008 were either drafted or signed to NFL free agent contracts following the draft.

#### HAWK TALK WITH KIRK FERENTZ

Head coach Kirk Ferentz is featured on "Hawk Talk with Kirk Ferentz" each week during the regular season. The radio call-in show is hosted by Gary Dolphin, the play-by-play voice of the Iowa Hawkeyes. The show airs live each Wednesday from 6:30-8:30 p.m. (CT) from VUE Rooftop at the Hilton Garden Inn in Iowa City. Fans can attend shows in person, listen live on the Hawkeye Radio Network or watch on KCRG 9.2.

The Nov. 16 show will be moved to Nov. 15 because of the men's basketball game at Seton Hall.

#### **IOWA PROGRAM NOTES**

• The Hawkeyes earned bowl eligibility in 20 of the last 21 seasons. Iowa is 9-9 in bowl games since 2001. Only Ohio State (12) and Wisconsin (11) have more bowl wins among Big Ten teams since 2001. The Hawkeyes are 17-16-1 in 34 bowl games. Iowa has won five January bowl games under Ferentz.

• Iowa is the only school to have two head football coaches since 1979. Hayden Fry took over prior to the 1979 season and coached through the 1998 season, posting a record of 143-89-6. Current coach Kirk Ferentz (181-113) replaced Fry and completed his 23rd season in 2021. Ferentz also served as Iowa's offensive line coach from 1981-89 under Fry.

• Iowa won the Big Ten West Division title in 2021 and made its second appearance in the Big Ten Championship game. The Hawkeyes played in the Big Ten title game for the first time in program history on Dec. 5, 2015. Iowa earned Big Ten Conference championships in 2002 and 2004 and placed second in 2009. Iowa (8-0, 2002; 8-0, 2015) is one of three Big Ten teams to post a perfect mark in conference play since 1998 (BCS era), joining Michigan State (1) and Ohio State (5).

• Iowa has ranked in the top 10 in the final Associated Press and CNN/ USA Today coaches polls five times since 2002, including a ranking of seventh in both polls at the conclusion of the 2009 season. Iowa ranked eighth in 2002, 2003 and 2004. The Hawkeyes finished 2015 ranked ninth in the AP poll and 10th in the USA Today Coaches Poll. In the Big Ten, only Ohio State has more top 10 finishes since 2002. • Since 1936 when the first AP poll was released, Iowa has appeared in the poll 354 times, the fifth highest total in the Big Ten (Ohio State, Michigan, Wisconsin, and MSU). Iowa has been the top-ranked team in the country 11 times.

• Iowa set a school record with 12 wins in 2015. The Hawkeyes won 11 games in 2002 (11-2), and 2009 (11-2). In 2009, Iowa started 9-0 and won 10 regular season games for just the fourth time in school history.

• lowa won 10 or more games in three consecutive years (2002-04) for the first time in school history.

• Kirk Ferentz has been named Big Ten Coach of the Year four times (2002, 2004, 2009, 2015) and was named National Coach of the Year in 2002 and 2015. Only Michigan's Bo Schembechler (6) has more conference coach of the year honors. Iowa's Hayden Fry and Penn State's Joe Paterno both won the award three times.

• Iowa has had 11 individual national award winners under head coach Kirk Ferentz. They include Brad Banks (2002 Davey O'Brien, Top Quarterback; 2002 Associated Press National Player of the Year); Dallas Clark (2002 Mackey, Top Tight End); Nate Kaeding (2002 Groza, Top Kicker); Robert Gallery (2003 Outland, Top Lineman); Shonn Greene (2008 Doak Walker, Top Running Back); Brandon Scherff (2014 Outland, Top Lineman), Desmond King (2015 Jim Thorpe), Josey Jewell (2017 Lott IMPACT), T.J. Hockenson (2018, Mackey, Top Tight End), Tyler Linderbaum, (Rimington, Top Center).

• Iowa's offensive line earned the Joe Moore Award in 2016, an honor bestowed upon the top offensive line unit in the country.

• Iowa's football record in the 2000 decade was 80-45 (.640), a record that ranks as the best decade in Iowa football history, based on total wins. Iowa posted a record of 77-40-4 (.652) during the 1980's and the Hawkeyes were 62-53-2 (.538) in the 1990's. Iowa was 81-49 (.623) from 2010-19.

• Iowa had 47 wins from 2015-19, the most of any five-year period in school history.





# **Team Results**

	Date	Opponent		Score	Overall	Conf	Time	Attend
	09/03/2022	South Dakota St.	W	7-3	1-0	0-0	3:33	69250
	09/10/2022	lowa St.	L	7-10	1-1	0-0	3:12	69250
	09/17/2022	Nevada	W	27-0	2-1	0-0	6:59	69250
*	09/24/2022	at Rutgers	W	27-10	3-1	1-0	3:11	53117
*	10/01/2022	Michigan	L	14-27	3-2	1-1	3:10	69250
*	10/08/2022	at Illinois	L	6-9	3-3	1-2	3:41	44910





# Team Statistics

IOWA	OPF
88	59
14.7	9.8
24	10
80	99
32	48
39	45
9	6
493	664
681	809
188	145
188	219
2.6	3.0
82.2	110.7
5	2
940	924
87-162-3	115-196-6
5.8	4.7
10.8	8.0
156.7	154.0
2	3
1433	1588
350	415
4.1	3.8
238.8	264.7
11-251	6-96
13-79	13-33
6-78	3-35
22.8	16.0
6.1	2.5
13.0	11.7
7-3	8-4
	37-289
	48.2
	41-1690
	41.2
	38.2
	21-1247
	59.4
	38.4
	32:37
24/81	37/98
<b>24/81</b> 30%	<b>32/98</b> 33%
	88         14.7         24         80         80         32         32         39         9         493         80         493         11.1251         11.251         11.251         11.251         11.251         11.251         11.251         11.251         11.251         11.251         11.251         11.251





# 2022-23 Iowa Football Overall Team Statistics All games

	IOWA	OPP
4rd-down pct	0%	64%
Sacks by-Yards	13-82	18-133
Misc Yards	0	0
Touchdowns scored	9	5
Field goals - attempts	7-10	8-9
On-Side kicks	0-0	0-0
Red-zone scores	(8-12) 67%	(11-15) 73%
Red-zone touchdowns	(4-12) 33%	(5-15) 33%
PAT-attempts	(9-9) 100%	(5-5) 100%
2-point conversion-attempts	(0-0) 0%	(0-0) 0%
Attendance	277000	98027
Games / Avg per game	4/69250	2/49014
Neutral site games	-	0/0

# Score by Periods

Team	1st	2nd	3rd	4th	ОТ	тот
lowa	34	16	12	26	0	88
Opponents	13	15	7	24	0	59





# Rushing

Player	gp	att	gain	loss	net	avg	td	lg	avg/g
Leshon Williams	5	64	246	10	236	3.7	2	21	47.2
Kaleb Johnson	6	50	248	16	232	4.6	3	55	38.7
Spencer Petras	6	30	49	143	-94	-3.1	0	16	-15.7
Gavin Williams	5	29	97	9	88	3.0	0	14	17.6
Jaziun Patterson	1	6	20	0	20	3.3	0	6	20.0
Monte Pottebaum	6	3	6	0	6	2.0	0	3	1.0
Arland Bruce IV	6	3	15	4	11	3.7	0	11	1.8
Team	6	3	0	6	-6	-2.0	0	0	-1.0
Total	6	188	681	188	493	2.6	5	55	82.2
Opponents	6	219	809	145	664	3.0	2	23	110.7

# **Punt Returns**

Player	no.	yds	avg	td	lg
Arland Bruce IV	12	70	5.8	0	25
Reggie Bracy	1	9	9.0	0	9
Total	13	79	6.1	0	25
Opponents	13	33	2.5	0	13

#### Interceptions

Player	no.	yds	avg	td	lg
Cooper DeJean	3	45	15.0	1	45
Kaevon Merriweather	1	33	33.0	0	33
Terry Roberts	1	0	0.0	0	0
Quinn Schulte	1	0	0.0	0	0
Total	6	78	13.0	1	45
Opponents	3	35	11.7	0	17

# Passing

Player	gp	effic	comp-att-int	pct	yds	td	lg	avg/g
Spencer Petras	6	103.5	87-161-3	54.0	940	2	46	156.7
Team	6	0.0	0-1-0	0.0	0	0	0	0.0
Total	6	102.8	87-162-3	53.7	940	2	46	156.7
Opponents	6	97.2	115-196-6	58.7	924	3	34	154.0

#### **Kick Returns**

Player	no.	yds	avg	td	lg
Kaleb Johnson	6	153	25.5	0	42
Riley Moss	4	93	23.3	0	31
Gavin Williams	1	5	5.0	0	5
Total	11	251	22.8	0	42
Opponents	6	96	16.0	0	32

# Receiving

Player	gp	no.	yds	avg	td	lg	avg/g
Sam LaPorta	6	30	279	9.3	0	42	46.5
Arland Bruce IV	6	14	151	10.8	1	27	25.2
Nico Ragaini	4	13	155	11.9	0	46	38.8
Luke Lachey	6	9	157	17.4	1	34	26.2
Gavin Williams	5	6	40	6.7	0	32	8.0
Leshon Williams	5	5	50	10.0	0	15	10.0
Brody Brecht	6	3	42	14.0	0	19	7.0
Monte Pottebaum	6	2	20	10.0	0	17	3.3
Keagan Johnson	1	2	11	5.5	0	7	11.0
Alec Wick	5	2	31	15.5	0	17	6.2
Kaleb Johnson	6	1	7	7.0	0	7	1.2
Total	6	87	940	10.8	2	46	156.7
Opponents	6	115	924	8.0	3	34	154.0

# **Fumble Returns**

Player	no.	yds	avg	td	lg
Seth Benson	1	0	0.0	0	0
Logan Klemp	1	0	0.0	0	0
Kaevon Merriweather	1	0	0.0	1	0
Jack Campbell	1	0	0.0	0	0
Total	4	0	0.0	1	0
Opponents	3	5	1.7	0	5





# 2022-23 Iowa Football **Individual Statistics** All games

Scoring										Total Offens	е
				PA	١T					Player	
Player	td	fg	kick	rush	rcv	pass	dxp	saf	pts	Spencer Petr	as
Drew Stevens	-	6-7	8-8	-	-	-	-	-	26	Leshon Willia	m
Kaleb Johnson	3	-	-	-	-	-	-	-	18	Kaleb Johnso	n
Leshon Williams	2	-	-	-	-	-	-	-	12	Gavin Willian	ns
Kaevon Merriweather	1	-	-	-	-	-	-	-	6	Jaziun Patter	sol
Luke Lachey	1	-	-	-	-	-	-	-	6	Arland Bruce	١V
Cooper DeJean	1	-	-	-	-	-	-	-	6	Monte Pottek	baι
Arland Bruce IV	1	-	-	-	-	-	-	-	6	Team	
Aaron Blom	-	1-3	1-1	-	-	-	-	-	4	Total	
Joe Evans	-	-	-	-	-	-	-	1	2	Opponents	
Jack Campbell	-	-	-	-	-	-	-	1	2		
Total	9	7-10	9-9	0	0	0	0	2	88	Punting	
Opponents	5	8-9	5-5	0	0	0	0	0	59	Player	n
										Tony Toylor	1 4

	Total Offense						
	Player	g	plays	rush	pass	total	avg/g
s	Spencer Petras	6	191	-94	940	846	141.0
5	Leshon Williams	5	64	236	0	236	47.2
3	Kaleb Johnson	6	50	232	0	232	38.7
2	Gavin Williams	5	29	88	0	88	17.6
5	Jaziun Patterson	1	6	20	0	20	20.0
5	Arland Bruce IV	6	3	11	0	11	1.8
5	Monte Pottebaum	6	3	6	0	6	1.0
5	Team	6	0	-6	0	-6	-1.0
1	Total	6	350	493	940	1433	238.8
2	Opponents	6	415	664	924	1588	264.7

Player	no.	yds	avg	lg	tb	fc	i20	50+	blk
Tory Taylor	41	1891	46.1	63	6	10	20	15	0
Team	1	41	41.0	0	0	0	0	0	1
Total	42	1932	46.0	63	6	10	20	15	1
Opponents	41	1690	41.2	66	2	12	13	8	2

# **Field Goals**

Player	fg	pct.	01-19	20-29	30-39	40-49	50-99	lg	blk
Drew Stevens	6-7	85.7	0-0	2-2	2-2	1-2	1-1	51	0
Aaron Blom	1-3	33.3	0-0	0-0	0-0	1-3	0-0	46	0
Opponents	8-9	88.9	0-0	3-3	3-3	2-2	0-1	44	0

# Kickoffs

Player	no.	yds	avg	tb	ob	retn	net	ydln
Drew Stevens	22	1382	62.8	16	0			
Total	22	1382	62.8	16	0	6	40.3	24
Opponents	21	1247	59.4	7	0	12	38.4	26

## **FG Sequence**

i o bequence		
Team Name	lowa	Opponents
South Dakota St.	40,(46)	(44)
Iowa St.	48	(22)
Nevada	(43),(33)	57
Rutgers	(25),(51)	(28)
Illinois	(32),45,(27)	(27),(36),(37)
Michigan		(44),(35)

Numbers in (parentheses) indicate field goal was made





# All Purpose

Player	g	rush	rcv	pr	kr	ir	total	avg/g
Kaleb Johnson	6	232	7	0	153	0	392	65.3
Leshon Williams	5	236	50	0	0	0	286	57.2
Sam LaPorta	6	0	279	0	0	0	279	46.5
Arland Bruce IV	6	11	151	70	0	0	232	38.7
Luke Lachey	6	0	157	0	0	0	157	26.2
Nico Ragaini	4	0	155	0	0	0	155	38.8
Gavin Williams	5	88	40	0	5	0	133	26.6
Riley Moss	6	0	0	0	93	0	93	15.5
Cooper DeJean	6	0	0	0	0	45	45	7.5
Brody Brecht	6	0	42	0	0	0	42	7.0
Kaevon Merriweather	6	0	0	0	0	33	33	5.5
Alec Wick	5	0	31	0	0	0	31	6.2
Monte Pottebaum	6	6	20	0	0	0	26	4.3
Jaziun Patterson	1	20	0	0	0	0	20	20.0
Keagan Johnson	1	0	11	0	0	0	11	11.0
Reggie Bracy	6	0	0	9	0	0	9	1.5
Spencer Petras	6	-94	-3	0	0	0	-97	-16.2
Team	6	-6	0	0	0	0	-6	-1.0
Total	6	493	940	79	251	78	1841	306.8
Opponents	6	664	924	33	96	35	1752	292.0





# 2022-23 Iowa Football Overall Defense Statistics All games

# **Team Defense**

				Та	ckles		Sacks	Pass	defen	se	Fumbl	es	blk	٢d
##	Player	gp	ua	а	tot	tfl/yds	no-yds	int-yds	brup	qbh	fr-yds	ff	kick	saf
31	Jack Campbell	6	24	38	62	3-4	•		1	3	1-0			1
44	Seth Benson	6	17	34	51	1-2				4	1-0			
3	Cooper DeJean	6	26	11	37			3-45	5			•		
30	Quinn Schulte	6	22	12	34			1-0	5			•		
33	Riley Moss	6	19	9	28	1-9			2			2		
26	Kaevon Merriweather	6	20	8	28	1-3		1-33	1		1-0	1		
85	Logan Lee	6	7	20	27	2.5-11	1.5-10		1	1		•		
13	Joe Evans	6	6	17	23	4-17	2-11			2				1
99	Noah Shannon	6	10	13	23	3.5-11				2				
91	Lukas Van Ness	6	7	11	18	6-17	3-11			4			2	
92	John Waggoner	6	6	12	18	5-16	1.5-8						· ·	
34	Jay Higgins	6	6	10	16	1.5-3	0.5-3							
2	Terry Roberts	5	9	4	13			1-0	2					
29	Sebastian Castro	6	9	4	13	1-1			2			1		
45	Deontae Craig	6	1	8	9	1.5-23	1.5-23		1	2		1		
95	Aaron Graves	5	2	6	8	3-15	2.5-14							
49	Ethan Hurkett	6	4	3	7					1				
5	Jestin Jacobs	2	2	4	6	1-1			1					
46	Logan Klemp	6	1	5	6						1-0			
1	Xavier Nwankpa	6	3		3									
50	Louie Stec	6	1	2	3									
98	Chris Reames	4		2	2	1-2	0.5-2			1				
39	Luke Elkin	6	1	1	2									
48	Max Llewellyn	2	1	1	2					1				
7	Reggie Bracy	6	2		2							•		
55	Jeremiah Pittman	1	2		2	1-1								•
16	Jamison Heinz	6	2		2				•			•		
37	Kyler Fisher	6	1	1	2							•		
94	Yahya Black	1		1	1				1					
4	Leshon Williams	5	1		1									
6	TJ Hall	6		1	1							•		
85	Luke Lachey	6	1		1									
84	Sam LaPorta	6	1		1									
43	Karson Sharar	6		1	1									
38	Monte Pottebaum	6		1	1									
	Totals	6	216	240	456	37-136	13-82	6-78	22	21	4-0	5	2	2
	Opponents	6	209	130	339	40-199	18-133	3-35	21	18	3-5	3	1	0





# Iowa Inside Opponent Red-Zone

				Times	Times	Total		Rush	Pass	FGs	F	ailed t	0 S	core in	side	RZ
Date	Opponent		Score	In RZ	Scored	Pts	TDs	TDs	TDs	Made	FGA	Down	Int	Fumb	Half	Game
09/03/2022	South Dakota St.	W	7-3	1	0	0	0	0	0	0	0	0	0	1	0	0
09/10/2022	lowa St.	L	7-10	2	1	7	1	1	0	0	0	0	0	1	0	0
09/17/2022	Nevada	W	27-0	1	1	3	0	0	0	1	1	0	0	0	0	0
09/24/2022	at Rutgers	W	27-10	2	2	10	1	1	0	1	1	0	0	0	0	0
10/01/2022	Michigan	L	14-27	3	2	14	2	1	1	0	0	1	0	0	0	0
10/08/2022	at Illinois	L	6-9	3	2	6	0	0	0	2	3	0	0	0	0	0
	Totals 8 of 12 (	5 <b>6.</b> :	7%)	12	8	40	4	3	1	4	5	1	0	2	0	0

# **Opponents Inside Iowa Red-Zone**

					Times	Total		Rush	Pass	FGs	F	ailed t	0 S	core in	iside	RZ
Date	Opponent		Score	In RZ	Scored	Pts	TDs	TDs	TDs	Made	FGA	Down	Int	Fumb	Half	Game
09/03/2022	South Dakota St.	W	7-3	0	0	0	0	0	0	0	0	0	0	0	0	0
09/10/2022	lowa St.	L	7-10	4	2	10	1	0	1	1	1	0	1	1	0	0
09/17/2022	Nevada	W	27-0	0	0	0	0	0	0	0	0	0	0	0	0	0
09/24/2022	Rutgers	W	27-10	3	2	10	1	0	1	1	1	1	0	0	0	0
10/01/2022	Michigan	L	14-27	4	4	24	3	2	1	1	1	0	0	0	0	0
10/08/2022	Illinois	L	6-9	4	3	9	0	0	0	3	3	0	1	0	0	0
	Totals 11 of 15	(73	.3%)	15	11	53	5	2	3	6	6	1	2	1	0	0





# **Team Defense**

				Та	ckles		Sacks	Pass	defen	se	Fumbl	es	blk	d
##	Player	gp	ua	a	tot	tfl/yds	no-yds	int-yds	brup	qbh	fr-yds	ff	kick	saf
31	Jack Campbell	3	11	20	31	0.5-1			1		1-0			
44	Seth Benson	3	12	18	30	1-2				2	1-0			
3	Cooper DeJean	3	16	4	20			1-45	1					
30	Quinn Schulte	3	10	8	18			1-0	1					
99	Noah Shannon	3	6	10	16	1.5-4								
33	Riley Moss	3	8	6	14	1-9	•		1	•		1		
26	Kaevon Merriweather	3	11	3	14			1-33	1	•	1-0			
34	Jay Higgins	3	6	7	13	1.5-3	0.5-3			•				
85	Logan Lee	3	3	9	12									
13	Joe Evans	3	2	9	11	1-4				•				
29	Sebastian Castro	3	6	4	10				2			1		
91	Lukas Van Ness	3	3	4	7	2-4	1-2			4				
92	John Waggoner	3	4	3	7	2-3				•				
49	Ethan Hurkett	3	3	3	6					1				
45	Deontae Craig	3	1	4	5	1-21	1-21		1	2	•	1		
46	Logan Klemp	3	1	3	4					•				
95	Aaron Graves	3	1	2	3	1-8	1-8			•				
1	Xavier Nwankpa	3	2		2		•			•				
98	Chris Reames	3		1	1	0.5-2	0.5-2	•		•				
5	Jestin Jacobs	1	1		1	1-1				•				
2	Terry Roberts	2	1		1									
37	Kyler Fisher	3		1	1									
38	Monte Pottebaum	3		1	1									
	Totals	3	110	120	230	14-62	4-36	3-78	8	9	3-0	3	0	0
	Opponents	3	103	72	175	25-130	12-87	1-5	12	12	0-0	0	1	0



@HawkeyeFootball at #2 Ohio State

34 Bowl Games 11 Big Ten Championships 30 Consensus All-America Honors 17 CFB Hall of Fame Inductees

		First	Rushing	Pass.	Passing	Total	Punts-	Fum	Pen.
Game	Score	Downs	Att-Net	Yards	ComAttInt	Offense	Avg.	Lost	Yds.
South Dakota St.	3	6	31-33	87	10-26-0	120	11-41.5	2-0	12-66
at Iowa	7	10	36-57	109	11-25-1	166	10-47.9	2-1	2-15
Iowa State	10	21	41-129	184	25-38-2	313	6-33.0	1-1	5-45
at Iowa	7	11	25-58	92	12-27-1	150	6-50.7	2-2	4-25
Nevada	0	10	36-69	82	14-28-1	151	10-44.6	0-0	3-35
at lowa	27	15	35-162	175	14-26-0	337	7-46.7	0-0	5-25
Iowa	27	15	38-129	148	11-17-0	277	6-42.3	0-0	6-50
at Rutgers	10	20	24-61	300	29-50-2	361	4-42.0	1-1	5-37
Michigan	27	24	42-172	155	18-24-0	327	4-43.0	1-0	5-50
at lowa	14	16	24-35	246	21-31-0	281	5-48.2	0-0	5-59
Iowa	6	13	30-52	170	18-36-1	222	8-40.9	1-0	8-67
at Illinois	9	18	45-200	116	19-30-1	316	6-41.5	3-2	7-60



**EXALUMATOOTBALL** 

34 Bowl Games 11 Big Ten Championships 30 Consensus All-America Honors 17 CFB Hall of Fame Inductees

# Individual

Points **Rushing Attempts** Yards Rushing Pass Attempts Pass Completions Yards Passing Receptions Yards Receiving Yards Total Offense All-Purpose Yards Yards Punt Returns Yards Kickoff Returns Field Goals Made **Extra Points** Interceptions Tackles Sacks TFI's

# Team Offense (Iowa highs)

Points Rushing Attempts Net Yards Rushing Pass Attempts Pass Completions Yards Passing Yards Total Offense Total Plays First Downs

# Team Defense (Opponents lows)

Points Rushing Attempts Net Yards Rushing Pass Attempts Pass Completions Yards Passing Yards Total Offense Total Plays First Downs

# **Longest Plays**

Run	55
Reception	46
Field Goal	51
Interception Return	45
Fumble Return	33
Punt Return	25
Kickoff Return	42
Scoring drive	87 (12 plays, 4:
Non-scoring drive	78 (13 plays, 6:

12, Kaleb Johnson vs. Nevada, 9/17/22 24, Leshon Williams vs. South Dakota State, 9/3/22 103, Kaleb Johnson vs. Nevada, 9/17/22 36 (18 comp.), Spencer Petras at Illinois, 10/8/22 21 (31 att.), Spencer Petras vs. Michigan, 10/1/22 246 (21-of-31), Spencer Petras vs. Michigan, 10/1/22 9, Sam LaPorta at Illinois, 10/8/22 100, Sam LaPorta at Illinois, 10/8/22 215, Spencer Petras vs. Michigan, 10/1/22 135, Kaleb Johnson at Rutgers, 9/24/22 41, Arland Bruce IV vs. Nevada, 9/17/22 77, Kaleb Johnson at Rutgers, 9/24/22 2, 3X, Drew Stevens, last at Illinois, 10/8/22 3, 2X, Drew Stevens, last at Rutgers, 9/24/22 1, 6X, last by Quinn Schulte at Illinois, 10/8/22 14, Seth Benson vs. Michigan, 10/1/22 2.0, Joe Evans vs. South Dakota State, 9/3/22 2.5, 2X, last, Lukas Van Ness vs. Nevada, 9/17/22

27, 2X, last at Rutgers, 9/24/22
38 at Rutgers, 9/24/22
162 vs. Nevada, 9/17/22
36, (18 comp.) at Illinois, 10/8/22
21 (31 att.) vs. Michigan, 10/1/22
246 (21-of-31) vs. Michigan, 10/1/22
337 vs. Nevada, 9/17/22
66, at Illinois, 10/8/22
16, vs. Michigan, 10/1/22

0 vs. Nevada, 9/17/22 24 at Rutgers, 9/24/22 33 vs. South Dakota State, 9/3/22 24 (18 comp.) vs. Michigan, 10/1/22 10 (26 att.) vs. South Dakota State, 9/3/22 82 (14-of-28) vs. Nevada, 9/17/22 120 vs. South Dakota State, 9/3/22 57 vs. South Dakota State, 9/3/22 6 vs. South Dakota State, 9/3/22

	Kaleb Johnson vs. Nevada, 9/17/22
	Nico Ragaini vs. Nevada, 9/17/22
	Drew Stevens at Rutgers, 9/24/22
	Cooper DeJean at Rutgers, 9/24/22
	Kaevon Merriweather at Rutgers, 9/24/22
	Arland Bruce IV vs. Nevada, 9/17/22
	Kaleb Johnson at Rutgers, 9/24/22
:39, FG)	at Rutgers, 9/24/22
:56)	vs. Michigan 10/1/22





34 Bowl Games 11 Big Ten Championships 30 Consensus All-America Honors 17 CFB Hall of Fame Inductees

#### OFFENSE

#### A player rushed for over 200 yards $\ldots$

By Iowa - - Akrum Wadley (26-204), at Northwestern, 10/17/15 By an opponent - - Jonathan Taylor (31-250), at Wisconsin, 11/9/19

#### lowa had two 100-yard receivers...

T.J.Hockenson (4-107-2), Noah Fant (4-101-1), at Indiana, 10/13/18

**Iowa had 10 or more receivers catch a pass...** By Iowa -- at Maryland, 2021 (12) By an opponent -- vs. Michigan, 2021 (12)

#### Had two 100-yard rushers...

By Iowa -- vs. Nebraska, 2016 (Daniels - 158 & Wadley – 105) By an opponent -- at Ohio State, 2013 (Hyde – 149 & Miller – 102)

#### A player passed for over 300 yards . . .

Bby Iowa - - Nate Stanley (308), vs. Illinois, 11/23/19 By an opponent - - Evan Simon @ Rutgers, 9/24/22

#### A player scored four TDs . . .

By Iowa - - Akrum Wadley (4 rush), at Northwestern, 10/17/15 By an opponent - - Darnell Autry (3 rush, 1 rec.), Northwestern, 11/9/96

#### A team rushed for over 400 yards . . .

By Iowa - - vs. Tulsa (408 yards), 9/13/97 By an opponent - - Indiana (433 yards), 9/30/00

A team passed for over 400 yards . . . By Iowa - - vs. Indiana (426 yards), 10/23/99 By an opponent - - Purdue (458 yards), 10/15/16

#### A team gained over 600 yards of total offense . . .

By Iowa - - vs. Middle Tennessee (644 yards), 9/28/19 By an opponent - - Wisconsin (604 yards), 11/13/99

#### A team scored over 50 points . . .

By Iowa - - at Maryland (51 points), 10/1/21 By an opponent - - at Minnesota (51 points), 11/8/14

#### A team was held under 75 yards rushing . . . By Iowa - - at Rutgers 24-61 yards, 9/24/22 By an opponent - - at Illinois, 30-52 yards, 10/8/22

A team was held under 100 yards passing . . . By Iowa - - Nevada (82 yards), 9/17/22 By an opponent - - vs. Iowa State (92 yards), 9/10/22

A team was held at/under 200 yards of total offense . . . By Iowa - - Nevada (151 yards), 9/17/22 By an opponent - - vs. Iowa State (150 yards), 9/10/22

#### Scored a two-point conversion...

By Iowa -- vs. Wisconsin, 2020 (Brandon Smith from Spencer Petras) By an opponent -- at Penn State, 2020 (Keyvone Lee from Sean Clifford)

#### Scored on the first play of the game...

By Iowa -- vs. Ohio State, 2017 (Amani Hooker – 30-yard interception) By an opponent -- vs. Stanford, 2016 (Christian McCaffrey – 75-yard rush)

#### Won the game on the final offensive play of regulation:

By Iowa -- at Michigan State, 2009 (WR Marvin McNutt, 7-yard TD pass from QB Ricky Stanzi) By an opponent -- vs. Penn State, 2017 (WR Juwan Johnson, 7-yard pass from QB Trace McSorley)

#### Won the game on a FG in final five seconds of regulation...

By Iowa -- at Nebraska, 2019 (Keith Duncan, 48 yards – 0:01) By an opponent -- vs. Iowa State, 2014 (Cole Netten, 42 yards – 0:02)

# LARGEST MARGINS

#### Iowa Victories

Opponent, Year	Score	Mar.
Iowa Teachers, 1914		95
Coe, 1908	92-0	92
Iowa Wesleyan, 1890	. 91-0	91
Cornell, 1904		88
Cornell, 1913	. 76-0	76
Des Moines, 1905		72
Northwestern, 1913	. 78-6	72
Grinnell, 1904	. 69-0	69
Iowa Teachers, 1900	. 68-0	68
Northern Iowa, 1997	. 66-0	66
Northwestern, 1981	64-0	64
at Illinois, 2018	63-0	63
Cornell, 1920		63
Indiana, 1997		62
UTEP, 1986		62
Grinnell, 1900		61
Washington ( Mo.), 1902		61
Knox, 1922		61
Cornell, 1894		60
Indiana, 1913		60
North Dakota St., 1947		59
Illinois, 1985		59
Cornell, 1891	64-6	58
Illinois, 1899		58
Drake, 1985		58
Upper Iowa, 1900		57
Western Michigan, 2013		56
Ball State, 2005		56
		56
Coe, 1893 Purdue, 1922	50-0	56
		56
Utah State, 1957		55
Minnesota, 2008	. 55-0	
Ripon, 1928	. 61-6	55
Iowa State, 1985		54
Northern Illinois, 1986		54
Cincinnati, 1990	. 63-10	53
Kansas State, 1959		53
Northwestern, 2002		52
Kent State, 2001		51
Minnesota, 1983	. 61-10	51
Northern Illinois, 1991	. 58-7	51

#### Iowa Defeats

Opponent, year Michigan, 1902 Illinois, 1902 Minnesota, 1903 Minnesota, 1916 Ohio State, 1950 Denver A.C., 1893 Nebraska, 1980 Michigan, 1971 Michigan, 1970	0-107 0-80 0-75 0-67 21-83 0-58 0-57 7-63 0-55	Mar. 107 80 75 67 62 58 57 56 55
		÷.
Denver A.C., 1893	0-58	58
Nebraska, 1980	0-57	57
Michigan, 1971	7-63	56
Michigan, 1970	0-55	55
USC, 1976	0-55	55
Kansas, 1895	0-54	54
Minnesota, 1936	0-52	52
Notre Dame, 1967	6-56	50
Illinois, 1973	0-50	50





34 Bowl Games 11 Big Ten Championships 30 Consensus All-America Honors 17 CFB Hall of Fame Inductees

DEFENSE

An interception was returned for a TD . . . By Iowa - - Cooper DeJean (45 yards) at Rutgers, 9/24/22 By an opponent - - Chauncey Gardner, Jr., (58 yards), vs. Florida, 1/2/17

Two interceptions were returned for a TD... By Iowa (individual) - - Riley Moss (30 yards, 55 yards) vs. Indiana, 9/4/21 By Iowa (team) -- Josey Jewell (34 yards), Bo Bower (88 yards) vs. North Texas, 9/26/15

A fumble was returned for a TD... By Iowa - - Kaevon Merriweather (33 yards) at Rutgers, 9/24/22 By an opponent - - Blake Dueitt (35 yards) vs. Ball State, 9/6/14

Intercepted 5 or more passes... By Iowa -- at Maryland, 2021 (6) By an opponent -- vs. Indiana, 2009 (5)

Forced 6 or more turnovers... By Iowa -- at Maryland, 2021 (7 – 6 INTs, 1 fumble) By an opponent -- vs. Indiana, 2009 (6 – 5 INTs, 1 fumble)

Had 6 or more sacks... By lowa -- vs. Kentucky, 2022 (6) By an opponent -- at Wisconsin, 2022 (6)

Had three or more players with 10 or more tackles... By Iowa -- vs. Minnesota, 2021 (Campbell (17), Hankins (10), VanValkenburg (10)) By an opponent -- vs. Northwestern, 2020 (Bergin (12), Fisher (11), Gallagher (11))

A blocked PAT attempt was returned for a score . . . By Iowa - - D.J. Johnson (99 yards), at Penn State, 9/28/02 By an opponent - - Jason Simmons (85 yards), at Ohio State, 11/2/91

A safety was scored . . . By Iowa - - Joe Evans sack, Jack Campbell TFL vs. South Dakota State, 9/3/22 By an opponent - - Shareef Miller TFL on Akrum Wadley rush vs. Penn State, 9/23/17

SPECIAL TEAMS

A kickoff was returned for a TD... By Iowa - - Charlie Jones (100 yards) vs. Illinois, 11/20/21 By an opponent - - Will Likely (100 yards), Maryland, 10/31/15

**Iowa returned a game-opening kickoff for a TD...** C.J. Jones (100 yards) vs. USC, 2003

A punt was returned for a TD... By Iowa - - Charlie Jones (returned 54 yards on PR), vs. Michigan State, 11/7/20 By Iowa - - Paki O'Meara (returned 42 yards after block), vs. Eastern Illinois, 9/4/10 By an opponent - - Christian McCaffrey (63 yards), Stanford, 1/1/16 By an opponent - - Tremaine McCollum (returned six yards after block), Florida, 1/2/06

Two punts were returned for a TD... By Iowa - - Kevonte Martin-Manley (83 and 63 yards), vs. Western Michigan, 9/21/13

A punt was blocked . . . By Iowa - - Lukas Van Ness vs. Iowa State, 9/10/22 By an opponent - - M. Melton at Rutgers, 9/24/22

There were two blocks in the same game... By Iowa -- Lukas Van Ness (2 punt blocks) vs. Iowa State, 9/10/22

A punt was blocked and returned for a TD... By Iowa -- Henry Marchese (block), Kyler Fisher (return TD) at Nebraska, 11/26/21 By an opponent -- Ryan Lewis (block), Pat Amara, Jr., return (TD) vs. Pitt, 9/19/15 A field goal was blocked... By Iowa - - Logan Lee vs. Minnesota, 11/13/21 By an opponent - - Rickey Neal vs. Northern Iowa, 9/15/18

**Did not punt...** By Iowa -- vs. Akron, 2002

**Iowa recovered an onside kick . . .** By Iowa - - first quarter vs. Illinois, 10/7/17 By an opponent -- at Ohio State, 2013

#### MISCELLANEOUS

lowa scored 3 or more non-offensive touchdowns... By Iowa - - vs. Western Michigan (2 punts, 2 interceptions), 9/21/13

**Iowa rallied from 20+ points to win...** vs. Pittsburgh, 2011 (down 21 – won 31-27)

**Did not commit a penalty...** By Iowa -- vs. Mississippi State, 2019 By an opponent -- vs. Wisconsin, 2016

Won an overtime game... By Iowa -- at Iowa State, 2017 (44-41) By an opponent -- at Northwestern, 2017 (10-17)

Was shutout... Iowa -- at Illinois, 2000 (L, 0-31) An opponent -- at Northwestern, 2019 (W, 20-0)

Was shutout in Kinnick Stadium... Iowa – vs. Wisconsin, 1998 (L, 0-31) An opponent -- vs. Rutgers, 2019 (W, 30-0)

Forced 2 or more safeties... Iowa -- vs South Dakota State, 9/3/22, (2) (Jack Campbell TFL; Joe Evans sack)

Did not score an offensive touchdown and won Iowa -- vs. South Dakota State, 9/3/22 Iowa -- at Penn State, 10/23/04



**F H** F007

34 Bowl Games 11 Big Ten Championships 30 Consensus All-America Honors 17 CFB Hall of Fame Inductees

# **OFFENSE**

<b>Opponent</b> South Dakota St. Iowa State Nevada at Rutgers Michigan at Illinois at Ohio St. N'western at Purdue Wisconsin at Minnesota Nebraska	WR Bruce IV Bruce IV Bruce IV Bruce IV Brecht Bruce IV	<b>TE/WR</b> LaPorta LaPorta LaPorta LaPorta LaPorta	<b>LT</b> Richman Richman Richman Richman Richman	LG DeJong DeJong DeJong DeJong Elsbury	C Jones Jones Jones Jones Jones	RG Stephens Stephens Stephens Stephens Stephens	RT Colby Colby Colby Colby Colby Colby	<b>QB</b> Petras Petras Petras Petras Petras		Lachey Lachey	WR/TE Wick Wick Brecht Ragaini Ragaini Ragaini
Consec. Starts Career Starts	1 9	18 26	9 18	1 1	6 6	6 6	17 17	8 25	2 4	4 7	3 14
DEFENSE											
Opponent South Dakota St. Iowa State Nevada at Rutgers Michigan at Illinois at Ohio St. N'western at Purdue Wisconsin at Minnesota Nebraska	RE Evans Evans Evans Evans Evans Evans	DT Lee Lee Lee Lee Lee	DT Shannon Shannon Shannon Shannon Shannon	LE Waggoner Waggoner Waggoner Waggoner Waggoner	Benson Benson Benson Benson	MLB Campbell Campbell Campbell Campbell Campbell Campbell	LEO/CASH Jacobs DeJean DeJean Castro Castro DeJean	CB Moss Moss Moss Moss Moss	<b>CB</b> DeJean Roberts Roberts DeJean DeJean Roberts	SS Merriweather Merriweather Merriweather Merriweather Merriweather	FS/LB Schulte Schulte Schulte Schulte Schulte Schulte
Consec. Starts Career Starts	6 6	20 20	20 21	20 20	27 27	20 21	6 6	11 31	1 4	6 19	6 6

Offense Ca	reer Starts	Tight End	Luke Lachey (7) Sam LaPorta (26)	Defensive Line	Logan Lee (20) Noah Shannon (21)
Quarterback	Alex Padilla (3) Spencer Petras (25)	Offensive Line	Justin Britt (3) Connor Colby (17)	Linebacker	Seth Benson (27)
Wide Receiver	Brody Brecht (2) Arland Bruce IV (9) Keagan Johnson (9) Jackson Ritter (1) Nico Ragaini (14)		Nick DeJong (14) Tyler Elsbury (1) Logan Jones (6) Jack Plumb (9) Mason Richman (18)		Jack Campbell (21) Sebastian Castro (2) Cooper DeJean (3) Jestin Jacobs (10)
	Alec Wick (2)		Beau Stephens (6)	Defensive Back	Cooper DeJean (3) Jermari Harris (7)
Running Back	Gavin Williams (3) Leshon Williams (4)	Defense Ca	reer Starts		Kaevon Merriweather (19) Riley Moss (31) Terry Roberts (4)
Fullback	Monte Pottebaum (11)	Defensive End	John Waggoner (20) Joe Evans (6)		Quinn Schulte (6)





A FOOTB

34 Bowl Games 11 Big Ten Championships 30 Consensus All-America Honors 17 CFB Hall of Fame Inductees

Opponent	Plays	Yards	т.о.р.	Result	Qtr.	Play
S. Dakota St. (1)	4	5	1:13	FG	1	Blom, 46-yarder
<u>lowa Avg. Drive</u>	4	5.0	<u>1:13</u>			
Iowa State (1)	2	16	0:41	TD	1	L. Williams, 9-yard run
<u>lowa Avg. Drive</u>	2	16.0	<u>0:41</u>			
Nevada (5)	2	40	0:18	TD	1	Kaleb Johnson, 40-yard run
	4	41	2:20	TD	1	Bruce IV, 21-yard reception
	11	69	4:21	FG	2	Stevens, 43-yarder
	5	46	2:38	FG	3	Stevens, 33-yarder
	1	55	0:11	TD	4	Kaleb Johnson, 55-yard run
<u>Iowa Avg. Drive</u>	4.6	50.2	2:22			
Rutgers (3)	12	87	4:39	FG	2	Stevens, 25-yarder
0 ()	9	75	4:45	TD	3	L. Williams, 2-yard run
	9	42	5:07	FG	4	Stevens, 51-yarder
		~~				
<u>lowa Avg. Drive</u>	10.0	68	4:50			
Michigan (2)	7	44	2:37	TD	4	K. Johnson, 2-yard run
	5	75	1:11	TD	4	Lachey, 5-yard reception
Louis Aug Drivo	6.0	50 F	2.14			
<u>Iowa Avg. Drive</u>	0.0	59.5	2:14			
Illinois (2)	10	59	5:07	FG	1	Stevens, 32-yarder
	4	-4	1:28	FG	2	Stevens, 28-yarder
	·		2.20		-	
<u>lowa Avg. Drive</u>	7.0	27.5	<u>3:18</u>			
Season Avg. (14)	6.1	46.4	2:45			

Season Avg. (14) 6.1 46.4

#### LONGEST DRIVES

**Plays:** 13 plays (78 yards, 6:56) vs. Michigan, 10/1/22 **Yards:** 87 yards (12 plays, 4:39) @ Rutgers, 9/24/22 **Time of Possession:** 6:56 (13 plays, 78 yards) vs. Michigan, 10/1/22

	DRIVE		YSIS	
Distance	١٥١	wa	Оррс	onent
Length	TD	FG	TD	FG
(minus)	0	1		
0-9	0	1	0	0
10-19	1	0	0	0
20-29	0	0	1	1
30-39	0	0	0	1
40-49	3	2	0	0
50-59	1	1	0	1
60-69	0	1	2	3
70-79	2	0	1	1
80-89	0	1	0	0
90-99	0	0	1	0

#### GAME OPENING DRIVES

		lowa		Opponent					
Game	Pts	Plys	Yds	Pts	Plys	Yds			
SD State	0	6	6	0	3	2			
ISU	7	2	16	0	3	0			
Nevada	0	6	13	0	3	8			
Rutgers	0	4	10	3	12	66			
Michigan	0	3	6	7	11	75			
Illinois	3	10	59	3	17	66			
Ohio St.									
N'western									
Purdue									
Wisconsin									
Minnesota									
Nebraska									

#### SECOND HALF OPENING DRIVES

		lowa		Op	opone	ent
Game	Pts	Plys	Yds	Pts	Plys	Yds
SD State	0	3	3	0	7	19
ISU	0	3	5	0	4	23
Nevada	0	3	9	0	6	18
Rutgers	7	9	75	0	8	40
Michigan	0	3	-1	7	10	67
Illinois	0	3	-4	0	3	0
Ohio St.						
N'western						
Purdue						
Wisconsin						
Minnesota						
Nebraska						

	3rd Down and																									
IOWA Yards	SDSU	ISU	NEV RU	UM	ILL	OSU	NU	PUR	WIS	MINN	NEB	Total	OPPO Yards	NENTS	; ISU	NEV	RU	UM	ILL	OSU	NU	PUR	WIS	MINN	NEB	Total
1-3	3-4	1-1	4-7 0-1	2-2	2-2							12-17	1-3	1-1	5-8	3-7	2-4	3-5	2-6							16-31
4-6	0-6	1-5	1-1 0-0	0-2	2-3							4-17	4-6	1-4	3-6	2-6	2-6	0-1	2-6							10-29
7-9	1-2	0-2	1-3 1-5	1-1	1-3							5-16	7-9	0-5	2-5	1-3	0-2	1-2	0-2							4-19
10-14	0-4	1-3	1-3 0-2	0-3	0-4							2-19	10-14	1-4	0-1	0-2	1-3	0-2	0-1							2-13
15+	0-1	0-0	0-2 0-1	1-3	0-5							1-12	15+	0-2	0-0	0-1	0-1	0-1	0-1							0-6
TOTAL	S 4-17	3-11	7-16 1-9	4-11	5-17							24-81	TOTALS	5 3-16	10-20	6-19	5-16	4-11	4-16							32-98



youtube.com/gohawkstv

# IA FOOTBA

34 Bowl Games 11 Big Ten Championships 30 Consensus All-America Honors 17 CFB Hall of Fame Inductees

Yards	Туре	Player(s)	Opponent						
55	Run	Kaleb Johnson (TD)	Nevada	В	Y LENGTH		BY PLAY	IYPE	
46	Pass	Spencer Petras to Nico Ragaini	Nevada	Yards	No.	TD	Туре	No.	TD
45	Interception Return	Cooper DeJean (TD)	Rutgers	20-29	13	1	Rushing	4	2
42	Pass	Spencer Petras to Sam LaPorta	Rutgers	30-39	6	0	Passing	14	1
42	Kick Return	Kaleb Johnson	Rutgers	40-49	5	2	Punt Returns	1	0
40	Run	Kaleb Johnson (TD)	Nevada	50-59	1	1		-	Ŭ
34	Pass	Spencer Petras to Luke Lachey	Michigan	60-69	0	0	Kick Returns	5	0
32	Pass	Spencer Petras to Sam LaPorta	Illinois	70-79	0	0	Int. Returns	1	1
32	Pass	Spencer Petras to Gavin Williams	Nevada	80-89	0	0	Fumble Returns	1	1
31	Pass	Spencer Petras to Sam LaPorta	Illinois	90+	0	0	Other	0	0
31	Kick Return	Riley Moss	Iowa State	TOTAL	26	5	TOTAL	26	5
30	Pass	Spencer Petras to Sam LaPorta	Illinois			-			-
30	Fumble Return	Kaevon Merriweather (TD)	Rutgers						
28	Pass	Spencer Petras to Nico Ragaini	Michigan		LO	NGEST PL	AYS OF 2022		
27	Kick Return	Kaleb Johnson	Illinois	RUSHING					
27	Pass	Spencer Petras to Arland Bruce IV	South Dakota State		lohnson vs.	Nevada, 9/1	7/22		
26	Pass	Spencer Petras to Luke Lachey	Michigan			,-,-,-,	.,		
26	Pass	Spencer Petras to Arland Bruce IV	South Dakota State	RUSHING	тоисноом	/N			
25	Punt Return	Arland Bruce IV	Nevada	55, Kaleb J	lohnson vs.	Nevada, 9/1	7/22		
21	Run	Leshon Williams	Illinois						
21	Run	Leshon Williams	Rutgers	RECEIVING	3				
21	Kick Return	Riley Moss	South Dakota State	46, Nico R	againi vs. Ne	evada, 9/17/	22		
21	Pass	Spencer Petras to Arland Bruce IV (TD)	Nevada						
21	Pass	Spencer Petras to Arland Bruce IV	Nevada	RECEIVING	G TOUCHDO	WN			
20	Pass	Spencer Petras to Luke Lachey	Rutgers	21, Arland	Bruce IV vs	. Nevada, 9/	17/22		
20	Kick Return	Riley Moss	South Dakota State						
				DI INT RET	IIRN				

#### PUNT RETURN 25, Arland Bruce IV vs. Nevada, 9/17/22

**KICK RETURN** 42, Kaleb Johnson at Rutgers, 9/24/22

**INTERCEPTION RETURN** 45, Cooper DeJean at Rutgers, 9/24/22

**FUMBLE RETURN** 

30, Kaevon Merriweather at Rutgers, 9/24/22 PUNT 63, Tory Taylor vs. Iowa State, 9/10/22

FIELD GOAL

51, Drew Stevens at Rutgers, 9/24/22

# **IOWA**

- Yds Opponent
- South Dakota State 27
- 31 Iowa State 55 Nevada
- 45 Rutgers
- 34 Michigan
- 32 Illinois

**GAME-BY-GAME LONGEST PLAYS** 

Player(s)

Arland Bruce IV, reception

Riley Moss, kickoff return

Cooper DeJean INT Return (TD)

Kaleb Johnson, run (TD)

Luke Lachey, reception

Sam LaPorta, reception

#### **OPPONENT** Yds

- Opponent 20 South Dakota State
  - Iowa State
- 24 32 Nevada
- 33 Rutgers
- 29 Michigan
- 34 Illinois

# Player(s)

Jax. Janke, reception Xavier Hutchinson, reception Jamaal Bell, kickoff return Shameen Jones, reception Andrel Anthony, reception Brian Hightower, reception



@HawkeyeFootball at #2 Ohio State



<b>IOWA BIG PL</b>	AYS											
	Rushir	ng		Passing				Special Teams				
OPPONENT	20-29	30-39	40+	20-29	30-39	40-49	50+	FG BLK	ΧΡΤ Βικ	PUNT BLK		
South Dakota St.	0	0	0	2	0	0	0	0	0	0		
Iowa State	0	0	0	0	0	0	0	0	0	2		
Nevada	0	0	2	2	1	1	0	0	0	0		
at Rutgers	1	0	0	1	0	1	0	0	0	0		
Michigan	0	0	0	2	1	0	0	0	0	0		
at Illinois at Ohio State Northwestern at Purdue Wisconsin at Minnesota Nebraska	1	0	0	3	0	0	0	0	0	0		
TOTALS	2	0	2	10	2	2	0	0	0	2		

# **OPPONENT BIG PLAYS**

	Rushing			Passing			Special Teams			
Opponent	20-29	30-39	40+	20-29	30-39	40-49	50+	FG BLK	ΧΡΤ Βικ	PUNT BLK
South Dakota St.	0	0	0	1	0	0	0	0	0	0
Iowa State	0	0	0	2	0	0	0	0	0	0
Nevada	0	0	0	0	0	0	0	0	0	0
at Rutgers	0	0	0	1	2	0	0	0	0	1
Michigan	1	0	0	1	0	0	0	0	0	0
at Illinois at Ohio State Northwestern at Purdue Wisconsin at Minnesota Nebraska	2	0	0	1	1	0	0	0	0	0
TOTALS	3	0	0	6	3	0	0	0	0	1

TURNOVERS	FOR	CED													
	Iowa Opponent														
OPPONENT	FUM	INT	Тот	PTS OFF	MARGIN	FUM	INT	Тот	PTS OFF						
South Dakota St.	0	0	0	0	-2	1	1	2	3						
Iowa State	1	2	3	0	0	2	1	3	7						
Nevada	0	1	1	7	1	0	0	0	0						
at Rutgers	1	2	3	14	3	0	0	0	0						
Michigan	0	0	0	0	0	0	0	0	0						
at Illinois	2	1	3	3	2	0	1	0	0						
at Ohio State															
Northwestern															
at Purdue															
Wisconsin															
at Minnesota															
Nebraska															
TOTALS	4	6	10	24	4	3	3	6	10						



@HawkeyeFootball at #2 Ohio State



IOWA FOOTBA

34 Bowl Games 11 Big Ten Championships 30 Consensus All-America Honors 17 CFB Hall of Fame Inductees

Sourt         Sourt <th< th=""><th></th><th></th><th>IOWA</th><th><b>DRIVE CH</b></th><th>ARTS</th><th></th><th></th><th>(</th><th>OPPONE</th><th>NT DRIVE</th><th>CHART</th><th>S</th></th<>			IOWA	<b>DRIVE CH</b>	ARTS			(	OPPONE	NT DRIVE	CHART	S
Orne Sizer Sizer Sizer Sizer SizerFinal PartsParts PartsOrne PartsSizer Sizer	SOUTH	<b>ΔΑΚΟΤΑ S</b>	TATE				SOUTH	<b>ΔΑΚΟΤΑ S</b>	TATE			
SDSU 27         11.01         4.5         13.00         Missel FG         SDSU2         9.31         5.26         2.52         Punt           SDSU 33         22.40         4.5         11.31         FIELD GOAL         SDSU 17         1.05         3.41         Punt           SDSU 30         22.40         4.52         2.14         Punt         SDSU 40         5.23         1.31         Punt           SDSU 30         22.60         9.31         2.20         Punt         SDSU 40         8.23         3.42         1.01         Punt           A30         3.52         7.57         3.31         Furnble         SDSU 10         8.454         7.11         1.42         Punt           IA 44         6.20         3.6         2.14         Punt         M         SDSU 10         1.01         1.42         Punt           IA 44         6.20         3.6         1.33         Punt         SDSU 10         8.06         3.41         1.00         SDSU 10         1.00         SAFETY           IA 45         3.60         2.21         Punt         SDSU 20         8.06         3.41         2.48         Punt           IA 45         3.60         Punt         M		START	ΤΙΜΕ			RESULT	QTR.					RESULT
IA20         6.39         5.19         2.34         Punt         SDSU 1         3.05         3.1         1.41         Punt           2nd         IA41         32         2.24         5.5         1.05         3.1         1.21         Punt           1A55         5.28         6.10         2.22         Interception         3.8         3.06         7.11         2.51         Punt           1A55         5.28         6.10         2.22         Interception         3.8         3.06         7.11         2.51         Punt           1A30         3.32         7.37         2.33         Fibrible         SDSU 18         6.30         3.2         Punt           1A40         6.20         3.6         2.14         Punt         Punt         SDSU 1         6.30         3.4         Punt           1A44         6.20         3.6         7.10         7.5         Punt         SDSU 2         3.7         7.6         Punt           1A43         3.20         7.6         7.7         7.3         7.7         7.6         Punt         Punt           1A40         6.20         3.4         7.6         7.6         Punt         Punt         Punt	1st						1st					
SDSU 3         2:4         4:5         1:13         PIELD GOAL         SDSU 17         1:05         3-(-2)         1:17         Punt           AB 20         AB 21         3-(-9)         1:52         Punt         SDSU 4         6:29         3-2         1:01         Punt           AB 27         5:58         6:10         2:22         Interception         AB 38         3:06         7:11         2:51         PIELD GOAL           AB 48         3:00         6:418         4:30         3:31         Punt         3:33         SUUT         4:30         3:33         Punt           AB 48         3:51         0:20         3:0         2:16         0:14         Punt         4th         SDSU 20         8:36         4:71         1:46         Punt           AB 48         3:51         7:20         3:0         1:17         Punt         SDSU 20         8:36         3:16         Punt           IA 44         1:20         3:12         Punt         SDSU 20         8:36         3:16         Punt           IA 19         9:52         4:15         Punt         SDSU 20         8:36         9:47         3:28         Punt           IA 19         1:32         <												
2nd         IA 41         IA 48         4-22         21.4         Punt         2nd         SD2 1         2.234         6-7         4.13         Punt           IA 55         5.28         6-10         22.2         Interception         IA 38         3.06         7.11         2.51         Punt           IA 20         6.48         4-30         2.23         Punt         SDS U 8         3.04         7.19         1.45         Punt           IA 20         6.48         4-30         2.33         Punt         SDS U 8         3.04         7.11         1.42         Punt           IA 40         6.20         3.6         2.14         Punt         SDS U 7         1.51         1.42         Punt           IA 43         5.10         6.20         3.14         Punt         SDS U 7         1.23         6.05         3.46         Punt           IA 43         5.10         6.20         3.14         Punt         SDS U 7         1.23         1.46         Punt           IA 40         5.10         6.20         3.40         3.5         0.20         SDS U 7         4.47         2.28         Punt           IA 40         5.01         3.40         3.5												
SDSU 49         8.12.         3-(-)         1.52.         Punt         SDSU 18         5.28         3-2         1.01         Punt           A7         IA 27         9.59         3-3         1.22         Punt         3'd         SDSU 18         5.26         7-19         4'S         Punt           A18         3         SB         7-57         3:31         Fumble         SDSU 10         8:30         3-(-1)         1.42         Punt           IA 44         6:20         3-10         0:44         Punt         SDSU 10         4:30         1-(-1)         0:77         SAFETY           IA 43         3:51         1:40         Punt         Punt         SDSU 20         0:37         4:60         0:22         DOWN           IA 43         3:51         1:57         Punt         Punt         SDSU 20         0:37         4:60         0:22         DOWN           IA 43         0:31         Punt         SDSU 20         0:37         7:60         Punt         SDSU 20         0:37         8:40         7:57         Punt           IA 40         1:12         1:35         Punt         SDSU 20         1:21         1:21         1:21         Punt         SDSU 20	2											
A3.5         5.2.8         6.10         2.2.2         Interception         A3.8         3.6.7         7.11         2.5.1         FIED GOAL           A2.0         6.48         4.30         2.3.8         Punt         SDU 2.0         8.30         3.4.1         1.4.2         Punt           A3.0         13.2.2         3.10         0.44         Punt         SDU 1.0         4.30         3.4.1         1.007         SAFETY           A4.4         6.20         3.6         2.14         Punt         4th         SDU 1.0         2.16         Punt           A4.4         6.20         3.6         2.14         Punt         4th         SDU 2.0         8.64         2.46         0.49         Punt           IOVA         STE         FU         Punt         4th         SDU 2.0         8.64         2.46         0.49         Punt           ISU 1.6         13.02         2.16         0.41         Punt         SDU 2.0         7.57         8.38         3.26         Punt           IA 20         12.17         R.26         Punt         ISU 1.5         1.55.0         3.38         8.49         3.216         Fumble           IA 30         12.11         3.1	Znd			4-22			2nd					
3rd         IA 27         9:59         3-3         1:29         Punt         3rd         SDSU 19         14:54         7-19         4:55         Punt           IA 36         35.88         7:57         3:31         Fumble         SDSU 19         4:54         1:42         Punt           IA 50         13:22         3:10         0:44         Punt         SDSU 1         4:10         1:43         3:0         2:18         Punt           IA 4         6:20         3:6         2:14         Punt         4th         SDSU 1         4:16         3:40         2:48         Punt           IA 37         STAT         TH         Purs 50         TOP         RESUT         SDSU 1         0:37         4:6         0:22         Dorms         SAFETY           ISU 50         150         150         2:27         7:50         3:36         Funt         SISU 5         150:15         150:17         1:47:6         1:47:8         Punt           1st         10:16         1:30         2:17         6:26         3:26         Punt         I:41:9         2:38         8:36         Punt           1st         1:10         1:14:4         Punt         I:41         I:11:14 <td></td>												
IA 20         6.48         4-30         2:38         Punt         SDU 20         8:30         3-(-1)         1.42         Punt           IA 30         13:22         3-10         0:44         Punt         4:10         1:410         0:70         5-33         2:05         Punt           IA 44         6:20         3-6         2:14         Punt         5DU 1         2:08         3-0         2:18         Punt           IA 43         3:51         6-20         3:14         Punt         5DU 2         8:06         3-(-3)         1:40         0:47         0:46         0:21         Punt           IOW         STU         16         13:02         2:16         0:41         Punt         5DU 2         8:47         2:46         0:34         Punt           IOW         STU         16         15:3         3:02         2:16         0:16         Punt         100U         1:58         1:50         3:0         1:58         Punt           IA 20         12:17         6:26         3:26         Punt         1:51         1:50         3:61         1:58         1:50         3:61         Fumble         1:51         1:50         3:61         1:51         1:51 <td>ard</td> <td></td> <td></td> <td></td> <td>2.22</td> <td></td> <td>ard</td> <td></td> <td></td> <td></td> <td></td> <td></td>	ard				2.22		ard					
A4         IA 36         35.89         7.57         3.31         Fumble         SDSU 1         4.10         1-(-1)         0.07         SAFETY           IA 50         10.20         3-6         2.14         Punt         SDSU 1         4.10         5.10         0.47         2.18         Punt           IA 44         6.20         3-30         1.33         Punt         SDSU 2         0.83         3-0         2.18         Punt           IA 44         6.20         3-0         1.33         Punt         SDSU 2         0.27         5-23         2.05         Punt           IA 44         6.20         3-0         1.33         Punt         SDSU 2         0.37         4-6         0.22         Down           ISU 15         151         152         2.16         0.41         TOW         TOW         TOW         TOW         TOW         Punt         Down         Do	JIU						510					
4th iA 40         iA 30         13:22         3:40         0:44         Punt iA 44         SDSU 7         5:23         2:05         Punt Punt           iA 44         6:20         3:6         1:33         Punt         SDSU 20         8:06         3:48         Punt           iA 33         3:51         6:20         3:14         Punt         SDSU 20         8:06         3:48         Punt           iA 33         51         1:50         Punt         SDSU 20         8:06         3:48         Punt           iA 15         1:51         PUNT         Resut         SDSU 20         8:06         3:40         1:58         Punt           iA 16         1:53         8:43         3:56         Fumble         IsU         ISU 25         1:500         3:0         1:58         Punt           iA 16         1:53         3:24         0:20         Punt         IsU 20         8:51         1:4:76         5:06         Fluttoe           iA 32         0:50         3:11         1:4:59         1:28         1:33         2:03         1:33         1:20         1:4:50           iA 16         1:32         2:3         0:57         HAIF         IsU         IsU												
IA 50         10:20         3-6         2:14         Punt         4th         SDSU //         2:18         3-0         2:18         Punt           IA 43         3:51         6-20         3:14         Punt         SDSU //         20:65         3-7(-)         1:64         Punt           ICWA STATE         F         F         F         SUU         2:66         0.47         2:69         0:47         2:69         0:47         2:69         0:47         2:69         Dows         SUU         0:47         2:69         Dows         F <t< td=""><td>4th</td><td></td><td></td><td></td><td></td><td></td><td></td><td></td><td></td><td></td><td></td><td></td></t<>	4th											
iA 43         6:20         3:31         Punt         SDSU 28         6:36         3:48         Punt           IA 3         3:51         6:20         3:14         Punt         SDSU 20         0:37         2:46         0:42         Downs           IA 16         13:02         0:22         0:37         2:46         0:22         Downs           IA 19         9:52         4:15         1:57         Punt         IDUCHDOWN         ISU         1:50         8:40         1:58         Punt           1A 10         0:52         4:33         3:26         Punt         ISU         1:51         5:5         8:38         3:26         Punt           1A 16         1:53         3:20         0:20         Interception         ISU 20         8:51         1:476         5:06         FIED GOAL           1A 14         Punt         3:1         1:44         Punt         ISU 20         7:44         5:10         1:44         Punt           1SU 20         7:44         5:10         2:28         FIED GOAL         ISU 20         1:43         4:41         1:46         Punt           1SU 20         7:44         5:40         2:38         Punt         ISU 20         <							4th	SDSU 4				
DWA STATE         Time         PLAYS YDS         TOP         RESUT         DUCH STATE         DUCH STATE           QTR.         START         Time         PLAYS YDS         TOP         RESUT         DUCH STATE         DUCH STAT			6:20	3-0	1:33	Punt		SDSU 20	8:06	3-(-8)	1:46	Punt
IOWA STATE         Flow         Praxs-Vos         Praxs-Vos         Propression         Propr		IA 43	3:51	6-20	3:14	Punt				2-(-8)	0:49	SAFETY
Grn.         Start         Time         Purs-Yos         TOP         Resutr         IOWA STATE         UNUS STATE         UNUS STATE         UNUS STATE         UNUS STATE         UNUS STATE         Purs Voi         Purs Voi         Resutr           IA 19         952         4:15         1:57         Punt         STATE         Time         Purs Voi         1:50         3:00         1:58         Punt           IA 20         12:17         6:26         3:26         Punt         ISU 15         1:50         3:43         9:10           IA 10         1:53         3:2         0:20         Interception         1:50 15         3:43         8:49         1:66         FIELD GOAL           IA 20         1:111         3:1         1:44         Punt         1:10         1:10         1:11         1:44         Punt         1:10         1:10         1:11         1:14         Punt         1:10         1:10         1:11         1:14         Punt         1:10         1:10         1:11         1:14         1:11         1:44         1:11         1:14         1:11         1:14         1:14         1:11         1:14         1:12         1:38         1:143         1:143         1:143         1:143	1.0000							SDSU 20	0:37	4-6	0:22	Downs
ist         isu 16         3:02         2:16         0:41         TOUCHDOWN Funt         Ora         Star         Time         Puexy-YOS         TOP         Resurt           IA 20         4:29         8:34         3:56         Fumble         Ist         ISU 25         15:00         3-0         1:58         Punt           IA 20         4:29         8:34         3:56         Fumble         ISU 5         7:50         8:38         3:26         Punt           IA 20         0:57         2:33         0:57         HALF         IA 39         0:33         8:49         3:16         Fumble           3rd         IA 20         0:57         2:33         0:57         HALF         ISU 20         8:31         1:47.6         0:36         Interception           IA 49         11:11         3:1         1:44         Punt         ISU 5         9:27         3:3         1:43         Punt           4th         IA 25         8:27         3:5         1:28         Punt         ISU 5         9:27         3:3         1:43         Punt           IA 25         1:60         6:43         0:38         Missed FG         ISU 1         5:16         2:43         1:46			Тіме	PLAYS-YDS	ТОР	RESULT	IOWA S	TATE				
IA 19         9:52         4:15         1:57         Punt         1st         ISU         ISU         1:50         3-0         1:88         Punt           IA 20         12:17         6-26         3:26         Punt         ISU 15         1:50         3-38         3:26         Punt           IA 16         1:53         3:2         0:20         Interception         IA 49         0:33         8-49         3:36         Punt           IA 30         0:57         2:3         0:57         HAIF         IA 16         1:30         8-49         3:36         Punt           IA 49         1:111         3:1         1:44         Punt         IA 15         1:50         9:17         3:3         1:23         Punt           IA 40         1:111         3:1         1:44         Punt         ISU 1         5:16         2:1-9         1:49         Punt           IA 20         7:44         5:19         0:38         Pist         Punt         ISU 20         7:2.3         1:32         Interception           IA 20         0:38         Pist         Punt         ISU 1         S:16         2:1.99         1:49         DUCHDWN           IA 35         5:47									TIME	PLAYS-YDS	TOP	RESULT
2nd       A2 0       12:17       6-26       3:26       Punt       IA 49       7:55       8-38       3:26       Punt         IA 16       1:53       3-2       0:20       Interception       IA 49       0:31       8-49       3:66       Fumble         3rd       IA 32       15:00       3-5       2:17       Punt       IA 12       1:33       2-0       0:36       Interception         18 42       13:10       3-5       2:17       Punt       IA 12       1:33       2-0       0:36       Interception         18 42       13:20       7:44       5:19       2:28       Fumble       IN 12       1:33       2:10       1:43       Punt         1A 22       0:36       5:11       0:48       Downs       4th       ISU 5       9:27       3:3       1:43       Punt         1A 25       15:20       5:11       0:48       Downs       4th       ISU 5       9:27       3:3       1:32       Punt         1A 25       15:00       6:13       3:48       Punt       1:45       NEV 20       1:12       3:8       Punt         1St       IA 25       15:00       6:13       3:48       Punt       NE		IA 19				Punt		ISU 25	15:00	3-0	1:58	Punt
IA 26         3:40         3-5         1:03         Punt         IA 20         0:33         8-49         3:16         Fumble           IA 20         0:57         2:3         0:57         HALF         Interception         ISU 20         7:33         2:0         0:60         FIELD GOAL           IA 49         11:11         3:1         1:44         Punt         3rd         ISU 20         7:44         5:19         2:28         Fumble         ISU 10         1:42         1:32         Interception           ISU 20         7:44         5:19         2:28         Fumble         ISU 20         7:44         Punt         ISU 20         7:02         6:12         3:56         Punt           IA 22         3:06         5:1         0'''         Result         ISU         ISU 3         1:12         3:6         1:49         DOUCHDOWN           IA 35         9:44         5:20         2:33         <			4:29					ISU 25				Punt
IA 16         1:53         3-2         0:20         Interception         2nd         ISU 20         8:51         14-76         5:06         FIELD GOAL           3rd         IA 32         15:00         3-5         2:17         Punt         IA 12         1:33         2:0         0:36         Interception           IA 49         11:11         3-1         1:44         Punt         IA 12         1:33         2:0         0:36         Interception           IA 22         3:06         5-11         2:48         Fumble         ISU 20         2:43         4:23         1:43         Punt           4th         IA 25         8:27         3-5         1:25         Punt         ISU 20         2:18         4:6         1:40         Downs           NEVAD         V         0:38         Missed FG         IA 33         2:18         4:6         1:40         Downs           1st         IA 25         15:00         6-13         3:48         Punt         Ist         NEV 20         11:12         3:8         1:28         Punt           1st         IA 35         9:44         5:20         2:33         Punt         NEV 20         11:12         3:8         Punt	2nd											
A2 00         0:57         2-3         0:57         HALF         Image: state of the state of				3-5								
3rd       IA 32       15:00       3-5       2:17       Punt       14:12       1:33       2-0       0:36       Interception         ISU 20       7:44       5-19       2:28       Fumble       ISU 5       9:27       3-3       1:43       Punt         4th       IA 25       8:27       3-5       1:25       Punt       ISU 5       9:27       3-3       1:43       Punt         Netware       IA 27       0:38       6-43       0:38       Missed FG       ISU 1       5:16       21-99       11:49       TOUCHDOWN         Netware       0:38       Missed FG       III       1:33       2:18       4-6       1:40       Downs         Netware       Netware       Netware       Netware       1:33       2:18       4-6       1:40       Downs         Netware       Netware       Netware       Netware       Netware       1:12       3-8       2:17       Punt         1st       Nass       9:44       5:20       2:33       Punt       Netware       1:11       3-8       1:21       Punt       Netware       1:11       3-8       1:20       Punt         1st       Nass       5:16       1:50							2nd					
IA 49         11:11         3-1         1:44         Punt         3rd         ISU 20         12.32         Interception           4th         IA 25         8:27         3-5         1:25         Punt         ISU 5         9:27         3-3         1:32         Punt           IA 22         3:06         5-11         0:48         Downs         ISU 1         5:16         21-99         1:49         TOUCHDOWN           Qra.         START         Time         PLAY-SYDS         TOP         RESUT         Qra.         START         TIME         PLAY-SYDS         TOP         RESUT           1st         IA 35         9:44         5-20         2:33         Punt         NEV AD         NEV AD         4:54         2:40         0:18         TOUCHDOWN         NEV 25         4:36         5:10         1:53         Interception           1st         IA 5         157.9         9:21         FIELD GOAL         NEV 25         9:42         6:17         2:45         Punt           1A 30         0:04         1-(2)         0:04         HALF         3rd         NEV 35         15:00         6:18         2:49         Punt           1A 30         0:02         1:11         3	2											
Hath         ISU 20         7:44         5-19         2:28         Fumble         ISU 5         9:27         3:3         1:43         Punt           4th         IA 22         3:06         5-11         0:48         Downs         ISU 1         5:16         21-99         11:49         TOUCHDOWN           NEVAD         0:38         Missed FG         Nised FG <td>3rd</td> <td></td> <td></td> <td></td> <td></td> <td></td> <td>2</td> <td></td> <td></td> <td></td> <td></td> <td></td>	3rd						2					
4th       IA 25       8:27       3:5       1:25       Punt       Junt       ISU 1       5:16       21-99       11:49       TOUCHDOWN         IA 27       0:38       6-43       0:38       Missed FG       IsU 2       3:56       6-12       3:56       Punt         QTR.       START       TIME       PLAYS-YOS       TOP       RESULT       IsU 3       7:11       3-8       1:20       Punt         Ist       IA 25       15:00       6-13       3:48       Punt       1st       NEV AD       1:12       3-8       1:28       Punt         IA35       9:44       5-20       2:33       Punt       NEV 2D       1:1:12       3-8       1:28       Punt         IA35       9:44       5-20       2:33       Punt       NEV 2D       1:1:13       3-8       1:28       Punt         IA35       0:41       2:43       4:41       2:40       TOUCHDOWN       NEV 2D       2:33       3:10       Punt         IA30       0:40       1-(-2)       0:04       HALF       NEV 2D       2:32       3:3       1:20       Punt         IA30       0:39       3-(-1)       0:52       Punt       NEV 2D       2							310					
IA 22         3:06         5-11         0:48         Downs         4th         ISU 29         7:02         6-12         3:56         Punt           NEVADJ         IA 37         0:38         6-43         0:38         Missed FG         IA 33         2:18         4-6         1:40         Downs           NEVADJ         START         Time         PLAYS-YDS         TOP         RESULT         IA 35         9:40         5:50         CP         RESULT         1:51         NEV 40         4:54         2:40         0:18         TOUCHDOWN         NEV 42         6:17         2:45         Punt           A1 5         9:44         4:41         2:20         TOUCHDOWN         NEV 25         0:23         3:3         1:20         Punt           A1 5         6:57         9:21         4:15         FIELD GOAL         NEV 25         0:23         3:3         1:20         Punt           3rd         IA 9         12:11         3-9         2:09         Punt         NEV 25         2:40         3:1-23         4:44         Missed FG           4th         IA 24         12:16         6:11         2:50         Punt         NEV 25         2:22         6:18         2:49         Punt </td <td>//th</td> <td></td>	//th											
IA 27         0:38         6-43         0:38         Missed FG         IA 33         2:18         4-6         1:40         Downs           NEVADJ         CTR.         START         TIME         PLAYS-YDS         TOP         RESULT         Output         CTR.         START         TIME         PLAYS-YDS         TOP         RESULT         QTR.         START         TIME         PLAYS-YDS         TOP         RESULT           1st         IA 35         9:44         5-20         2:33         Punt         NEV 20         11:12         3-8         2:17         Punt           1A 35         9:44         2:40         0:18         TOUCHDOWN         NEV 25         9:42         6:17         2:45         Punt           2nd         IA 6         14:69         1:(-2)         0:04         HALF         NEV 25         9:42         6:18         2:49         Punt           3rd         IA 39         5:31         5:46         2:38         FIELD GOAL         NEV 25         1:40         0:20         Punt           4th         IA 37         0:39         3-(-1)         0:52         Punt         NEV 25         1:40         2:46         2:31         Punt           1A 42<	401						4th					
QTR.         START         TIME         PLAYS-YDS         TOP         RESULT         QTR.         START         TIME         PLAYS-YDS         TOP         RESULT           1st         1A 25         15:0         6-13         3:48         Punt         1st         NEV 20         11:12         3-8         1:28         Punt           NEV 40         4:54         2-40         0:18         TOUCHDOWN         NEV 25         4:36         5-10         1:33         Interception           1A 6         14:03         11-69         4:21         FIELD GOAL         2nd         NEV 25         9:42         6-17         2:45         Punt           1A 30         0:44         1-(2)         0:40         HAF         3rd         NEV 25         9:42         6-17         2:45         Punt           1A 30         0:44         1-(2)         0:40         HAF         3rd         NEV 35         15:00         6-18         2:49         Punt           1A 30         0:211         3-9         2:09         Punt         NEV 35         15:00         6-18         2:49         Punt           1A 43         13:3         1:55         0:11         TOUCHDOWN         NEV 35         1:02 </td <td></td>												
QTR.         START         TIME         PLAYS-YDS         TOP         RESULT         QTR.         START         TIME         PLAYS-YDS         TOP         RESULT           1st         1A 25         15:0         6-13         3:48         Punt         1st         NEV 20         11:12         3-8         1:28         Punt           NEV 40         4:54         2-40         0:18         TOUCHDOWN         NEV 25         4:36         5-10         1:33         Interception           1A 6         14:03         11-69         4:21         FIELD GOAL         2nd         NEV 25         9:42         6-17         2:45         Punt           1A 30         0:44         1-(2)         0:40         HAF         3rd         NEV 25         9:42         6-17         2:45         Punt           1A 30         0:44         1-(2)         0:40         HAF         3rd         NEV 35         15:00         6-18         2:49         Punt           1A 30         0:211         3-9         2:09         Punt         NEV 35         15:00         6-18         2:49         Punt           1A 43         13:3         1:55         0:11         TOUCHDOWN         NEV 35         1:02 </td <td></td> <td>^</td> <td></td> <td></td> <td></td> <td></td> <td>NEVAD</td> <td>^</td> <td></td> <td></td> <td></td> <td></td>		^					NEVAD	^				
1st         IA 25         15:00         6-13         3:48         Punt         1st         NEV 20         11:12         3-8         1:28         Punt           IA 35         9:44         5-20         2:33         Punt         NEV 3         7:11         3-8         2:17         Punt           NEV 40         4:54         2-40         0:18         TOUCHDOWN         NEV 25         9:23         3-3         1:20         Punt           2nd         IA 6         14:03         11-69         4:21         FIELD GOAL         2nd         NEV 25         9:42         6-17         2:45         Punt           IA 30         0:04         1-(-2)         0:04         HALF         3rd         NEV 25         9:42         6-17         2:45         Punt           3rd         IA 9         12:11         3-9         2:09         Punt         NEV 25         2:40         3-(6)         2:01         Punt           41A 3         1A 39         5:18         5-46         2:38         FIELD GOAL         NEV 25         2:40         3-(6)         2:01         Punt           4th         IA 24         12:16         6-11         2:50         Punt         NEV 25         8:2			TIME	Ρι ΔΥΧ-ΥΠΧ	тор	RESULT			TIME	PLAYS-YDS	TOP	RESULT
IA 35         9:44         5-20         2:33         Punt         NEV 31         7:11         3-8         2:17         Punt           NEV 40         4:54         2-40         0:18         TOUCHDOWN         NEV 25         4:36         5-10         1:53         Interception           2nd         IA 6         14:03         11-69         4:21         FIELD GOAL         NEV 25         9:23         3-3         1:20         Punt           1A 35         6:57         9-21         4:35         Punt         NEV 25         9:23         5:00         6-18         2:149         Punt           3rd         IA 30         0:04         1-(-2)         0:04         HALF         3rd         NEV 25         2:20         6-18         2:149         Punt           3rd         IA 9         12:11         3-9         2:09         Punt         NEV 25         2:00         3-(-6)         2:31         Punt           4th         IA 24         12:16         6-11         2:50         Punt         NEV 25         3:20         3-(-6)         2:31         Punt           4th         IA 25         8:33         1-55         0:11         TOUCHDOWN         NEV 25         8:22												
NEV 40         4:54         2:40         0:18         TOUCHDOWN         NEV 25         4:36         5:10         1:53         Interception           2nd         1A 6         14:03         11-69         4:21         TOUCHDOWN         NEV 42         0:23         3-3         1:20         Punt           1A 35         6:57         9:21         4:35         Punt         NEV 25         9:42         6-17         2:45         Punt           1A 30         0:04         1-(-2)         0:04         HALF         3rd         NEV 25         9:42         6-18         2:49         Punt           3rd         1A 39         5:18         5-46         2:38         FIELD GOAL         NEV 25         2:40         3-(-6)         2:01         Punt           1A 37         0:39         3-(-1)         0:52         Punt         NEV 25         2:40         3-(-6)         2:01         Punt           1A 45         8:33         1-55         0:11         TOUCHDOWN         NEV 25         8:22         5-21         2:18         Punt           1A 15         6:04         7-35         3:18         Punt         NEV 25         8:22         5-21         2:26         10         D:45 <td></td>												
NEV 41         2:43         4-41         2:20         TOUCHDOWN         NEV 25         0:23         3-3         1:20         Punt           2nd         A6         14:03         11-69         4:21         FIELD GOAL         NEV 25         9:42         6-17         2:45         Punt           A30         0:04         1-(-2)         0:04         HALF         NEV 25         9:42         6-18         2:18         Punt           A39         5:18         5-46         2:38         FIELD GOAL         NEV 25         2:40         3-(-6)         2:01         Punt           41h         A27         0:39         3-(-1)         0:52         Punt         NEV 25         2:40         3-(-6)         2:01         Punt           4th         IA 24         12:16         6-11         2:50         Punt         NEV 25         2:40         3-(-6)         2:01         Punt           4th         IA 5         8:33         1-55         0:11         TOUCHDOWN         NEV 25         8:22         5-21         2:18         Punt           1st         IA 42         10:06         4-10         1:55         PUNT         NEV 25         15:00         12-66         4:46			4:54			TOUCHDOWN						Interception
2nd       IA 6       14:03       11-69       4:21       FIELD GOAL       2nd       NEV 25       9:42       6-17       2:45       Punt         IA 35       6:57       9-21       4:35       Punt       NEV 2       2:22       6-18       2:18       Punt         3rd       IA 9       12:11       3-9       2:09       Punt       NEV 35       15:00       6-18       2:49       Punt         1A 39       5:18       5-46       2:38       FIELD GOAL       NEV 35       10:02       11-23       4:44       Missed FG         1A 37       0:39       3:(-1)       0:52       Punt       NEV 35       3:26       3:2       8:33       Punt         4th       IA 5       8:33       1-55       0:11       TOUCHDOWN       NEV 13       9:26       3:2       8:33       Punt         Ist       IA 42       10:06       4-10       1:55       Punt       NEV 14       2:46       7:43       Punt         Ist       IA 42       10:06       4-10       1:55       Punt       NEV 12       1:500       12-66       4:46       FIELD GOAL         Ist       IA 42       10:06       4-10       1:55       Punt		NEV 41	2:43	4-41	2:20	TOUCHDOWN		<b>NEV 25</b>	0:23		1:20	
IA 30       0:04       1-(-2)       0:04       HALF       3rd       NEV 35       15:00       6-18       2:49       Punt         3rd       IA 9       12:11       3-9       2:09       Punt       NEV 38       10:02       11-23       4:44       Missed FG         IA 37       0:39       5:18       5-46       2:38       FIELD GOAL       NEV 25       2:40       3-(-6)       2:01       Punt         4th       IA 24       12:16       6-11       2:50       Punt       Ath       NEV 25       8:22       5-21       2:18       Punt         4th       IA 15       6:04       7-35       3:18       Punt       NEV 25       8:22       5-21       2:18       Punt         NEV 25       8:10       NEV 14       2:46       5-23       2:46       END         QTR. START       TIME       PLAYS-YDS       TOP       RESULT         1st       IA 21       0:06       4-10       155       PUNT       1st       RUT 4       8:11       5-14       2:45       INTERCEPTION         2ND       IA 16       14:07       8-42       4:49       PUNT       RUT 4       8:11       5-14       2:45 <td< td=""><td>2nd</td><td>IA 6</td><td>14:03</td><td></td><td>4:21</td><td>FIELD GOAL</td><td>2nd</td><td>NEV 25</td><td></td><td>6-17</td><td>2:45</td><td>Punt</td></td<>	2nd	IA 6	14:03		4:21	FIELD GOAL	2nd	NEV 25		6-17	2:45	Punt
3rd       IA 9       12:11       3-9       2:09       Punt         IA 39       5:18       5-46       2:38       FIELD GOAL       NEV 25       2:40       3-(-6)       2:01       Punt         4th       IA 24       12:16       6-11       2:50       Punt       NEV 25       2:40       3-(-6)       2:01       Punt         4th       IA 45       8:33       1-55       0:11       TOUCHDOWN       NEV 13       9:26       3-2       8:33       Punt         RUTGER:         QTR.       START       TIME       PLAYS-YDS       TOP       RESULT       NEV 14       2:46       5-23       2:46       END         1st       IA 42       10:06       4-10       1:55       PUNT       RUT 45       5:00       12-66       4:46       FIELD GOAL         1st       IA 42       10:06       4-10       1:55       PUNT       RUT 45       5:16       6-17       2:51       PUNT         1a 6       5:00       12-87       4:39       FIELD GOAL       RUT 45       8:14       5:42       Interception         1a 6       5:00       12-87       4:39       PUNT       RUT 45       8:14       9-75 <td></td>												
IA 39       5:18       5-46       2:38       FIELD GOAL       A       NEV 25       2:40       3-(-6)       2:01       Punt         4th       IA 37       0:39       3-(-1)       0:52       Punt       NEV 21       14:47       6-16       2:31       Punt         4th       IA 24       12:16       6-11       2:50       Punt       NEV 13       9:26       3-2       8:33       Punt         IA 55       6:04       7-35       3:18       Punt       NEV 13       9:26       3-2       8:33       Punt         RUTGER:         QTR.       START       TIME       PLAYS-YDS       TOP       RESULT       NEV 14       2:46       5-23       2:46       END         1ST       IA 42       10:06       4-10       1:55       PUNT       RUT 48       8:11       5-14       2:46       FIELD GOAL         1ST       IA 42       10:06       4-10       1:55       PUNT       RUT 48       8:11       5-14       2:45       INTERCEPTION         2ND       IA 16       14:07       8-42       4:49       PUNT       RUT 48       8:11       5-14       2:45       INTERCEPTION         3							3rd					
4th       IA 37       0:39       3-(-1)       0:52       Punt         4th       IA 24       12:16       6-11       2:50       Punt         IA 45       8:33       1-55       0:11       TOUCHDOWN       NEV 13       9:26       3-2       8:33       Punt         NEV 14       2:46       5-23       2:46       END         RUTGERS         QTR.       START       TIME       PLAYS-YDS       TOP       RESULT       NEV 14       2:46       5-23       2:46       END         1ST       IA 42       10:06       4-10       1:55       PUNT       NEV       155       16:0AL       7:0B       RESULT       NUT 48       8:11       5-14       2:46       FIELD GOAL         1ST       IA 42       10:06       4-10       1:55       PUNT       RUT 48       8:11       5-14       2:45       INTERCEPTION         1A 6       14:07       8-42       4:49       PUNT       RUT 25       5:26       6-17       2:51       PUNT         1A 6       5:00       12-87       4:39       FIELD GOAL       RUT 37       0:31       3-2       1:24       PUNT         1A 62       5:42       <	3rd											
4th       IA 24       12:16       6-11       2:50       Punt         IA 45       8:33       1-55       0:11       TOUCHDOWN       NEV 25       8:22       5-21       2:18       Punt         NEV 14       2:46       5-23       2:46       END         RUTGERS         QTR.       START       TIME       PLAYS-YDS       TOP       RESULT       START       TIME       PLAYS-YDS       TOP       RESULT         1ST       IA 42       10:06       4-10       1:55       PUNT       RUT       RUT       START       TIME       PLAYS-YDS       TOP       RESULT         1ST       IA 42       10:06       4-10       1:55       PUNT       RUT       RUT 45       5:42       4:1       2:04       PUNT         2ND       IA 16       14:07       8-42       4:49       PUNT       RUT 25       5:26       6-17       2:51       PUNT         3RD       IA 25       14:54       9-75       4:45       TOUCHDOWN       RUT 25       8:28       5-23       3:28       PUNT         4TH       IA 7       13:46       3-6       1:29       PUNT       RUT 25       0:17       1-(-5)												
IA 45       8:33       1-55       0:11       TOUCHDOWN       NEV 25       8:22       5-21       2:18       Punt         RUTGER:         QTR.       START       TIME       PLAYS-YDS       TOP       RESULT         1ST       IA 42       10:06       4-10       1:55       PUNT       START       TIME       PLAYS-YDS       TOP       RESULT       START       TIME       PLAYS-YDS       TOP       RESULT         1ST       IA 42       10:06       4-10       1:55       PUNT       Tot       RUT 44       8:11       5-14       2:45       INTERCEPTION         2ND       IA 16       14:07       8-42       4:49       PUNT       RUT 4       8:11       5-14       2:45       INTERCEPTION         3RD       IA 25       14:54       9-75       4:45       TOUCHDOWN       RUT 37       0:31       3-2       1:24       PUNT         4TH       IA 7       13:46       3-6       1:29       PUNT       RUT 25       8:28       5-23       3:28       PUNT         IA 25       11:15       9-42       5:07       FIELD GOAL       RUT 25       0:04       8:40       4:22       INTERCEPTION	1+b						4th					
IA 15       6:04       7-35       3:18       Punt       NEV 14       2:46       5-23       2:46       END         RUTGERS       QTR.       START       TIME       PLAYS-YDS       TOP       RESULT       GTR.       START       TIME       PLAYS-YDS       TOP       RESULT         1st       IA 42       10:06       4-10       1:55       PUNT       RUT 45       5:10       12-66       4:46       IFIELD GOAL         2ND       IA 16       14:07       8-42       4:49       PUNT       RUT 45       5:26       6-17       2:51       PUNT         3RD       IA 25       14:54       9-75       4:45       TOUCHDOWN       RUT 37       0:31       3-2       1:24       PUNT         4TH       IA 7       13:46       3-6       1:29       PUNT       RUT 25       8:28       5-23       3:28       PUNT         4TH       IA 7       13:46       3-6       1:29       PUNT       RUT 25       0:17       1-(-5)       0:17       HALF         IA 25       11:15       9-42       5:07       FIELD GOAL       3RD       RUT 25       0:17       1-(-5)       0:17       HALF         IA 42       3:49 <td>401</td> <td></td>	401											
RUTGER:         Time         PLAYS-YDS         TOP         RESULT         START         TIME         PLAYS-YDS         TOP         RESULT           1st         IA 42         10:06         4-10         1:55         PUNT         Ist         RUT 42         15:00         12-66         4:46         FIELD GOAL           2ND         IA 16         14:07         8-42         4:49         PUNT         RUT 4         8:11         5-14         2:45         INTERCEPTION           3RD         IA 25         14:54         9-75         4:45         TOUCHDOWN         RUT 37         0:31         3-2         1:24         PUNT           4TH         IA 7         13:46         3-6         1:29         PUNT         RUT 25         8:28         5-23         3:28         PUNT           4TH         IA 7         13:46         3-6         1:29         PUNT         RUT 25         0:17         1-(-5)         0:17         HALF           IA 25         11:15         9-42         5:07         FIELD GOAL         3RD         RUT 25         0:17         1-(-5)         0:17         HALF           IA 42         3:49         3-1         1:02         PUNT         RUT 37         1:04												
QTR.         START         TIME         PLAYS-YDS         TOP         RESULT         QTR.         START         TIME         PLAYS-YDS         TOP         RESULT           1ST         IA 42         10:06         4-10         1:55         PUNT         1st         RUT 25         15:00         12-66         4:46         FIELD GOAL           2ND         IA 16         14:07         8-42         4:49         PUNT         RUT 25         5:26         6-17         2:51         PUNT           3RD         IA 25         14:54         9-75         4:45         TOUCHDOWN         2ND         RUT 37         0:31         3-2         1:24         PUNT           4TH         IA 7         13:46         3-6         1:29         PUNT         RUT 25         8:28         5-23         3:28         PUNT           4TH         IA 7         13:46         3-6         1:29         PUNT         RUT 25         0:17         1-(-5)         0:17         HALF           IA 25         11:15         9-42         5:07         FIELD GOAL         3RD         RUT 23         10:04         8-23         2:20         FUMBLE           IA 42         3:49         3-1         1:02	Dure-						Dura					
1ST       IA 42       10:06       4-10       1:55       PUNT       1ST       RUT 25       15:00       12-66       4:46       FIELD GOAL         2ND       IA 16       14:07       8-42       4:49       PUNT       RUT 4       8:11       5-14       2:45       INTERCEPTION         2ND       IA 6       5:00       12-87       4:39       FIELD GOAL       RUT 37       0:31       3-2       1:24       PUNT         3RD       IA 25       14:54       9-75       4:45       TOUCHDOWN       2ND       RUT 7       9:18       3-23       0:50       FUMBLE         4TH       IA 7       13:46       3-6       1:29       PUNT       RUT 25       0:17       1-(-5)       0:17       HALF         IA 25       11:15       9-42       5:07       FIELD GOAL       3RD       RUT 23       10:04       8-40       4:22       INTERCEPTION         IA 42       3:49       3-1       1:02       PUNT       RUT 11       3:43       16-82       4:57       DOWNS         IA 42       3:49       3-1       1:02       PUNT       RUT 11       3:43       16-82       4:57       DOWNS         RUT 44       1:19       <			TINAS	DI AVE VES	TOP	Prout			TINAS	DI AVC VDC	TOP	DECLUT
IA 21         2:35         4-1         2:04         PUNT         RUT 4         8:11         5-14         2:45         INTERCEPTION           2ND         IA 16         14:07         8-42         4:49         PUNT         RUT 25         5:26         6-17         2:51         PUNT           3RD         IA 25         14:54         9-75         4:45         TOUCHDOWN         2ND         RUT 7         9:18         3-23         0:50         FUMBLE           3RD         IA 25         14:54         9-75         4:45         TOUCHDOWN         2ND         RUT 7         9:18         3-23         0:50         FUMBLE           4TH         IA 7         13:46         3-6         1:29         PUNT         RUT 25         0:17         1-(-5)         0:17         HALF           IA 25         11:15         9-42         5:07         FIELD GOAL         3RD         RUT 23         10:04         8-40         4:22         INTERCEPTION           IA 25         11:15         9-42         5:07         FIELD GOAL         3RD         RUT 23         10:04         8-40         4:22         INTERCEPTION           IA 42         3:49         3-1         1:02         PUNT         <												
2ND         IA 16         14:07         8-42         4:49         PUNT         RUT 25         5:26         6-17         2:51         PUNT           3RD         IA 25         14:54         9-75         4:39         FIELD GOAL         RUT 37         0:31         3-2         1:24         PUNT           3RD         IA 25         14:54         9-75         4:45         TOUCHDOWN         2ND         RUT 7         9:18         3-23         0:50         FUMBLE           4TH         IA 7         13:46         3-6         1:29         PUNT         RUT 25         8:28         5-23         3:28         PUNT           IA 25         11:15         9-42         5:07         FIELD GOAL         3RD         RUT 23         10:04         8-40         4:22         INTERCEPTION           IA 42         3:49         3-1         1:02         PUNT         RUT 11         3:43         16-82         4:57         DOWNS           RUT 44         1:19         2-6         1:19         END         4TH         RUT 37         12:17         5-63         1:02         TOUCHDOWN           RUT 44         1:19         2-6         1:19         END         4TH         RUT 37	121						131					
IA 6         5:00         12-87         4:39         FIELD GOAL         RUT 37         0:31         3-2         1:24         PUNT           3RD         IA 25         14:54         9-75         4:45         TOUCHDOWN         RUT 7         9:18         3-23         0:50         FUMBLE           ATH         IA 7         13:46         3-6         1:29         PUNT         RUT 25         8:28         5-23         3:28         PUNT           IA 25         11:15         9-42         5:07         FIELD GOAL         3RD         RUT 23         10:04         8-40         4:22         INTERCEPTION           IA 42         3:49         3-1         1:02         PUNT         RUT 11         3:43         16-82         4:57         DOWNS           RUT 44         1:19         2-6         1:19         END         4TH         RUT 37         12:17         5-63         1:02         TOUCHDOWN           RUT 44         1:19         2-6         1:19         END         4TH         RUT 37         12:17         5-63         1:02         TOUCHDOWN	2ND											
3RD         IA 25         14:54         9-75         4:45         TOUCHDOWN         2ND         RUT 7         9:18         3-23         0:50         FUMBLE           RUT 45         5:42         3-(-1)         1:59         PUNT         RUT 25         8:28         5-23         3:28         PUNT           4TH         IA 7         13:46         3-6         1:29         PUNT         RUT 25         0:17         1-(-5)         0:17         HALF           IA 25         11:15         9-42         5:07         FIELD GOAL         3RD         RUT 23         10:04         8-40         4:22         INTERCEPTION           IA 42         3:49         3-1         1:02         PUNT         RUT 11         3:43         16-82         4:57         DOWNS           RUT 44         1:19         2-6         1:19         END         4TH         RUT 37         12:17         5-63         1:02         TOUCHDOWN           RUT 25         6:08         8-33         2:19         DOWNS         2:19         DOWNS	2110											
RUT 45         5:42         3-(-1)         1:59         PUNT         RUT 25         8:28         5-23         3:28         PUNT           4TH         IA 7         13:46         3-6         1:29         PUNT         RUT 25         0:17         1-(-5)         0:17         HALF           IA 25         11:15         9-42         5:07         FIELD GOAL         3RD         RUT 23         10:04         8-40         4:22         INTERCEPTION           IA 42         3:49         3-1         1:02         PUNT         RUT 11         3:43         16-82         4:57         DOWNS           RUT 44         1:19         2-6         1:19         END         4TH         RUT 37         12:17         5-63         1:02         TOUCHDOWN           RUT 25         6:08         8-33         2:19         DOWNS         2:19         DOWNS	3rd						2ND					
4TH         IA 7         13:46         3-6         1:29         PUNT         RUT 25         0:17         1-(-5)         0:17         HALF           IA 25         11:15         9-42         5:07         FIELD GOAL         3RD         RUT 23         10:04         8-40         4:22         INTERCEPTION           IA 42         3:49         3-1         1:02         PUNT         RUT 11         3:43         16-82         4:57         DOWNS           RUT 44         1:19         2-6         1:19         END         4TH         RUT 37         12:17         5-63         1:02         TOUCHDOWN           RUT 25         6:08         8-33         2:19         DOWNS         100												
IA 25       11:15       9-42       5:07       FIELD GOAL       3RD       RUT 23       10:04       8-40       4:22       INTERCEPTION         IA 42       3:49       3-1       1:02       PUNT       RUT 11       3:43       16-82       4:57       DOWNS         RUT 44       1:19       2-6       1:19       END       4TH       RUT 37       12:17       5-63       1:02       TOUCHDOWN         RUT 25       6:08       8-33       2:19       DOWNS	4тн											
RUT 44 1:19 2-6 1:19 END 4TH RUT 37 12:17 5-63 1:02 TOUCHDOWN RUT 25 6:08 8-33 2:19 Downs		IA 25	11:15		5:07	FIELD GOAL	3rd	RUT 23			4:22	
RUT 25 6:08 8-33 2:19 DOWNS												
		RUT 44	1:19	2-6	1:19	END	4тн					
RUT 6 2:47 3-(-2) 1:28 PUNT												
								RUT 6	2:47	3-(-2)	1:28	PUNT





34 Bowl Games 11 Big Ten Championships 30 Consensus All-America Honors 17 CFB Hall of Fame Inductees

Honors 17 CFB Hun of Fume made

IOWA DRIVE CHARTS							OPPONENT DRIVE CHARTS					
MICHIO QTR. 1ST 2ND	GAN Start IA 21 IA 9 IA 25	<b>TIME</b> 9:47 3:07 8:28	<b>PLAYS-YDS</b> 3-6 7-49 7-15	<b>TOP</b> 1:28 2:39 4:59	<b>Result</b> Punt Punt Punt	Michie Qtr. 1st	GAN START UM 25 UM 21 UM 20	<b>TIME</b> 15:00 8:19 0:28	<b>PLAYS-YDS</b> 11-75 8-35 13-54	<b>TOP</b> 5:07 5:12 7:00	<b>Result</b> TOUCHDOWN PUNT FIELD GOAL	
3rd	IA 25 IA 25 IA 25 UM 44	0:09 15:00 7:51 2:33	1-6 3-(-1) 5-(-7) 7-44	0:09 1:37 3:03 2:37	HALF PUNT PUNT TOUCHDOWN	2nd 3rd 4th	UM 22 UM 33 UM 21 UM 25	3:29 13:23 4:48 14:56	13-61 10-67 3-(-13) 3-8	3:20 5:32 2:15 2:19	FIELD GOAL TOUCHDOWN PUNT PUNT	
4тн	IA 17 IA 42 IA 25	12:37 4:01 1:19	13-78 4-(-14) 5-75	6:56 1:31 1:11	Downs Downs TOUCHDOWN		UM 5 IA 28 UM 25	5:41 2:30 0:06	3-3 3-28 1-(-2)	1:40 1:11 0:06	Punt TOUCHDOWN END	
ILLINOIS							ILLINOIS					
<b>Qtr.</b> 1st 2nd	<b>START</b> IA 27 IA 2 ILL 35 ILL 5 IA 21	<b>TIME</b> 8:58 13:33 7:55 6:16 4:16 1:38	PLAYS-YDS 10-59 3-6 3-(-11) 3-(-6) 4(-4) 10-52	<b>TOP</b> 5:07 1:28 1:39 1:49 1:28 1:26	RESULT FIELD GOAL PUNT PUNT FIELD GOAL MISSED FG	QTR. 1st 2nd	<b>START</b> ILL 25 ILL 25 ILL 44 ILL 14 ILL 25 ILL 27	<b>TIME</b> 15:00 3:51 12:05 4:27 2:48 0:12	PLAYS-YDS 17-66 12-36 9-37 2-(-9) 3-8 1-(-1)	<b>TOP</b> 5:57 5:18 4:05 0:11 1:10 0:12	<b>RESULT</b> FIELD GOAL PUNT FIELD GOAL FUMBLE PUNT HALF	
3rd	IA 21 IA 30 IA 25 IA 2	14:58 12:27 9:40 2:24	3-(-4) 4-(-19) 7-26 9-52	1:32 1:31 1:31 4:03	Punt Punt Punt Punt	3rd 4th	ILL 32 ILL 45 ILL 9 ILL 15	13:26 10:56 6:02 13:21	3-0 3-(-9) 7-47 9-81	0:59 1:16 3:38 3:25	Punt Punt Punt Interception	
4тн	IA 1 IA 22 IA 16	9:56 2:46 1:12	3-5 4-25 6-4	2:37 1:10 1:12	PUNT INTERCEPTION END		IA 45 ILL 33	7:19 1:36	9-26 3-4	4:30 0:24	FIELD GOAL PUNT	

FOOTB





34 Bowl Games 11 Big Ten Championships 30 Consensus All-America Honors 17 CFB Hall of Fame Inductees

# PASSING

# Alex Padilla (Jr.)

Att: 28 at Northwestern (11/6/21) Comp: 18 at Northwestern (11/6/21) Yards: 206 vs. Minnesota (11/13/21) Long: 72 vs. Minnesota (11/13/21) TD: 2 vs. Minnesota (11/13/21)

# Spencer Petras (Sr.)

Att: 50 vs. Northwestern (10/31/20) Comp: 26 vs. Northwestern (10/31/20) Yards: 265 at Purdue (10/24/20) Long: 67 at Maryland (10/1/21) TD: 3, 2X, last at Maryland (10/1/21)

# Tory Taylor (Jr.)

Att: 1 vs. Kent State (9/18/21) Comp: 1 vs. Kent State (9/18/21) Yards: 3 vs. Kent State (9/18/21) Long: 3 vs. Kent State (9/18/21)

Gavin Williams (So.) Att: 1 vs. Michigan (12/4/21)

# **RUSHING**

Arland Bruce VI (So.) Att: 5 vs. Illinois (11/20/21) Yards: 21 vs. Kentucky (1/1/22) Long: 20 vs. Kentucky (1/1/22) TD: 1, 3X, last vs. Kentucky (1/1/22)

# Kaleb Johnson (Fr.)

Att: 15 at Rutgers (9/24/22) Yards: 103 vs. Nevada (9/17/22) Long: 55 vs. Nevada (9/17/22) TD: 2 vs. Nevada (9/17/22)

# Keagan Johnson (So.)

Att: 1, 3X, last at Nebraska (11/26/21) Yards: 12 at Wisconsin (10/30/21) Long: 12 at Wisconsin (10/30/21)

# Alex Padilla (Jr.)

Att: 6 vs. Illinois (11/20/21) Yards: 7 vs. Michigan State (11/7/20) Long: 6, 2X, last vs. Illinois (11/20/21) TD: 1 vs. Minnesota (11/13/21)

Turner Pallissard (Sr.) Att: 1 vs. MTSU (9/28/19)

# Jaziun Patterson (Fr.)

Att: 6 vs. Nevada (9/17/22) Yards: 20 vs. Nevada (9/17/22) Long: 6 vs. Nevada (9/17/22)

# Spencer Petras (Sr.)

Att: 10 at Illinois (10/8/22) Yards: 15 vs. Indiana (9/4/21) Long: 16 at Illinois (10/8/22) TD: 2 at Maryland (10/1/21)

# Monte Pottebaum (Sr.)

Att: 3, 3X, last at Wisconsin (10/30/21) Yards: 29 at Nebraska (11/26/21) Long: 26 at Nebraska (11/26/21) TD: 1 at Maryland (10/1/21)

# Nico Ragaini (Sr.)

Att: 1, 2X, last at Minnesota (11/13/20) Yards: 2 vs. Miami, Ohio (8/31/19) Long: 2 vs. Miami, Ohio (8/31/19) TD: 1 at Minnesota (11/13/20)

# Gavin Williams (So.)

Att: 16, 2X, last vs. Nevada (9/17/22) Yards: 98 vs. Kentucky (1/1/22) Long: 19 vs. Kentucky (1/1/22)

#### Leshon Williams (So.)

Att: 24 vs. South Dakota State (9/3/22) Yards: 72 vs. South Dakota State (9/3/22) Long: 21, 2X, last at Illinois (10/8/22) TD: 1 vs. Iowa State (9/10/22)

# RECEIVING

Brody Brecht (So.) Catches: 2 vs. Michigan (10/1/22) Yards: 38 vs. Michigan (10/1/22)

Arland Bruce VI (So.) Catches: 6 at Maryland (10/1/21) Yards: 68 vs. South Dakota State (9/3/22) Long: 28 vs. Illinois (11/20/21) TD: 1, 2X, last vs. Nevada (9/17/22)

Kaleb Johnson (Fr.) Catches: 1 vs. Nevada (9/17/22) Yards: 7 vs. Nevada (9/17/22)

Keagan Johnson (So.) Catches: 5 at Northwestern (11/6/21) Yards: 92 vs. Colorado State (9/25/21) Long: 49 vs. Colorado State (9/25/21) TD: 1, 2X, last vs. Minnesota (11/13/21)

# Luke Lachey (So.)

Catches: 4 vs. Michigan (10/1/22) Yards: 84 vs. Michigan (10/1/22) Long: 34 vs. Michigan (10/1/22) TD: 1 vs. Michigan (10/1/22)

# Sam LaPorta (Sr.)

Catches: 9 at Illinois (10/8/22) Yards: 122 vs. Kentucky (1/1/22) Long: 42 at Rutgers (9/24/22) TD: 1, 4X, last vs. Kentucky (1/1/22)

Monte Pottebaum (Sr.) Catches: 2 vs. Kent State (9/18/21) Yards: 20 at Illinois (12/5/20) Long: 20 at Illinois (12/5/20)

# Nico Ragaini (Sr.)

Catches: 7, 2X, last at Illinois (10/8/22) Yards: 73 vs. Penn State (10/9/21) Long: 48 vs. Kent State (9/18/21) TD: 1, 3X, last vs. Penn State (10/9/21)

# Jackson Ritter (Jr.) Catches: 1, 2X, last vs. Kent State (9/18/21) Yards: 9 at Iowa State (9/11/21) Long: 9 at Iowa State (9/11/21)

Alec Wick (RS Fr.) Catches: 1, 2X, last vs. Michigan (10/1/22) Yards: 17 vs. Michigan (10/1/22) Long: 17 vs. Michigan (10/1/22)

Gavin Williams (So.) Catches: 3, 2X, last vs. Nevada (9/17/22) Yards: 34 vs. Nevada (9/17/22 Long: 32 vs. Nevada (9/17/22)

# Leshon Williams (So.)

Catches: 2, 2X, last at Rutgers (9/24/22) Yards: 23 vs. South Dakota State (9/3/22) Long: 15 vs. South Dakota State (9/3/22)

# DEFENSE

# Seth Benson (Sr.)

Seth Benson (Sr.) Tackles: 14 vs. Michigan (10/1/22) Solo: 10, 2X, last vs. Purdue (10/16/21) Asst: 9, vs. Iowa State (9/10/22) Sack: 1, 4X, last vs. Michigan (12/4/21) INT: 1 at Iowa State (9/11/21) TFL: 1.5, 2X, last vs. Colorado State (9/25/21) QH: 2, 2X, last vs. South Dakota State (9/3/22) PB: 2 vs. Illinois (11/20/21) EP: 1 at Illinois (10/8/22) FR: 1 at Illinois (10/8/22)

Yahya Black (So.) Tackles: 4 vs. Colorado State (9/25/21) Solo: 2 vs. Colorado State (9/25/21) Asst: 2, 4X, last vs. Kentucky (1/1/22) TFL: 0.5 at Penn State (11/21/20) FF: 1 vs. Colorado State (9/25/21) PB: 1, 3X, last vs. South Dakota State (9/3/22)

Reggie Bracy (Jr.) Tackles: 2, 4X, last vs. Nevada (9/17/22) Solo: 2, 2X, last vs. Nevada (9/17/22) Asst: 2 vs. Indiana (9/4/21) PB: 1 at Minnesota (11/13/20)

Arland Bruce IV (So.) Tackles: 1 vs. Penn State (10/9/21) Asst: 1 vs. Penn State (10/9/21)

# Jack Campbell (Sr.)

Tackles: 18 vs. Colorado State (9/25/21) Solo: 7, 3X, last at Illinois (10/8/22) Asst: 14 at Nebraska (11/26/21) Sacks: 1 at Penn State (11/21/20) TFL: 2.0 vs. Nebraska (11/27/20) FF: 1, 2X, last vs. Kent State (9/18/21) FR: 1, 3X, last at Illinois (10/8/22) Fumble TD: 1 at Iowa State (9/11/2 INT: 1, 3X, last vs. Michigan (12/4/21) INT TD: 1 vs. Illinois (11/20/21) QH: 2 vs. Purdue (10/16/21) PB: 3 vs. Wisconsin (12/12/20) Safety: 1 vs. South Dakota State (9/3/22)

# Sebastian Castro (Jr.)

Tackles: 5 vs. Michigan (10/1/22) Solo: 3 vs. Michigan (10/1/22) Asst: 2, 2X last vs. Michigan (10/1/22) FF: 1, 2X, last at Rutgers (9/24/22) PB: 1, 2X, last vs. Michigan (10/1/22)

# Dallas Craddieth (Sr.)

Tackles: 1 vs. Purdue (10/16/21) Asst: 1 vs. Purdue (10/16/21)

# Deontae Craig (So.)

Tackles: 3, 2X, last vs. Michigan (10/1/22) Solo: 1, 6X, last vs. Michigan (10/1/22) Ast.: 3 vs. Michigan (12/4/21) Sacks: 1, 2X, last vs. Michigan (10/1/22) TFL: 1, 3X, last vs. Michigan (10/1/22) QH: 2 at Rutgers (9/24/22) PB: 1 at Illinois (10/8/22)





34 Bowl Games 11 Big Ten Championships 30 Consensus All-America Honors 17 CFB Hall of Fame Inductees

# Cooper DeJean (So.)

Tackles: 11 vs. Iowa State (9/10/22) Solo: 6, 2X, last at Illinois (10/8/22) Asst: 5 vs. Iowa State (9/10/22) INT: 1, 2X, at Rutgers (9/24/22) INT TD: 1 at Rutgers (9/24/22) PB: 2, 2X, last vs. Nevada (9/17/22)

# Luke Elkin (So.)

Tackles: 1, 2X, last vs. Nevada (9/17/22) Asst: 1, vs. Nevada (9/17/22) Solo: 1, vs. South Dakota State (9/3/22)

# Joe Evans (Sr.)

Tackles: 5 vs. Kent State (9/18/21) Solo: 3 vs. Kent State (9/18/21) Asst: 3, 7X, last at Illinois (10/8/22) Sacks: 2, 2X, last vs. South Dakota St. (9/3/22) TFL: 2.5 vs. South Dakota State (9/3/22) QH: 3 vs. Michigan State (11/7/20) PB: 1, 2X, last at Iowa State (9/11/21) FF: 1 vs. Minnesota (11/13/21) Safety: 1 vs. South Dakota State (9/3/22)

# Kyler Fisher (Jr.)

Tackles: 1, 9X, last at Rutgers (9/24/22) Solo: 1, 6X, last vs. South Dakota State (9/3/22) Asst: 1, 3X, last at Rutgers (9/24/22) Punt Block TD: 1 at Nebraska (11/26/21)

#### Aaron Graves (Fr.)

Tackles: 4 vs. Nevada (9/17/22) Asst: 3 vs. Nevada (9/17/22) Solo: 1, 2X, last at Rutgers (9/24/22) TFL: 1.5, 2X, last at Rutgers (9/24/22) Sacks: 1.5 at Rutgers (9/24/22)

# TJ Hall (Fr.)

Tackles: 1 vs. Nevada (9/17/22) Asst: 1 vs. Nevada (9/17/22)

#### Jermari Harris (Jr.)

Tackles: 7 at Wisconsin (10/30/21) Solo: 6 at Wisconsin (10/30/21) Asst: 3 vs. Kentucky (1/1/22) INT: 1, 4X, last vs. Kentucky (1/1/22) TFL: 1.0 vs. Michigan (12/4/21) PB: 2 vs. Kentucky (1/1/22)

# Jamison Heinz (So.)

Tackles: 2 vs. Nevada (9/17/22) Solo: 2 vs. Nevada (9/17/22)

# Jay Higgins (Jr.)

Tackles: 7 vs. Michigan (10/1/22) Solo: 4 vs. Michigan (10/1/22) Asst: 3, 2X, last vs. Michigan (10/1/22) TFL: 0.5, 2X, last vs. Michigan (10/1/22) Sack: 0.5 at Rutgers (9/24/22) FR: 1 at Maryland (10/1/21)

# Ethan Hurkett (So.)

Tackles: 3, 2X, last vs. Michigan (10/1/22) Solo: 2 vs. Michigan (10/1/22) Asst: 2 vs. Indiana (9/4/21) TFL: 0.5 vs. Indiana (9/4/21) QH: 1, 2X, last at Rutgers (9/24/22)

#### Jestin Jacobs (Jr.)

Tackles: 8, 2X, last vs. Colorado State (9/25/21) Solo: 4, 3X, last vs. Illinois (11/20/21) Asst: 5 vs. Kent State (9/18/21) TFL: 0.5 vs. Indiana (9/4/21) INT: 1 vs. Penn State (10/9/21) FF: 1 at Iowa State (9/11/21) QH: 1 vs. Illinois (11/20/21) PB: 1, 3X, last vs. South Dakota State (9/3/22)

# Keagan Johnson (So.)

Tackles: 1 vs. Penn State (10/9/21) Solo: 1 vs. Penn State (10/9/21)

#### Logan Klemp (Sr.)

Tackles: 2, 2x, last at Rutgers (9/24/22) Solo: 1, 2X, last at Rutgers (9/24/22) Asst: 2 vs. Iowa State (9/10/22) FR: 1 vs. Iowa State (9/10/22)

#### Luke Lachey (So.)

Tackles: 1 vs. lowa State (9/10/22) Solo: 1 vs. Iowa State (9/10/22)

#### Sam LaPorta (Sr.)

Tackles: 1, 4X, last vs. Iowa State (9/10/22) Solo: 1, 4X, last vs. Iowa State (9/10/22)

# Logan Lee (Jr.)

Tackles: 8, 2X, last at Illinois (10/8/22) Solo: 3, 2X, last at Wisconsin (10/30/21) Asst: 6, 2X, last at Illinois (10/8/22) TFL: 1.5 2X, last vs. So. Dakota State (9/3/22) Sack: 1.5, vs. South Dakota State (9/3/22) QH: 1, 2X, last vs. Iowa State (9/10/22) FR: 1 at Nebraska (11/26/21) PB: 1, 2X, last vs. Nevada (9/17/22) FG Block: 1 vs. Minnesota (11/13/21)

#### Max Llewellyn (RS Fr.)

Tackles: 2 vs. Nevada (9/17/22) Solo: 1 vs. Nevada (9/17/22) Asst: 1 vs. Nevada (9/17/22) QBH: 1 vs. Nevada (9/17/22)

Kaevon Merriweather (Sr.) Tackles: 6, 2X, last vs. Michigan (12/4/21) Solo: 5, 2X, last at Illinois (10/8/22) Asst: 4 vs. Minnesota (11/13/21) TFL: 1 vs. South Dakota State (9/3/22) INT: 1, 2X, last at Rutgers (9/24/22) PB: 1, 6X, last at Rutgers (9/24/22) FF: 1 vs. lowa State (9/10/22) FR: 1 at Rutgers (9/24/22) FR TD: 1 at Rutgers (9/24/22)

# Riley Moss (Sr.)

Tackles: 9, 2X, last vs. Iowa State (9/10/22) Solo: 7, 3X, last vs. Iowa State (9/10/22) Asst: 3, 2X, last at Illinois (10/8/22) TFL: 1, 4X, last at Illinois (10/8/22) INT: 2, 2X, last vs. Indiana (9/4/21) PB: 2, 2X, last vs. Indiana (9/4/21) INT TD: 2 vs. Indiana (9/4/21) FR: 1 vs. Kent State (9/18/21) FF: 1, 2X, last at Illinois (10/8/22) QH: 1 at Nebraska (11/26/21)

#### Xavier Nwampka (Fr.)

Tackles: 1, 3X, last at Illinois (10/8/22) Solo: 1, 3X, last at Illinois (10/8/22)

Turner Pallissard (Sr.) Tackles: 1 at Northwestern (11/6/21) Solo: 1 at Northwestern (11/6/21)

#### Jeremiah Pittman (RS Fr.) Tackles: 2 vs. Nevada (9/17/22) Solo: 2 vs. Nevada (9/17/22) TFL: 1 vs. Nevada (9/17/22)

Monte Pottebaum (Sr.) Tackles: 1, 2X, last at Rutgers (9/24/22) Solo: 1 at Illinois (12/5/20) Asst: 1 at Rutgers (9/24/22)

#### Chris Reames (So.)

Tackles: 1, vs. Nevada (9/17/22) Asst: 1 vs. Nevada (9/17/22) QH: 1 vs. Colorado State (9/25/21)

# Terry Roberts (Sr.)

Tackles: 6 vs. Iowa State (9/10/22) Solo: 5 vs. Iowa State (9/10/22) Asst: 2, 4X, last vs. Nevada (9/17/22) INT: 1, 2X, last vs. Iowa State (9/10/22) FR: 1, 2X, last vs. Nebraska (11/27/20) PB: 2 vs. South Dakota State (9/3/22)

# Quinn Schulte (Jr.)

Tackles: 9, 2X, last at Illinois (10/8/22) Solo: 7 vs. Iowa State (9/10/22) Asst: 6 at Illinois (10/8/22) INT: 1, 2X, last at Illinois (10/8/22) PB: 4 vs. South Dakota State (9/3/22)

Noah Shannon (Sr.) Tackles: 8 at Illinois (10/8/22) Solo: 5 at Northwestern (11/6/21) Asst: 5 at Illinois (10/8/22) Sack: 1, 2X, last vs. Kentucky (1/1/22) TFL: 2 vs. South Dakota State (9/3/22) FF: 1 vs. Rutgers (9/7/19) FR: 1 vs. Rutgers (9/7/19) PB: 1 at Penn State (11/21/20) QH: 1, 3X, last at Northwestern (11/6/21)

#### Karson Sharar (RS Fr.)

Tackles: 1 vs. South Dakota State (9/3/22) Ast: 1 vs. South Dakota State (9/3/22)

#### Louie Stec (Jr.)

Tackles: 2, vs. Nevada (9/17/22) Solo: 1, 3X, last vs. Nevada (9/17/22) Asst: 1, 3X, last vs. Nevada (9/17/22) TFL: 1 at Iowa State (9/11/21)

# Lukas Van Ness (So.)

Tackles: 8 vs. Nevada (9/17/22) Solo: 5 at Nebraska (11/26/21) Asst: 6 vs. Kent State (9/18/21 Sack: 2.0 vs. Kent State (9/18/21) TFL: 2.5, 2X, last vs. Nevada (9/17/22) PB: 1 at Iowa State (9/11/21) QH: 2, at Illinois (10/8/22) Punt Block: 2 vs. Iowa State (9/10/22)





34 Bowl Games 11 Big Ten Championships 30 Consensus All-America Honors 17 CFB Hall of Fame Inductees

# John Waggoner (Sr.)

Tackles: 6, vs. Nevada (9/17/22) Asst: 6 vs. Nevada (9/17/22) Solo: 2, 7X, last at Illinois (10/8/22) Asst: 2, 5X, last vs. Iowa State (9/10/22) TFL: 2 at Illinois (10/8/22) Sack: 1, 4X, last vs. Iowa State (9/10/22) QH: 3 vs. Michigan (12/4/21) PB: 2 at Iowa State (9/11/21)

Gavin Williams (So.) Tackles: 1 at Maryland (10/1/21) Solo: 1 at Maryland (10/1/21)

Leshon Williams (So.) Tackles: 1 vs. South Dakota State (9/3/22) Solo: 1 vs. vs. South Dakota State (9/3/22)

# **PUNT RETURNS**

Arland Bruce IV (So.) Returns: 5 vs. South Dakota State (9/3/22) Yards: 41 vs. Nevada (9/17/22) Long: 25 vs. Nevada (9/17/22)

#### Nico Ragaini (Sr.)

Returns: 4 at Michigan (10/5/19) Yards: 54 at Michigan (10/5/19) Long: 17 at Michigan (10/5/19)

# **KICKOFF RETURNS**

Cooper DeJean (So.) Returns: 1 at Wisconsin (10/30/21) Yards: 20 at Wisconsin (10/30/21) Long: 20 at Wisconsin (10/30/21)

Kaleb Johnson (Fr.) Returns: 2, 2X, last at Illinois (10/8/22) Long: 42 at Rutgers (9/24/22)

Sam LaPorta (Sr.) Returns: 1, 2X, last vs. Nebraska (11/27/20)

**Riley Moss (Sr.)** Returns: 2, 2X, last vs. Iowa State (9/10/22) Yards: 52 vs. Iowa State (9/10/22) Long: 31 vs. Iowa State (9/10/22)

Monte Pottebaum (Sr.) Returns: 1 at Nebraska (11/29/19) Yards: 10 at Nebraska (11/29/19) Long: 10 at Nebraska (11/29/19)

Gavin Williams (So.) Returns: 1 at Wisconsin (10/30/21) Yards: 18 at Wisconsin (10/30/21) Long: 18 at Wisconsin (10/30/21)

# SPECIALISTS

# Tory Taylor (Jr.)

Yards: 10 vs. South Dakota State (9/3/22) Yards: 479 vs. South Dakota State (9/3/22) Avg. 51.1 at Iowa State (9/11/21) Long: 69 at Iowa State (9/11/21)

# Aaron Blom (So.)

PAT: 1 vs. Iowa State (9/10/22) PAT Attempts: 1 vs. Iowa State (9/10/22) FG: 1 vs. South Dakota State (9/3/22) FGA: 2 vs. South Dakota State (9/3/22) Long: 46 vs. South Dakota State (9/3/22)

# Drew Stevens (Fr.)

PAT: 3, 2X, last at Rutgers (9/24/22) PAT Attempts: 3, 2X, last at Rutgers (9/24/22) FG: 2, 3X, last at Illinois (10/8/22) FG Attempts: 3 at Illinois (10/8/22) Long: 51 at Rutgers (9/24/22)



# @HawkeyeFootball at #2 Ohio State

Superlatives Under Coach Ferentz

34 Bowl Games 11 Big Ten Championships 30 Consensus All-America Honors 17 CFB Hall of Fame Inductees

A FAAT

1	ST POINTS	11 17 10
1. 2.	63 at Illinois 62 vs. North Texas	
2.	62 vs. Northwestern	
4.	59 vs. Western Michigan	
	59 vs. Northwestern	
6.	57 vs. Akron	
7.	56 at Nebraska	
	56 vs. Ball State 56 vs. Buffalo	
	50 V3. Dunaio	
FEW	EST POINTS ALLOWED	
1.	0 vs. Nevada	
	0 at Northwestern	
	0 vs. Rutgers 0 at Illinois	
	0 vs. Maryland	
	0 at Illinois	
	0 vs. Ball State	9-26-10
	0 vs. Minnesota	
	0 at Minnesota	.11-22-08
	0 vs. Florida International 0 vs. Syracuse	
	0 vs. Ball State	
	0 vs. Kent State	
	0 vs. Northern Illinois	9-18-99
	ST FIRST DOWNS	0 20 10
1.	30 vs. Middle Tennessee 30 vs. Kent State	
3.	29 at Iowa State	
0.	29 vs. Indiana	
	29 vs. Indiana	.10-23-99
6.	28 vs. North Texas	
	28 at Purdue 28 vs. Louisiana-Monroe	11-9-13
	28 vs. Ball State	
	28 at Indiana	
	28 vs. Minnesota	.11-19-05
	28 vs. Buffalo	9-6-03
	5 vs. Butgers	9-7-19
<b>FEW</b> 1.	5 vs. Rutgers	
		9-8-07
1.	5 vs. Rutgers 5 vs. Syracuse	9-8-07 9- <b>3-22</b> 9-4-10
1.	5 vs. Rutgers 5 vs. Syracuse 6 vs. South Dakota State	9-8-07 9- <b>3-22</b> 9-4-10 .11-22-08
1. <b>3.</b>	5 vs. Rutgers 5 vs. Syracuse 6 vs. South Dakota State	9-8-07 9- <b>3-22</b> 9-4-10 .11-22-08 .10-23-04
1. <b>3.</b> 6.	5 vs. Rutgers 5 vs. Syracuse 6 vs. South Dakota State 6 vs. Eastern Illinois 6 at Minnesota 6 vs. Penn State 7 vs. Maryland	9-8-07 9-3-22 9-4-10 .11-22-08 .10-23-04 .10-20-18
1. <b>3.</b>	5 vs. Rutgers 5 vs. Syracuse 6 vs. South Dakota State	9-8-07 9-3-22 9-4-10 .11-22-08 .10-23-04 .10-20-18 9-26-10
1. <b>3.</b> 6.	5 vs. Rutgers 5 vs. Syracuse	9-8-07 9-3-22 9-4-10 .11-22-08 .10-23-04 .10-20-18 9-26-10 9-19-09 9-27-14
1. <b>3.</b> 6. 7.	5 vs. Rutgers 5 vs. Syracuse	9-8-07 9-3-22 9-4-10 .11-22-08 .10-23-04 .10-20-18 9-26-10 9-19-09 9-27-14 9-21-13
1. <b>3.</b> 6. 7.	5 vs. Rutgers 5 vs. Syracuse	9-8-07 9-3-22 9-4-10 .11-22-08 .10-23-04 .10-20-18 9-26-10 9-19-09 9-27-14 9-21-13 1-5-10
1. <b>3.</b> 6. 7.	5 vs. Rutgers 5 vs. Syracuse	9-8-07 9-3-22 9-4-10 .11-22-08 .10-23-04 .10-20-18 9-26-10 9-19-09 9-27-14 9-21-13 1-5-10
1. <b>3.</b> 6. 7. 9.	5 vs. Rutgers 5 vs. Syracuse	9-8-07 9-3-22 9-4-10 .11-22-08 .10-23-04 .10-20-18 9-26-10 9-19-09 9-27-14 9-21-13 1-5-10
1. <b>3.</b> 6. 7. 9.	5 vs. Rutgers 5 vs. Syracuse	9-8-07 9-3-22 9-4-10 .11-22-08 .10-23-04 .10-20-18 9-26-10 9-26-10 9-27-14 9-27-14 9-21-13 15-10 .10-25-03
<ol> <li>1.</li> <li>3.</li> <li>6.</li> <li>7.</li> <li>9.</li> <li>MOS 1.</li> </ol>	5 vs. Rutgers 5 vs. Syracuse	9-8-07 9-3-22 9-4-10 .11-22-08 .10-23-04 .10-20-18 9-26-10 9-19-09 9-27-14 9-21-13 1-5-10 .10-25-03
<ol> <li>1.</li> <li>3.</li> <li>6.</li> <li>7.</li> <li>9.</li> </ol>	5 vs. Rutgers 5 vs. Syracuse	9-8-07 9-3-22 9-4-10 .11-22-08 .10-23-04 .10-20-18 9-26-10 9-21-13 9-21-13 9-21-13 .10-25-03 9-14-13 9-14-04 9-16-17
<ol> <li>1.</li> <li>3.</li> <li>6.</li> <li>7.</li> <li>9.</li> <li>MO: 1.</li> <li>3.</li> </ol>	5 vs. Rutgers 5 vs. Syracuse	9-8-07 9-3-22 9-4-10 .11-22-08 .10-23-04 .10-20-18 9-26-10 9-26-10 9-27-14 9-21-13 9-21-13 9-14-13 9-14-13 9-4-04 9-46-17 .11-10-01
<ol> <li>1.</li> <li>3.</li> <li>6.</li> <li>7.</li> <li>9.</li> <li>MOS 1.</li> </ol>	5 vs. Rutgers	9-8-07 9-3-22 9-4-10 .11-22-08 .10-23-04 .10-23-04 .10-20-18 9-26-10 9-26-10 9-27-14 9-27-14 9-27-14 9-27-13
<ol> <li>1.</li> <li>3.</li> <li>6.</li> <li>7.</li> <li>9.</li> <li>MO: 1.</li> <li>3.</li> </ol>	5 vs. Rutgers 5 vs. Syracuse	9-8-07 9-3-22 9-4-10 .11-22-08 .10-23-04 .10-20-18 9-26-10 9-27-14 9-21-13 1-5-10 .10-25-03 9-14-13 9-4-04 9-16-17 .11-10-01 9-21-13 9-713
1. 3. 6. 7. 9. <b>MO</b> 1. 3. 5. 7. 8.	5 vs. Rutgers 5 vs. Syracuse	$\begin{array}{c} \dots 9-8-07\\ \dots 9-3-22\\ \dots 9-4+10\\ 11-22-08\\ 10-23-04\\ 10-22-04\\ \dots 9-26-10\\ \dots 9-19-09\\ \dots 9-27-14\\ \dots 9-21-13\\ \dots 9-21-13\\ \dots 9-14-13\\ \dots 9-14-13\\ \dots 9-14-17\\ 11-10-01\\ \dots 9-21-13\\ \dots 9-7-13\\ 11-16-02\\ 11-15-14\end{array}$
1. 3. 6. 7. 9. <b>MO</b> 9 1. 3. 5. 7.	5 vs. Rutgers 5 vs. Syracuse	9-8-07 9-3-22 9-4-10 .11-22-08 .10-23-04 .10-20-18 9-26-10 9-19-09 9-27-14 9-21-13 9-21-13 9-4-04 9-16-17 .11-10-01 9-21-13 9-7-13 .11-15-14 .10-15-16
1. 3. 6. 7. 9. <b>MOS</b> 1. 3. 5. 7. 8. 9.	5 vs. Rutgers	9-8-07 9-3-22 9-4-10 11-22-08 .10-23-04 .10-20-18 9-26-10 9-19-09 9-27-14 9-21-13 1-5-10 .10-25-03 9-14-13 9-4-04 9-16-17 .11-10-01 9-21-13 9-7-13 .11-16-02 .11-15-16 .11-17-01
1. 3. 6. 7. 9. <b>MO</b> 1. 3. 5. 7. 8.	5 vs. Rutgers 5 vs. Syracuse	$\begin{array}{c} \dots 9-8-07\\ \dots 9-3-22\\ \dots 9-3+10\\ \dots 9-3+10\\ \dots 9-26-10\\ \dots 9-26-10\\ \dots 9-26-10\\ \dots 9-27-14\\ \dots 9-27-14\\ \dots 9-21-13\\ \dots 9-21-13\\ \dots 9-21-13\\ \dots 9-14-13\\ \dots 9-14-13\\ \dots 9-14-13\\ \dots 9-14-13\\ \dots 9-14-13\\ \dots 9-11-10-11\\ \dots 9-21-13\\ \dots 9-11-15-10\\ \dots 11-15-16\\ \dots 11-17-01\\ \dots 11-2-11\end{array}$
1. 3. 6. 7. 9. <b>MOS</b> 1. 3. 5. 7. 8. 9.	5 vs. Rutgers	9-8-07 9-3-22 9-4-10 .11-22-08 .10-23-04 .10-20-18 9-26-10 9-26-10 9-27-14 9-21-13 9-21-13 9-4-04 9-16-17 .11-10-01 9-21-13 9-7-13 .11-16-02 .11-15-14 .10-15-16 .11-17-01 .11-21-21 .10-20-18
1. <b>3.</b> <b>6.</b> <b>7.</b> <b>9.</b> <b>MO</b> <b>1.</b> <b>3.</b> <b>5.</b> <b>7.</b> <b>8.</b> <b>9.</b> <b>11.</b>	5 vs. Rutgers	9-8-07 9-3-22 9-4-10 .11-22-08 .10-23-04 .10-20-18 9-26-10 9-26-10 9-27-14 9-21-13 9-21-13 9-4-04 9-16-17 .11-10-01 9-21-13 9-7-13 .11-16-02 .11-15-14 .10-15-16 .11-17-01 .11-21-21 .10-20-18
1. <b>3.</b> 6. 7. 9. <b>MO</b> <sup>3</sup> 1. 5. 7. 8. 9. 11. <b>FEW</b>	5 vs. Rutgers	9-8-07 9-3-22 9-3-10 .11-22-08 .10-23-04 .10-20-18 9-26-10 9-26-10 9-27-14 9-21-13 9-21-13 9-14-13 9-16-17 .11-10-01 9-21-13 9-7-13 9-7-13 .11-16-02 .11-15-14 .10-15-16 .11-17-01 .11-21-21 .10-20-18 11-9-13
1. <b>3.</b> <b>6.</b> <b>7.</b> <b>9.</b> <b>MO</b> <b>1.</b> <b>3.</b> <b>5.</b> <b>7.</b> <b>8.</b> <b>9.</b> <b>11.</b>	5 vs. Rutgers	9-8-07 9-3-22 9-4-10 .11-22-08 .10-23-04 10-20-18 9-26-10 9-26-10 9-27-14 9-27-14 9-27-14 9-27-13 15-10 .10-25-03 9-14-13 9-4-04 9-21-13 9-7-13 .11-10-01 .11-21-21 .11-21-21 .10-20-18 10-1-21
1. <b>3.</b> 6. 7. 9. <b>MO</b> <sup>3</sup> 1. 5. 7. 8. 9. 11. <b>FEW</b>	5 vs. Rutgers	9-8-07 9-3-22 9-3-10 9-3-10 9-26-10 9-26-10 9-26-10 9-26-10 9-27-14 9-21-13 9-21-13 9-4-04 9-16-17 .11-10-01 .11-21-21 .10-25-16 .11-17-01 .11-21-21 .10-20-18 10-1-21 9-16-17
1. <b>3.</b> 6. 7. 9. <b>MO</b> <sup>3</sup> 1. 5. 7. 8. 9. 11. <b>FEW</b>	5 vs. Rutgers	9-8-07 9-3-22 9-3-10 .11-22-08 .10-23-04 .10-20-18 9-26-10 9-26-10 9-27-14 9-21-13 1-5-10 .10-25-03 9-14-13 9-4-04 9-21-13 9-4-04 9-21-13 9-21-13 .11-16-02 .11-15-14 .10-15-16 .11-17-01 .11-2-21 .10-20-18 10-1-21 9-702 .12-27-19
1. <b>3.</b> <b>6.</b> <b>7.</b> <b>9.</b> <b>MO2</b> <b>1.</b> <b>3.</b> <b>5.</b> <b>7.</b> <b>8.</b> <b>9.</b> <b>11.</b> <b>11.</b> <b>FEW</b> <b>1.</b> <b>1.</b> <b>4.</b>	5 vs. Rutgers	9-8-07 9-3-22 9-3-10 .11-22-08 .10-23-04 .10-23-04 .10-20-18 9-26-10 9-19-09 9-27-14 9-27-14 9-27-13 9-7-13 9-4-04 9-21-13 9-7-13 .11-15-14 10-15-16 .11-17-01 .11-21-21 9-702 .12-27-19 .10-19-19
1. 3. 9. 9. 1. 3. 5. 7. 8. 9. 11. <b>FEW</b> 1.	5 vs. Rutgers	9-8-07 9-3-22 9-3-22 9-3-22 9-3-20 9-19-09 9-26-10 9-26-10 9-26-10 9-27-14 9-21-13 9-21-13 9-4-04 9-21-13 9-4-04 9-21-13 9-7-13 .11-16-02 .11-15-16 .11-17-01 .11-21-21 9-7-13 10-1-21 9-16-17 9-702 .12-27-19 .10-19-19 9-914-19
1. <b>3.</b> 6. 7. 9. <b>MO</b> <sup>2</sup> 1. 3. 5. 7. 8. 9. 11. <b>FEW</b> 1. 4. 6.	5 vs. Rutgers	9-8-07 9-3-22 9-3-10 .11-22-08 .10-23-04 .10-20-18 9-26-10 9-26-10 9-27-14 9-21-13 15-10 .10-25-03 9-14-13 9-4-04 9-21-13 9-4-04 9-21-13 9-21-13 9-7-13 9-7-13 9-7-13 9-7-13 9-7-13 9-7-13 9-7-13 9-7-13 9-7-13 9-7-13 9-7-13 9-7-13 9-7-12 9-702 .12-27-19 9-14-19 9-405
1. <b>3.</b> <b>6.</b> <b>7.</b> <b>9.</b> <b>MO2</b> <b>1.</b> <b>3.</b> <b>5.</b> <b>7.</b> <b>8.</b> <b>9.</b> <b>11.</b> <b>11.</b> <b>FEW</b> <b>1.</b> <b>1.</b> <b>4.</b>	5 vs. Rutgers	9-8-07 9-3-22 9-4-10 .11-22-08 .10-23-04 10-20-18 9-26-10 9-26-10 9-27-14 9-21-13 15-10 .10-25-03 9-14-13 9-4-04 9-21-13 9-21-13 9-7-13 .11-16-02 .11-15-14 .10-15-16 .11-17-01 .11-21-21 9-7-02 9-702 9-702 9-21-13
1. <b>3.</b> 6. 7. 9. <b>MO</b> <sup>2</sup> 1. 3. 5. 7. 8. 9. 11. <b>FEW</b> 1. 4. 6.	5 vs. Rutgers	9-8-07 9-3-22 9-3-10 9-3-10 9-3-10 9-26-10 9-19-09 9-27-14 9-26-10 9-19-09 9-27-14 9-27-13 9-7-13 9-4-04 9-4-04 9-4-04 9-4-04 9-4-04 9-4-05 9-7-13 9-7-13 11-10-01 9-7-13 11-5-16 .11-17-01 .11-21-21 9-16-17 9-16-17 9-16-17 9-702 .12-27-19 9-16-17 9-702 9-14-19 9-4-05 9-21-13 9-21-13 9-10-10

#### MOST RUSHING YARDS 376 vs. Akron ......8-31-02 1. 2. 4. 318 at Purdue.....11-9-13 5. 313 at Nebraska ..... 11-24-17 6. 7. 304 at Illinois.....11-15-14 301 vs. Illinois......10-1-05 8. 9. 300 vs. Utah State .....9-21-02 10. 298 vs. Missouri State ......9-7-13

#### FEWEST RUSHING YARDS ALLOWED 1

1.	-13 vs. Kent State	9-4-04
2.	6 vs. Northern Iowa	9-15-18
3.	7 at Minnesota	11-22-08
4.	10 vs. Montana	9-2-06
5.	14 vs. Miami (Ohio)	9-7-02
6.	19 vs. Iowa State	9-8-18
	19 vs. Wisconsin	
8.	22 vs. USC	12-27-19

#### MOST PASSES ATTEMPTED

1	61 vs. Indiana	
2.	56 at Maryland	
3.	55 vs. Ball State	
	55 vs. Florida	1-1-06
5.	50 at Penn State	
6.	51 vs. Northwestern	
	51 vs. Minnesota	
8.	48 vs. Pittsburgh	9-17-11
9.	47 vs. Michigan State	
10.	46 vs. Michigan State	
	46 vs. Purdue	

#### MOST PASSES COMPLETED

1.	36 vs. Indiana	9-30-99
2.	35 vs. Ball State	9-6-14
3.	32 at Maryland	
	32 vs. Florida	1-1-06
5.	31 vs. Northern Iowa	8-30-14
	31 vs. Pittsburgh	9-17-11
7.	30 vs. Indiana	9-30-00
8.	29 vs. Ohio State	
9.	28 vs. Minnesota	11-20-99

#### FEWEST PASSES ATT., OPPONENT

1.	9 by Georgia Tech	1-5-10
2.	10 by Northwestern	10-27-12
3.	13 by Nebraska	9-23-00
	13 by Iowa State	9-11-99
5.	14 by Wisconsin	11-22-14
	14 by Minnesota	11-8-14
	14 by Northwestern	10-26-13
	14 by Nebraska	11-23-12
9.	15 by Nebraska	9-4-99
10.	16 by Maryland	10-20-18
	16 by Northern Illinois	9-1-12
	16 by Wisconsin	11-13-99

#### FEWEST PASSES COMP., OPPONENT

1.	2 by Georgia Tech	1-5-10
2.	6 by Maryland	10-20-18
	6 by Northern Illinois	9-1-12
	6 by Iowa State	9-11-99
5.	7 bý LSU	
	7 by Indiana	
	7 by Northwestern	
	7 by Syracuse	
	7 by Buffalo	9-6-03
10.	8 by Nebraska	11-23-12
	8 by Ball State	9-26-10
12.	9 by Minnesota	
	9 by Northwestern	
	9 by Maine	8-30-08
	9 by Penn State	
	9 by Minnesota	
	,	

MO	ST PASSING YARDS	
1.	426 vs. Indiana	
	399 vs. Pittsburgh	9-17-11
3.	380 vs. Indiana	9-30-00
4.	377 vs. Minnesota	11-19-05
5.	364 at Minnesota	
	357 vs. Purdue	

#### FEWEST PASSING YARDS ALLOWED

-----

1.	12 vs. Georgia Tech	1-5-10
2.	47 vs. Rutgers	9-7-19
	47 vs. Maryland	10-20-18
4.	54 vs. Northern Illinois	9-1-12
5.	56 vs. Ball State	9-26-10
6.	58 vs. Buffalo	9-6-03
7.	63 vs. Nebraska	11-23-12
8.	72 at Purdue	9-27-14
9.	73 vs. Minnesota	11-20-04
10.	74 vs. Maryland	10-31-15
11.	75 vs. Northwestern	11-1-14
12.	79 vs. Syracuse	9-8-07
13.	82 vs. Nevada	9-17-22
	82 at Illinois	11-17-18

#### MOST TOTAL OFFENSE

1.	644 vs. Middle Tennessee	9-28-19
2.	613 vs. Minnesota	11-19-05
3.	602 vs. Northwestern	11-10-01
4.	593 vs. Akron	8-31-02
5.	587 at Illinois	11-14-14
6.	562 vs. Ball State	9-26-10
7.	552 vs. Indiana	10-23-99
8.	546 at Minnesota	11-18-06
9.	545 vs. Northern Iowa	9-15-18

#### FEWEST TOTAL YARDS ALLOWED

1.	103 vs. Syracuse	
2.	110 vs. Kent State	
3.	112 vs. Ball State	
4.	115 vs. Maryland	
5.	120 vs. South Dakota State	9-3-22
6.	12E vc Butgorg	0 7 10
υ.	125 VS. Rulgers	
0. 7.	125 vs. Rutgers 134 at Minnesota	

#### PUNTING AVERAGE (MIN. OF 4)

1.	53.0 at Northwestern	
2.	51.5 vs. Western Michigan	9-9-00
3.	51.1 at Iowa State	9-11-21
4.	51.0 vs. Arizona	9-19-09
5.	50.7 vs. Iowa State	9-10-22
6.	50.2 vs. Penn State	
7.	50.0 vs. Kentucky	1-1-22
	50.0 vs. Wisconsin	
9.	49.5 vs. Indiana	9-4-21
10.	49.2 vs. LSU	1-1-05
11.	49.0 at Wisconsin	
	49.0 vs. Northwestern	
	49.0 vs. Miami (Ohio)	

#### MOST TIME OF POSSESION

1.	41:53 vs. Kent State	9-4-04
2.	40:55 vs. Maryland	
3.	40:45 vs. North Texas	9-16-17
4.	39:00 at Maryland	
5.	38:42 vs. Northern Illinois	9-1-12
6.	38:27 vs. Michigan	
7.	38:18 vs. Missouri State	9-7-13
8.	38:07 at Indiana	
9.	38:03 at Iowa State	9-14-13
10.	37:56 vs. Arizona	9-19-09
11.	37:38 vs. Rutgers	9-7-19
12.	37:37 at Minnesota	
13.	37:36 vs. Nebraska	11-28-14

Bold denotes 2022



20 by Texas Tech.....11-29-01



SOUTH DAKOTA STA	TE (0-1) at IOWA (1-0)	
		_

	SATURDAY, SEPT. 3, 2022 DUKE SLATER FIELD AT KINNICK STADIUM						
	1	2	3	4	FINAL	<b>ATTENDANCE:</b> 69,250	
South Dakota State	0	3	0	0	3	TEMPERATURE: 77 Degrees	
Iowa	3	0	2	2	7	TIME OF GAME: 3:32	

# **IOWA NOTES**

• The Hawkeyes' seven points are the fewest for a Big Ten team in a win since Iowa's 6-4 win at Penn State in 2004.

# INDIVIDUAL NOTES

• LB Jack Campbell had a team high 12 tackles (4 solo, 8 assists). It is his sixth career game with 10 or more tackles, which are tied for the most on the team. Campbell now has 189 career tackles.

• Iowa finished with four sacks in the game. DE Joe Evans tied a career high with two sacks and DT Logan Lee had a career-best 1.5 sacks.

• DB Cooper DeJean finished with a career high four tackles in his first career start; DB Quinn Schulte had a career-high four pass breakups in his first career start.

- RB Leshun Williams had career-highs in carries (24) and yards (72).
- WR Arland Bruce VI had five catches for a career-high 68 yards.
- Bruce had a team-high 96 all-purpose yards.

• P Tory Taylor had punts downed at the 1, 2, 6, 8, 8 and 12 yard lines. Taylor had a career-high 10 punts for 479 yards, averaging 47.9 yards per punt. Seven of his 10 punts were downed inside the 20-yard line and three went 50 or more yards.

• K Aaron Blom connected on 1-of-2 field goal attempts (good from 46, miss from 40) for his first career points.

# MISCELLANEOUS

• Iowa's defense scored four points on two safeties – Jack Campbell had a 1-yard tackle for loss on Isaiah Davis in the third quarter and Joe Evans' sack accounted for the game's final points on a safety in the fourth quarter.

• The Hawkeyes have three safeties in their last two regular season games -- (Lukas Van Ness sack on an intentional grounding at Nebraska, 11/26/21).

• Iowa's defense allowed 120 total yards, which are the fewest in a season-opening game since 2004 (110 vs. Kent State). The 120 yards are the fewest surrendered by the Hawkeye defense since 2018 against Maryland (115 yards).

• Iowa is the first Big Ten team to win a game without scoring a touchdown since Nebraska in 2018 (beat Michigan State, 9-6). The Hawkeyes' last such win? The 6-4 win at Penn State in 2004.

• Iowa had seven first-time starters in the game: Offense: Logan Jones (OL), Beau Stephens (OL), Alec Wick (WR), Leshun Williams (RB); Defense: Cooper DeJean (DB), Joe Evans (DL), Quinn Schulte (DB).

• Five true freshmen saw the first action of their careers. They include: T.J. Hall (DB), Kaleb Johnson (RB), Xavier Nwankpa (DB), Addison Ostrenga (TE) and Drew Stevens (K).

• Iowa is 99-33-2 in season-opening games, including an 20-4 mark under coach Kirk Ferentz.

• Iowa won the toss and elected to receive. The Hawkeyes have played 289 games under head coach Kirk Ferentz. Iowa has opened the game on offense 215 times (137-78). The Hawkeyes have opened the game on defense 74 times (42-32).

# SCORING SUMMARY

# First Quarter

1:11 - Iowa - Aaron Blom, 46-yd. FG (4 plays, 5 yds., 1:13)

# Second Quarter

0:15 - SDSU - Dustman, 44-yd. FG (7 plays, 11 yds., 2:51)

Third Quarter 4:03 - Iowa - Jack Campbell safety

Fourth Quarter 3:58 - Iowa - Joe Evans safety

#### **TEAM STATS SD STATE** TEAM STATS IOWA First Downs 10 6 31-33 **Rushes-Yards** 36-57 **Passing Yards** 87 109 10-26-0 Com-Att-Int 11-25-1 57-120 **Total Offense** 61-166 11-41.5 Punts-Avg. 10-47.9 0-0 Fumbles-Lost 1-1 12-66 Penalties-Yards 2-15 29:16 Possession Time 30:09

# **INDIVIDUAL LEADERS**

# RUSHING:

SD STATE: Davis 18-50; Johnson 2-3 IOWA: L. Williams 24-72; Bruce 1-11

# PASSING:

SD STATE: Gronowski 10-26-87, 0 TD, 0 INT IOWA: Petras 11-25-109, 0 TD, 1 INT

# RECEIVING:

SD STATE: Davis 5-32; J. Janke 2-24; Wolf 1-18 IOWA: Bruce IV 5-68; L. Williams 2-23; LaPorta 2-9

# TACKLES:

SD STATE: Bock 13; Stalbird, 6, Huerter/Sanders, 5 IOWA: Campbell, 12; Lee 6; Jacobs 5



# IOWA STATE (2-0) at IOWA (1-1) | IOWA CORN CY-HAWK SERIES

			SATURD	AY, SEPT.	10, 2022	DUK
	1	2	3	4	FINAL	
Iowa State	0	3	0	7	10	
lowa	7	0	0	0	7	

ATTENDANCE: 69,250 TEMPERATURE: 70 Degrees TIME OF GAME: 3:12

# IOWA NOTES

• The Hawkeyes attempted a game-tying field goal as time expired, but the kick hooked left, giving Iowa State its first win in the series since 2015. Iowa had won six straight in the series; Iowa State's last three wins over the Hawkeyes have all come by a field goal.

# INDIVIDUAL NOTES

• DE Lukas Van Ness blocked two Iowa State punts, tying a school record. It is the sixth time a Hawkeye has had multiple blocks in a single game and Van Ness is the fifth Hawkeye to accomplish the feat.

Ken Iwebema had two blocks against Syracuse in 2007 and against Illinois in 2005.

• Van Ness tied the school record for blocked punts in a game with two inside lowa State territory. The only other Hawkeye to block two punts in the same game was Sean Considine at Iowa State in 2003.

• His first block of the game set up the Hawkeyes' first touchdown. It was lowa's first punt block of the season and first since the 2021 regular season finale at Nebraska (Henry Marchese).

Van Ness blocked his second punt in the third quarter, giving lowa possession at the lowa State 20. The possession ended with an lowa turnover at the goal line.
RB Leshon Williams had a 9-yard touchdown run in the first quarter for his first career touchdown. Williams led the Hawkeye rushing attack with 34 yards on 14 attempts.

DB Cooper DeJean had his first career interception in the second quarter. The interception occurred in the end zone and was downed for a touchback. DeJean had a career high 11 tackles (six solo), one interception and two pass break-ups.
DB Terry Roberts had his first interception of the season (second of his career)

on Iowa State's opening drive of the second half.

• LB Seth Benson finished with 10 tackles – second most on the team. It was his seventh career game with 10 or more tackles.

• DB Quinn Schulte (9), DT Logan Lee (8) and DB Terry Roberts (6) each tallied career highs in tackles. DB Riley Moss tied a career high with nine tackles. LB Jack Campbell also had nine tackles, moving his career total to 198.

• TE Sam LaPorta's 2-yard catch in the second quarter was the 100th of his career. He had a career-high eight receptions for 55 yards.

• WR Alec Wick had his first career reception for 14 yards on the game's final drive.

# MISCELLANEOUS

• lowa scored on its first offensive possession, going 16 yards on two plays following the first blocked punt. It was the first game since last season against Minnesota (10 plays, 39 yards, FG) that the Hawkeyes scored on their first possession of the game.

Iowa's defense forced three turnovers – two interceptions, one forced fumble.
The defense notched its first turnover of the season in the second quarter with a forced fumble at its own goal line. DB Kaevon Merriweather had his first career forced fumble, jarring the ball loose from ISU RB Jirehl Brock. LB Logan Klemp

recovered in the end zone for the touchback. • Iowa had interceptions on consecutive possessions in the second and third quarter. Cooper DeJean had an interception in the end zone with 57 seconds left in the first half. Terry Roberts intercepted Dekkers at midfield on the first possession of the second half.

• lowa State had three possessions in the red zone (0, 4, 12) in the first half, but came away with just a field goal. The Hawkeye defense did not allow a touch-down in the first seven quarters of the season.

• Freshman Aaron Graves became the sixth Hawkeye freshman to see action this season. He joins a list that includes: T.J. Hall (DB), Kaleb Johnson (RB), Xavier Nwankpa (DB), Addison Ostrenga (TE) and Drew Stevens (K).

• Iowa won the toss and elected to defer. The Hawkeyes have played 290 games under head coach Kirk Ferentz. Iowa has opened the game on offense 215 times (137-78). The Hawkeyes have opened the game on defense 75 times (42-33).

# SCORING SUMMARY

# First Quarter

12:21 - Iowa - Leshon Williams, 9-yd. rush (2 plays, 16 yds., 12:21)

# Second Quarter

3:45 - ISU - Gilbert, 20-yd. FG (14 plays, 76 yds., 5:06)

**KE SLATER FIELD AT KINNICK STADIUM** 

# Fourth Quarter

8:27 - ISU - Hutchinson - 8-yd. pass from Dekkers (21 plays, 99 yds., 11:49)

#### **TEAM STATS** ISU TEAM STATS IOWA First Downs 21 11 41-129 **Rushes-Yards** 25-58 184 Passing Yards 92 25-38-2 Com-Att-Int 12-27-1 79-313 **Total Offense** 52-150 6-33.0 Punts-Avg. 6-50.7 1-1 Fumbles-Lost 2-2 5-45 Penalties-Yards 4-25 38:15 Possession Time 21:45

# **INDIVIDUAL LEADERS**

# RUSHING:

ISU: Brock 27-100, Dekkers 9-14 IOWA: L. Williams 14-34, Johnson 4-13

# PASSING:

ISU: Dekkers 25-38-184, 1 TD, 2 INT IOWA: Petras 12-26-92, 0 TD, 1 INT

# RECEIVING:

ISU: Hutchinson 11-98, Brock 5-18 IOWA: LaPorta 8-55, Lachey 2-14

# TACKLES:

ISU: Vance 6, Purchase 5 IOWA: DeJean 11, Benson 10, Schulte/Moss/Campbell 9



# **NEVADA (2-2) AT IOWA (2-1)**

	SATURDAY, SEPT. 17, 2022 DUKE SLATER FIELD AT KINNICK STADIUM									
	1	2	3	4	FINAL	ATTENDANCE: 69,7				
Nevada	0	0	0	0	0	TEMPERATURE: 72 Degrees, R				
lowa	14	3	3	7	27	TIME OF GAME: 6				

# **IOWA NOTES**

The game started at 6:40 p.m. (CT) on Saturday and ended at 1:39 a.m. Sunday. There were three weather delays lasting 236 minutes in the contest that spanned 6:59 minutes from start to finish.

# INDIVIDUAL NOTES

• RB Kaleb Johnson tallied his first career 100-yard game, finishing with 103 yards and two touchdowns on seven attempts for a 14.7 yard average. He scored his first career touchdown from 40 yards out on his first carry of the game and he had a 55-yarder in the fourth quarter.

• Johnson is the first Hawkeye freshman to rush for 100 yards in a game since Tyler Goodson (13-116-1 TD) at Nebraska in 2019.

• QB Spencer Petras completed 14-of-26 attempts for a season-high 175 yards and one touchdown. Petras moved into 12th place on the Iowa career passing yards list with 3,850 yards.

• WR Arland Bruce IV caught a 21-yard touchdown pass in the first quarter for his second career receiving touchdown (fifth TD overall). Bruce IV had a team-high three catches for 50 yards.

• WR Nico Ragaini and WR Keagan Johnson made their season debuts after missing the first two games because of injury. Ragaini had two catches for 56 yards, including a 46-yarder in the third quarter. Johnson had one catch for seven yards and was targeted five times.

• RB Jaziun Patterson became the seventh true freshman to see action this season. He rushed six times for 20 yards.

• DB Cooper DeJean intercepted a pass in the first quarter for his second interception in as many games and second of his career. DeJean also had two tackles and two pass breakups.

LB Jack Campbell had a game high 10 tackles. It is his second game this season and seventh career contest with 10 or more tackles. Campbell surpassed the 200-career tackle mark in the game; he now has 208 tackles, which puts him in 68th in program history. He moved past the likes of Leroy Smith, Ben Niemann and Ed Miles.
DL Lukas Van Ness had a career-high eight tackles and DL John Waggoner had a career-high six tackles. Van Ness also had 2.5 TFL and 1.5 sacks, giving him nine career sacks.

• DL Aaron Graves had his first career sack in the third quarter. Graves finished with a career-high four tackles and 1.5 TFL in the game.

• K Drew Stevens went 2-for-2 on field goal attempts in the first two attempts of his career. He made a 43-yard field goal on his first attempt in the second quarter and connected on a 32-yarder in the third quarter.

# MISCELLANEOUS

• Saturday's game included three weather delays -- 80-minutes (8:36 p.m. to 9:56 p.m.), 110 minutes (10:05 p.m. to 11:55 p.m.) and 46 minutes (11:57 p.m. to 12:43 a.m.) – for a total of 3:56.

• It is the second weather delay in Kinnick Stadium tory. Iowa's game against Tennessee Tech was delayed 84 minutes on Sept. 3, 2011.

• lowa's last game that included a weather delate came on Sept. 14, 2019, at Iowa State. There was a 2:55 delay at Jack Trice Stadium in Ames, Iowa.

• lowa had a season-high 337 yards of total offense, rushing for a season-high 162 yards on 35 attempts, averaging 4.6 yards per carry. Seven different receivers caught a pass in the game and the passing attack had a season-high 175 yards and one touchdown.

• lowa's defense posted its first shutout since 2019 – a 20-0 win at Northwestern (10/26/19). It was the Hawkeyes' first shutout in Kinnick Stadium since defeating Rutgers, 30-0, on Sept. 7, 2019.

• The Hawkeye defense limited Nevada to 151 yards of total offense. The Wolfpack entered the game averaging 336.3 yards.

• lowa has limited two of its first three opponents to 151 yards or less. (South Dakota State, 120 yards; Nevada, 151 yards). It is the first time since 1986 that the Hawkeye defense has held two of the first three opponents to 160 yards or fewer (125 at Iowa State; 159 vs. NIU; 150 at UTEP).

• Iowa improves to 14-7 all-time in night games at Kinnick Stadium.

# SCORING SUMMARY

,250 Rain 6:59

#### First Quarter

4:36 - Iowa - Kaleb Johnson, 40-yd. run (2 plays, 40 yds., 0:18) 0:23 - Iowa - Arland Bruce IV, 21-yd. pass from Petras (4 plays, 41 yds., 2:20)

#### Second Quarter

9:42 - Iowa - Drew Stevens, 43-yd. FG (11 plays, 69 yds., 4:21)

# Third Quarter

2:40 - Iowa - Drew Stevens, 33-yd. FG (5 plays, 46 yds., 2:38)

# Fourth Quarter

8:22 - Iowa - Kaleb Johnson, 55-yd. run (1 play, 55 yds., 0:11)

	TEAM STATS	
NEVADA	TEAM STATS	IOWA
10	First Downs	15
36-69	Rushes-Yards	35-162
82	Passing Yards	175
14-28-1	Com-Att-Int	14-26-0
64-151	Total Offense	61-337
10-44.6	Punts-Avg.	7-46.7
0-0	Fumbles-Lost	0-0
3-35	Penalties-Yards	5-25
30:03	Possession Time	29:57

# **INDIVIDUAL LEADERS**

# RUSHING:

NEV: Lee 9-33, Taua 17-31 IOWA: K. Johnson 7-103, G. Williams 16-57

# PASSING:

NEV: Illingworth 14-28-82, 0 TD, 1 INT IOWA: Petras 14-26-175, 1 TD

# **RECEIVING:**

NEV: Campbell 3-21, Bell 3-19 IOWA: Bruce IV 3-50, G. Williams 3-39

# TACKLES:

NEV: Dedman 7, Mateialona 7 IOWA: Campbell 10, Van Ness 8, Benson 7



# IOWA (3-1, 1-0) at RUTGERS (3-1, 0-1)

				SAT	TURDAY, SEPT	r. 24, 2022 SHI STADIUM
	1	2	3	4	FINAL	
lowa	7	10	7	3	27	
Rutgers	3	0	0	7	10	

ATTENDANCE: 53,117 TEMPERATURE: 68 Degrees TIME OF GAME: 3:10

# IOWA NOTES

• The Hawkeyes have won eight of their last 11 Big Ten openers. Iowa is now 3-0 all-time against Rutgers.

# INDIVIDUAL NOTES

• DB Cooper DeJean intercepted a pass for a third straight game and returned it 45 yards for his first career touchdown. The 45-yard touchdown return is the 30th longest in school history and it is the 50th pick six in school history.

• lowa has had at least one interception return for a touchdown in each of the last 15 seasons and 20 of the last 22.

• The last Hawkeye to have an interception in three straight games was Jermari Harris in 2021 (at Nebraska, vs. Michigan, vs. Kentucky).

• DB Kaevon Merriweather returned a fumble 30 yards for a touchdown in the second quarter. It is the eighth fumble return for a touchdown in school history and the fifth longest in the record books. CASH Sebastian Castro forced the fumble – the second forced fumble of his career.

• Merriweather also had a third quarter interception – the second of his career – and he returned it 33 yards into Rutgers territory.

• LB Jack Campbell had eight tackles. Campbell now has 216 tackles, which puts him in 61st in program history.

• CASH Sebastian Castro made his first career start. Castro finished with four tackles, one forced fumble and one pass break up in the game.

• RB Leshon Williams had a 2-yard touchdown run in the third quarter to cap a nine play, 75-yard scoring drive – the team's longest of the season. Williams had 40 yards rushing on the scoring drive.

• TE Sam LaPorta had a career long 42-yard reception on lowa's final drive of the first half. He finished with a team-high four catches for 77 yards.

• K Drew Stevens converted a 25-yard field goal in the second quarter and a career-long 51 yarder in the fourth quarter. The 51-yarder is tied for the 11th longest in school history. Stevens is now 4-for-4 on field goal attempts this season.

# MISCELLANEOUS NOTES

• Iowa's defense has allowed 23 points in the first four games of the season, the fewest points allowed in the last 66 years. The Hawkeyes gave up 20 points in the first four games in 1956.

Iowa's defense scored two touchdowns against Rutgers via a Cooper DeJean pick six in the first quarter and a Kaevon Merriweather scoop and score in the second quarter. It is the first time since the 2021 season opener against Indiana that Iowa's defense has scored two touchdowns in the same game (Riley Moss, two INTs for TDs).
With the two defensive touchdowns, the Hawkeye defense has now scored 16 points this season via two touchdowns and two safeties.
Iowa didn't commit a turnover for a second straight game. The Hawkeyes were +3 in the turnover battle, converting the Rutgers mis-

cues into 14 points. For the season, the Hawkeyes are +2 in turnover margin and they have a 21-10 advantage in points off turnovers.
The Hawkeyes have two games with multiple interceptions and have all five picks have come in the last three games.

• Iowa led 7-3 at the end of the first quarters. Rutgers field goal was the first points allowed in the first quarter this season by the Iowa defense. The Hawkeyes are outscoring their opponents, 31-3, in the opening quarter and 12-0 in the third quarter.

# **SCORING SUMMARY**

# **First Quarter**

10:14 - RU - J. McAtamney, 28-yd. FG (12 plays, 66 yds., 4:46) 5:26 - Iowa - Cooper DeJean - 45-yd. INT return

# Second Quarter

8:28 - Iowa - Kaevon Merriweather - 30-yd. fumble return 0:21 - Iowa - Drew Stevens - 25-yd. FG (12 plays, 87 yds., 4:39)

# Third Quarter

10:09 - Iowa - Leshon Williams - 2-yd run (9 plays, 75 yds., 4:45)

# Fourth Quarter

11:15 - RU - A. Cruickshank - 18-yd. pass from Simon (5 plays, 63 yds., 1:02) 6:08 - Iowa - Drew Stevens - 51-yd. FG (9 plays, 42-yds., 5:07)

#### **TEAM STATS IOWA** TEAM STATS RU First Downs 20 15 **Rushes-Yards** 38-129 25-86 Passing Yards 148 300 11-17-0 Com-Att-Int 29-50-2 Total Offense 55-277 74-361 6-42.3 Punts-Avg. 7-42.0 0-0 Fumbles-Lost 1-1 Penalties-Yards 6-50 5-37 29:22 Possession Time 30:38

# **INDIVIDUAL LEADERS**

# RUSHING:

IOWA: L. Williams 11-64, K. Johnson 15-58 RU: Brown 6-34, Monangai 6-25

# PASSING:

IOWA: Petras 11-17-148, 0 TD, 0 INT RU: Simon 28-49-300, 1 TD, 2 INT

# RECEIVING:

IOWA: LaPorta 4-77, Lachey 2-37 RU: Cruickshank - 7-55, Jones 5-71

# TACKLES:

IOWA: Benson 9, Campbell 8, DeJean/Schulte 7 RU: Izien 16, Jennings 10, Powell 7



# #4 MICHIGAN (5-0, 2-0) at IOWA (3-2, 1-1)

				SATU	RDAY, OCT	. 1, 2
	1	2	3	4	FINAL	
#4 Michigan	7	6	7	7	27	
lowa	0	0	0	14	14	

ATTENDANCE: 69,250 TEMPERATURE: 65 Degrees TIME OF GAME: 3:09

# **IOWA NOTES**

• The loss is just the second Hawkeye defeat against an AP topfive team at home in Iowa's last seven games.

# INDIVIDUAL NOTES

• QB Spencer Petras completed 21-of-31 passes for a season-high 246 yards and one touchdown. The 246 yards are the most for Petras since the 2021 season in a road game at Maryland (259 yards).

• Petras completed passes to a season-high nine different receivers. TE Luke Lachey had a career-high four catches for 84 yards and his first career touchdown in the fourth quarter – a 5-yard reception.

• RB Kaleb Johnson had 32 rushing yards on 12 attempts and one touchdown – a 2-yard score on the first play of the fourth quarter. It was Johnson's third career touchdown.

• LB Seth Benson finished with a career high 14 tackles, his second game with 10+ stops this season. It is his eighth career game with 10 or more tackles.

• LB Jack Campbell had 11 tackles, his third game with 10+ tackles this season and the eighth of his career. He has had eight or more tackles in all five games this season.

• Campbell moved up nine spots into 52nd place on Iowa's career tackles list with 227 career stops.

# MISCELLANEOUS

• Michigan's touchdown in the third quarter was the first points Iowa's defense has allowed in the third quarter this season.

• The Hawkeyes did not commit a turnover for a third straight game – a first since the 2019 season (vs. Rutgers, at Iowa State, vs. MTSU).

# SCORING SUMMARY

# First Quarter

9:53 - UM - Ronnie Bell - 16-yard rush (11 plays, 75 yards, 5:07)

# Second Quarter

2022 -- KINNICK STADIUM

8:28 - UM - Jake Moody - 44-yd. FG (13 plays, 54 yards, 7:00) 0:09 - UM - Jake Moody - 35-yd. FG (13 plays, 61 yards, 3:20)

# Third Quarter

7:51 - UM - Donovan Edwards - 12-yard rec. from McCarthy (10 plays, 67 yds., 5:32)

# Fourth Quarter

14:56 - IOWA - Kaleb Johnson - 2-yd. run (7 plays, 44 yds., 2:37) 1:19 - UM - Blake Corum - 20-yd. run (3 plays, 28 yards, 1:11) 0:08 - IOWA - Luke Lachey - 5-yd. rec. from Petras (5 plays, 75 yds., 1:11)

	TEAM STATS	
им	TEAM STATS	IOWA
24	First Downs	16
42-172	Rushes-Yards	24-35
155	Passing Yards	246
18-24-0	Com-Att-Int	21-31-0
66-327	Total Offense	55-281
4-43.0	Punts-Avg.	5-48.2
1-0	Fumbles-Lost	0-0
5-50	Penalties-Yards	5-59
33:44	Possession Time	26:16
1		

# **INDIVIDUAL LEADERS**

# RUSHING:

UM: Corum 29-133, Edwards 5-29 IOWA: L. Williams 8-34, K. Johnson 12-32

# PASSING:

UM: McCarthy 18-24-155 1 TD, 0 INT IOWA: Petras 21-31-246, 1 TD 0 INT

# RECEIVING:

UM: Schoonmaker 4-45, Wilson 4-28, Edwards 4-21 IOWA: LaPorta 5-24, Lachey 4-84, Ragaini 4-55

# TACKLES:

UM: Colson 7, Barrett 5, Graham/Moore 4 IOWA: Benson 14, Campbell 11, DeJean/Higgins 7



# IOWA (3-3, 1-2) at ILLINOIS (5-1, 2-1)

				SATUF	RDAY, OCT. 8,	2022 MEMORIAL
	1	2	3	4	FINAL	
lowa	3	3	0	0	6	
Illinois	3	3	0	3	9	

ATTENDANCE: 44,910 TEMPERATURE: 56 degrees TIME OF GAME: 3:41

# **IOWA NOTES**

Illinois' win snapped Iowa's eight-game winning streak in the series. It was the Illini's first win over Iowa since 2008.
The 15 combined points scored are the lowest in the series since 1948 – a 14-0 Illinois win.

# INDIVIDUAL NOTES

• TE Sam LaPorta made a career-high nine catches for 100 yards. It is his second career 100-yard receiving game (7-122-1 TD vs. Kentucky in Citrus Bowl).

• WR Nico Ragaini made his 100th career catch with a 15-yard completion in the second quarter. Ragaini made seven catches for 46 yards in the game, giving him 104 career receptions for 1,125 yards.

• RB Leshon Williams tied a career-long with a 21-yard rush in the third quarter. He was lowa's leading rusher with 32 yards on seven attempts.

LB Jack Campbell had 12 tackles, his fourth game with 10+ tackles this season and the ninth of his career. He has had eight or more tackles in all six games this season. Campbell is now tied for 38th place on the all-time tackles list with 239.
DB Quinn Schulte tied a career high with nine tackles and had his second career interception.

• DL Noah Shannon finished with a career-high eight tackles, including 1.5 tackles for loss, and DL Logan Lee tied a career-high with eight tackles.

• K Drew Stevens went 2-for-3 on field goal attempts, converting from 32 and 27 yards (and missing from 45 – his first career miss). Stevens is 6-for-7 on field goal attempts this season.

• OL Tyler Elsbury made his first career start.

# MISCELLANEOUS

The Hawkeyes drove 59 yards over 10 plays on their first drive, leading to Drew Stevens' 33-yard field goal. It is the team's longest game-opening drive of the season, and it is the second time lowa scored points on its first drive (lowa State).
Iowa forced three turnovers in the game – on consecutive possessions in the second quarter and a fourth-quarter interception. They were the team's eighth, ninth and 10th forced turnovers this season.

- Illinois muffed a punt and Jack Campbell recovered the fumble (his third career fumble recovery.)

- DB Riley Moss forced a fumble on WR Isaiah Williams (his second career forced fumble) and LB Seth Benson recovered (his first career fumble recovery) at the Illinois 5.

- DB Quinn Schulte notched his second career interception (at Maryland, '21) on second-and-goal from the 4.

• Iowa turned the three turnovers into three points.

• Iowa's fourth quarter interception was the team's first turnover since Week 2 against Iowa State.

# **SCORING SUMMARY**

# **First Quarter**

9:03 - ILL - Fabrizio Pinton - 27-yd. FG (17 plays, 66 yards, 5:57) 3:51 - IOWA - Drew Stevens - 32-yd. FG (10 plays, 59 yards, 5:07)

STADIUM

# Second Quarter

8:00 - ILL - Fabrizio Pinton - 37-yd. FG (9 plays, 37 yards, 4:05) 2:48 - IOWA - Drew Stevens - 27-yd. FG (4 plays, -4 yards, 1:28)

# Fourth Quarter

2:49 - ILL - Fabrizio Pinton - 36-yd. FG (9 plays, 26 yards, 4:30)

	TEAM STATS	
IOWA	TEAM STATS	ILL
13	First Downs	18
30-52	Rushes-Yards	45-200
170	Passing Yards	116
18-36-1	Com-Att-Int	19-30-1
66-222	Total Offense	75-316
8-40.9	Punts-Avg.	6-41.5
1-0	Fumbles-Lost	3-2
8-67	Penalties-Yards	7-60
28:55	Possession Time	31:05

# **INDIVIDUAL LEADERS**

# RUSHING:

IOWA: L. Williams 7-32, K. Johnson 9-26 ILL: Brown 31-146, Devito 4-21

# PASSING:

IOWA: Petras 18-36-170, 0 TD, 1 INT ILL: Sitkowski 13-19-74, 0 TD, 1 INT, Devito 6-11-42, 0 TD, 0 INT

# RECEIVING:

IOWA: LaPorta 9-101, Ragaini 7-44 ILL: Hightower 5-68, Brown 4-17

# TACKLES:

IOWA: Campbell 12, Schulte 9, Shannon/Lee 8 ILL: Newton 7, Martin/Brown/Coleman/Barnes 5



# IOWA FOOTBALL

2022 Numerical Roster

No.	Name Pos.	No.
-	* Diante VinesWR	23
1	Aaron Blom K	25
1	Nolan DonaldRB	25
1	Xavier NwankpaDB	26 ***
-	Kaleb JohnsonRB	27
2 2 **		27
	* Cooper DeJean ^DB	29
3	Carson MayQB	30
4	Koen EntringerDB	31 ***
	* Leshon WilliamsRB	31
	* Jestin Jacobs LB	32
5	Joe LabasQB	33***
6	TJ HallDB	34
	* Keagan Johnson ^WR	34 **
-	* Reggie Bracy ^DB	35
7 *	* Spencer Petras QB	36
8	Deshaun LeeDB	37 *
8 *		38
9	Jaziun PattersonRB	38 ***
9*		39
10	* Arland Bruce, IV ^WR	39
11	AJ LawsonDB	40 **
12	Jaxon RexrothDB	40
13 **	* Joe EvansDE	41
13	Reese OsgoodWR	42
14	Brody BrechtWR	42
15	Jacob BostickWR	43
15	* Dallas CraddiethDB	44 ***
16	Jamison HeinzDB	45 '
16	Jordan KummWR	45
17	Brenden DeasfernandesDB	46
17	Max WhiteRB	48
18	Drew StevensK	49
18	Alec WickWR	49
19	Gaven CookeWR	50
20	Deavin HilsonRB	51
20	Kael KolarikDB	52
21	Thomas HartliebDB	53
21	Kaden WetjenWR	54
22	Carter EricksonDB	55
23	Graham FriedrichsenWR	56 *

NO.	Name	Pos.
3	Landyn Van Kekerix	I R
25	Kelby Telander	IR
.5 25 *	Gavin Williams	DR
.5 26 ***	Kaevon Merriweather	
.0 27 *	Jermari Harris	
.7 27		
	Jack Johnson	
.9	Sebastian Castro	
80 * 81 ***	Quinn Schulte	
) I	Jack Campbell ^	
81 82	Eli Miller	
)Z  3****	Johnny Plewa	
33 34	Riley Moss ^	
64 64 **	Zach Brand	
5 5	Jay Higgins ^	
	Justice Sullivan	
86 87 **	Jayden Montgomery	
	Kyler Fisher	LB
8	Greg Fagan	LB
0	Monte Pottebaum	
9 10 *	Eric Epenesa	
19	Luke Elkin ^	
0	Turner Pallissard	
0 1	Josef Smith Jaden Harrell	LD
2	Denin Limouris Zach Twedt	
2 2 3	Karson Sharar	
4 ***		
5 *	Seth Benson	
5	Deontae Craig	
6 *	Nick Phelps	
8	Logan Klemp	
9	Max Llewellyn Ethan Hurkett	
.9	Andrew Lentsch	
50 *		
	Louie Stec	
51 52 53	Luke Gaffney	
2	Asher Fahey	
53 54	Michael Myslinski	
	Matt Fagan	
5 6 **	Jeremiah Pittman	
00	Nick DeJong	UL

No.	NamePos.
57	Will HubertDL
58	Taylor FoxOL
59	Griffin LiddleOL
65	Logan JonesOL
66	Jeremy ChaplinOL
67	Gennings DunkerOL
69	Tyler EndresOL
70	Beau StephensOL
71	Jack DotzlerOL
72	Kale KroghOL
75	Josh VolkOL
76 *	Tyler ElsburyOL
77 *	Connor Colby ^OL
78 *	Mason RichmanOL
79 ***	Jack PlumbOL
80	Kyson Van VugtTE
81	Cael VanderbushTE
82	Johnny PascuzziTE
83	Alex EichmannWR
83	Jameson Witte DL
84 ***	Sam LaPorta ^TE
85 *	Luke LacheyTE
85 *	Logan Lee DL
86	Jeff BowieDL
86	Steven StilianosTE
87	Andrew KrausDL
87	Addison OstrengaTE
88	Jackson FrericksTE
89 ***	Nico RagainiWR
90	Brian AllenDE
91 *	Lukas Van Ness DL
92 ***	John Waggoner DL
93	Anu DokunDE
94 *	Yahya Black DL
95	Aaron Graves DL
96	Lucas Amaya K
97	Caden Crawford DL
97	Liam ReardonLS
98	Chris Reames DL
99	Max HoskinsP
99 ***	Noah Shannon DL

\* - - indicates letters won

	1	IOV	74	F		DTBALL
34 Bowl G	ames	11 Big Ten Champ	ionships	30 Conse	nsus All-A	mericans 17 CFB Hall of Fame Inductees
<b>Offense</b>						
PosNo.		Name	Ht.	Wt.	Yr.	Hometown (Previous School)
WR 10	*	Arland Bruce, IV ^	5-10	198	So.	Olathe, Kan. (Ankeny/Olathe North)
89	***	Nico Ragaini	6-0	196	Sr.	East Haven, Conn. (Notre Dame/Avon Old Farms Prep)
TE 84	***	Sam LaPorta ^	6-4	249	Sr.	Highland, Ill. (Highland)
85	*	Luke Lachey	6-6	252	So.	Columbus, Ohio (Grandview)
LT 78	*	Mason Richman	6-6	308	So.	Leawood, Kan. (Blue Valley)
79 LG 56	***	Jack Plumb	6-7	297	Sr.	Green Bay, Wis. (Bay Port)
LG 56 76	*	Nick DeJong	6-6	300	Jr. So.	Pella, Iowa (Pella)
C 65	-	Tyler Elsbury Logan Jones	6-5 6-3	308 283	so. So.	Byron, Ill. (Byron) Council Bluffs, Iowa (Lewis Central)
53		Michael Myslinski	6-3	283	30. #Fr.	Jacksonville, Fla. (Bishop Kenny)
RG70		Beau Stephens	6-6	307	#Fr.	Blue Springs, Mo. (Blue Springs)
67		Gennings Dunker	6-5	316	#Fr.	Lena, Ill. (Lena-Winslow)
RT 77	*	Connor Colby ^	6-6	308	So.	Cedar Rapids, Iowa (Kennedy)
54		Matt Fagan	6-5	296	Sr.	Council Bluffs, Iowa (St. Albert)
WR14		Brody Brecht	6-4	217	#Fr.	Ankeny, Iowa (Ankeny)
18		Alec Wick	6-1	196	#Fr.	Iowa City, Iowa (Regina)
QB 7	**	Spencer Petras	6-5	231	Sr.	San Rafael, Calif. (Marin Catholic)
8	**	Alex Padilla	6-1	200	Jr.	Greenwood Village, Co. (Cherry Creek)
RB 25	*	Gavin Williams	6-0	214	So.	Altoona, Iowa (Dowling)
4	*	Leshon Williams	5-10	210	So.	Chicago, III. (Richards)
2 FB 38	***	Kaleb Johnson ^ Monte Pottebaum	6-0 6-1	212 244	Fr. Sr.	Hamilton, Ohio (Hamilton) Larchwood, Iowa (West Lyon)
гь 38 40	**	Turner Pallissard	6-0	244	Sr.	Frankfort, Ill. (Lincoln-Way East)
40		Turrier Failissaru	0-0	245	51.	
Defense						
PosNo.		Name	Ht.	Wt.	Yr.	Hometown (Previous School)
LE	***	John Waggoner	6-5	267	Sr.	Des Moines, Iowa (Dowling)
49		Ethan Hurkett	6-3	252	So.	Cedar Rapids, Iowa (Xavier)
LT 99	***	Noah Shannon	6-0	289	Sr.	Aurora, III. (Oswego)
91	*	Lukas Van Ness	6-5	275	So.	Barrington, III. (Barrington)
RT 85	*	Logan Lee	6-5	275	Jr.	Orion, Ill. (Orion)
50	*	Louie Stec	6-0	268	Jr.	LaGrange Park, III. (Nazareth)
RE 13	***	Joe Evans	6-2	246	Sr.	Ames, Iowa (Ames)
45	*	Deontae Craig	6-3	266	So.	Ft. Wayne, Ind. (Culver Academies)
Leo/Cash 46 <b>OR</b> 3	*	Logan Klemp	6-2	235	Sr.	Jewell, Iowa (South Hamilton)
OR 3 29	*	Cooper DeJean ^ Sebastian Castro	6-1 5-11	209 207	So. Jr.	Odebolt, Iowa (OA-BCIG)
MLB 31	***	Jack Campbell ^	6-5	246	Sr.	Oak Lawn, Illinois (Richards) Cedar Falls, Iowa (Cedar Falls)
34	**	Jay Higgins ^	6-2	229	Jr.	Indianapolis, Ind. (Brebeuf Jesuit Prep)
WLB 44	***	Seth Benson	6-0	232	Sr.	Sioux Falls, S.D. (Washington)
37	**	Kyler Fisher	5-11	229	Jr.	Farnhamville, Iowa (SE Valley)
LC 3	*	Cooper DeJean ^	6-1	209	So.	Odebolt, Iowa (OA-BCIG)
16		Jamison Heinz	6-0	205	So.	Humboldt, Iowa (Humboldt)
SS 26	***	Kaevon Merriweather	6-0	212	Sr.	Belleville, Mich. (Belleville)
29		Sebastian Castro	5-11	207	Jr.	Oak Lawn, Ill. (Richards)
FS 30	*	Quinn Schulte	6-1	208	Jr.	Cedar Rapids, Iowa (Xavier)
7 RC 33	* ****	Reggie Bracy ^	6-0	209	Jr.	Mobile, Ala. (St. Paul's Episcopal)
	4.4.4.4.	Riley Moss ^	6-1	193	Sr.	Ankeny, Iowa (Centennial)
6		TJ Hall ^	6-0	183	Fr.	Fresno, Calif. (San Juaquin Memorial)
Specialista						
<u>Specialists</u> PK 18		Drow Stoyops A	6.0	100	Er	North Augusta S.C. (North Augusta)
РК 18		Drew Stevens ^ Aaron Blom	6-0 5-11	180 189	Fr. So.	North Augusta, S.C. (North Augusta) Oskaloosa, Iowa (Oskaloosa)
PT9	**	Tory Taylor ^	6-4	230	зо. Jr.	Melbourne, Australia (Haileybury College)
KOR 2		Kaleb Johnson ^	6-0	230	Fr.	Hamilton, Ohio (Hamilton)
25	*	Gavin Williams	6-0	214	So.	Altoona, Iowa (Dowling)
PR 10	*	Arland Bruce, IV ^	5-10	198	So.	Olathe, Kan. (Ankeny/Olathe North)
or 3	*	Cooper DeJean ^	6-1	209	So.	Odebolt, Iowa (OA-BCIG)
Snaps 39	*	Luke Elkin ^	6-1	227	So.	Neenah, Wis. (Neenah)
Holder9	**	Tory Taylor ^	6-4	230	Jr.	Melbourne, Australia (Haileybury College)

\* - - Letters won

@HawkeyeFootball at #2 Ohio State

# - - Indicates redshirt freshman



Depth Chart