IOWA HAWKEY	/E
16 2 2 2)	

	(0-2, 3-2)	
9/4	#17 Indiana*	W, 34-6
9/11	at #9 Iowa State	W, 27-17
9/18	Kent State	W, 30-7
9/25	Colorado State	W, 24-14
10/1	at Maryland*	W, 51-14
10/9	#4 Penn State*	W, 23-20
10/16	Purdue*	L, 7-24
10/30	at Wisconsin*	L, 7-27
11/6	at Northwestern*	6:10 p.m./BTN
11/13	Minnesota*	TBD
11/20	Illinois*	TBD
11/26	at Nebraska*	12:30 p.m./BTN
* Big	Ten Conference Game	e

NORTHWESTERN WILDCATS (3-5, 1-4)

9/3	Michigan State*	L, 21-38
9/11	Indiana State	W, 24-6
9/18	at Duke	L, 23-30
9/25	Ohio	W, 35-6
10/2	at Nebraska*	L, 7-56
10/16	Rutgers*	W, 21-7
10/23	at Michigan*	L, 7-33
10/30	Minnesota*	L, 14-41
11/6	#19 IOWA*	6:10 p.m./BTN
11/13	at Wisconsin*	BTN
11/20	Purdue*	TBD
11/27	at Illinois*	TBD
* Big	Ten Conference Game	

2021 BIG TEN STANDINGS

WEST DIVISION

<u>Team</u>	Big Ten	Pct.	Overall	Pct.
Minnesota	4-1	.800	6-2	.750
Wisconsin	3-2	.600	5-3	.625
Purdue	3-2	.600	5-3	.625
IOWA	3-2	.600	6-2	.750
Illinois	2-3	.400	3-5	.375
Nebraska	1-4	.200	3-5	.375
Northwesterr	n 1-4	.167	3-6	.333

EAST DIVISION

27101 211101	0.11			
<u>Team</u>	<u>Big Ten</u>	Pct.	<u>Overall</u>	Pct.
Michigan Stat	e 5-0	1.000	8-0	1.000
Ohio State	5-0	1.000	7-1	.857
Michigan	4-1	.800	7-1	.875
Penn State	2-3	.400	5-3	.625
Maryland	2-3	.400	5-3	.625
Rutgers	1-4	.200	4-4	.500
Indiana	0-5	.000	2-6	.250



IOWA HAWKEYES

IWA FOOTBA.

Record: 6-2, 3-2 AP Ranking: 19 Coaches Ranking: 16 Head Coach: Kirk Ferentz Alma Mater: Connecticut Overall Record: 186-129 (26th yr) Record at Iowa: 174-108 (23rd yr)



WILDCATS Record: 3-5, 1-4 AP Ranking: NR Coaches Ranking: NR Head Coach: Pat Fitzgerald Alma Mater: Northwestern Overall Record: 109-86 (16th yr) Record at School: 109-86 (16th yr)

NORTHWESTERN

Date: Saturday, Nov. 5, 2021 Location: Evanston, Illinois Stadium: Ryan Field (47,130) Surface: Natural Grass Kickoff: 6:10 p.m. (CT) Series: Iowa leads, 51-28-3 TV: Big Ten Network Cory Provus, play-by-play Matt Millen, analyst Elise Menaker, reporter Radio: Hawkeye Radio Network / KRUI Gary Dolphin, play-by-play Ed Podolak, color analyst Rob Brooks, sideline reporter Live Audio: hawkeyesports.com (Hawkeye All-Access) Live Stats: hawkeyesports.com

Twitter: @ThelowaHawkeyes / @IowaFBLive

Satellite Radio: Sirius Channel 83; XM Channel 83



IOWA at NORTHWESTERN

THE SETTING

Iowa leads the Big Ten and ranks fourth in the country in scoring defense (16.1). Iowa's total defense (297.4) ranks second in the Big Ten and ninth in the country.

lowa leads the country in interceptions (16) and ranks third nationally in takeaways (21). The Hawkeyes have 80 interception since 2017, more than any team in the country. Nine different Hawkeyes have at least one interception this season. Iowa is plus-15 in turnover margin in its six wins and minus-six in its two losses.

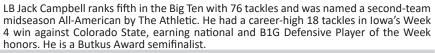
C Tyler Linderbaum was named a midseason first-team All-American by the Associated Press, Sporting News, CBS Sports, and The Athletic. Linderbaum has made 29 consecutive starts at center. Iowa is 22-7 during that span.

P Tory Taylor ranks fourth in the Big Ten averaging 46.6 yards per punt. Taylor has 16 punts of 50 or more yards. Twenty-four of his punts have been downed inside the 20 this season. Taylor was recognized as a first-team midseason All-American by The Athletic. Iowa owned the field position battle in each of its six wins.

K Caleb Shudak has connected on 11-of-13 field goal attempts and is good on all 24 PAT tries. He connected on career highs in field goals (3) against Maryland and Penn State. He has a team-high 57 points, eighth in the Big Ten. Shudak has 25 touchbacks on 42 kickoffs.

WR Charlie Jones is the only player in the conference to rank in the top three in average yards per kickoff return and punt return. Jones has returned 13 kickoffs for an average of 26.2 yards per return, No. 2 in the Big Ten. He averages 11.2 yards on a league-high 23 punt returns.

QB Spencer Petras owns a 12-4 record as Iowa's starting quarterback, the fourth best winning percentage by a starting quarterback in program history. Iowa has scored 28.6 points per game in 16 Petras starts, the highest average by a Hawkeye starting quarterback since Scott Chandler (28.7, 2003).



lowa opened the season with six straight wins for the third time in the Kirk Ferentz era. lowa started 9-0 in 2009 and 12-0 in 2015.

University of Iowa Moon Family head football coach Kirk Ferentz is one 16 head coaches named to the Dodd Trophy Midseason Watch List. Ferentz has been named Big Ten Coach of the Year four times (2002, 2004, 2009, 2015). He was named the Woody Hayes, Eddie Robinson, and Bobby Dodd National Coach of the Year in 2015.



hawkeyesports.com

Page 2

@HawkeyeFootball at Northwestern

3 TYRONE TRACY, JR. | JR | 5-11 | 201

• 13 receptions, 89 yards in 2021; 1 rushing TD

East Haven, Conn. (Notre Dame/Avon Old Farms Prep)

• Enrolled in 2018 spring and participated in spring practice

• Second in B1G, averaging 26.2 yards per KO return

• Preseason first-team All-Big Ten return specialist

• 23 punt returns lead B1G, 11.2 avg. ranks third in B1G

• 16 career starts/33 career games played

• 14 receptions, 154 yards, 1 TD in 2020

89 NICO RAGAINI | JR | 6-0 | 191

• 11 career starts/32 career games played

• 20 receptions, 269 yards, 1 TD in 2021

• Career-high 73 yards in Week 6 (1 TD)

16 CHARLIE JONES | SR | 6-0 | 188

• 8 career starts/16 career games played

• First career TD reception Week 2 (26 yards)

• 46 receptions led team in '19

Deerfield, Illinois (Deerfield)

Camby, Indiana (Decatur Central)

• 2021 Player Council

Communications major



RB

7 SPENCER PETRAS | JR | 6-5 | 233 San Rafael, California (Marin Catholic)

- 16 career starts/21 career games played
- 28.6 ppg in 16 starts, most by QB since Banks in '02 (36.5)
- 12-4 record (.750) as starting QB, T-No. 4 in school history
- 3,020 career passing yards, 14th all-time
- 2021 Johnny Unitas Golden Arm Watch List



- 19 career starts/29 career games played
- Career-high 153 yards and 3 TDs Week 3 vs. Kent St.
- Leads Iowa in rushing yards (613) and total TDs (6)
- Second on team in rec. (18), 4th in rec. yards (178 yds)
- 2,013 career rushing yards, 15th all-time



38 MONTE POTTEBAUM | JR | 6-1 | 246 Larchwood, Iowa (West Lyon)

• 4 career starts/28 career games played

- Moved to FB from LB in '19 fall camp
- 15 career rushing attempts (47 yards, 1 TD)
- 6 career receptions (45 yards)
- Redshirted in '18 as a walk-on

78 MASON RICHMAN | R-FR | 6-6 | 296

- Leawood, Kansas (Blue Valley)
- 8 career starts/11 career games played • Starting LT Week 1-8
- 1 of 8 true freshmen to see action in 2020
- Redshirted in 2020, saw action in three games
- · Sport and recreation major

RG

LT

• Started Weeks 5-8 at RG • Missed first two games of 2021 due to injury • Appeared in one game (3 snaps) in 2018

• Redshirted in 2017 after joining team as a walk-on



65 TYLER LINDERBAUM | JR | 6-3 | 290

- Solon, Iowa (Solon)
- 29 career starts/30 career games played
- · Midseason first-team All-American by four publications
- 29 straight starts at center (22-7 record)
- 2020 Rimington Award finalist, First-team All-B1G
- Moved from DL to OL following 2018 regular season



Cedar Rapids, Iowa (Kennedy) • 5 career starts/8 career games played • Starting RG Week 4-8, first career starts

77 CONNOR COLBY | FR | 6-6 | 298

- Sixth true freshman OL to start in Ferentz era • Enrolled in 2021 spring semester
- · Sports and recreational management major



- 56 NICK DEJONG | SO | 6-6 | 292
- Pella, Iowa (Pella) • 7 career starts/16 career games played
- Starting RT Weeks 1-7, did not start Week 8
- Redshirted in 2019, saw action in one game
- 1 of 8 true freshmen to see action in 2019
- · Joined team as a walk-on in 2019







84 SAM LAPORTA | JR | 6-4 | 249 Highland, Illinois (Highland)

- 13 career starts/28 career games played
- · Mackey Award preseason watch list
- Team leader in receptions (31), rec. yards (376), rec. TD (2)
 - Career-high 7 receptions Week 3 (65 yards)
 - Career-high 83 receiving yards Week 1 (5 receptions)

21 IVORY KELLY-MARTIN | SR | 5-10 | 200

Plainfield, Illinois (Oswego East)

- 6 career starts/39 career games played
- 2021 Player Council
- 2nd on team w/190 rushing yards on 44 attempts (1TD)
- 792 career rushing yards on 180 attempts
- 22 career kickoff returns (19 in 2017)

6 KEAGAN JOHNSON | FR | 6-1 | 197

Bellevue, Nebraska (Bellevue West)

- 4 career starts/8 career games played
- First career reception was 43-yard TD in Week 4

• Career-high 6 catches, 43 yards receiving Week 5

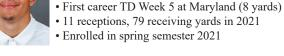
- Averages 26.8 yards per reception (8 catches, 214 yards)
- Started Weeks 4, 6-8, 6th true fresh WR to start in Ferentz era • Enrolled in 2021 spring semester



Olathe, Kansas (Ankeny/Olathe North)

• 0 career starts/8 career games played





10 CALEB SHUDAK | SR | 5-8 | 178

Council Bluffs, Iowa (Lewis Central)

- 30 career games played
- 11-13 on FG attempts in 2021
- Career-long 51-yard FG at Iowa State Week 2
- 41 kickoffs, 24 touchbacks
- Joined team as a walk-on in 2016 (redshirted)





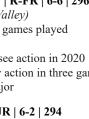















WR

K















92 JOHN WAGGONER | JR | 6-5 | 266

- Des Moines, Iowa (Dowling)
- 8 career starts/22 career games played
- First career starts Week 1-8
- 17 tackles, 2.0 sacks in 2021
- 3.5 TFL, third on the team
- 2020 Big Ten Distinguished Scholar

99 NOAH SHANNON | JR | 6-0 | 289

Aurora, Illinois (Oswego)

Orion, Illinois (Orion)

• 2021 Dean's List

• Started Weeks 1-8 at DT

- 9 career starts/23 career games played
- 25 tackles, 2 QBH in 2021
- 37 career tackles, 1 forced fumble, 1 fumble recovery

• Career-high seven tackles Week 6 vs. Penn State

97 ZACH VANVALKENBURG | SR | 6-4 | 267

• Career-high 6 tackles Week 7 vs. Purdue

• 8 career starts/10 career games played

• 28 tackles, 2.5 TFL, 1 sack in 2021

• Enterprise Leadership major 85 LOGAN LEE | SO | 6-5 | 277



DE

DT

DE



- Zeeland, Michigan (Zeeland West) • 16 career starts/27 career games played
- 26 tackles, 1.5 sacks in 2021 • Team high 5.5 TFL and 5.0 QBH
- Lott IMPACT Trophy quarterfinalist
- · Lombardi preseason watch list
- LB
- LB

44 SETH BENSON | JR | 6-0 | 229

Sioux Falls, South Dakota (Washington) • 15 career starts/31 career games played

- 57 tackles ranks second on the team
- Team-high 5.0 QBH
- First career interception Week 2
- 2021 Player Council

31 JACK CAMPBELL | JR | 6-5 | 243

Cedar Falls, Iowa (Cedar Falls)

- 9 career starts/23 career games played
- 2nd team midseason All-American (The Athletic)
- Career-high 18 tackles Week 4 (B1G POW)
- 76 tackles ranks fifth in B1G

Tampa, Florida (Jesuit)

• 2021 Player Council

4 DANE BELTON | JR | 6-1 | 205

• Team-high 5 pass breakups and 2 FR (1 TD)

• 20 career starts/24 career games played

• 30 tackles, 3.0 TFL and 2 INT in 2021





• Honorable mention All-Big Ten in 2020 5 JESTIN JACOBS | SO | 6-4 | 236 Englewood, Ohio (Northmont)

• First career interception Week 1

- 6 career starts/12 career games played
- 37 tackles ranks fourth on the team
- Career-high eight tackles Week 4 vs. Colo. State
- Forced fumble at Iowa State (6yd TD return by IA)
- First career INT Week 6 vs. Penn State











Des Moines, Iowa (Dowling)

• Third on team with 53 tackles

• Preseason second-team All-Big Ten

• Second-team All-Big Ten in 2020

• 2021 Player Council

• 21 career starts/36 career games played

8 MATT HANKINS | SR | 6-0 | 185

• 35 career starts/45 career games played

• Midseason All-American by 3 publications

• 8 career starts/27 career games played

• Wuerffel Trophy preseason watch list • Started Week 1, 3 and 5 at SS

• Started Weeks 2-3, 5-7 at SS in 2020

28 JACK KOERNER | JR | 6-0 | 204

• 27 career starts/41 career games played

• 19 tackles, 3 breakups, 1 interception in 2021

• 3 INT ties for fourth in the Big Ten (6 career INTs) 26 KAEVON MERRIWEATHER | SO | 6-0 | 211

Lewisville, Texas (Marcus)

· Jim Thorpe Award semfinalist

Belleville, Michigan (Belleville)

- · B1G leading four interceptions, tied for second in NCAA
- Missed Weeks 7-8 with injury
- · Jim Thorpe Award semfinalist
- Two pick-sixes Week 1 (30, 55), 10 career INTs (3 TDs)



Erie, Pennsylvania (Cathedral Prep) • 1 career start/27 career games played

22 TERRY ROBERTS | JR | 5-10 | 180

- First career start Week 7 vs. Purdue
- Tied his career-high with 5 tackles vs. Purdue
- First career interception Week 5 at Maryland
- Missed Week 8 with injury

13 JOE EVANS | JR | 6-2 | 248

- Ames, Iowa (Ames)
- 0 career starts/24 career games played
- 3 sacks, 4 OBH in 2021
- Career-high 5 tackles and 2 sacks Week 3 vs. Kent State
 - 19 tackles, 3.0 TFL
 - Moved from LB to DE during '19 spring practice

94 YAHYA BLACK | R-FR | 6-5 | 287

Marshall, Minnesota (Marshall)

- 0 career starts/12 career games played
- 12 tackles, 2 QBH, 1 forced fumble in 2021
- Recorded 3 tackles in four games in 2020
- 1 of 8 true freshmen to see action in 2020 (redshirted)
- Three-year letterwinner in high school basketball

9 TORY TAYLOR | SO | 6-4 | 231

Melbourne, Australia (Haileybury College HS)

- First-team midseason All-American (The Athletic)
- 46.6 yards per punt, fourth in B1G, 50 punts rank No. 2
- B1G Co-Special Teams POW following Week 2 at IAST
- Big Ten Punter of the Year in 2020
- Ray Guy Award preseason watch list in 2021

















DE

DT

P

DB

Page 4

GENERAL INFORMATION

Location: Iowa City, Iowa Founded: 1847 Enrollment: 31,206 President: Barbara Wilson Director of Athletics: Gary Barta Conference: Big Ten (West Division) Nickname: Hawkeyes Mascot: Herky Colors: Black and Gold (PMS 116) First Year of Football: 1889 All-Time Record: 672-564-39 All-Time Bowl Record: 17-15-1 National Champions: 1921, '22 '56, '58, '60

STADIUM INFORMATION

Stadium: Kinnick Stadium Field: Duke Slater Field Opened: 1929 Capacity: 69,250 Playing Surface: Field Turf All-Time Record: 302-189-15

IOWA COACHES GAME DAY LOCATIONS

OFFENSE

Brian Ferentz (field)			
Ken O'Keefe (field)			
Ladell Betts (field)			
Kelton Copeland (booth)			
George Barnett (field)			

DEFENSE

Phil Parker (field) Kelvin Bell (field) Jay Niemann (booth) Seth Wallace (field) Def. Coord./DBs Defensive Line Asst. Defensive Line Asst. Def. Coord./LBs

Off. Coord./TE's

Quarterbacks

Running Backs

Wide Receivers

Offensive Line

SPECIAL TEAMS

LeVar Woods (field)

ST Coordinator

UI ATHLETIC COMMUNICATIONS

Office: (319) 335-9411

Director (Contact): Steve Roe

E-Mail: steven-roe@uiowa.edu Associate (Secondary Contact): Matt Weitzel E-Mail: matthew-weitzel@uiowa.edu

Associate: Chris Brewer

E-Mail: ... christopher-brewer@uiowa.edu Associate: James Allan

E-Mail:james-allan@uiowa.edu Administrative Assistant: Rhonda Wetjen E-Mail:rhonda-wetjen@uiowa.edu

Mailing Address:

S300 Carver-Hawkeye Arena Iowa City, IA 52242-1020

GOING THE OTHER WAY

lowa leads the country with 16 interceptions. The school record for interceptions in a season is 23 (1986, 1987, 2008). The Hawkeyes have 80 interception since 2017, more than any team in the country. Nine Hawkeyes have at least one interception this season. DB Riley Moss has four interceptions, a Big Ten best. He leads the nation in interceptions per game, having missed Weeks 7 and 8 due to injury. Moss has two interceptions returned for a touchdown, both in Week 1.

lowa combined for 10 interceptions in consecutive games against Maryland and Penn State, which ties Miami (2001) for second most over a two-game span over the last 25 years. Mississippi State had 11 in 2002.

Six different Hawkeyes intercepted a pass in Iowa's 51-14 win at Maryland, tying a school record for most players with an interception in a single game (vs. Wisconsin in 1982). The six interceptions are the most in a game since Iowa had a school-record seven interceptions vs. Wisconsin in 1982.

lowa has turned 21 turnovers into 78 points in 2021. The Hawkeyes' defense has scored 20 points (3 TDs and 1 safety).

lowa has had at least one interception return for a touchdown in each of the last 14 seasons and 19 of the last 21. The Hawkeyes ranked third in the Big Ten with 11 interceptions in eight games in 2020.

PETRAS AMONG ALL-TIME LEADERS

QB Spencer Petras owns a 12-4 record as Iowa's starting quarterback, the fourth best winning percentage by a starting quarterback in program history. Iowa has scored 28.6 points per game in 16 Petras starts, the highest average by a Hawkeye starting quarterback since Nathan Chandler (28.7, 2003). Petras has 3,020 career passing yards, 14th all-time in program history.

Petras led Iowa to 12 consecutive wins from 2020-21, winning the final six games of 2020 and the first six games of 2021. He was 194-324 with 17 touchdown passes, four interceptions and 2,226 passing yards during Iowa's 12-game winning streak.

Petras matched his career high with three touchdown passes and set a career high with two rushing touchdowns Week 5 at Maryland. He became the first Iowa quarterback with multiple passing touchdowns and multiple rushing touchdowns in a game since Banks at Minnesota in 2002.

The Hawkeyes averaged 31.8 points per game in 2020, Petras' first year as starting quarterback. It marked Iowa's highest point per game total since 2002 (36.5). Iowa won its final six games in 2020, outscoring its opponents 214-83.

HAWKEYE HISTORY

lowa has played 1,275 games since beginning football in 1889. Iowa's overall record is 672-564-39 (.543). That includes a 418-224-16 (.647) record in home games, a 253-340-23 (.428) record in games away from Iowa City, a 344-385-25 (.473) mark in Big Ten games and a 302-189-15 (.612) record in Kinnick Stadium.

RETURN TO SENDER

WR Charlie Jones is the only player in the conference to rank in the top three in average yards per kickoff return and punt return. Jones has returned 13 kickoffs for an average of 26.2 yards per return, No. 2 in the Big Ten. He averages 11.2 yards on a league-high 23 punt returns.

HAWKEYES OPENED 6-FOR-6

Iowa opened the season with six straight wins for the third time in the Kirk Ferentz era. Iowa started 9-0 in 2009 and 12-0 in 2015.



HEAD COACH KIRK FERENTZ

Kirk Ferentz (pronounced FAIR-rintz, rhymes with parents) is in his 23rd season as Moon Family Head Football Coach at Iowa. He is the dean of NCAA Division I football coaches and is Iowa's all-time winningest coach, surpassing Hayden Fry in 2019. His contract runs through the 2025 season.

- Named Big Ten Coach of the Year four times in his career (2002, 2004, 2009, 2015). Only Michigan's Bo Schembechler (6) has more conference coach of the year awards.
- Guided lowa to Big Ten titles in 2002 and 2004, and the Big Ten West Division title in 2015.
- Named Woody Hayes, Eddie Robinson, and Bobby Dodd Coach of the Year in 2015. Was a finalist for the Maxwell Football Club, Paul "Bear" Bryant Coach of the Year award.
- Ferentz is fourth all-time with 174 overall wins as a member of the Big Ten. He has 106 Big Ten wins, which ranks fourth all-time.
- Named the 2002 Associated Press and Walter Camp National Coach of the Year and AFCA Regional Coach of the Year.
- Iowa has made two BCS bowl appearances, including a 24-14 win in the 2010 FedEx Orange Bowl, and one CFP Bowl (2016).
- Iowa has played in 11 January bowl games with five January bowl victories (2004 Outback Bowl, 2005 Capital One Bowl, 2009 Outback Bowl, 2010 FedEx Orange Bowl, 2019 Outback Bowl).
- Iowa has posted a 165-87 (.655) overall mark and a 102-65 (.611) Big Ten record since 2001. Ferentz has placed in the top one-half of the conference 14 times, including Big Ten titles in 2002 and 2004, a second-place finish in 2009, and a West Division title in 2015.
- At lowa, Ferentz holds an overall record of 174-108 (.617) and a 106-79 (.573) mark in Big Ten games. He is lowa's all-time winningest football coach with 174 wins. In 26 seasons as a college head coach, he holds a career mark of 186-129 (.590).
- The only Division I head coach to coach three sons at the same college. Brian, an assistant coach since 2012 and Iowa's offensive coordinator, was a Hawkeye letterman from 2003-05. James was a three-year starter on the Hawkeye offensive line before graduating in May, 2013. Steven was a senior offensive lineman in 2016.

FERENTZ COACHING RECORD AT IOWA (23rd year)

YEAR	OVERALL	(PCT)	BIG TEN	(PCT)	BOWL
2021	6-2	.750	3-2	.600	
2020	6-2	.750	6-2	.750	Music City
2019	10-3	.769	6-3	.667	Holiday
2018	9-4	.692	5-4	.556	Outback
2017	8-5	.615	4-5	.444	Pinstripe
2016	8-5	.615	6-3	.667	Outback
2015	12-2	.857	8-0	1.000	Rose
2014	7-6	.538	4-4	.500	TaxSlayer
2013	8-5	.615	5-3	.625	Outback
2012	4-8	.333	2-6	.250	
2011	7-6	.538	4-4	.500	Insight
2010	8-5	.615	4-4	.500	Insight
2009	11-2	.846	6-2	.750	Orange
2008	9-4	.692	5-3	.625	Outback
2007	6-6	.500	4-4	.500	
2006	6-7	.462	2-6	.250	Alamo
2005	7-5	.583	5-3	.625	Outback
2004	10-2	.833	7-1	.875	Capital One
2003	10-3	.769	5-3	.625	Outback
2002	11-2	.846	8-0	1.000	Orange
2001	7-5	.583	4-4	.500	Alamo
2000	3-9	.250	3-5	.375	
<u>1999</u>	1-10	.091	0-8	.000	
Overall	174-108	.617	106-79	.573	

FERENTZ AMONG BIG TEN'S BEST

Moon Family Head Football Coach Kirk Ferentz has 106 Big Ten wins as Iowa's head coach, the fourth most of any coach in Big Ten Conference history. The Hawkeyes defeated Penn State, 41-21, on Nov. 21, 2020, to earn Ferentz's 100th conference win.

Ferentz's 174 wins in all games coached as a member of the Big Ten Conference rank fourth all-time in league history. He is one of five coaches in Big Ten Conference history to win at least 150 games as a member of the Big Ten Conference. The top five include Woody Hayes (202), Amos Alonzo Stagg (199), Bo Schembechler (194), Ferentz (174) and Joe Paterno (162).

Ferentz (174-108) became Iowa's all-time winningest coach on Sept. 1, 2018. The Hawkeyes defeated Northern Illinois, 33-7. It was Ferentz's 144th win as Iowa's head coach, one more than his predecessor, Hayden Fry (143-89-6). Fry coached Iowa for 20 years (1979-98). Ferentz is in his 23rd season in 2021.

Both Ferentz (174, 106) and Fry (143, 96) rank in the top 10 in overall wins and Big Ten wins. Only Iowa and Michigan have two coaches ranked in the top 10 of both win categories (Bo Schembechler 194, 143; and Lloyd Carr 122, 81).

Iowa is the only school in the country to have just two head football coaches since 1979.

FERENTZ TOPS IN LONGEVITY

Kirk Ferentz is in his 23rd season as Iowa's head football coach in 2021. He is the longest tenured active head coach in college football. Ferentz was named Iowa head coach on Dec. 2, 1998. Gary Patterson of TCU is No. 2 in coaching tenure. Patterson's first year with the Horned Frogs was 2001. Among Big Ten coaches, only Pat Fitzgerald (2006) has been at his current school for 10 seasons or more. Iowa is the only school to have just two head football coaches since 1979.

Defensive coordinator Phil Parker is in his 23rd season on lowa's staff, his 10th as defensive coordinator. He is the longest tenured defensive coordinator in FBS.

Quarterbacks coach Ken O'Keefe was on Ferentz's original coaching staff before he left for the NFL following the 2011 season. He returned to Iowa in 2017 to coach Iowa's quarterbacks.

Ferentz is the only Division I coach to coach three sons. Brian Ferentz, a former Hawkeye letterman and captain (2003-05), is in his 10th season on Iowa's coaching staff. James Ferentz was a three-year starter on the Hawkeye offensive line and a team captain before graduating in 2013. Steven was an offensive lineman and letterwinner in 2015 and 2016.

CELEBRATING #300

The Hawkeyes' 30-7 win against Kent State on Sept. 18 was their 300th win at Kinnick Stadium since the stadium opened in 1929. The first game played at Kinnick Stadium was Oct. 5, 1929, a 46-0 Hawkeye win against Monmouth. Iowa's 100th win at Kinnick was a 31-19 victory over Arizona on Oct. 4, 1969. The 200th win at Kinnick Stadium was a 44-19 victory against Miami, Ohio, on Sept. 8, 2001. Iowa became the seventh Big Ten school to celebrate at least 300 wins in its home stadium.





(OVERALL WINS (all games played as member of B1G)			
1.	Coach, Team Woody Hayes, OSU	Wins 205	Seasons 28	Years 1951-78
1. 2.	Amos Alonzo Stagg, CHI	205 199	28 37	1896-32
2. 3.	Bo Schembechler, MICH		21	1969-82
4.	Kirk Ferentz, IOWA	174	22	1999-pr.
	Joe Paterno, PSU	162	19	1993-11
6.	Hayden Fry, IOWA	143	20	1979-98
7.	Henry Williams, MINN	136	22	1900-21
8.	Robert Zuppke, ILL	131	29	1913-41
9.	Lloyd Carr, MICH	122	13	1995-07
10.		119	18	1990-05
	BIG TEN CONFE	REN	CE WIN	S
	Coach, Team	Wins	Seasons	Years
1.	Woody Hayes, OSU	153	28	1951-78
2.	Bo Schembechler, MICH		21	1969-89
3.	Amos Alonzo Stagg, CHI	115	37	1896-32
4 .	Kirk Ferentz, IOWA	106		1999-pr.
5.	Hayden Fry, IOWA	96		1979-98
6.	Joe Paterno, PSU	95	19	1993-11
7.	Lloyd Carr, MICH	81	13	1995-07
8.	Robert Zuppke, ILL	76		1913-41
9.	Duffy Daugherty, MSU	72	19	1954-72
10.	John Cooper	70	13	1988-00
	HAWKEYES UND	DER F	ERENTZ	2
Ove	erall			174-108
vs.	ranked teams			33-46
vs.	unranked teams			140-62
vs.	Big Ten teams			. 106-80
	Big Ten teams (home)			
vs.	Big Ten teams (away)			47-48
	Big Ten teams (neutral).			
	en rushing for 150 yards			
	en rushing for 200 yards			
	en passing for 250 yards			
	en passing for 300 yards			
	en Iowa player rushes fo			
	en opponent has 100-ya			
	en opponent has 300-ya			
	en scoring 30 points or i			
	en scoring 20 points or i			
	en opponent scores 25			
	en holding opponent to			
	en lowa scores first			
	en lowa leads at halftim			
	en Iowa trails at halftim			
	en game is tied at halfti			
wh	en Iowa leads after 3 qu			
		arters.		18-83
	en Iowa trails after 3 qu			
Wh	en game is tied after 3 d	luarter		
Wh Gar	en game is tied after 3 o nes decided by 11 points	luarter s or mo	ore	103-37
Wh Gar Gar	en game is tied after 3 o nes decided by 11 points nes decided by 10 point	uarter s or mo s or le	ore ss	103-37 56-56
Wh Gar Gar	en game is tied after 3 o nes decided by 11 points	uarter s or mo s or le	ore ss	103-37 56-56
Wh Gar Gar Gar	en game is tied after 3 o nes decided by 11 points nes decided by 10 point	uarter s or mo s or les or less	ore ss 5	103-37 56-56 45-54
Wh Gar Gar Gar Gar	en game is tied after 3 c nes decided by 11 points nes decided by 10 point nes decided by 7 points	uarter s or mo s or les or less or less	ore ss s	103-37 56-56 45-54 22-34
Wh Gar Gar Gar Gar Wh	en game is tied after 3 c nes decided by 11 points nes decided by 10 point nes decided by 7 points nes decided by 3 points	uarter or mo s or les or less or less irnove	ore ss s r margin	103-37 56-56 45-54 22-34 107-24
Wh Gar Gar Gar Wh Wh	en game is tied after 3 c nes decided by 11 points nes decided by 10 point nes decided by 7 points nes decided by 3 points en lowa has a positive tu en opponent has a positive	uarter s or mo s or less or less or less irnover e turno	ore ss s r margin ver margir	103-37 56-56 45-54 22-34 107-24 n23-57
Wh Gar Gar Gar Wh Wh Wh	en game is tied after 3 c nes decided by 11 points nes decided by 10 point nes decided by 7 points nes decided by 3 points en lowa has a positive tu en opponent has a positive en the turnover margin	uarter s or mo s or les or less or less irnove e turno is equi	ore ss s r margin ver margir al	103-37 56-56 45-54 22-34 107-24 123-57 40-24
Wh Gar Gar Gar Wh Wh Wh	en game is tied after 3 c nes decided by 11 points nes decided by 10 point nes decided by 7 points nes decided by 3 points en lowa has a positive tu en opponent has a positive en the turnover margin en returning a punt/kick	uarter s or mo s or less or less or less urnover e turno is equi coff for	ore ss r margin ver margir al a score	103-37 56-56 45-54 22-34 107-24 123-57 40-24 13-6
Wh Gar Gar Gar Gar Wh Wh Wh Wh	en game is tied after 3 c nes decided by 11 points nes decided by 10 point nes decided by 7 points nes decided by 3 points en lowa has a positive tu en opponent has a positive en the turnover margin en returning a punt/kick ertime games	uarter s or mo s or less or less or less urnover e turno is equi coff for	ore ss r margin ver margir al a score	103-37 56-56 45-54 22-34 107-24 123-57 40-24 13-6 7-5
Wh Gar Gar Gar Wh Wh Wh Ove Wh	en game is tied after 3 c nes decided by 11 points nes decided by 10 point nes decided by 7 points nes decided by 3 points en lowa has a positive tu en opponent has a positive en the turnover margin en returning a punt/kick ertime games	uarter s or mo s or less or less or less irnover turno is equi coff for grees	ore ss r margin ver margir al a score or above	103-37 56-56 45-54 22-34 107-24 123-57 40-24 13-6 7-5 115-78
Wh Gar Gar Gar Gar Wh Wh Wh Ove Wh	en game is tied after 3 c nes decided by 11 points nes decided by 10 point nes decided by 7 points nes decided by 3 points en lowa has a positive tu en opponent has a positive en the turnover margin en returning a punt/kick ertime games en temperature is 50 de en temperature is belov	uarter s or mo s or less or less or less or less urnover turno is equa coff for egrees v 50 de	ore ss r margin ver margir al a score or above egrees	103-37 56-56 45-54 22-34 23-57 40-24 13-6 7-5 115-78 56-27
Wh Gar Gar Gar Wh Wh Wh Ove Wh Wh	en game is tied after 3 c nes decided by 11 points nes decided by 10 point nes decided by 7 points nes decided by 3 points en lowa has a positive tu en opponent has a positive en the turnover margin en returning a punt/kick ertime games	uarter s or mo s or less or less or less urnover e turno is equi coff for grees v 50 de 90 deg	ore ss r margin ver margin ver margin i a score or above egrees rees	103-37 56-56 45-54 22-34 23-57 40-24 13-6 7-5 115-78 56-27 5-4

THE SERIES

Iowa holds a 51-28-3 advantage in the series that began with a 12-6 Iowa victory in 1897. The Hawkeyes are 25-16-3 all-time in games played in Evanston.

Iowa won 21 consecutive games over Northwestern prior to a 31-20 Wildcat win in 1995 in Evanston. The Wildcats hold a 14-10 advantage since snapping that Hawkeye win streak. Northwestern won the last meeting in 2020, but Iowa won 20-0 on its last trip to Evanston (2019). Here are the series results:

10/16/1897	W	12-6	*9/16/78	W	20-3
11/23/00	T	5-5	10/13/79	W	20-5 58-6
10/08/10	L	5-5 5-10	*10/18/80	W	25-3
*11/25/11	W	6-0	10/03/81	W	23-3 64-0
10/29/13	L	14-25	*10/02/82	W	64-0 45-7
10/29/13	W	27-0	*10/02/82	W	45-7 61-21
	W	-			-
*10/16/15	VV L	9-6	10/06/84	W	31-3
11/11/16	-	13-20	10/26/85	W	49-10
11/17/17	L	14-25	*10/25/86	W	27-20
*11/16/18	W	23-7	11/07/87	W	52-24
11/08/19	W	14-7	*11/05/88	W	35-10
*11/06/20	W	20-0	10/28/89	W	35-22
11/19/21	W	14-0	*10/27/90	W	56-14
*11/25/22	W	37-3	11/16/91	W	24-10
11/24/23	W	17-14	*11/14/92	W	56-14
*11/20/26	L	6-13	11/13/93	W	23-19
11/29/27	L	0-12	*11/12/94	W	49-13
*11/21/31	L	0-19	11/11/95	L	20-31
11/19/32	L	6-44	*11/09/96	L	13-40
10/07/33	W	7-0	11/15/97	L	14-15
10/06/34	W	20-7	*10/10/98	W	26-24
11/23/35	Т	0-0	10/16/99	L	21-23
10/03/36	L	7-18	*11/11/00	W	27-17
11/25/39	Т	7-7	11/10/01	W	59-16
*10/22/49	W	28-21	*11/9/02	W	62-10
11/14/52	W	39-14	11/5/05 L	27-28	
10/26/57	W	6-0	*11/4/06	L	7-21
*10/25/58	W	26-20	11/3/07 W	28-17	
*10/03/59	L	10-14	*9/27/08	L	17-22
10/01/60	W	42-10	*11/7/09	L	10-17
10/23/65	L	0-9	11/13/10	L	17-21
*10/22/66	L	15-24	*10/15/11	W	41-31
11/11/67	L	24-39	10/27/12	L	28-17
*11/09/68	W	68-34	*10/26/13	W	17-10 (OT)
*10/09/71	L	3-28	*11/1/14	W	48-7
10/14/72	W	23-12	10/17/15	W	40-10
10/13/73	L	15-31	*10/1/16	L	31-38
*10/12/74	W	35-10	10/21/17	L	10-17
11/01/75	W	24-21	*11/10/18	L	10-14
*10/30/76	W	13-10	10/26/19	W	20-0
*9/10/77	W	24-0	*10/31/20	L	20-21
* at Iowa City					

THE LAST TRIP TO EVANSTON (Oct. 26, 2019)

Iowa defeated Northwestern, 20-0, on Oct. 26, 2019 at Ryan Field. The Hawkeyes' defense totaled five sacks and DE Joe Evans recorded his first career tackle and his first 1.5 sacks. Iowa allowed 202 yards of offense, its lowest total allowed in a road game since limiting Northwestern to 198 yards in 2015.



IOWA CAREER RUSHING YARDS					
	Name	Att-Yards	Years		
1.	Sedrick Shaw	836-4,156	1993-96		
2.	Ladell Betts	831-3,686	1998-01		
3.	Albert Young	660-3,173	2004-07		
4.	Tavian Banks	505-2,977	1994-97		
===			=========		
6.	Fred Russell	514-2,760	2001-03		
7.	Mark Weisman	599-2,602	2012-14		
8.	Tony Stewart	532-2,562	1987-90		
9.	Owen Gill	489-2556	1981-84		
10.	Ronnie Harmon	443-2,271	1982-85		
11.	Shonn Greene	376-2,228	2005-06,08		
12.	Eddie Phillips	465-2,177	1980-83		
13.	Dennis Mosley	458-2,133	1976-79		
14.	Jordan Canzeri	390-2,073	2011-15		
15.	Tyler Goodson	426-2,013	2019-Pres		

NCAA INTERCEPTION LEADERS SINCE 2017

	Name	<u>Ints</u>	TDs			
1.	IOWA	80	10			
2.	Alabama	73	12			
	App State	73	8			
4.	Florida Atlantic	69	1			
5.	Oregon	68	9			
6.	Troy	67	9			
	LSU	66	6			
8.	Clemson	65	7			
9.	Boston College	63	6			
	Lousiana Tech	63	15			

IOWA CAREER PASSING YARDS

	Name	Yards	Years
1.	Chuck Long	10,461	1981-85
2.	Nate Stanley	8,302	2016-19
3.	Drew Tate	8,292	2003-06
4.	Ricky Stanzi	7,377	2007-10
5.	Chuck Hartlieb	6,934	1986-88
6.	Matt Rodgers	6,725	1988-91
7.	Matt Sherman	6,399	1994-97
8.	James Vandenberg	5,786	2009-12
9.	C.J. Beathard	5,562	2013-16
10.	Jake Rudock	4,819	2012-14
11.	Kyle McCann	4,349	1998-01
12.	Gary Snook	3,738	1963-65
13.	Brad Banks	3,155	2001-02
14.	Spencer Petras	3,020	2020-pr.

DB Dane Belton made his first career start and recorded five tackles. He became the 25th true freshman in the Ferentz era to start. Eight of the 25 have been defensive backs (Belton 2019; Moss and Brents 2018; Hankins 2017; Rugamba 2016; King 2013; Sapp and Sanders 2000).

TE Sam LaPorta's 41-yard reception in the second quarter was his first career reception.

IN THE RANKINGS

The Hawkeyes are ranked 19th in the AP poll and 16th in the coaches poll.

Iowa reached as high at No. 2 in the AP and Coaches polls this season, its highest ranking since Nov. 26, 1985 (#2). Iowa spent five weeks ranked No. 1 in 1985.

Iowa has three wins this season over ranked opponents (vs. #17 Indiana, 34-6; at #9 Iowa State, 27-17; vs. #4 Penn State, 23-20) and has won six straight against ranked opponents overall. Only Alabama (9) has more consecutive wins over ranked opponents.

The Hawkeyes' six straight wins against ranked opponents dates back to 2019. The last time lowa won six straight against ranked opponents was a six-game stretch in 1960.

Iowa opened the 2021 season ranked 18th in the AP Poll. It marked the third straight season Iowa was ranked in the AP Top 25 preseason poll and its highest preseason appearance since being ranked 17th in 2016.

Iowa's first two opponents were ranked in the AP Top 25 (No. 17 Indiana, No. 9 Iowa State). It marked the fourth time in program history the Hawkeyes have opened a season against consecutive opponents ranked in the AP Top 25 (1960, 1973, 1974). The Hawkeyes started 2-0 in 1960, 1-1 in 1974 and 0-2 in 1973.

lowa has been ranked in the AP Top 25 at least once in each of the last seven seasons, the third-longest streak in school history. Iowa finished the 2020 season ranked 15th in the coaches poll and 16th in the AP poll. It marked the 26th time in program history that Iowa finished the season ranked in the top 25. Iowa has finished ranked 15th or better in the AP poll six times in 22 completed seasons under head coach Kirk Ferentz. These are Iowa's most recent wins versus nationally-ranked opponents:

These are low	a smost recent wins versus nationally ranked opponents.
Home:	23-20 over #4 Penn State 10/9/21
	34-6 over #17 Indiana 9/4/21
	28-7 over #25 Wisconsin 12/12/20
Road:	27-17 over #9 Iowa State, 9/11/21
	40-10 over #20 Northwestern, 10/17/15
	10-6 over #18 Wisconsin, 10/3/15
Neutral:	49-24 over #22 USC, Holiday Bowl, 12/27/19
	27-22 over #18 Mississippi State, Outback Bowl, 1/1/19
	27-24 over #12 Missouri, Insight Bowl, 12/28/10

THAT'S NOT A PUNT... THAT'S A PUNT

Melbourne, Australia, native Tory Taylor ranks fourth in the Big Ten averaging 46.6 yards per punt. Taylor has 16 punts of 50 or more yards, including a career-long 69-yard punt at Iowa State in Week 2. Twenty-four of his punts have been downed inside the 20 this season. Taylor was recognized as a first-team midseason All-American by The Athletic.

Iowa owned the field position battle in each of its six wins. The Hawkeyes averaged 20-plus yards better in field position three times (+20 vs. Penn State; +22 at Maryland; +22 at Iowa State).

This season, Taylor has recorded three of the top nine single-game punting averages in the Ferentz era. Iowa's Week 2 punting average of 51.1 ranks No. 3 all-time in the Ferentz era. Its Week 1 punting average of 49.5 ranks No. 7 and the 49.0 average Week 8 ties for ninth.

Taylor was Big Ten Co-Special Teams Player of the Week following Iowa's win at Iowa State. He averaged 51.1 yards on eight punts. Five of his punts were downed inside the 20, while Iowa State had just one punt return.

In Iowa's 23-20 win over No. 4 Penn State, Taylor punted nine times, dropping six inside the 20, five inside the 10 and three punts inside the five.

In 2020, Taylor was named Eddleman-Fields Big Ten Punter of the Year and first-team



IOWA CAREER PASSING YARDS

	Name	Yards	Years
1.	Chuck Long	10,461	1981-85
2.	Nate Stanley	8,302	2016-19
3.	Drew Tate	8,292	2003-06
4.	Ricky Stanzi	7,377	2007-10
5.	Chuck Hartlieb	6,934	1986-88
6.	Matt Rodgers	6,725	1988-91
7.	Matt Sherman	6,399	1994-97
8.	James Vandenberg	5,786	2009-12
9.	C.J. Beathard	5,562	2013-16
10.	Jake Rudock	4,819	2012-14
11.	Kyle McCann	4,349	1998-01
12.	Gary Snook	3,738	1963-65
13.	Brad Banks	3,155	2001-02
14.	Spencer Petras	3,020	2020-pr.

STARTING QB WINNING PERCENTAGE (min. 10 starts)

	Name	Yards	Years
1.	Brad Banks (11-3)	.846	2001-02
2.	Ricky Stanzi (27-8)	.771	2007-10
3.	Nathan Chandler (10-3)	.769	2002-03
4.	Spencer Petras (12-4)	.750	2020-pr.
5.	C.J. Beathard (22-8)	.733	2013-16
6.	Chuck Long (35-13)	.729	1981-85
7.	Gordy Bohannon (7-3)	.700	1979-81
8.	Matt Sherman (23-10)	.697	1994-97
9.	Nate Stanley (27-12)	.692	2016-19
10.	Chuck Hartlieb (21-10-3)	.677	1986-88

All-Big Ten by the coaches, media and Associated Press. He ranked third in the Big Ten and 19th in the country averaging 44.1 yards per punt. The freshman downed 18 of his 40 punts inside the 20. Only six of Taylor's 32 punts were returned (31 yards). Iowa ranked fifth nationally and No. 1 in the Big Ten in net punting (42.9).

Taylor is on the Ray Guy Award Preseason Watch List and is a preseason first-team All-America honoree by The Athletic. He was one of 10 semifinalists for the Ray Guy Award and was named a first-team Freshman All-American by the FWAA in 2020.

GOODSON LEADS GROUND GAME

RB Tyler Goodson leads Iowa's rushing attack with 613 yards on 149 attempts. His five rushing touchdowns rank ninth in the Big Ten. He has 2,013 career rushing yards (15th all-time). He is the 16th player in program history to rush for 2,000 yards in a career.

He rushed 22 times for a career-high 153 yards and a career-high three touchdowns Week 3 against Kent State. It was the third-multi-touchdown game of his career. The 100yard rushing game was the sixth of his career. Against Kent State, Goodson became the fifth Iowa player (sixth instance as Akrum Wadley did it twice) in the Ferentz era to rush for 150-plus yards and 3-plus touchdowns in a game (LeShun Daniels 2015, Shonn Greene 2008, Akrum Wadley 2015, 2017, Mark Weisman 2012). His third touchdown rush against Kent State pushed him over 100 career points scored (104). He now has 110 points.

Goodson led the Hawkeyes and ranked third in the Big Ten with 762 rushing yards in 2020. He had seven rushing touchdowns, tied for fourth in the Big Ten. He was named first-team All-Big Ten by coaches, media and Associated Press in 2020.

Goodson led Iowa in rushing attempts (143) and rushing yards (762) in 2020. He tied for the team lead with seven rushing touchdowns (15, 3, 9, 7, 1, 10, 80).

In Iowa's 23-19 win against No. 7 Minnesota in 2019, Goodson became the first true freshman to start at running back under Ferentz since 2012 (Greg Garmon). He was also the first true freshman to lead the team in single-season rushing in 2019 (638 yards).

FRESH LEGS

Two true freshmen made their first career starts Week 4 against Colorado State. OL Connor Colby started at RG. WR Keagan Johnson started at wide receiver. Colby was the first true freshman offensive lineman to start since Tristan Wirfs in 2017. Johnson was the first true freshman wide receiver to start since Ihmir Smith-Marsette in 2017.

STARTING QB					
POINTS PER GAME (min. 10 starts)					
	Name (starts)	PPG	Years		
1.	Brad Banks (14)	36.6	2001-02		
2.	Matt Sherman (33)	32.2	1994-97		
3.	Chuck Long (48)	29.1	1981-85		
4.	Nathan Chandler (13)	28.7	2002-03		
5.	Spencer Petras (16)	28.6	2020-pr.		
6.	Gordy Bohannon (10)	28.3	1979-81		
7.	Nate Stanley (39)	28.4	2016-19		
8.	Ricky Stanzi (35)	27.7	2007-10		
9.	Jake Rudock (25)	27.5	2012-14		
10.	Matt Rodgers (33)	27.4	1988-91		
	C.J. Beathard (30)	27.4	2013-16		

TRUE FRESHMEN STARTERS SINCE 1999

Since 1999, Kirk Ferentz's first year as Iowa head coach, 30 true freshmen have started for the Hawkeyes.

, ,	,
2021 Connor Colby, OL (1 game) 2021 Keagan Johnson, WR (1 game)	2012 Greg Garmon, RB (1 game) 2011 Jordan Canzeri, RB (1 game)
2019 Tyler Goodson, RB (2 games)	2010 Marcus Coker, RB (2 games)
2019 Dane Belton, DB (1 game)	2010 James Morris, LB (4 games)
2019 Jack Campbell, LB (1 game)	
2019 Sam LaPorta, TE (1 game)	2009 Brandon Wegher, RB (2 games)
2018 Riley Moss, CB (6 games)	2007 Bryan Bulaga, LG (5 games)
2018 Julius Brents, CB (5 games)	
	2006 Dominique Douglas, WR (11 games)
2017 Matt Hankins, FS (2 games)	2006 A.J. Edds, LB (1 game)
2017 Ihmir Smith-Marsette, WR (3 games)	
2017 Tristan Wirfs, OL (7 RT, 1 LT)	2003 Mike Jones, LG (7 games)
	2003 Champ Davis, FB (1 game)
2016 Manny Rugamba, CB (3 games)	
	2000 Benny Sapp, CB (8 games)
2015 Jerminic Smith, WR (2 games)	2000 Bob Sanders, SS (4 games)
2015 James Daniels, LG (2 games)	2000 Jonathan Babineaux, FB (3 games)
2015 James Dameis, LO (2 games)	
2013 Matt VandeBerg, WR (2 games)	1999 Fred Barr, LB (6 games)
2013 Desmond King, CB (12 games)	
2010 Desiriona king, eD (12 games)	



HAWKEYE FOOTBALL BY THE NUMBERS

174	Ferentz's career wins as Iowa's Iowa's all-time winningest football
	coach
4.00	
100	Ferentz became the 12th coach to
	win 100 games at a Big Ten school
	(at MSU, 19-16 2OT, 10/13/12)
79	NEL Draft picks under Kirk Ferentz

- 62 Calvin Jones' retired number, one of two in school history
- 55 Hawkeyes who have played
- in the Super Bowl
- **33** Bowl games (17-15-1)
- **30** All-America honors under Ferentz
- 29 Players have combined to earn Academic All-America honors
- 27 Consensus All-Americans (12 under Kirk Ferentz)
- **26** Times finished a season ranked
- 24 Heisman Trophy winner (1939) Nile Kinnick's retired number
- 20 First or second round NFL draft picks under Kirk Ferentz
- 17 CFB Hall of Famers
- 17 Bowl Wins
- **12** School record 12 wins in 2015
- 11 Big Ten Championships
- 10 Former players recognized on Kinnick Stadium Wall of Honor
- 9 Players under Ferentz who have won national awards
- 9 Bowl wins under Kirk Ferentz
- 5 National Championships (1921, 1922, 1956, 1958, 1960)
- 5 Five times finished the year ranked in top 10 over the past 14 seasons
- 5 Former Hawkeyes in Pro Football Hall of Fame
- 4 Kirk Ferentz has been named B1G Coach of the Year
- 3 Three times won 11 games or more under Kirk Ferentz (2002, 2009, 2015)

ON THE AVERAGE

DOWN First Down	PLAYS 226	YARDS 905	AVG. 4.0			
Second Down	178	910	5.1			
Third Down	114	508	3.5			
Fourth Down	9	9	1.0			
10	IOWA BY QUARTERS					
QUARTER	IOWA	OPI	PONENTS			
First	29		48			
Second	90		44			
Third	54		13			
Fourth	33		21			
ОТ	0		0			
POINTS OFF TURNOVERS						
	T/O Gained	d Pt	s Scored			
lowa	21		78			
Opponents	12		24			

5 HAWKEYES NAMED TO MIDSEASON ALL-AMERICA TEAMS

Five members of the University of Iowa football team have been recognized on college football's midseason All-America football teams. Junior center Tyler Linderbaum was named first-team center by the Associated Press, Sporting News, CBS Sports, and The Athletic.

Senior defensive back Matt Hankins, also named first-team by the Associated Press, is named first team by CBS Sports and second team by The Athletic. Senior defensive back Riley Moss is a first team selection by Sporting News.

Sophomore punter Tory Taylor is recognized as a first-team selection by the Athletic, while junior linebacker Jack Campbell is a second-team choice by The Athletic.

Linderbaum is one of 12 semifinalists for the 2021 Rotary Lombardi Award. He was tabbed preseason first-team All-Big Ten and preseason first-team All-America by five media outlets, including Associated Press, The Athletic, Athlon Sports, Phil Steele and Sporting News. Linderbaum was also named to the Big Ten Conference preseason honors list, as well as the Rimington Trophy and Outland Trophy watch lists.

Hankins was named Big Ten Co-Defensive Player of the Week, the Rose Bowl Game Big Ten Conference Player of the Week and the Bronko Nagurski and Thorpe Award national Defensive Player of the Week following Iowa's 23-20 win over No. 4 Penn State. Hankins had five tackles and a fourth quarter interception in the win over Penn State. He had two interceptions earlier in the season in Iowa's 27-17 win at No. 9 Iowa State.

Moss leads the country has four interceptions and lead the country in interceptions per game (0.67). Moss had two interception returns for touchdowns in Iowa's opening win over Indiana. He has 10 career interceptions, with three returned for touchdowns.

Taylor has been at his best in the biggest games. Six of nine punts against No. 4 Penn State were inside the 20, including four inside the five-yard line. In Iowa's win at Iowa State Taylor dropped three of his punts inside the 10-yard line.

Campbell earned national Player of the Week honors when he recorded 18 tackles in Iowa's win over Colorado State. He leads the Hawkeyes with 76 tackles and is a semifinalist for the Dick Butkus Award. He returned a fumble recovery for a touchdown at Iowa State and his fumble recovery against Colorado State led directly to a Hawkeye touchdown.

TROPHY COLLECTION

The Hawkeyes are 23-5 in their last 28 trophy games (includes bowl games) and 20-5 in their last 25 rivalry trophy games (lowa State, Minnesota, Nebraska, Wisconsin). Iowa is undefeated in its last three bowl appearances. Iowa defeated Boston College, 27-20, at the 2017 Pinstripe Bowl; No. 18 Mississippi State, 27-22, at the 2019 Outback Bowl; and No. 22 USC, 49-24, at the 2019 Holiday Bowl. Iowa's 2020 Music City Bowl game was canceled.

Iowa is 1-1 in trophy games this season. The Hawkeyes lost possession of the Heartland Trophy on Oct. 30 at Wisconsin. The Hawkeyes defeated No. 9 Iowa State, 27-17, to win the Iowa Corn Cy-Hawk Series game on Sept. 11.

lowa has four rivalry games on it schedule in 2021. The Hawkeyes defend Floyd of Rosedale on Nov. 13 against Minnesota at Kinnick Stadium, and the Heroes Trophy Nov. 26 at Nebraska. Iowa has won six straight against The Cyclones, Gophers and Huskers.

Trophy	Opponent	Date	Result	Streak
Cy-Hawk	at Iowa State	9/11	W, 27-17	lowa-6
Heartland	at Wisconsin	10/30	L, 7-27	Wisconsin-1
Floyd of Rosedale	vs. Minnesota	11/13		Iowa-6
Heroes	vs. Nebraska	11/26		lowa-6



@HawkeyeFootbal	l at Northwestern
-----------------	-------------------

NIATIC		KINGS
	RAN	
NAIN		INING J

AP Poll		Coa	ches Poll		
Oct.	31	Oct	. 31		
1.	Georgia	1.	Georgia		
2.	Cincinnati	2.	Cincinnati		
3.	Alabama	3.	Alabama		
4.	Oklahoma		Oklahoma		
5.	Michigan State	5.	Ohio State		
6.		6.			
7.	Oregon	7.	Oregon		
	Notre Dame	8.	Notre Dame		
9.	Michigan	9.	Wake Forest		
10.	Wake Forest	10.	IOWA		
11.	Oklahoma State	11.	Oklahoma State		
12.	Auburn	12.	Texas A&M		
13.	Texas A&M	13.	Baylor		
14.	Baylor	14.	Aauburn		
15.	Ole Miss	15.	Ole Miss		
16.	UTSA	16.	SMU		
17.	BYU	17.	Penn State		
18.	Kentucky	18.	Baylor		
19.	lowa	19.	Houston		
20.	Houston	20.	BYU		
21.	Coastal Carolina	21.	Coastal Carolina		
22.	Penn State	22.	UTSA		
23.	SMU	23.	Iowa State		
24.	Lousiana	24.	SMU		
25.	Fresno State	25.	Pitt.		

HAWKEYES IN THE POLLS

Date	AP	СР	S16	CFP
Pre.	18	18	RV	
9/7	10	12	13	
9/12	5	7	6	
9/19	5	6	5	
9/26	5	5	4	
10/3	3	3	3	
10/10	2	2	2	
10/17	11	11	11	
10/24	9	10	10	
10/31	19	16		

IOWA IN OVERTIME

lowa holds a 7-5 record in overtime games. Iowa won its first overtime contest, defeating Penn State 26-23 on Nov. 4, 2000, in State College, Pa. The Hawkeyes are 3-4 in single overtime, 3-0 in double overtime and 1-1 in triple overtime. Iowa is 2-2 in overtime in Kinnick Stadium and 5-3 in overtime road games. Following are Iowa's overtime games:

Date	Result	OT's	Opponent
11/4/00	W, 26-23	Double	at Penn State
9/28/02	W, 42-35	Single	at Penn State
10/22/05	L, 20-23	Single	vs. Michigan
11/14/09	L, 24-27	Single	at Ohio State
9/10/11	L, 41-44	Triple	at Iowa State
10/13/12	W, 19-16	Double	at Michigan St.
10/26/13	W, 17-10	Single	vs. Northwestern
11/28/14	L, 34-37	Single	vs. Nebraska
9/9/17	W, 44-41	Single	at Iowa State
10/21/17	L, 10-17	Single	at Northwestern

BIG TEN BOWL GAMES SINCE 2001

The Hawkeyes have been bowl eligible 20 times in the last 21 seasons. Iowa accepted an invitation to the 2020 Music City Bowl, but the game was canceled due to the COVID-19 pandemic.

Iowa head coach Kirk Ferentz is one bowl win shy of tying Joe Paterno (10) for most bowl wins as a member of the Big Ten Conference. Ferentz has a 9-8 bowl record and has led Iowa to three straight bowl wins, tying its longest such streak in program history. Ferentz's nine bowl wins tie Barry Alvarez for second in Big Ten history.

Seventeen coaches have won 10 or more bowl games in their career. Among active coaches, only Nick Saban (16), Mack Brown (14), Gary Patterson (11), Kyle Whittingham (11), Mike Gundy (10) and Dabo Swinney (10) have more bowl wins than Ferentz.

Since the 2001 season, only Ohio State (11) and Wisconsin (10) have more bowl wins (including FCS Playoffs and the BCS championship game), than Iowa. Iowa is 17-15-1 alltime in bowl games. The following are the records for Big Ten teams in bowl games since 2001:

Team	Record	Pct.	Team	Record	Pct.
Ohio State	11-9	.550	Nebraska	6-8	.429
IOWA	9-8	.529	Maryland	5-5	.500
Wisconsin	10-9	.526	Northwestern	5-7	.417
Penn State	8-8	.500	Purdue	4-6	.400
Michigan State	7-7	.500	Michigan	4-12	.250
Minnesota	7-7	.500	Illinois	2-4	.333
Rutgers	6-3	.667	Indiana	0-4	.000

CAMPBELL NAMED BUTKUS AWARD SEMIFINALIST

LB Jack Campbell was named one of 16 semifinalists for the Dick Butkus Award. The announcement was made Nov. 1 by the Butkus Foundation.

Campbell leads lowa with 76 tackles, including 33 solo tackles and 43 assists. He also has five pass break-ups, two recovered fumbles, one caused fumble and 1.5 tackles for loss. He ranks fifth in the Big Ten in tackles per game (9.5) and fourth in fumble recoveries (two).

Campbell was named a second-team midseason All-American by The Athletic. He was the Bronko Nagurski national and Big Ten Conference Defensive Player of the Week following Iowa's win over Colorado State. He recorded a career-high 18 tackles against Colorado State. He had seven solo tackles and 11 assists and added three pass break-ups to go with his second fumble recovery of the season (touchdown at Iowa State).

Former Iowa linebacker Josey Jewell was a finalist for the Butkus Award in 2016 and a semifinalist in 2017. Finalists for the 2021 Butkus Award will be announced Nov. 22, with the winner being announced on or before Dec. 7.

DATE	OPPONENT	ATT	YDS	TDs	LONG	
.1/29/19	at Nebraska	13	116	1	55	
1/7/20	Michigan State	14	113	2	71	
1/13/20	at Minnesota	20	142	2	45	
1/27/20	Nebraska	30	111	0	13	
2/12/20	Wisconsin	11	106	1	80	
9/18/21	Kent State	22	153	3	46	
WR TYRONE TRACY (1)						
DATE	OPPONENT	REC	YDS	TDs	LONG	
11/9/19	at Wisconsin	5	130	1	75	



2021 STATISTICAL COMPARISON

	IOWA	N'WESTERN
Scoring Average	25.4	27.1
Scoring Defense	16.1	18.4
Rushing Yards	105.0	158.9
Passing Yards	186.5	181.4
Total Offense	291.5	340.2
Rushing Defense	99.3	229.5
Passing Defense	198.4	191.0
Total Defense	301.1	420.5
Punt Return Average	10.9	15.3
KO Return Average	27.8	17.0
Turnover Margin	+9	0

PRONUNCIATION GUIDE

Head Coach Kirk Ferentz	FAIR-ints
Assistant Coach Brian Ferentz_	FAIR-ints
96 Lucas Amaya	Ah-MAY-ah
94 Yahya Black	WHY-yay
1 Aaron Blom	BLOMB
14 Brody Brecht	BRFCK-t
15 Dallas Craddieth 45 Deontae Craig	CRAD-ith
45 Deontae Craig	dee-AUHN-tae
74 David Davidkov	DAVID-cough
17 Brenden Deasfernandes	_dee-EZ-fur-nan-dez
3 Cooper DeJean	DEE-jean
3 Cooper DeJean 56 Nick DeJong	dee-YOUNG
67 Gennings Dunker	Jennings
44 Luke Elkin	L-kin
69 Tyler Endres	AUN-drez
52 Asher Fahey	FAY-hee
52 Asher Fahey 90 Ryan Gersonde	gir-SAUN-day
41 Jaden Harrell	HAIR-uhl
27 Jermari Harris	jir-MAR-ee
20 Deavin Hilson	DEV-in
48 Ethan Hurkett	
28 Jack Koerner	KERN-ir
86 Tommy Kujawa	KOO-yah-vuh
5 Joey Labas	LAY-bus
85 Luke Lachey	luh-SHAY
49 Andrew Lentsch	LENT-sch
59 Griffin Liddle	little
42 Denin Limouris	luh-MORE-us
48 Max Llewellyn	lou-WELL-un
13 Henry Marchese	mar-CASE
26 Kaevon Merriweather	KAY-vohn
80 Josiah Miamen	
53 Michael Myslinski	miss-LIN-ski
8 Alex Padilla	puh-DEE-ah
40 Turner Pallissard	PAL-is-ard
82 Johnny Pascuzzi	pa-SKEW-zee
7 Spencer Petras 38 Monte Pottebaum	POT-uh-bomb
89 Nico Ragaini	ruh-GAIN-ee
64 Kyler Schott	SHOT
48 Bryce Schulte	SHUL-tee
30 Quinn Schulte	SHUL-tee
43 Karson Sharar	SHIRE
40 Josef Smith	JOSEPH
84 Austin Spiewak	SPEE-wack
25 Kelby Telander	TEA-land-ir
42 Zach Twedt 0 Diante Vines	tweet
0 Diante Vines	dee-AUHN-tae
17 Wyatt Wegener	WEG-uh-nur
86 Jameson Witte	WHIT-ee
87 Elijah Yelverton	YELL-vir-ton

HANKINS, MOSS NAMED THORPE AWARD SEMIFINALISTS

DB Matt Hankins and DB Riley Moss were named semifinalists for the 2021 Paycom Jim Thorpe Award, awarded to the best defensive back in college football. The announcement was made Oc.t 25 by the Oklahoma Sports Hall of Fame.

Hankins has started 34 straight games in the Iowa secondary and has recorded three interceptions this season. He was named Big Ten Co-Defensive Player of the Week, the Rose Bowl Game Big Ten Conference Player of the Week, the Bronko Nagurski national Defensive Player of the Week, and the Thorpe Award Player of the Week following Iowa's 23-20 win over No. 4 Penn State. Hankins had five tackles and a fourth quarter interception in Iowa's win over Penn State. He had two interceptions in Iowa's 27-17 win at No. 9 Iowa State.

Hankins was named a midseason first-team All-American by the Associated Press and CBSSports.com, and a second team selection by The Athletic. He was also recognized by the Thorpe Award following his play in Iowa's win at Iowa State.

Moss is tied for second in the country and leads the Big Ten with four interceptions, despite missing Weeks 8-9 due to injury. Moss had two interceptions returns for touchdowns in Iowa's opening win over Indiana. He has 10 career interceptions, with three returned for touchdowns.

Moss collected his fourth interception of the season in Iowa's win over Penn State, before suffering a knee injury just before halftime of that contest. Moss was named a first-team midseason All-American by Sporting News.

Three finalists will be selected on Nov. 23, with the winner being announced Dec. 9 at The Home Depot College Football Awards Show. The official presentation of the Thorpe Award takes place in Oklahoma City on Feb. 8, 2022.

LINDERBAUM NAMED ROTARY LOMBARDI SEMIFINALIST

C Tyler Linderbaum was named one of 12 semifinalists for the 2021 Rotary Lombardi Award. The announcement was made Oct. 13 by the Rotary Lombardi Award in conjunction with the Rotary Club of Houston.

Linderbaum has started 29 consecutive games at center for the Hawkeyes after playing as a defensive lineman as a true freshman. Iowa has posted a 22-7 record during that span. Iowa's 6-0 record to start the 2021 season included wins over three ranked opponents. Linderbaum was tabbed preseason first-team All-Big Ten and was named a midseason first-team All-American by the Associated Press, Sporting News, CBS Sports, and The Athletic. Linderbaum was also named to the Big Ten Conference preseason honors list, as well as the Rimington Trophy and Outland Trophy watch lists.

Linderbaum was a finalist for the Rimington Trophy a year ago and earned first-team All-America honors from The Athletic and Pro Football Focus. He was a second-team All-America honoree by the Associated Press, FWAA, Phil Steele, and the Walter Camp Foundation. He was a first-team All-Big Ten selection by league media.

The Rotary Lombardi Award goes annually to the college football offensive or defensive lineman, who in addition to outstanding performance and ability, best exemplifies the character and discipline of NFL Hall of Fame Head Coach Vince Lombardi.

Four finalists for the 2021 Lombardi Award will be announced Nov. 9 in Houston, with the winner being announced Dec. 8, also in Houston. Five Hawkeyes have previously been named semifinalists for the Lombardi Award, while defensive end Adrian Clayborn was a finalist in 2010.



HAWKEYES IN THE NFL

lowa football players have a long tradition of being well prepared for professional football following their college playing careers. Since 2010, 46 Hawkeyes have been selected in the NFL Draft. Today, 43 Hawkeyes are on NFL rosters (as of Nov. 1).



Former Hawkeye, Current NFL Team C.J. Beathard, Jacksonville Jaguars Shaun Beyer, Denver Broncos

Austin Blythe, Kansas City Chiefs Ike Boettger, Buffalo Bills Bryan Bulaga, Los Angeles Chargers James Daniels, Chicago Bears Mike Daniels, Cincinnati Bengals Carl Davis, New Englad Patriots A.J. Epenesa, Buffalo Bills Noah Fant, Denver Broncos James Ferentz, New England Patriots Jake Gervase, Los Angeles Rams Chauncey Golston, Dallas Cowboys Jack Heflin, Green Bay Packers Parker Hesse, Atlanta Falcons Anthony Hitchens, Kansas City Chiefs T.J. Hockenson, Detroit Lions Amani Hooker, Tennessee Titans Micah Hyde, Buffalo Bills Alaric "AJ" Jackson, Los Angeles Rams Josh Jackson, New York Giants Josey Jewell, Denver Broncos Jaleel Johnson, Houston Texans Desmond King, Houston Texans Christian Kirksey, Houston Texans George Kittle, San Francisco 49ers Casey Kreiter, New York Giants

Greg Mabin, Tampa Bay Buccaneers Anthony Nelson, Tampa Bay Buccaneers Matt Nelson, Detroit Lions Ben Niemann, Kansas City Chiefs Nick Niemann, Los Angeles Chargers Daviyon Nixon, Carolina Panthers Michael Ojemudia, Denver Broncos Riley Reiff, Cinncinatti Bengals Mekhi Sargent, Tennessee Titans Brandon Scherff, Washington Football Team Brandon Smith, Dallas Cowboys Ihmir Smith-Marsette, Minnesota Vikings Geno Stone, Baltimore Ravens Barrington Wade, Denver Broncos Kristian Welch, Baltimore Ravens Tristan Wirfs, Tampa Bay Buccaneers

CAPTAINS BY WEEK

IND: Hankins, Koerner, Linderbaum, Petras
ISU: Hankins, Koerner, Linderbaum, Petras
KSU: Hankins, Kelly-Martin, Koerner, Linderbaum, Petras
UMD: Campbell, Hankins, Koerner, Linderbaum
PSU: Hankins, Koerner, Linderbaum, Petras
PUR: Hankins, Koerner, Linderbaum, Petras
WIS: Hankins, Kelly-Martin, Koerner, Linderbaum, Petras
NU:
MINN:

- ILL:
- NEB:

IOWA FOOTBALL AND THE NFL

- The Hawkeyes have had 199 former players in the NFL since 1999, Kirk Ferentz's first year as head coach (79 draft picks/120 free agents).
- Iowa football is tied for sixth in the nation with 34 active players on NFL rosters to start the 2021 season.
- Iowa and Florida lead all schools with five offensive tackles currently active in the NFL.
- Iowa is tied with Miami, Florida, Notre Dame, Penn State and Stanford with the most tight ends active in the NFL (4).
- At least one Iowa Hawkeye has been selected in every NFL Draft since 1978 (44 consecutive years).
- TE T.J. Hockenson (eighth overall, Detroit) and TE Noah Fant (20th overall, Denver) became the first tight ends from the same school to be drafted in the first round of a single NFL Draft (2019).
- OL Brandon Scherff (Washington) was named first-team All-Pro in 2020. TE T.J. Hockenson was named to the 2020 Pro Bowl.
- OL Brandon Scherff (Washington) and TE George Kittle (San Francisco) were named to the 2020 Pro Bowl.
- TE George Kittle (San Francisco) was a first-team All-Pro in 2019. OL Marshal Yanda (Baltimore) was named second-team All-Pro that same season.
- DB Desmond King (Los Angeles Chargers), LS Casey Kreiter (Denver), TE George Kittle (San Francisco), and OL Marshal Yanda (Baltimore) were named All-Pro in 2018.
- Over the past 20 years, 163-of-188 (87 percent) of Iowa's senior starters have been drafted in the NFL or signed NFL free agent contracts.
- Over the past 14 years, Iowa has had 53 NFL Draft picks, the third most in the Big Ten -- Ohio State (83), Michigan (63), Wisconsin (52).
- Iowa has had seven first round picks in the last 11 NFL drafts -- OL Bryan Bulaga, 2010; DE Adrian Clayborn, 2011; OL Riley Reiff, 2012; OL Brandon Scherff, 2015, TE T.J. Hockenson, TE Noah Fant, 2019; OL Tristan Wirfs, 2020.
- Iowa had six players drafted in the 2012 NFL Draft, which tied for the most in the Big Ten and tied for fourth in the country.
- Former Hawkeye Marshal Yanda (Baltimore OL) was an eight-time Pro-Bowler (2011-16, 2018, 2019) and was named NFL All-Pro in 2011, 2012, 2014, 2015, 2016, 2018, 2019. He retired following the 2019 season.
- In NFL 2011 regular season statistics, former Hawkeye linebackers Chad Greenway (Minnesota) and Pat Angerer (Indianapolis) finished third and fourth, respectively, in tackles. Greenway was named to the Pro Bowl in 2012 and 2013.
- Three former Hawkeyes were involved in the 2012 Super Bowl. DB Tyler Sash played for the Super Bowl champion New York Giants, while LB Jeff Tarpinian was on the injured reserve roster of the New England Patriots. Former Iowa center Brian Ferentz, now is his 10th year on staff and fifth as Iowa's offensive coordinator, was New England's tight ends coach.
- Former Iowa DB Sean Considine and OL Marshal Yanda won Super Bowl rings with the 2012 Baltimore Ravens in the 2013 Super Bowl.
- Former Iowa LB James Morris (injured reserve) earned a Super Bowl ring with the New England Patriots in 2015. Former TE Tony Moeaki played for the Seattle Seahawks in the same game.
- Former center James Ferentz was a member of the 2016 Super Bowl champion Denver Broncos.
- Former DT Jonathan Babineaux played for the Atlanta Falcons in Super Bowl LI. Former DE Adrian Clayborn and former DB Charles Godfrey were on the Atlanta injured reserve roster.
- Former OL Cole Croston was on the New England Patriots roster in Super Bowl LII. Former C James Ferentz and WR Riley McCarron were on the Patriots practice squad.
- Former DL Adrian Clayborn (active), OL James Ferentz, WR Riley McCarron (injured reserve), and OL Cole Croston (practice squad) earned Super Bowl rings as members of the New England Patriots in Super Bowl LIII.
- Former LB Anthony Hitchens and LB Ben Niemann played for the Super Bowl champion

2021 IOWA STATISTICS

CATEGORY		STAT DI	TEN NCAA
CATEGORY Combined Kick Ret Yds.	INDIVIDUAL Charlie Jones	<u>598</u>	<u>5 TEN NCAA</u> 1 2
Interceptions Per Game	Riley Moss	0.7 26.2	1 1 1 15
Kickoff Return Avg. Total Interceptions	Charlie Jones Riley Moss	4	1 2
Fumbles Recovered	Jack Campbell	2	2 7
Passes Defended Per Gm. Punt Return Avg.	Charlie Jones	1.2 11.2	2 15 3 11
Field Goal Percentage	Caleb Shudak	0.846 46.6	4 28 4 15
Punting Avg. Field Goals Per Game	Tory Taylor Caleb Shudak	1.38	5 31
Total Tackles	Jack Campbell	9.5	5 18 6 80
Passing TDs Completions Per Game	Spencer Petras Spencer Petras	9 16	8 73
Passing Yards	Spencer Petras Spencer Petras	1,426 178.2	8 78 8 88
Passing Yards Per Game Passing Yards per Comp.	· · ·	178.2	8 97
Rushing Yards Rushing Yards Per Game	Tyler Goodson	613 76.6	8 52 8 59
Rushing TDs	Tyler Goodson	5	9 89
Total Offense Avg. All Purpose	Spencer Petras Tyler Goodson	165.1 99.38	9 106 10 74
Points Responsible For	Spencer Petras	78	10 80
Points Resp. Per Game Scoring Avg.	Spencer Petras Caleb Shudak		10 88 10 84
Total Points Scored	Caleb Shudak	57	10 85
Yards per Pass Attempt Completion Percentage	Spencer Petras Spencer Petras		10 104 11 96
Passing Efficiency	Spencer Petras	121.2	11 105
Total Touchdowns Rush Yards Per Carry	Tyler Goodson Tyler Goodson	-	11 103 12 122
Receptions Per Game	Sam LaPorta	3.9	15 134
Sacks Yards per Reception	Lukas Van Ness Nico Ragaini		15 93 15 179
Receiving Yards	Sam LaPorta	376	17 180
Receiving Yards Per Gm.	Sam LaPorta	47	17 184
CATEGORY (TEAM) Passes Intercepted	5TAT 16	BIG TEN 1	<u>NCAA</u> 1
Scoring Defense Avg.	16.1	1	4
Team Passing Efficiency E Turnover Margin Avg.	Def. 101.97 1.12	1 1	3 5 2
Turnovers Gained	20	1	
4th Down Conversion Pct Defensive TDs	t Def. 0.308 3	2	13 6
Fewest Penalties	35	2	9
Fewest Penalty Yards Fewest Penalty Yards Per	308 Game 38.5	2 2	10 9
Kickoff Returns	27.81	2	13
Total Defense Fewest Penalties Per Gar	297.2 ne 4.38	2 3	9 10
Rushing Defense	99.2	3	12
Punt Return Defense Winning Percentage	3.15 0.75	4 4	19 22
Net Punting	42.54	5	17
First Downs Defense Passing Yards Allowed	133 198	6 6	19 30
Punt Returns	10.36	6 6	39
Time of Possession Passes Had Intercepted	31:07 6	7	30 53
Kickoff Return Defense	20	8 8	54
Scoring Offense Turnovers Lost	25.4 11	8	85 62
Fumbles Lost Fumbles Recovered	5 4	9 9	75 72
Team Sacks	4 1.88	9	83
3rd Down Conversion Pct		10	53
Passing Offense Passing Yards per Comple	186.5 etion 11.13	10 10	104 106
Team Passing Efficiency	117.88	10 10	109 84
Team Tackles for Loss 3rd Down Conversion Pct		11	84 96
Completion Percentage Red Zone Defense Avg.	0.57 0.84	11 11	101 73
Red Zone Offense Avg.	0.84	12	119
Rushing Offense. 4th Down Conversion Pct	105 t. 0.222	13 14	117 129
First Downs Offense	130	14	129
Sacks Allowed Tackles for Loss Allowed	3 Avg. 7.75	14 14	110 128

Kansas City Chiefs in 2020. Former QB C.J. Beathard, TE George Kittle, and OL Ross Reynolds were on the NFC Champion San Francisco 49ers.

- Former OL Tristan Wirfs was the starting right tackle as a rookie for the 2021 Super Bowl champion Tampa Bay Buccaneers. Former DL Anthony Nelson was a reserve defensive end for the Bucs. Former LB Ben Niemann and LB Anthony Hitchens were on the AFC Champion Kansas City Chiefs.
- Entering the 2021 season, every lowa senior starting tight end (16) under Kirk Ferentz has been drafted in the NFL or signed by an NFL team. The NFL has employed 18 lowa tight ends since 1999 (11 drafted/7 free agents).
- All 11 members of Iowa's starting defensive unit in 2008 were either drafted or signed to NFL free agent contracts following the draft.

IOWA PROGRAM NOTES

- The Hawkeyes earned bowl eligibility in 20 of the last 21 seasons. Iowa is 9-8 in bowl games since 2001. Only Ohio State (11) and Wisconsin (10) have more bowl wins among Big Ten teams since 2001. The Hawkeyes are 17-15-1 in 33 bowl games. Iowa has won five January bowl games under Ferentz.
- Iowa is the only school to have two head football coaches since 1979. Hayden Fry took over prior to the 1979 season and coached through the 1998 season, posting a record of 143-89-6. Current coach Kirk Ferentz (173-106) replaced Fry and is in his 23rd season in 2021. Ferentz also served as Iowa's offensive line coach from 1981-89 under Fry.
- Iowa played in the Big Ten title game for the first time in program history on Dec. 5, 2015. Iowa earned Big Ten Conference championships in 2002 and 2004 and placed second in 2009. Iowa (8-0, 2002; 8-0, 2015) is one of three Big Ten teams to post a perfect mark in conference play since 1998 (BCS era), joining Michigan State (1) and Ohio State (5).
- Iowa has ranked in the top 10 in the final Associated Press and CNN/USA Today coaches polls five times since 2002, including a ranking of seventh in both polls at the conclusion of the 2009 season. Iowa ranked eighth in 2002, 2003 and 2004. The Hawkeyes finished 2015 ranked ninth in the AP poll and 10th in the USA Today Coaches Poll. In the Big Ten, only Ohio State has more top 10 finishes since 2002.
- Since 1936 when the first AP poll was released, Iowa has appeared in the poll 349 times, the fifth highest total in the Big Ten (Ohio State, Michigan, Wisconsin, and MSU). Iowa has been the top-ranked team in the country 11 times.
- Iowa set a school record with 12 wins in 2015. The Hawkeyes won 11 games in 2002 (11-2), and 2009 (11-2). In 2009, Iowa started 9-0 and won 10 regular season games for just the fourth time in school history.
- Iowa won 10 or more games in three consecutive years (2002-04) for the first time in school history.
- Kirk Ferentz has been named Big Ten Coach of the Year four times (2002, 2004, 2009, 2015) and was named National Coach of the Year in 2002 and 2015. Only Michigan's Bo Schembechler (6) has more conference coach of the year honors. Iowa's Hayden Fry and Penn State's Joe Paterno both won the award three times.



Tackles for Loss Allowed Avg.

2021 HONORS

Kirk Ferentz

Dodd Trophy Midseason Watch List Dodd Trophy Preseason Watch List

Seth Benson

Preseason third-team All-Big Ten by Phil Steele

Jack Campbell

Named second-team midseason All-America by The Athletic Bronko Nagurski national Defensive POW vs. Colorado State Big Ten Conference Defensive Player of the Week vs. Colorado State Preseason third-team All-Big Ten by Athlon Sports

Tyler Goodson

Named to CFPA National Performer of the Year Preseason Watch List Named to Doak Walker Award Preseason Watch List Named to Maxwell Award Preseason Watch List Preseason fourth-team All-America by Phil Steele Preseason fourth-team All-America by Athlon Sports Preseason first-team All-Big Ten by Athlon Sports Preseason first-team All-Big Ten by Phil Steele

Matt Hankins

Semifinalist for Jim Thorpe Award

Named first-team midseason All-America by CBSSports.com Named first-team midseason All-America by Associated Press Named second-team midseason All-America by The Athletic Bronko Nagurski national Defensive Player of the Week vs. Penn State Jim Thorpe Award national Player of the Week vs. Penn State Rose Bowl Game Big Ten Defensive Player of the Week vs. Penn State Big Ten Conference Co-Defensive Player of the Week vs. Penn State Jim Thorpe Award national Player of the Week vs. Penn State Preseason second-team All-Big Ten by Athlon Sports

Cody Ince

Preseason second-team All-Big Ten by Athlon Sports Preseason second-team All-Big Ten by Phil Steele

Charlie Jones

Preseason first-team All-Big Ten by Athlon Sports Preseason first-team All-Big Ten by Phil Steele

Jack Koerner

Preseason second-team All-Big Ten by Athlon Sports Preseason second-team All-Big Ten by Phil Steele

Sam LaPorta

Named to Mackey Award Preseason Watch List Preseason third-team All-Big Ten by Athlon Sports Preseason third-team All-Big Ten by Phil Steele

Tyler Linderbaum

Named first-team midseason All-America by Sporting News Named first-team midseason All-America by CBSSports.com Named first-team midseason All-America by Associated Press Named first-team midseason All-America by The Athletic Semifinalist for Lombardi Award Named to Lombardi Award Preseason Watch List Named to Rimington Trophy Preseason Watch List Named to Outland Trophy Preseason Watch List Big Ten Conference Preseason Honor List Preseason first-team All-America by Associated Press Preseason first-team All-America by the Athletic Preseason first-team All-America by Sporting News Preseason first-team All-America by Phil Steele

- Iowa has had 10 individual national award winners under head coach Kirk Ferentz. They include Brad Banks (2002 Davey O'Brien, Top Quarterback; 2002 Associated Press National Player of the Year); Dallas Clark (2002 Mackey, Top Tight End); Nate Kaeding (2002 Groza, Top Kicker); Robert Gallery (2003 Outland, Top Lineman); Shonn Greene (2008 Doak Walker, Top Running Back); Brandon Scherff (2014 Outland, Top Lineman), Desmond King (2015 Jim Thorpe), Josey Jewell (2017 Lott IMPACT), T.J. Hockenson (2018, Mackey, Top Tight End).
- Iowa's offensive line earned the Joe Moore Award in 2016, an honor bestowed upon the top offensive line unit in the country.
- Iowa's football record in the 2000 decade was 80-45 (.640), a record that ranks as the best decade in Iowa football history, based on total wins. Iowa posted a record of 77-40-4 (.652) during the 1980's and the Hawkeyes were 62-53-2 (.538) in the 1990's. Iowa was 81-49 (.623) from 2010-19.
- Iowa had 47 wins from 2015-19, the most of any five-year period in school history.

MOSS EARNS WEEKLY CONFERENCE AND NATIONAL HONORS

DB Riley Moss was named Walter Camp FBS National Defensive Player of the Week and Big Ten Conference Defensive Player of the Week following No. 18 Iowa's 34-6 win over No. 17 Indiana on Sept. 4.

Moss became just the third player in school history to return two interceptions for touchdowns in a single game. He had a 30-yard interception return to give Iowa a 14-0 advantage in the opening minutes of the game. Moss collected his second touchdown in the final minutes of the second quarter, returning the theft 55 yards for the score. Moss added one solo tackle and two pass break-ups against the Hoosiers as the Hawkeye defense allowed just 233 yards total offense.

Moss has 10 career interceptions for 239 yards, including three touchdown returns. The 10 thefts tie for 11th in program history, while his 239 return yards rank second among lowa's career leaders (Tyler Sash, 392 yards). The three touchdowns tie Desmond King and Tom Knight for the most in school history.

Moss is the sixth Hawkeye to earn the Walter Camp national award, which is in its 18th year of being presented on a weekly basis to one offensive and one defensive player. Previous Hawkeye honorees include linebacker Chad Greenway (2004), linebacker Mike Klinkenborg (2006), linebacker Josey Jewell (2017), defensive back Josh Jackson (2017) and quarterback Nate Stanley (2018).

The weekly conference honor is the second of his career. He was named Big Ten Freshman of the Week in 2018 following a pair of interceptions at Minnesota.

TAYLOR NAMED B1G CO-SPECIAL TEAMS PLAYER OF THE WEEK

P Tory Taylor was named Big Ten Co-Special Teams Player of the Week following No. 10 Iowa's 27-17 win at No. 9 Iowa State on Sept. 11 in the Iowa Corn Cy-Hawk Series. He was also named to the Ray Guy Award's Ray's 8 list following Iowa's Week 2 win and following Iowa's win over Penn State.

Taylor earned the Big Ten honors after playing a key role in lowa's 27-17 win at lowa State. He averaged 51.1 yards on eight punts, with a long of 69 yards. Five of his punts were downing



2021 HONORS

Preseason first-team All-America by Athlon Sports Preseason first-team All-Big Ten by Athlon Sports Preseason first-team All-Big Ten by Phil Steele

Kaevon Merriweather

Named to Wuerffel Trophy Preseason Watch List

Riley Moss

Semifinalist for Jim Thorpe Award Named first-team midseason All-America by Sporting News Walter Camp National Defensive Player of the Week vs. Indiana Big Ten Conference Defensive Player of the Week vs. Indiana Preseason second-team All-Big Ten by Phil Steele Preseason third-team All-Big Ten by Athlon Sports

Spencer Petras

College Sports Madness B1G Offensive Player of the Week vs. Maryland Named to Johnny Unitas Golden Arm Award Watch List

Kyler Schott

Named to Lombardi Award Preseason Watch List

Tory Taylor

Named first-team midseason All-America by The Athletic Named to Ray Guy Award Ray's 8 list vs. Penn State Named to Ray Guy Award Ray's 8 list vs. Iowa State Big Ten Conference Co-Special Teams Player of the Week vs. Iowa State Named to Ray Guy Award Preseason Watch List Preseason first-team All-America by the Athletic Preseason first-team All-Big Ten by Athlon Sports Preseason first-team All-Big Ten by Phil Steele

Zach Van Valkenburg

Lott IMPACT Trophy Quarterfinalist Named to Ted Hendricks Award Watch List Named to Lombardi Award Preseason Watch List Lott IMPACT Trophy preseason Watch List Preseason first-team All-Big Ten by Phil Steele Preseason second-team All-Big Ten by Athlon Sports inside the 20, while Iowa State had just one punt return.

The Big Ten Player of the Week honor is a career first for Taylor. He was named to the Ray Guy Award preseason Watch List in July after being named a semifinalist for the award in 2020. Taylor was the Eddleman-Fields Big Ten Conference Punter of the Year in 2020 while earning first-team All-Big Ten honors. He was named first-team Freshman All-America by the FWAA and second-team All-America by The Athletic.

CAMPBELL NAMED B1G DEFENSIVE PLAYER OF THE WEEK

LB Jack Campbell was named Big Ten Defensive Player of the Week following No. 5 Iowa's 24-14 win over Colorado State on Sept. 25. He was also named the Bronko Nagurski national Defensive Player of the Week.

Campbell led Iowa's defensive effort in the 24-14 win over Colorado State as the Hawkeyes rallied from a 14-7 halftime deficit. Campbell recovered a Colorado State fumble at the six-yard line in the third quarter, which led to Iowa scoring on the next play to tie the contest, 14-14.

Campbell recorded a career-high 18 tackles against Colorado State. He had seven solo tackles and 11 assists and added three pass break-ups to go with his second fumble recovery of the season (touchdown at Iowa State).

HANKINS NAMED B1G DEFENSIVE PLAYER OF THE WEEK

DB Matt Hankins was named Big Ten Co-Defensive Player of the Week following No. 3 Iowa's 23-20 win over No. 4 Penn State on Oct. 9. He was also named Nagurski, Thorpe and Rose Bowl Game National Player of the Week following his Week 6 performance.

Hankins was credited with five tackles in Iowa's win over Penn State, including three solo stops and two assists, along with Iowa's fourth and final interception of the day. Hankins was credited with a solo tackle on a Penn State fourth-and-three attempt with 3:39 remaining, stopping a PSU drive that reached the Iowa 45-yardline.

Hankins then stopped Penn State's next possession with an interception on fourth down, his third of the season. Hankins had two interceptions earlier this season in Iowa's 27-17 win at No. 9 Iowa State.

IOWA STREAK HITS, ENDS AT 12

Iowa finished the 2020 season with six straight wins and opened the 2021 season with six consecutive wins. The Hawkeyes outscored those 12 opponents, 403-161, averaging 33.6 points per game offensively and allowing 13.4 ppg during the winning streak.

The 12-game win streak was Iowa's longest since opening the 2015 season with 12 straight wins. Iowa reached the Big Ten Championship game that season and accepted an invitation to the 2016 Rose Bowl game. The 12-game winning streak ranks fourth all-time in school history (20, 1920-23; 14, 1899-00; 13, 2008-09).

Iowa's 12-game streak including nine straight wins against Big Ten opponents (2020-21). It marked the second longest streak of consecutive Big Ten wins. Iowa won 10 straight from 2001-02.

NONCONFERENCE, NO PROBLEM

lowa has won 15 straight non-conference games, including 12 regular season non-conference victories and three bowl wins. The nonconference win streak is the longest in the country. Iowa's last nonconference loss was at the 2017 Outback Bowl (Florida, 30-3).

IOWA PLAYER COUNCIL GROUP

The University of Iowa football program's 2021 Player Council includes 16 student-athlete -- six seniors and 10 juniors.

The purpose of the group is to assist in formulating policies and being involved in team decision-making throughout the year. Players were selected following coaching staff and player input.

The 2021 group consists of seniors Matt Hankins, Ivory Kelly-Martin, Jack Koerner, Kyler Schott, Caleb Shudak and Zach VanValkenburg, and juniors Dane Belton, Seth Benson, Jack Campbell, Joe Evans, Tyler Goodson, Sam LaPorta, Tyler Linderbaum, Kaevon Merriweather, Spencer Petras, and Tyrone Tracy, Jr.

BACK ON CAMPUS

Four former players are on the University of Iowa football staff in 2021. Brian Ferentz, a three-year letterman from 2003-05, is in his 10th year on staff, his fifth as offensive coordinator.

LeVar Woods, a three-year letterman from 1998-2000, is in his 14th year on the Iowa staff. Woods was named special teams coordinator in 2017. He coached tight ends from 2015-17 and linebackers from 2012-14. He rejoined the program as an administrative assistant in 2008.

Kelvin Bell joined the lowa program as a defensive lineman in 2000, but had his career cut short due to injury. He returned to the program as a graduate assistant and served as director of on-campus recruiting from 2012-13. He was named recruiting coordinator and defensive assistant coach in February, 2016, and was named defensive line coach in 2019.

Ladell Betts joined the Iowa coaching staff as running backs coach in 2021. Betts is the second leading rushing in Iowa football history, rushing for 3,686 yards from 1998-2001. He is the only running back in school history to lead the team in rushing four straight years.

Former Hawkeyes Jason Manson and Sam Brincks lead Iowa's player development unit. Manson, the Hawkeyes' director of player development, was a two-year letterman as a quarterback and wide receiver in 2005 and 2006. Brincks is the assistant director of player development and a 2018 Iowa graduate. He played defensive tackle for the Hawkeyes from 2015-2018.

FIND THE NFL-ER

The Hawkeyes have had NFL talent on their offensive line in each of Kirk Ferentz's 22 seasons. Eighteen Iowa offensive linemen have been selected in the NFL Draft, including five in the first round. Former Hawkeye linemen under Ferentz have combined for 13 Pro Bowl appearances. Below is a list of players, by year, that played on the Hawkeyes' offensive line prior to joining the NFL.

Year	Player	NFL Service	2009	Bryan Bulaga	2010-pr.
1999	Bruce Nelson	2003-05	2009	Kyle Calloway	2010
1999	Eric Steinbach	2003-11	2009	Adam Gettis	2012-19
2000	Sam Aiello	2004	2009	Riley Reiff	2012-pr.
2000	Robert Gallery	2004-11	2009	J. Vandervelde	2011-16
2000	Bruce Nelson	2003-05	2010	James Ferentz	2014-pr.
2000	David Porter	2003-04	2010	Adam Gettis	2012-19
2000	Eric Steinbach	2003-11	2010	Riley Reiff	2012-pr.
2001	Robert Gallery	2004-11	2010	J. Vandervelde	2011-16
2001	Bruce Nelson	2003-05	2010	Markus Zusevics	2012-13
2001	David Porter	2003-04	2011	James Ferentz	2014-pr.
2001	Eric Steinbach	2003-11	2011	Adam Gettis	2012-19
2002	Robert Gallery	2004-11	2011	Riley Reiff	2012-pr.
2002	Bruce Nelson	2003-05	2011	Brandon Scherff	2015-pr.
2002	David Porter	2003-04	2011	Matt Tobin	2013-18
2002	Eric Steinbach	2003-11	2011	Markus Zusevics	2012-13
2003	Sam Aiello	2004	2012	Connor Boffeli	2014-15
2003	Brian Ferentz	2007	-	James Ferentz	2014-pr.
2003	Robert Gallery	2004-11	2012	Austin Blythe	2016-pr.
2003	Mike Jones	2007-08	2012	Andrew Donnal	2015-20
2003	Pete McMahor	า 2005-06	2012	Brandon Scherff	2015-pr.
	Eric Rothwell	2004	-	Matt Tobin	2013-18
2004	Mike Elgin	2007-08	2013	Austin Blythe	2016-pr.
2004	Brian Ferentz	2007	2013	Connor Boffeli	2014-15
2004	Mike Jones	2007-08		Brandon Scherff	2015-pr.
	Pete McMahor	า 2005-06	2014	Austin Blythe	2016-pr.
2005	Mike Elgin	2007-08	2014	Andrew Donnal	2015-20
2005	Brian Ferentz	2007	-	Brandon Scherff	2015-pr.
2005	Mike Jones	2007-08	2015	Austin Blythe	2016-pr.
	Seth Olsen	2009-12	2015	Cole Croston	2017-19
	Marshal Yanda	2007-19		James Daniels	2018-pr.
	Mike Elgin	2007-08	2016	Cole Croston	2017-19
2006	Mike Jones	2007-08	2016	James Daniels	2018-pr.
2006	Seth Olsen	2009-12	2017	James Daniels	2018-pr.
	Marshal Yanda	2007-19	2017	Ike Boettger	2018-pr.
	Bryan Bulaga	2010-pr.	2017	Tristan Wirfs	2020-pr.
	Kyle Calloway	2010		Keegan Render	2019-20
	Seth Olsen	2009-12		Ross Reynolds	2019-pr.
	J. Vandervelde	2011-16		Tristan Wirfs	2020-pr.
	Rob Bruggema			Alaric Jackson	2021-pr.
	Bryan Bulaga	2010-pr.		Tristan Wirfs	2020-pr.
	Kyle Calloway	2010		Cole Banwart	2021-pr.
	Seth Olsen	2009-12	2020	Alaric Jackson	2021-pr.
2008	J. Vandervelde	2011-16			



33 Bowl Games 11 Big Ten Championships 29 Consensus All-America Honors 17 CFB Hall of Fame Inductees

			Overall	Conference		
Date	Opponent	Score	Record	Record	Time	Attend
Sept. 4	* #18 Indiana	W, 34-6	1-0	1-0	3:14	68,166
Sept. 11	% at #9/10 Iowa State	W, 27-17	2-0	1-0	3:25	61,500
Sept. 18	Kent State	W, 30-7	3-0	1-0	3:04	61,932
Sept. 25	Colorado State	W, 24-14	4-0	1-0	3:13	65,456
Oct. 1	* at Maryland	W, 51-14	5-0	2-0	3:37	45,527
Oct. 9	* #4 Penn State	W, 23-20	6-0	3-0	3:39	69,250
Oct. 16	* Purdue	L, 7-24	6-1	3-1	3:40	69,250
Oct. 30	* at Wisconsin	L, 7-27	6-2	3-2	3:24	74,209
Nov. 6	* at Northwestern					
Nov. 13	* Minnesota					
Nov. 20	* Illinois					
Nov. 26	* at Nebraska					

& Iowa Corn Cy-Hawk Series contest | * Big Ten Conference game

ALL PURPOSE YARDS

All Purpose

Player	g	rush	rcv	pr	kr	ir	total	avg/g
Tyler Goodson	8	613	182	0	0	0	795	99.4
Charlie Jones	8	0	133	258	340	0	731	91.4
Sam LaPorta	8	0	376	0	0	0	376	47.0
Ivory Kelly-Martin	8	190	32	0	67	0	289	36.1
Nico Ragaini	8	0	269	0	0	0	269	33.6
Keagan Johnson	8	12	214	0	0	0	226	28.3
Tyrone Tracy Jr.	8	28	89	0	0	0	117	14.6
Arland Bruce IV	8	13	79	0	0	0	92	11.5
Riley Moss	6	0	0	0	0	85	85	14.2
Gavin Williams	8	40	14	0	18	0	72	9.0
Luke Lachey	7	0	57	0	0	0	57	8.1
Monte Pottebaum	8	47	6	0	0	0	53	6.6
Quinn Schulte	5	0	0	0	0	42	42	8.4
Matt Hankins	8	0	0	0	0	41	41	5.1
Leshon Williams	2	27	0	0	0	0	27	13.5
Josiah Miamen	3	0	22	0	0	0	22	7.3
Cooper DeJean	1	0	0	0	20	0	20	20.0
Jack Koerner	8	0	0	0	0	18	18	2.3
Jackson Ritter	4	0	17	0	0	0	17	4.3
Seth Benson	8	0	0	0	0	6	6	0.8
Max Cooper	3	0	2	3	0	0	5	1.7
Alex Padilla	4	-12	0	0	0	0	-12	-3.0
Spencer Petras	8	-105	0	0	0	0	-105	-13.1
Team	8	-13	0	-2	0	0	-15	-1.9
Total	8	840	1492	259	445	192	3228	403.5
Onnonents	8	794	1578	41	200	69	2682	335.3





Team Statistics

	IOWA	OPP
Scoring	203	129
Points per game	25.4	16.1
Points Off Turnovers	68	21
First Downs	130	133
Rushing	49	46
Passing	69	76
Penalty	12	11
Rushing Yardage	840	794
Yards gained rushing	1121	949
Yards lost rushing	281	155
Rushing attempts	292	278
Average per rush	2.9	2.9
Average per game	105.0	99.3
TDs Rushing	12	7
Passing Yardage	1492	1584
Comp-Att-Int	134-235-6	155-277-16
Average per pass	6.3	5.7
Average per catch	11.1	10.2
Average per game	186.5	198.0
TDs Passing	9	8
Total offense	2332	2378
Total plays	527	555
Average per play	4.4	4.3
Average per game	291.5	297.3
Kick returns: #-Yards	16-445	10-200
Punt returns: #-Yards	25-259	13-41
Int returns: #-Yards	16-192	6-69
Kick return average	27.8	20.0
Punt return average	10.4	3.2
Int return average	12.0	11.5
Fumbles-Lost	8-5	8-5
Penalties-Yards	35-308	51-387
Average per game	38.5	48.4
Punts-Yards	50-2328	50-2100
Average per punt	46.6	42.0
Net punt average	42.5	36.5
Kickoffs-Yards	43-2679	32-1903
Average per kick	62.3	59.5
Net kick average	39.5	34.9
Time of possession / game	31:07	28:41
3rd-down conversion	41/114	46/123
3rd-down pct	36%	37%
4rd-down conversion	2/9	4/13





2021-22 Iowa Football Overall Team Statistics All games

	IOWA	ОРР
4rd-down pct	22%	31%
Sacks by-Yards	15-89	25-168
Misc Yards	0	0
Touchdowns scored	24	15
Field goals - attempts	11-13	8-10
On-Side kicks	0-0	0-0
Red-zone scores	(21-29) 72%	(21-25) 84%
Red-zone touchdowns	(13-29) 45%	(13-25) 52%
PAT-attempts	(24-24) 100%	(15-15) 100%
Attendance	334054	181236
Games / Avg per game	5/66811	3/60412
Neutral site games	-	0/0

Score by Periods

Team	1st	2nd	3rd	4th	ОТ	тот
Iowa	29	90	51	33	0	203
Opponents	48	44	16	21	0	129





2021-22 Iowa Football Individual Statistics All games

Rushing

Player	gp	att	gain	loss	net	avg	td	lg	avg/g
Tyler Goodson	8	149	684	71	613	4.1	5	56	76.6
Ivory Kelly-Martin	8	44	196	6	190	4.3	1	27	23.8
Spencer Petras	8	44	57	162	-105	-2.4	4	9	-13.1
Monte Pottebaum	8	13	47	0	47	3.6	1	10	5.9
Leshon Williams	2	11	28	1	27	2.5	0	8	13.5
Gavin Williams	8	10	42	2	40	4.0	0	8	5.0
Tyrone Tracy Jr.	8	6	28	0	28	4.7	1	7	3.5
Charlie Jones	8	4	14	14	0	0.0	0	7	0.0
Alex Padilla	4	3	0	12	-12	-4.0	0	0	-3.0
Keagan Johnson	8	1	12	0	12	12.0	0	12	1.5
Arland Bruce IV	8	1	13	0	13	13.0	0	13	1.6
Team	8	6	0	13	-13	-2.2	0	0	-1.6
Total	8	292	1121	281	840	2.9	12	56	105.0
Opponents	8	278	949	155	794	2.9	7	28	99.3

Passing

Player	gp	effic	comp-att-int	pct	yds	td	lg	avg/g		
Spencer Petras	8	121.2	128-219-6	58.4	1426	9	67	178.3		
Alex Padilla	4	65.2	4-14-0	28.6	61	0	27	15.3		
Deuce Hogan	1	116.8	1-1-0	100.0	2	0	2	2.0		
Tory Taylor	8	125.2	1-1-0	100.0	3	0	3	0.4		
Total	8	117.9	134-235-6	57.0	1492	9	67	186.5		
Opponents	8	102.0	155-277-16	56.0	1584	8	60	198.0		

Receiving

Player	gp	no.	yds	avg	td	lg	avg/g
Sam LaPorta	8	31	376	12.1	2	27	47.0
Nico Ragaini	8	20	269	13.5	1	48	33.6
Tyler Goodson	8	19	182	9.6	1	67	22.8
Charlie Jones	8	13	133	10.2	2	31	16.6
Tyrone Tracy Jr.	8	13	89	6.8	1	14	11.1
Arland Bruce IV	8	11	79	7.2	1	12	9.9
Keagan Johnson	8	8	214	26.8	1	49	26.8
Ivory Kelly-Martin	8	5	32	6.4	0	11	4.0
Luke Lachey	7	4	57	14.3	0	17	8.1
Monte Pottebaum	8	3	6	2.0	0	4	0.8
Gavin Williams	8	3	14	4.7	0	11	1.8
Jackson Ritter	4	2	17	8.5	0	9	4.3
Josiah Miamen	3	1	22	22.0	0	22	7.3
Max Cooper	3	1	2	2.0	0	2	0.7
Total	8	134	1492	11.1	9	67	186.5
Opponents	8	154	1578	10.2	8	60	197.3

Punt Returns

Player	no.	yds	avg	td	lg
Charlie Jones	23	258	11.2	0	41
Max Cooper	1	3	3.0	0	3
Total	25	259	10.4	0	41
Opponents	13	41	3.2	0	11

Interceptions

Player	no.	yds	avg	td	lg
Riley Moss	4	85	21.3	2	55
Matt Hankins	3	41	13.7	0	41
Jack Koerner	2	18	9.0	0	18
Dane Belton	2	0	0.0	0	0
Jestin Jacobs	1	0	0.0	0	0
Seth Benson	1	6	6.0	0	6
Kaevon Merriweather	1	0	0.0	0	0
Terry Roberts	1	0	0.0	0	0
Quinn Schulte	1	42	42.0	0	42
Total	16	192	12.0	2	55
Opponents	6	69	11.5	0	62

Kick Returns

Player	no.	yds	avg	td	lg
Charlie Jones	13	340	26.2	0	44
Ivory Kelly-Martin	1	67	67.0	0	67
Gavin Williams	1	18	18.0	0	18
Cooper DeJean	1	20	20.0	0	20
Total	16	445	27.8	0	67
Opponents	10	200	20.0	0	32

Fumble Returns

Player	no.	yds	avg	td	lg
Total	0	0	0.0	1	0
Opponents	0	0	0.0	0	0





2021-22 Iowa Football **Individual Statistics** All games

613

190

165.1

76.6

23.8

-105 1426 1321

613 0

190 0

Total Offense Scoring PAT Player g plays rush pass total avg/g Player td fg kick rush rcv pass dxp saf pts **Spencer Petras** 8 263 8 149 24-24 Tyler Goodson Caleb Shudak 11-13 57 ----_ -6 Ivory Kelly-Martin 8 44 Tyler Goodson -36 _ -_ --Alex Padilla 1 17 **Spencer Petras** 4 --24 ----. 2 Charlie Jones ----12 --**Riley Moss** 2 12 . ------2 Tyrone Tracy Jr. ------12 -Sam LaPorta 2 12 _ -_ -_ --Ivory Kelly-Martin 1 --6 -----Monte Pottebaum 1 6 -------Nico Ragaini 1 --6 -----Jack Campbell 1 6 _ _ _ . --_ ----Keagan Johnson 1 6 ---6 Arland Bruce IV 1 --_ --. -Total 24 11-13 24-24 0 0 0 0 1 203 Opponents 15 8-10 15-15 0 0 0 0 0 129

Punting								
Opponents	8	555	794	1584	2378	297.3		
Total	8	527	840	1492	2332	291.5		
Team	8	0	-13	0	-13	-1.6		
Deuce Hogan	1	1	0	2	2	2.0		
Tory Taylor	8	1	0	3	3	0.4		
Keagan Johnson	8	1	12	0	12	1.5		
Arland Bruce IV	8	1	13	0	13	1.6		
Leshon Williams	2	11	27	0	27	13.5		
Tyrone Tracy Jr.	8	6	28	0	28	3.5		
Gavin Williams	8	10	40	0	40	5.0		
Monte Pottebaum	8	13	47	0	47	5.9		
Alex Padilla	4	17	-12	61	49	12.3		
	-							

Field Goals

Player	fg	pct.	01-19	20-29	30-39	40-49	50-99	lg	blk
Caleb Shudak	11-13	84.6	0-0	1-2	5-5	4-4	1-2	51	0
Opponents	8-10	80.0	0-0	2-2	4-5	2-3	0-0	44	0

anang									
Player	no.	yds	avg	lg	tb	fc	i20	50+	blk
Tory Taylor	50	2328	46.6	69	8	12	24	16	0
Total	50	2328	46.6	69	8	12	24	16	0
Opponents	50	2100	42.0	59	2	8	13	12	0

FG Sequence

Team Name	lowa	Opponents
Indiana	(41),(35)	(36),(41)
Iowa St.	50,(51),(22)	(23),45
Maryland	(41)	
Penn St.	(34)	
Colorado St.	(45)	

Kickoffs

Player	no.	yds	avg	tb	ob	retn	net	ydln
Caleb Shudak	42	2614	62.2	25	1			
Total	43	2679	62.3	26	1	10	39.5	25
Opponents	32	1903	59.5	11	3	16	34.9	30

Numbers in (parentheses) indicate field goal was made





2021-22 Iowa Football Overall Defense Statistics All games

Team Defense

			Tackles				Sacks	Pass defense			Fumbles		blkd	
##	Player	gp	ua	a	tot	tfl/yds	no-yds	int-yds	brup	qbh	fr-yds	ff	kick s	af
31	Jack Campbell	8	33	43	76	1.5-8	1-6		5	3	2-0	1	•	
44	Seth Benson	8	33	24	57	2.5-11	1-8	1-6		5				
28	Jack Koerner	8	39	14	53	1-1		2-18	2					
5	Jestin Jacobs	8	22	15	37	0.5-1		1-0	2	1		1		
4	Dane Belton	8	20	10	30	3-5		2-0	3	2			•	
8	Matt Hankins	7	20	9	29	1-1		3-41	2					
85	Logan Lee	8	10	18	28	2.5-10	1-7			1				
97	Zach VanValkenburg	8	12	14	26	5.5-26	1.5-13			5				
99	Noah Shannon	7	12	13	25					2				
33	Riley Moss	6	21	2	23	2-3		4-85	3		1-0			
26	Kaevon Merriweather	7	14	5	19			1-0	3					
13	Joe Evans	8	10	9	19	3-9	3-9		1	4				
92	John Waggoner	7	9	8	17	3.5-7	2-4		3	1				
91	Lukas Van Ness	7	5	10	15	4.5-29	4-27		1	2				
22	Terry Roberts	7	12	1	13			1-0	3					
94	Yahya Black	5	5	7	12				2			1		
27	Jermari Harris	4	9	3	12	0.5-1			1					
45	Deontae Craig	4	3	4	7	1.5-15	1.5-15							
34	Jay Higgins	4	3	2	5						1-0			
49	Ethan Hurkett	2	2	2	4	0.5-1				1				
37	Kyler Fisher	4	3	1	4									
29	Sebastian Castro	2	3	1	4									
23	Xavior Williams	2	2	1	3									
50	Louie Stec	3	2	1	3	1-3								
7	Reggie Bracy	1		2	2									
13	Henry Marchese	2	1	1	2									
21	Ivory Kelly-Martin	1	1		1									
15	Dallas Craddieth	1		1	1									
88	Isaiah Bruce	1	1		1									
10	Arland Bruce IV	1		1	1									
30	Quinn Schulte	1	1		1			1-42						
15	Tyler Goodson	1	1		1									
84	Sam LaPorta	1	1		1									
25	Gavin Williams	1	1		1									
6	Keagan Johnson	1	1		1									
16	Charlie Jones	1	1		1									
39	Luke Elkin	1	1		1									
98	Chris Reames	1								1				
	Totals	8	314	222	536	34-131	15-89	16-192	31	28	4-0	3	0	1
	Opponents	8	333				25-168	6-69			5-0	6	0	0





Iowa Inside Opponent Red-Zone

				Times	Times	Total		Rush	Pass	FGs	F	ailed t	o se	core in	side	RZ
Date	Opponent		Score	In RZ	Scored	Pts	TDs	TDs	TDs	Made	FGA	Down	Int	Fumb	Half	Game
09/04/2021	Indiana	W	34-6	3	3	13	1	1	0	2	2	0	0	0	0	0
09/11/2021	at Iowa St.	W	27-17	2	2	10	1	1	0	1	1	0	0	0	0	0
09/18/2021	Kent St.	W	30-7	2	2	14	2	1	1	0	0	0	0	0	0	0
09/25/2021	Colorado St.	W	24-14	4	2	10	1	1	0	1	1	0	1	0	0	0
10/01/2021	at Maryland	W	51-14	8	7	41	5	3	2	2	2	1	0	0	0	0
10/09/2021	Penn St.	W	23-20	4	3	13	1	0	1	2	2	0	0	0	0	1
10/16/2021	Purdue	L	7-24	5	1	7	1	1	0	0	1	1	2	0	0	0
10/30/2021	at Wisconsin	L	7-27	1	1	7	1	1	0	0	0	0	0	0	0	0
	Totals 21 of 2	29 (7	/2.4%)	29	21	115	13	9	4	8	9	2	3	0	0	1

Opponents Inside Iowa Red-Zone

						Total		Rush	Pass	FGs	F	ailed t	0 SC	core in	side	RZ
Date	Opponent		Score	In RZ	Scored	Pts	TDs	TDs	TDs	Made	FGA	Down	Int	Fumb	Half	Game
09/04/2021	Indiana	W	34-6	2	2	6	0	0	0	2	2	0	0	0	0	0
09/11/2021	lowa St.	W	27-17	3	3	17	2	1	1	1	1	0	0	0	0	0
09/18/2021	Kent St.	W	30-7	1	0	0	0	0	0	0	0	0	0	1	0	0
09/25/2021	Colorado St.	W	24-14	2	2	14	2	1	1	0	0	0	0	0	0	0
10/01/2021	Maryland	W	51-14	2	2	14	2	0	2	0	0	0	0	0	0	0
10/09/2021	Penn St.	W	23-20	4	4	20	2	2	0	2	2	0	0	0	0	0
10/16/2021	Purdue	L	7-24	5	3	17	2	1	1	1	2	0	0	1	0	0
10/30/2021	Wisconsin	L	7-27	6	5	27	3	2	1	2	2	1	0	0	0	0
	Totals 21 of 2	25 (8	34.0%)	25	21	115	13	7	6	8	9	1	0	2	0	0





Team Defense

			Tackles				Sacks	Pass (se	Fumbles		blkd		
##	Player	gp	ua	а	tot	tfl/yds	no-yds	int-yds brup qbh		fr-yds	ff	kick	saf	
31	Jack Campbell	5	17	22	39				2	3				
44	Seth Benson	5	22	14	36	1-8	1-8			3				
28	Jack Koerner	5	23	12	35			2-18	2	•				
4	Dane Belton	5	11	8	19	2-4		2-0	2	2				
85	Logan Lee	5	6	13	19	0.5-1				1				
99	Noah Shannon	4	10	9	19					1				
8	Matt Hankins	5	12	5	17			1-0	1					
5	Jestin Jacobs	5	11	6	17	0.5-1		1-0	1	•				
26	Kaevon Merriweather	5	10	3	13			1-0	2	•			•	
27	Jermari Harris	4	9	3	12	0.5-1			1	•				
92	John Waggoner	4	5	6	11	1.5-3				1				
97	Zach VanValkenburg	5	5	6	11	1.5-5				3				
13	Joe Evans	5	6	4	10					2				
22	Terry Roberts	4	8		8			1-0	2	•				
33	Riley Moss	3	7		7	1-1		4-85	2					
94	Yahya Black	2	2	4	6					•				
91	Lukas Van Ness	4	2	3	5	1-6	1-6			1				
29	Sebastian Castro	2	3	1	4					•				
45	Deontae Craig	2	2	2	4	1-11	1-11			•				
37	Kyler Fisher	3	2	1	3					•				
34	Jay Higgins	2	2	1	3						1-0			
49	Ethan Hurkett	1	1	2	3	0.5-1				1				
23	Xavior Williams	1	2		2									
7	Reggie Bracy	1		2	2					•				
10	Arland Bruce IV	1		1	1									
50	Louie Stec	1		1	1									
16	Charlie Jones	1	1		1									
13	Henry Marchese	1	1		1					•				
15	Dallas Craddieth	1		1	1									
6	Keagan Johnson	1	1		1									
39	Luke Elkin	1	1		1									
30	Quinn Schulte	1	1		1			1-42		•				
84	Sam LaPorta	1	1		1									
25	Gavin Williams	1	1		1									
	Totals	5	185	130	315	11-42	3-25	13-145	15	18	1-0	0	0	0
	Opponents	5	214	102	316	39-165	18-116	5-7	13	16	4-0	4	0	0



27

16

48-166

Game-By-Game Statistics

A FOOTE 33 Bowl Games 11 Big Ten Championships 29 Consensus All-America Honors 17 CFB Hall of Fame Inductees Pen. First Passing Punts-Fum.-Rushing Pass. Total Score Downs Att-Net Yards Com.-Att.-Int Offense Yds. Game Avg. Lost Indiana 6 11 31-77 156 14-33-3 233 8-42.6 0-0 7-67 at lowa 34 18 36-158 145 13-28-0 303 6-49.5 2-2 2-20 39-67 Iowa 27 11 106 11-21-0 173 8-51.1 0-0 5-50 17 252 21 27-87 339 7-42.3 4-25 at Iowa State 24-43-3 1-1 7 17 41-79 185 264 7-31.6 1-1 6-47 Kent State 16-23-0 lowa 30 21 38-206 212 26-37-0 418 5-47.6 2-1 8-73 Colorado State 14 12 48-95 155 16-30-0 250 7-51.1 2-1 7-54 12 32-54 224 278 8-43.5 2-20 lowa 24 15-23-1 1-0 51 24 42-145 283 23-38-0 428 4-43.2 1-0 9-63 Iowa Maryland 14 14 17-97 174 21-37-6 271 5-42.8 10-82 1-1 Penn State 20 18 33-107 180 22-46-4 287 5-50.4 1-0 10-59 23 18 195 305 9-44.2 <u>4-42</u> 45-110 17-31-1 0-0 lowa Purdue 24 24 33-86 378 31-43-0 464 4-35.2 1-1 4-30 lowa 7 17 30-76 195 17-32-4 271 3-40.7 0-0 3-28 7 9 132 156 3-3 Iowa 30-24 12-25-0 7-49.0 2-12

104

11-22-0

270

7-39.6

0-0

3-23



Wisconsin



33 Bowl Games 11 Big Ten Championships 29 Consensus All-America Honors 17 CFB Hall of Fame Inductees

Individual

Points **Rushing Attempts** Yards Rushing Pass Attempts Pass Completions Yards Passing Receptions Yards Receiving Yards Total Offense All-Purpose Yards Yards Punt Returns Yards Kickoff Returns Field Goals Made **Extra Points** Interceptions Tackles Sacks TFI's

Team Offense (Iowa highs)

Points **Rushing Attempts** Net Yards Rushing Pass Attempts Pass Completions Yards Passing Yards Total Offense **Total Plays First Downs**

Team Defense (Opponents lows)

Points **Rushing Attempts** Net Yards Rushing Pass Attempts Pass Completions Yards Passing Yards Total Offense **Total Plays First Downs**

Longest Plays		
Run	56 (TD)	Tyler Goo
Reception	58 (TD)	Tyler Goo
Field Goal	51	Caleb Shu
Interception Return	55 (TD)	Riley Mos
Fumble Return	6 (TD)	Jack Cam
Punt Return	41	Charlie Jo
Kickoff Return	67	Ivory Kell
Scoring drive	95 (20 plays, 8:38)	vs. Kent S
Non-scoring drive	68 (17 plays, 7:40)	vs. Purdu

18, Tyler Goodson vs. Kent State, 9/18/21 25, Tyler Goodson vs. Penn State, 10/9/21 153, Tyler Goodson vs. Kent State, 9/18/21 36 (25 completions), Spencer Petras vs. Kent State, 9/18/21 25 (36 att.), Spencer Petras vs. Kent State, 9/18/21 259 (21-of-30), Spencer Petras at Maryland, 10/1/21 7, Sam LaPorta vs. Kent State, 9/18/21 92, Keagan Johnson vs. Colorado State, 9/25/21 244, Spencer Petras at Maryland, 10/1/21 162, Tyler Goodson vs. Kent State, 9/18/21 66, Charlie Jones vs. Colorado State, 9/25/21 60, Charlie Jones at Wisconsin, 10/30/21 3, 2X, last Caleb Shudak vs. Penn State, 10/9/21 6, Caleb Shudak at Maryland, 10/1/21 2, 2X, Riley Moss vs. Indiana, 9/4/21 | Matt Hankins at Iowa State, 9/11/21 18, Jack Campbell vs. Colorado State, 9/25/21 2.0, Lukas Van Ness vs. Kent State, 9/18/21 2.5, 2X, last Zach VanValkenberg vs. Colorado State, 9/25/21

51 at Maryland, 10/1/21 45 vs. Penn State, 10/9/21 206 vs. Kent State, 9/18/21 38 (23 comp.) at Maryland, 10/1/21 26 (37 att.) vs. Kent State, 9/18/21 283 (23-of-38) at Maryland, 10/1/21 428 at Maryland, 10/1/21 80 at Maryland, 10/1/21 24 at Maryland, 10/1/21

6 vs. Indiana, 9/4/21 17 at Maryland, 10/1/21 77 vs. Indiana, 9/4/21 22 (11 comp.) at Wisconsin, 10/30/21 11 (22 att.) at Wisconsin, 10/30/21 104 (11-of-22) at Wisconsin, 10/30/21 233 vs. Indiana, 9/4/21 54 at Maryland, 10/1/21 11 vs. Indiana, 9/4/21

> odson vs. Indiana, 9/4/21 odson at Maryland, 10/1/21 udak at Iowa State, 9/11/21 ss vs. Indiana, 9/4/21 npbell at Iowa State, 9/11/21 ones vs. Purdue, 10/16/21 lly-Martin vs. Purdue, 10/16/21 State, 9/18/21 ue, 10/16/21





33 Bowl Games 11 Big Ten Championships 29 Consensus All-America Honors 17 CFB Hall of Fame Inductees

A kickoff was returned for a TD by Iowa Ihmir Smith-Marsette (98 yards), vs. USC, 12/27/19 by an opponent Will Likely (100 yards), Maryland, 10/31/15	LARGEST MARGINS	
A punt was returned for a TD by Iowa Charlie Jones (returned 54 yards on PR), vs. Michigan State, 11/7/20 by Iowa Paki O'Meara (returned 42 yards after block), vs. Eastern Illinois, 9/4/10 by an opponent Christian McCaffrey (63 yards), Stanford, 1/1/16 by an opponent Tremaine McCollum (returned six yards after block), Florida, 1/2/06	Iowa Victories Opponent, YearScore	Mar.
Two punts were returned for a TD by lowa Kevonte Martin-Manley (83 and 63 yards), vs. Western Michigan, 9/21/13	lowa Teachers, 1914 95-0 Coe, 1908 92-0	95 92
A punt was blocked	Iowa Wesleyan, 1890	91 88
by Iowa A.J. Epenesa at Illinois, 11/17/18 by an opponent Jauan Wesley vs. Northern Illinois, 9/1/18	Cornell, 1913	76 72
A punt was blocked and returned for a TD by Iowa Ben Niemann vs. Northwestern, 11/1/14 by an opponent Ryan Lewis (block), Pat Amara, Jr., return (TD) vs. Pittsburgh, 9/19/15	Northwestern, 1913	72 69
A field goal was blocked by Iowa Jack Koerner at Minnesota, 11/13/20 by an opponent Rickey Neal vs. Northern Iowa, 9/15/18	lowa Teachers, 1900	68 66 64
An interception was returned for a TD by Iowa Riley Moss (30 yards, 55 yards) vs. Indiana, 9/4/21 by an opponent Chauncey Gardner, Jr., (58 yards), vs. Florida, 1/2/17	at Illinois, 2018	63 63 62
Two interceptions were returned for a TD by Iowa (individual) Riley Moss (30 yards, 55 yards) vs. Indiana, 9/4/21 by Iowa (team) Josey Jewell (34 yards), Bo Bower (88 yards) vs. North Texas, 9/26/15	UTEP, 1986	62 61 61
A fumble was returned for a TD by lowa Jack Campbell (6 yards) at lowa State, 9/11/21 by an opponent Blake Dueitt (35 yards) vs. Ball State, 9/6/14	Knox, 1922	61 60 60
A blocked PAT attempt was returned for a score by Iowa D.J. Johnson (99 yards), at Penn State, 9/28/02 by an opponent Jason Simmons (85 yards), at Ohio State, 11/2/91	North Dakota St., 1947 59-0 Illinois, 1985 59-0 Cornell, 1891 64-6	59 59 58
A safety was scored by Iowa Snap over QB head into end zone, Lukas Van Ness/Zach VanValkenberg sack, vs. Kent State, 9/18/21 by an opponent Shareef Miller TFL on Akrum Wadley rush vs. Penn State, 9/23/17	Illinois, 1899	58 58 57
A player rushed for over 200 yards by Iowa Akrum Wadley (26-204), at Northwestern, 10/17/15 by an opponent Jonathan Taylor (31-250), at Wisconsin, 11/9/19	Western Michigan, 2013 59-3 Ball State, 2005	56 56 56
Iowa had two 100 yard receivers T.J.Hockenson (4-107-2), Noah Fant (4-101-1), at Indiana, 10/13/18	Purdue, 1922 56-0 Utah State, 1957 70-14	56 56
A player passed for over 300 yards by lowa Nate Stanley (308), vs. Illinois, 11/23/19 by an opponent Aidan O'Connell (375), vs. Purdue, 10/16/21	Minnesota, 2008	55 55 54
A player scored four TDs by Iowa Akrum Wadley (4 rush), at Northwestern, 10/17/15 by an opponent Darnell Autry (3 rush, 1 rec.), Northwestern, 11/9/96	Northern Illinois, 1986 57-3 Cincinnati, 1990	54 53 53
A team rushed for over 400 yards by Iowa vs. Tulsa (408 yards), 9/13/97 by an opponent Indiana (433 yards), 9/30/00	Northwestern, 2002	52 51 51
A team passed for over 400 yards by Iowa vs. Indiana (426 yards), 10/23/99 by an opponent Purdue (458 yards), 10/15/16	Northern Illinois, 199158-7 Iowa Defeats	51
A team gained over 600 yards of total offense by Iowa vs. Middle Tennessee (644 yards), 9/28/19 by an opponent Wisconsin (604 yards), 11/13/99	Opponent, year Score Michigan, 1902 0-107	Mar. 107
A team scored over 50 points by lowa at Maryland (51 points), 10/1/21 by an opponent at Minnesota (51 points), 11/8/14	Illinois, 19020-80 Minnesota, 19030-75 Minnesota, 19160-67	80 75 67
A team was held under 75 yards rushing by lowa vs. Wisconsin, 33-56 yards, 12/12/20 by an opponent at Wisconsin, 30-24 yards, 10/30/21	Ohio State, 1950	62 58 57

A team was held under 100 yards passing . . . by lowa - - Rutgers (47 yards), 9/7/19 by an opponent - - Nebraska (99 yards), 11/29/19

A team was held at/under 200 yards of total offense . . . by lowa - - Rutgers (125 yards), 9/7/19 by an opponent - - at Wisconsin (156 yards), 10/30/21

lowa scored 3 or more non-offensive touchdowns . . . by lowa - - vs. Western Michigan (2 punts, 2 interceptions), 9/21/13

Iowa recovered an onside kick . . . by Iowa - - first quarter vs. Illinois, 10/7/17



Michigan, 1971 7-63

Michigan, 1970 0-55 USC, 1976...... 0-55

Kansas, 1895 0-54

Minnesota, 1936..... 0-52 Notre Dame, 1967 6-56

Illinois, 1973...... 0-50

56

55 55 54

52 50

50

🔍 IOWA FOOTBALL

33 Bowl Games 11 Big Ten Championships 29 Consensus All-America Honors 17 CFB Hall of Fame Inductees

OFFENSE

Opponent Indiana at Iowa State Kent State Colorado State at Maryland Penn State Purdue at Wisconsin at Northwestern Minnesota Illinois at Nebraska	WR Tracy, Jr. Tracy, Jr. Johnson Tracy, Jr. Johnson Johnson	TE/WR LaPorta Ritter LaPorta LaPorta LaPorta LaPorta LaPorta	LT Richman Richman Richman Richman Richman Richman	LG Ince Ince Ince Schott Colby Colby Colby	C Linderbaum Linderbaum Linderbaum Linderbaum Linderbaum Linderbaum	RG Britt Britt Colby Colby Schott Schott Schott	RT DeJong DeJong DeJong DeJong DeJong DeJong Plumb	QB Petras Petras Petras Petras Petras Petras Petras	RB Goodson Goodson Goodson Goodson Goodson Goodson	FB/TE/WR Ragaini Pottebaum Ragaini Lachey Pottebaum Ragaini Ragaini Ragaini	WR/TE Jones Jones Jones Ragaini Jones Jones Jones
Consec. Starts Career Starts	3 4	6 14	8 8	5 5	29 29	3 13	1 3	16 16	8 19	4 10	3 7
DEFENSE											
Opponent Indiana at Iowa State Kent State Colorado State at Maryland Penn State Purdue at Wisconsin at Northwestern Minnesota Illinois at Nebraska	RE VanValkenburg VanValkenburg VanValkenburg VanValkenburg VanValkenburg VanValkenburg	Lee Lee Lee Lee Lee Lee	DT Shannon Shannon Shannon Shannon Shannon Shannon	LE Waggoner Waggoner Waggoner Waggoner Waggoner Waggoner	Benson Benson Benson Benson Benson Benson	MLB Campbell Campbell Campbell Campbell Campbell Campbell Campbell	LEO/CASH Belton Jacobs Belton Jacobs Belton Jacobs Jacobs Jacobs	CB Moss Moss Moss Moss Moss Roberts Harris	CB Hankins Hankins Hankins Hankins Hankins Hankins Hankins	SS Merriweather Belton Merriweather Belton Belton Belton	FS/LB Koerner Koerner Koerner Koerner Koerner
Consec. Starts Career Starts	16 16	8 8	8 9	8 8	15 15	8 9	3 6	1 1	24 35	17 20	20 27

Offense Ca	reer Starts	Offensive Line	Justin Britt (3)	Linebacker	Dane Belton (12)
Quarterback	Spencer Petras (16)		Connor Colby (5) Nick DeJong (7)		Seth Benson (15) Jack Campbell (9)
Wide Receiver	Keagan Johnson (4) Charlie Jones (7) Jackson Ritter (1) Tyrone Tracy, Jr. (16) Nico Ragaini (10)		Cody Ince (10) Tyler Linderbaum (29) Jack Plumb (3) Mason Richman (8) Kyler Schott (13)	Defensive Back	Jestin Jacobs (6) Dane Belton (8) Matt Hankins (35) Jermari Harris (1) Jack Koerner (27)
Running Back	Tyler Goodson (19) Ivory Kelly-Martin (6)	Defense Ca	reer Starts		Kaevon Merriweather (9) Riley Moss (20) Tormy Dalagets (1)
Fullback	Monte Pottebaum (5)	Defensive End	Zach VanValkenburg (16) John Waggoner (8)		Terry Roberts (1)
Tight End	Luke Lachey (1) Sam LaPorta (14)	Defensive Line	Logan Lee (8) Noah Shannon (9)		



Iowa Scoring Drives



33 Bowl Games 11 Big Ten Championships 29 Consensus All-America Honors 17 CFB Hall of Fame Inductees

Opponent	Plays	Yards	т.о.р.	Result	Qtr.	Play
Indiana (4)	4	67	1:19	TD	1	Goodson, 56-yd. run
	8	48	3:24	TD	2	Petras, 9-yd. run
	8	21	1:12	FG	2	Shudak, 41-yarder
	11	40	5:55	FG	4	Shudak, 35-yarder
<u>lowa Avg. Drive</u>	7.8	44.0	<u>3:18</u>			
at Iowa State (4)	8	49	3:50	TD	2	Goodson, 4-yd. run
	10	71	4:34	TD	2	Jones, 26-yard pass from Petras
	4	8	1:27	FG	3	Shudak, 51-yarder
	6	18	2:52	FG	4	Shudak, 22-yarder
<u>lowa Avg. Drive</u>	7.0	36.5	<u>3:31</u>			
Kent State (4)	3	55	1:29	TD	1	Goodson, 46-yd. run
	20	95	8:38	TD	2	LaPorta, 5-yard pass from Petras
	11	80	6:05	TD	3	Goodson, 35-yd. run
	4	64	1:30	TD	4	Goodson, 2-yd. run
<u>Iowa Avg. Drive</u>	9.5	73.5	<u>4:26</u>			
Colorado State (4) 5	87	1:53	TD	2	Johnson, 43-yard pass from Petras
, , , , , , , , , , , , , , , , , , ,	, 1	6	0:07	TD	3	Tracy, Jr., 6-yd. run
	3	41	0:52	TD	3	LaPorta, 27-yard pass from Petras
	7	21	2:16	FG	4	Shudak, 45-yarder
<u>Iowa Avg. Drive</u>	4.0	38.8	1:07			
at Maryland (9)	7	27	2:00	FG	1	Shudak, 41-yarder
	8	59	3:34	TD	2	Petras, 1-yd. run
	2	10	0:43	TD	2	Bruce VI, 8-yard pass from Petras
	6	26	2:57	TD	2	Petras, 1-yd. run
	8	45	4:37	TD	2	Pottebaum, 2-yd. run
	9	46	3:50	FG	2	Shudak, 38-yarder
	4	65	2:11	TD	3	Goodson, 67-yard pass from Petras
	7	29	2:34	FG	3	Shudak, 32-yarder
	11	82	6:39	TD	4	Tracy, Jr., 7-yard pass from Petras
<u>lowa Avg. Drive</u>	6.9	40.3	<u>3:01</u>			

DRIVE ANALYSIS

Distance	lov	va	Opponent					
Length	TD	FG	TD	FG				
(minus)								
0-9	1	2	1	1				
10-19	1	1	0	0				
20-29	1	4	1	0				
30-39	0	1	2	0				
40-49	6	3	1	3				
50-59	2	0	0	1				
60-69	3	0	4	3				
70-79	2	0	5	0				
80-89	4	0	1	0				
90-99	1	0	0	0				

GAME OPENING DRIVES

		lowa		O	Opponent						
Game	Pts	Plys	Yds	Pts	Plys	Yds					
Indiana	7	4	67	0	3	4					
at Iowa St.	0	3	7	0	3	1					
Kent St.	0	6	17	0	3	8					
Colorado St.	0	6	17	0	3	9					
at Maryland	0	5	15	0	4	14					
Penn St.	0	7	26	0	1	0					
Purdue	0	4	36	0	7	25					
at Wisconsin	0	3	3	0	9	27					
Minnesota											
Illinois											
at Nebraska	a										

SECOND HALF OPENING DRIVES

		Iowa		Op	pone	ent
Game	Pts	Plys	Yds	Pts	Plys	Yds
Indiana	0	3	6	3	12	52
at Iowa St.	0	3	-4	0	8	23
Kent St.	0	3	5	0	7	40
Colorado St.	0	4	29	0	3	6
at Maryland	7	4	65	0	3	(-5)
Penn St.	0	6	15	0	3	5
Purdue	0	4	16	3	8	66
at Wisconsin	0	3	6	0	3	2
Minnesota						
Illinois						
at Nebraska	3					

	3rd Down and																								
IOWA Yards	IU	ISU	KENT	csu	MD	PSU	PUR	wis	NW MINN	ILL NEB	Total	OPPON Yards			KENT	CSU	MD	PSU	PUR	wis	NW	MINN	ш	NEB	Total
1-3	2-2	2-6	3-5				5-6				20-33	1-3	6-7	1-1	2-4	1-4	1-3		1-2					NED	17-28
4-6	1-3	1-3	2-4	1-3	0-1	0-1	1-3	2-4			8-22	4-6	0-4	1-3	1-2	5-7	0-2	1-5	4-5	3-6					15-34
7-9	0-3	0-2	2-3	0-1	3-5	2-4	1-2	0-3			8-23	7-9	0-2	1-6	0-2	3-6	2-2	2-5	2-4	0-4					10-32
10-14	1-3	0-3	1-3	2-5	0-3	0-6	0-1	0-1			4-25	10-14	0-3	0-1	0-3	2-5	0-1	0-1	1-3	0-1					3-18
15+	0-1	1-1	0-1	0-2	0-2	0-0	0-1	0-3			1-11	15+	0-2	0-1	0-2	0-1	0-1	0-3	1-2	0-0					1-12
TOTALS	4-12	4-15	8-16	3-13	5-13	7-19	7-13	2-13			40-114	TOTALS	6-18	3-12	3-13	11-23	3-9	5-16	9-16	6-16					46-124

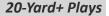


youtube.com/gohawkstv

	1			//		FOOTBALL	
33 Bowl Games	11	Big Ten	Cham	pionship	s 29	O Consensus All-America Honors 17 CFB Hall of Fame Inductees	5
Penn State (5)	4 11 10 6 1	-8 75 45 32 44	1:26 5:23 5:04 2:27 0:29	FG TD FG FG TD	1 2 3 4 4	Shudak, 34-yarder Jones, 9-yard pass from Petras Shudak, 48-yarder Shudak, 36-yarder Ragaini, 44-yard pass from Petras	
<u>lowa Avg. Drive</u>	6.4	37.6	<u>3:21</u>				
Purdue (1)	9	80	5:11	TD	2	Kelly-Martin, 3-yd. run	
<u>lowa Avg. Drive</u>	9.0	80.0	<u>5:11</u>				
at Wisconsin (1)	6	40	2:28	TD	3	Petras, 1-yard run	
<u>Iowa Avg. Drive</u>	6.0	40.0	2:28				
Season Avg. (32)	6.9	45.1	3:23				

LONGEST DRIVES Plays: 20 (95 yards, 8:38) vs. Kent State, 9/18/21 Yards: 95 (20 plays, 8:38) vs. Kent State, 9/18/21 Time of Possession: 8:38 (20 plays, 95 yards) vs. Kent State, 9/18/21





IA FOOTB

33 Bowl Games 11 Big Ten Championships 29 Consensus All-America Honors 17 CFB Hall of Fame Inductees

Yards	Туре	Player(s)	Opponent
67	Kick Return	Ivory Kelly-Martin	Purdue
67	Pass	Spencer Petras to Tyler Goodson	at Maryland
56	Run	Tyler Goodson	Indiana
55	Interception	Riley Moss	Indiana
49	Pass	Spencer Petras to Keagan Johnson	Colorado State
48	Pass	Spencer Petras to Nico Ragaini	Kent State
46	Run	Tyler Goodson	Kent State
44	Kick Return	Charlie Jones	at Wisconsin
44	Pass	Spencer Petras to Nico Ragaini	Penn State
43	Pass	Spencer Petras to Keagan Johnson	Colorado State
42	Pass	Spencer Petras to Keagan Johnson	Penn State
42	Interception	Quinn Schulte	at Maryland
41	Punt Return	Charlie Jones	Purdue
41	Interception	Matt Hankins	at Iowa State
38	Pass	Spencer Petras to Keagan Johnson	Purdue
38	Kick Return	Charlie Jones	at Maryland
38	Punt Return	Charlie Jones	Colorado State
36	Kick Return	Charlie Jones	Purdue
35	Run	Tyler Goodson	Kent State
34	Pass	Spencer Petras to Nico Ragaini	Colorado State
33	Kick Return	Charlie Jones	Indiana
32	Run	Tyler Goodson	Purdue
31	Pass	Spencer Petras to Charlie Jones	at Maryland
30	Interception	Riley Moss	Indiana
27	Pass	Alex Padilla to Sam LaPorta	at Wisconsin
27	Run	Ivory Kelly-Martin	at Maryland
27	Pass	Spencer Petras to Sam LaPorta	Colorado State
27	Run	Tyler Goodson	Colorado State
26	Pass	Charlie Jones	at Iowa State
25	Kick Return	Charlie Jones	Kent State
24	Kick Return	Charlie Jones	Colorado State
24	Kick Return	Charlie Jones	at Iowa State
24	Punt Return	Charlie Jones	at Iowa State
24	Kick Return	Charlie Jones	Indiana
24	Pass	Spencer Petras to Sam LaPorta	Indiana
23	Pass	Spencer Petras to Nico Ragaini	at Wisconsin
22	Pass	Spencer Petras to Sam LaPorta	Purdue
22	Pass	Spencer Petras to Nico Ragaini	Penn State
22	Pass	Spencer Petras to Josiah Miamen	at Maryland
22	Pass	Spencer Petras to Tyler Goodson	Colorado State
22	Run	Ivory Kelly-Martin	Indiana
21	Kick Return	Charlie Jones	Colorado State
21	Pass	Sam LaPorta	at Iowa State
20	Kick Return	Cooper DeJean	at Wisconsin
20	Kick Return	Charlie Jones	Purdue
20	Run	Tyler Goodson	Penn State

	BY LENGTH		BY PLAY	ГҮРЕ	
Yards	No.	TD	Туре	No.	TD
20-29	22	2	Rushing	8	3
30-39	10	2	Passing	19	5
40-49	10	3	Punt Returns	3	0
50-59	2	2	Kick Returns	12	0
60-69	2	1	Int. Returns	4	2
70-79	0	0		4	2
80-89	0	0	Fumble Returns	0	0
90+	0	0	Other	0	0
TOTAL	46	10	TOTAL	46	10

LONGEST PLAYS OF 2021

RUSHING

56, Tyler Goodson vs. Indiana, 9/4/21

RUSHING TOUCHDOWN

56, Tyler Goodson vs. Indiana, 9/4/21

RECEIVING

67, Tyler Goodson at Maryland, 10/1/21

RECEIVING TOUCHDOWN

67, Tyler Goodson at Maryland, 10/1/21

PUNT RETURN

41, Charlie Jones vs. Purdue, 10/16/21

KICK RETURN

67, Ivory Kelly-Martin vs. Purdue, 10/16/21

INTERCEPTION RETURN 55, Riley Moss vs. Indiana, 9/4/21

FUMBLE RETURN

6, Jack Campbell at Iowa State, 9/11/21

PUNT 69, Tory Taylor at Iowa State, 9/11/21

FIELD GOAL 51, Caleb Shudak at Iowa State, 9/11/21

IOW/

ION	/A	
Yds	Opponent	Player(s)
56	Indiana	Tyler Goodson, rush (TD)
41	at Iowa State	Matt Hankins, interception return
48	Kent State	Nico Ragaini, reception
49	Colorado State	Keagan Johnson, reception
67	at Maryland	Tyler Goodson, reception (TD)
44	Penn State	Nico Ragaini, reception (TD)
67	Purdue	Ivory Kelly-Martin, kick return
44	at Wisconsin	Charlie Jones, kick return

GAME-BY-GAME LONGEST PLAYS

OPPONENT

Yds Opponent 33 Indiana 49 at Iowa State 48 Kent State 62 Colorado State 38 at Maryland 30 Penn State 60 Purdue 28 at Wisconsin

Player(s) Ty Fryfogle, reception Darren Wilson, reception Keshunn Abram, reception Robert Floyd, interception return Corey Dyches, reception KeAndre Lambert-Smith, reception David Bell, reception Braelon Allen, rush





	Rushir	ng		Passing				Special Tea	ams	
Opponent	20-29	30-39	40+	20-29	30-39	40-49	50+	FG BLK	ΧΡΤ Βικ	PUNT BLK
Indiana	1	0	1	1	0	0	0	0	0	0
at Iowa State	0	0	0	2	0	0	0	0	0	0
Kent State	0	1	1	0	0	1	0	0	0	0
Colorado State	1	0	0	2	1	2	0	0	0	0
at Maryland	1	0	0	1	1	0	1	0	0	0
Penn State	1	0	0	1	0	2	0	0	0	0
Purdue	0	1	0	1	1	0	0	0	0	0
at Wisconsin at Northwestern Minnesota Ilinois at Nebraska	0	0	0	2	0	0	0	0	0	0
TOTALS	4	2	2	10	3	5	1	0	0	0

OPPONENT BIG PLAYS

	Rushing			Passing			Special Teams			
Opponent	20-29	30-39	40+	20-29	30-39	40-49	5 0 +	FG BLK	ΧΡΤ Βικ	PUNT BLK
Indiana	0	0	0	1	2	0	0	0	0	0
at Iowa State	0	0	0	1	0	1	0	0	0	0
Kent State	0	0	0	1	0	2	0	0	0	0
Colorado State	0	0	0	0	1	0	0	0	0	0
at Maryland	0	0	0	2	1	0	0	0	0	0
Penn State	1	0	0	0	1	0	0	0	0	0
Purdue	0	0	0	4	0	1	1	0	0	0
at Wisconsin at Northwestern Minnesota Illinois at Nebraska	1	0	0	1	0	0	0	0	0	0
TOTALS	2	0	0	10	5	4	1	0	0	0

TURNOVERS FORCED

	Iowa					Ор	ponent		
OPPONENT	FUM	INT	Тот	PTS OFF	MARGIN	FUM	INT	Τοτ	PTS OFF
Indiana	0	3	3	17	+1	2	0	2	0
at Iowa State	1	3	4	20	+4	0	0	0	0
Kent State	1	0	1	7		1	0	1	0
Colorado State	1	0	1	7		0	1	1	7
at Maryland	1	6	7	17	+7	0	0	0	0
Penn State	0	4	4	3	+3	0	1	1	7
Purdue	1	0	1	0	-3	0	4	4	0
at Wisconsin at Northwestern Minnesota Illinois at Nebraska	0	0	0	0	-3	3	0	3	10
TOTALS	5	16	21	71	+9	6	6	12	24



NA FOOTBA

20 Conconsus All Amorica H

33 Bowl Games 11 Big Ten Championships 29 Consensus All-America Honors 17 CFB Hall of Fame Inductees

		IOWA	A DRIVE CH	ARTS				OPPON	ENT DRIVE	CHARI	rs
		1011									15
		T		ТОР	Decum			T	Di ave Voe	TOD	Decum
Qтк. 1st	START IA 33	Тіме 14:54	PLAYS-YDS 4-67	1:19	Result TOUCHDOWN	QTR. 1st	Start IU 25	Тіме 13:35	PLAYS-YDS 3-4	TOP 0:50	RESULT
151	IA 55 IA 17	14.54	3-4	1:48	Punt	ISU	IU 25	12:45	5-4 6-25	2:45	Interception Punt
	IA 17	4:24	5-15	2:18	Punt		IU 32	8:12	9-49	3:44	FIELD GOAL
	IA 24 IU 48	4.24 0:18	8-48	3:24	TOUCHDOWN		IU 15	2:06		5.44 1:48	Punt
Jud	IA 26	0.18 8:16	8-48 5-20	5.24 1:46	Punt	2nd	IU 15 IU 25	2.06 11:54	3-(-3) 7-20	3:38	Punt
2nd	IA 26 IA 26	3:00	3-20	1:46	Fumble	Zna	IU 25 IU 20	6:30	6-16	3:38	Punt
	IA 26 IU 44						IU 20 IU 48				
کسط	IO 44 IA 35	1:12 8:39	8-21 3-6	1:12 1:00	FIELD GOAL		IU 48 IU 25	1:50 1:41	1-0 2-9	0:09 0:29	Interception
3rd					Punt	2					Interception
	IA 26 IA 43	5:49 0:47	9-31 11-40	4:02 5:55	Punt FIELD GOAL	3rd	IU 25 IU 20	15:00 7:39	12-52 3-6	6:21 1:50	FIELD GOAL Punt
4+6	IA 45 IA 31	0.47 8:50	4-46	2:19	Fumble		IU 20	1:47	3-5	1:00	Punt
4th	IA 31 IA 20	2:58	4-40 3-1	1:33	Punt	4th	IU 20 IU 25	9:52	3-4	1:00	Punt
	IA 20	2.56	5-1	1.55	Pullt	401					
							IU 23 IU 29	6:31 1:25	6-20 2-1	3:33 1:25	Punt Half
	-										
IOWA						IOWA S					
QTR.	START	ΤΙΜΕ	PLAYS-YDS	TOP	RESULT	QTR.	START	TIME	PLAYS-YDS	TOP	RESULT
1st	IA 27	15:00	3-7	1:29	Punt	1st	ISU 8	13:31	3-1	1:00	Punt
	IA 39	12:31	3-5	1:14	Punt		ISU 6	11:17	5-14	2:48	Punt
	ISU 41	8:29	5-9	2:22	Missed FG		ISU 32	6:07	11-63	5:28	FIELD GOAL
	IA 25	0:39	6-19	3:28	Punt	2nd	ISU 10	12:11	1-0	0:08	Interception
2nd	ISU 49	12:03	8-49	3:50	TOUCHDOWN		ISU 25	8:13	6-19	2:38	Punt
	IA 29	5:35	10-71	4:34	TOUCHDOWN		ISU 25	1:01	5-75	0:54	TOUCHDOWN
3rd	IA 10	12:07	3-(-4)	1:42	Punt	3rd	ISU 25	15:00	8-23	2:53	Punt
	ISU 43	8:12	5-2	2:56	Punt		ISU 25	10:25	3-(-12)	2:13	Punt
	ISU 25	4:23	4-(-8)	1:27	FIELD GOAL		ISU 6	5:16	1-0	0:08	Fumble
	ISU 22	0:45	6-18	2:52	FIELD GOAL		ISU 25	5:08	2-1	0:45	Interception
4th	IA 25	11:25	3-4	1:33	Punt		ISU 25	2:56	6-29	2:11	Interception
	IA 34	8:19	3-1	1:52	Punt	4th	ISU 25	12:53	3-4	1:28	Punt
	IA 49	3:26	3-6	1:40	Punt		ISU 24	9:52	3-2	1:33	Punt
	IA 28	0:31	1-(-1)	0:31	Half		ISU 17	6:27	7-83	3:00	TOUCHDOWN
							ISU 20	1:46	8-52	1:15	Missed FG
KENT S	TATE					KENT S	TATE				
		T	Di ave Voe	TOD	Decuur			T	Di ava Voc	TOD	Drouw
QTR.	START	TIME	PLAYS-YDS	TOP	RESULT	QTR.	START		PLAYS-YDS	TOP	RESULT
1st	IA 26	15:00	6-17	3:09	Punt	1st	KSU 25 KSU 8	11:51	3-8	1:29	Punt
	IA 38	10:22	3-(-6)	0:57	Punt			9:25	3-(-8)	1:22	SAFETY
	IA 45	8:03	3-55	1:29	TOUCHDOWN		KSU 25 KSU 22	6:34	5-75	1:34	TOUCHDOWN
ا م م	IA 25	5:00	9-53	4:02	Fumble	2.0.4	KSU 22 KSU 20	0:58	6-5	2:20	Punt
2nd	IA 41	13:38	5-15	2:11	Punt	2nd		11:27	7-46	2:30	Punt
کسط	IA 5	8:57	20-95	8:38	TOUCHDOWN	2	KSU 25	0:19	2-5	0:00	HALF
3rd	IA 35	13:05	3-5	1:31	Punt	3rd	KSU 25	15:00	7-40	1:55	Downs
4+1-	IA 20	6:37	11-80	6:05	TOUCHDOWN		KSU 24	11:34	15-75	4:57	Fumble
4th	KSU 43	14:12	4-4	2:47	Downs	4+6	KSU 16	0:23	3-(-3)	1:11	Punt
	IA 10	9:37	3-8	2:05	Punt	4th	KSU 39	11:25	4-1	1:48	Punt
	IA 36	5:37	4-64	1:30	TOUCHDOWN		KSU 25	7:32	5-5	1:55	Punt
	IA 40	2:18	4-8	1:58	Downs		KSU 25 IA 48	4:07 0:20	3-6 1-5	1:49 0:00	Punt Half
							IA 40	0.20	1-3	0.00	nali
COLOR	ADO STATI	E				COLOR	ADO STAT	E			
QTR.	START	TIME	PLAYS-YDS	TOP	RESULT	QTR.	START	TIME	PLAYS-YDS	TOP	RESULT
1st	CSU 32	14:54	3-9	1:22	Punt	1st	IA 20	13:32	6-17	3:47	Punt
	CSU 26	9:45	10-43	3:40	Downs		IA 31	6:05	4-12	1:32	Punt
	CSU 10	4:33	9-31	3:55	Punt		IA 13	0:38	5-87	1:53	TOUCHDOWN
2nd	CSU 25	13:45	6-21	3:34	Punt	2nd	IA 7	10:11	3-6	2:14	Punt
2.1.0	IA 35	7:57	9-35	4:02	TOUCHDOWN	2.1.0	IA 27	3:48	5-59	2:16	Interception
	IA 23	1:32	4-23	1:08	TOUCHDOWN		IA 25	0:15	1-(-2)	0:00	
3rd	CSU 15	12:21	3-6	1:00	Punt	3rd	IA 25	15:00	4-29	2:39	Punt
Jiu	CSU 15 CSU 19	9:28	3-(-13)	1:09	Fumble	Ju	IA 25 IA 40	11:12	4-29 3-(-5)	2.59 1:44	Punt
			. ,								
	CSU 20	8:12	3-2	1:19	Punt		CSU 6	8:24	1-6	0:07	TOUCHDOWN
	IA 50	6:01	4-8	1:20	Downs		CSU 41	6:53	3-41	0:52	TOUCHDOWN
4+1-	CSU 1	2:3	6-19	2:48	Punt	4+1-	IA 42	4:41	3-7	2:05	Punt
4th	CSU 25	12:32	6-13	2:44	Punt	4th	CSU 48	14:48	7-21	2:16	FIELD GOAL
	CSU 24	5:47	8-34	2:39	Downs	1	IA 7	9:48	6-11	4:01	Punt
	CSU 20	1:17	4-(-10)	0:23	Downs		IA 42	3:08	3-(-3)	1:51	Punt
							CSU 10	0:54	2-2	0:00	



A FOOTBA

33 Bowl Games 11 Big Ten Championships 29 Consensus All-America Honors 17 CFB Hall of Fame Inductees

		IOWA	A DRIVE CH	ARTS				OPPON	ENT DRIVE	CHARI	IS
/IARYL						Maryı					
TR.	START	Тіме	PLAYS-YDS	ТОР	RESULT	QTR.	START	Тіме	PLAYS-YDS	ТОР	RESULT
st	IA 31	13:37	5-15	2:25	Punt	1st	MD 25	15:00	4-14	1:23	Punt
50	MD 50	9:16	7-27	2:00	FIELD GOAL	130	MD 19	11:12	5-16	1:56	Interception
	IA 41	3:31	8-59	3:34	TOUCHDOWN		MD 31	7:09	8-69	3:32	TOUCHDOW
nd	MD 10	14:47	2-10	0:43	TOUCHDOWN	2nd	MD 25	14:04	1-0	0:14	Interception
iu	MD 10	13:50	6-26	2:57	TOUCHDOWN	2110	MD 17	10:49	2-11	0:26	Interception
	MD 20	10:23	8-45	4:37	TOUCHDOWN		MD 36	5:39	3-(-2)	1:20	Punt
	IA 34	4:19	9-46	3:50	FIELD GOAL		MD 18	0:24	3-19	0:24	Interception
rd	IA 34	15:00	4-65	2:11	TOUCHDOWN	3rd	MD 18	12:49	3-(-5)	1:40	Punt
iu	MD 43	11:09	7-29	2:34	FIELD GOAL		MD 25	8:35	8-75	2:34	TOUCHDOW
	IA 18	5:57	11-82	6:39	TOUCHDOWN	4th	MD 25	14:18	4-15	1:00	Interception
th	IA 10	13:18	3-3	0:58	Punt	401	MD 13	12:20	5-16	2:10	Punt
ui	IA 40 IA 24	10:10	3-0	0:25	Punt		MD 13 MD 28	9:45	5-10	2:10	Punt
	IA 24 IA 4	7:29	6-28	3:33	Punt		MD 28	3:56	1-0	0:14	Interception
	MD 14	3:42	4-0	2:24	Downs		MD 32 MD 14	1:18	2-7	1:18	Half
	ND 14	5.42	4-0	2.24	DOWIIS			1.10	2-7	1.10	ITall
ENN S		_			_	PENNS		_			_
TR.	START	TIME	PLAYS-YDS	TOP	RESULT	QTR.	START	TIME	PLAYS-YDS	TOP	RESULT
st	IA 25	15:00	7-26	2:21	Punt	1st	PSU 2	12:39	1-0	0:05	Interception
	PSU 8	12:34	4-(-8)	1:26	FIELD GOAL		PSU 25	11:08	9-75	2:31	TOUCHDOW
	IA 25	8:37	3-(-3)	1:37	Punt		PSU 29	7:00	6-28	1:27	Interception
	IA 20	5:33	2-4	0:49	Interception		IA 39	4:44	4-39	1:23	TOUCHDOW
	IA 25	3:21	6-30	2:25	Punt		PSU 20	0:56	14-66	3:25	FIELD GOAL
nd	IA 25	12:31	11-75	5:23	TOUCHDOWN	2nd	PSU 25	7:08	3-(-16)	1:22	Punt
	IA 36	5:46	6-22	3:35	Punt		PSU 3	2:11	2-5	0:40	Interception
	IA 45	1:31	3-8	0:54	Punt		PSU 12	0:37	3-(-8)	0:37	Half
rd	IA 7	13:55	6-15	3:56	Punt	3rd	PSU 25	15:00	3-5	1:05	Punt
	IA 25	6:40	10-45	5:04	FIELD GOAL		PSU 32	9:59	11-42	3:19	FIELD GOAL
	IA 15	0:08	7-31	3:10	Punt		PSU 25	1:36	3-5	1:28	Punt
th	PSU 50	10:35	6-32	2:27	FIELD GOAL	4th	PSU 1	11:58	3-3	1:23	Punt
	PSU 44	6:35	1-44	0:09	TOUCHDOWN		PSU 25	8:08	3-(-19)	1:33	Punt
	IA 45	3:39	3-3	1:01	Punt		PSU 25	6:25	8-30	2:47	Downs
	PSU 40	2:13	3-(-7)	1:34	Punt		PSU 8	2:38	4-0	0:25	Interception
	PSU 11	0:02	1-(-2)	0:02	Half		PSU 8	0:39	4-3	0:37	Downs
URDU	E					Purdu	JE				
TR.	START	Тіме	PLAYS-YDS	TOP	RESULT	QTR.	START	ΤΙΜΕ	PLAYS-YDS	TOP	RESULT
st	IA 25	15:00	4-36	1:53	Interception	1st	PUR 30	13:07	7-25	2:36	Punt
	IA 14	10:31	5-8	1:57	Punt		PUR 33	8:34	10-67	4:56	TOUCHDOW
	IA 25	3:38	17-68	7:40	Missed FG	2nd	PUR 20	10:58	7-66	2:27	Missed FG
nd	IA 20	8:31	9-80	5:11	TOUCHDOWN		PUR 25	3:20	10-75	3:01	TOUCHDOW
	IA 44	0:10	2-(-2)	0:10	Half	3rd	PUR 20	14:53	8-66	3:46	FIELD GOAL
rd	IA 28	11:03	4-16	11:03	Punt		PUR 15	8:39	15-85	6:42	Fumble
	IA 20	1:57	3-(-10)	1:57	Punt		IA 46	0:29	7-46	3:00	TOUCHDOW
th	PUR 19	12:18	4-9	12:18	Downs	4th	PUR 10	11:13	8-30	5:43	Punt
	IA 20	5:30	8-51	5:30	Interception		PUR 13	3:42	3-2	1:05	Punt
	PUR 12	2:37	1-0	2:37	Interception		PUR 7	2:31	3-5	1:23	Punt
	PUR 48	1:08	6-20	1:08	Interception						
Visco	NSIN					Wisco	NSIN				
TR.	START	Тіме	PLAYS-YDS	TOP	RESULT	QTR.	START	Тіме	PLAYS-YDS	TOP	RESULT
st	IA 45	14:52	3-3	1:26	Punt	1st	UW 20	13:26	9-27	4:46	Punt
	IA 9	8:40	3-7	1:33	Punt		UW 35	7:07	8-65	3:59	TOUCHDOW
	IA 16	3:03	3-(-3)	1:50	Punt		UW 44	1:13	7-45	3:55	FIELD GOAL
nd	IA 21	12:13	3-(-13)	1:24	Fumble	2nd	IA 8	10:49	4-7	2:19	Downs
	IA 1	8:30	2-0	0:46	Fumble		IA 1	7:44	1-1	0:04	TOUCHDOW
	IA 25	7:40	3-6	1:23	Punt		UW 16	6:17	7-24	1:59	Punt
	IA 25	2:51	6-12	1:56	Punt		IA 18	4:18	4-4	1:27	FIELD GOAL
	IA 25	13:49	3-6	1:26	Punt		UW 2	0:55	2-9	0:00	
rd		10:49	6-40	2:28	TOUCHDOWN	3rd	UW 21	14:56	3-2	1:07	Punt
rd	11\\\/ / 0			3:33	Downs		UW 12	12:23	3-1	1:34	Punt
rd	UW 40	7.26				1	OVV IZ		J-T	1.04	FUIL
rd	IA 36	7:26	7-24				111/1/25	0.71	2 1		
rd th	IA 36 IA 23	12:46	6-38	1:58	Downs		UW 25	8:21	3-1 11-60	0:55	Punt
	IA 36 IA 23 IA 15	12:46 7:18	6-38 3-(-4)	1:58 1:36	Downs Punt	/+h	UW 40	3:53	11-60	5:59	Punt TOUCHDOW
	IA 36 IA 23	12:46	6-38	1:58	Downs	4th					Punt





33 Bowl Games 11 Big Ten Championships 29 Consensus All-America Honors 17 CFB Hall of Fame Inductees

PASSING

Duece Hogan (RS Fr.)

Att: 1 at Maryland (10/1/21) Comp: 1 at Maryland (10/1/21) Yards: 2 at Maryland (10/1/21)Long: 2 at Maryland (10/1/21)

Alex Padilla (So.)

Att: 7 at Maryland (10/1/21) Comp: 3 at Wisconsin (10/30/21) Yards: 39 at Wisconsin (10/30/21) Long: 27 at Wisconsin (10/30/21)

Spencer Petras (Jr.)

Att: 50 vs. Northwestern (10/31/20) Comp: 26 vs. Northwestern (10/31/20) Yards: 265 at Purdue (10/24/20) Long: 67 at Maryland (10/1/21) TD: 3, 2X, last at Maryland (10/1/21)

Tory Taylor (So.)

Att: 1 vs. Kent State (9/18/21) Comp: 1 vs. Kent State (9/18/21) Yards: 3 vs. Kent State (9/18/21) Long: 3 vs. Kent State (9/18/21)

RUSHING

Arland Bruce VI (Fr.)

Att: 1 vs. Colorado State (9/25/21) Yards: 13 vs. Colorado State (9/25/21) Long: 13 vs. Colorado State (9/25/21)

Max Cooper (Sr.)

Att: 1 at Indiana (10/13/18) Yards: 9 at Indiana (10/13/18) Long: 9 at Indiana (10/13/18)

Tyler Goodson (Jr.)

Att: 30 vs. Nebraska (11/27/20) Yards: 153 vs. Kent State (9/18/21) Long: 80 vs. Wisconsin (12/12/20) TD: 3 vs. Kent State (9/18/21)

Keagan Johnson (Fr.) Att: 1 at Wisconsin (10/30/21) Yards: 12 at Wisconsin (10/30/21) Long: 12 at Wisconsin (10/30/21)

Charlie Jones (Sr.)

Att: 2, 2X, last vs. Penn State (10/9/21) Yards: 38 vs. Michigan State (11/7/20) Long: 27 vs. Michigan State (11/7/20)

Ivory Kelly-Martin (Sr.)

Att: 24 vs. Maryland (10/20/18) Yards: 98 vs. Maryland (10/20/18) Long: 57 at Nebraska (11/24/17) TD: 2 vs. North Texas (9/16/17)

Alex Padilla (So.)

Att: 2, 2X, last at Wisconsin (10/30/21) Yards: 7 vs. Michigan State (11/7/20) Long: 6 vs. Michigan State (11/7/20)

Turner Pallissard (Jr.)

Att: 1 vs. MTSU (9/28/19)

Spencer Petras (Jr.)

Att: 8, 2X, last at Wisconsin (10/30/21) Yards: 15 vs. Indiana (9/4/21) Long: 10 vs. Northwestern (10/31/20) TD: 2 at Maryland (10/1/21)

Monte Pottebaum (Jr.)

Att: 3, 3X, last at Wisconsin (10/30/21) Yards: 15 at Maryland (10/1/21) Long: 10 at Maryland (10/1/21) TD: 1 at Maryland (10/1/21)

Nico Ragaini (Jr.) Att: 1, 2X, last at Minnesota (11/13/20) Yards: 2 vs. Miami, Ohio (8/31/19) Long: 2 vs. Miami, Ohio (8/31/19) TD: 1 at Minnesota (11/13/20)

Tyrone Tracy, Jr. (Jr.)

Att: 2, 2X, last vs. Colorado State (9/25/21) Yards: 23 vs. USC, 12/27/19 Long: 23 vs. USC, 12/27/19 TD: 1, 2X, last vs. Colorado State (9/25/21)

Gavin Williams (RS Fr.)

Att: 8 vs. Michigan State (11/7/20) Yards: 28 vs. Michigan State (11/7/20) Long: 8 at Wisconsin (10/30/21)

Leshon Williams (RS Fr.)

Att: 7 at Maryland (10/1/21) Yards: 14 at Maryland (10/1/21) Long: 8 vs. Kent State (9/18/21)

RECEIVING

Arland Bruce VI (Fr.) Catches: 6 at Maryland (10/1/21) Yards: 43 at Maryland (10/1/21) Long: 12, 2X, last vs. Purdue (10/16/21) TD: 1 at Maryland (10/1/21)

Max Cooper (Sr.)

Catches: 1, 5X, last at Maryland (10/1/21) Yards: 7 vs. UNI (9/15/18) Long: 7 vs. UNI (9/15/18)

Tyler Goodson (Jr.) Catches: 5, 2X, last at Purdue (10/24/20) Yards: 85 at Maryland (10/1/21) Long: 67 at Maryland (10/1/21) TD: 1 at Maryland (10/1/21)

Keagan Johnson (Fr.)

Catches: 2, 4X, last at Wisconsin (10/30/21) Yards: 92 vs. Colorado State (9/25/21) Long: 49 vs. Colorado State (9/25/21) TD: 1 vs. Colorado State (9/25/21)

Charlie Jones (Sr.)

Catches: 3, 2X, last vs. Penn State (10/9/21) Yards: 44 at Maryland (10/1/21) Long: 31 at Maryland (10/1/21) TD: 1, 2X, last vs. Penn State (10/9/21)

Ivory Kelly-Martin (Sr.)

Catches: 3 vs. Northwestern (11/10/18) Yards: 40 at Minnesota (10/6/18) TD: 1 vs. Illinois (10/7/17) Long: 25, 2X, last vs. Rutgers (9/7/19)

Alec Kritta (So.)

Catches: 1 vs. Michigan State (11/7/20) Yards: 12 vs. Michigan State (11/7/20) Long: 12 vs. Michigan State (11/7/20)

Luke Lachey (RS Fr.)

Catches: 2 vs. Penn State (10/9/21) Yards: 25 vs. Penn State (10/9/21) Long: 17 at Iowa State (9/11/21)

Sam LaPorta (Jr.)

Catches: 7 vs. Kent State (9/18/21) Yards: 83 vs. Indiana (9/4/21)1 Long: 41 at Northwestern (10/26/19) TD: 1, 3X, last vs. Colorado State (9/25/21)

Josiah Miamen (RS Fr.)

Catches: 1 at Maryland (10/1/21) Yards: 22 at Maryland (10/1/21) Long: 22 at Maryland (10/1/21)

Monte Pottebaum (Jr.)

Catches: 2 vs. Kent State (9/18/21) Yards: 20 at Illinois (12/5/20) Long: 20 at Illinois (12/5/20)

Nico Ragaini (Jr.)

Catches: 7 vs. Penn State (10/12/19) Yards: 73 vs. Penn State (10/9/21) Long: 48 vs. Kent State (9/18/21) TD: 1, 3X, last vs. Penn State (10/9/21)

Jackson Ritter (So.)

Catches: 1, 2X, last vs. Kent State (9/18/21) Yards: 9 at Iowa State (9/11/21) Long: 9 at Iowa State (9/11/21)

Tyrone Tracy, Jr. (Jr.) Catches: 6, 2X, last vs. Illinois (11/23/19) Yards: 130 at Wisconsin (11/9/19) TD: 1, 5X, last at Maryland (10/1/21) Long: 75 at Wisconsin (11/9/19)

Gavin Williams (RS Fr.)

Catches: 3 vs. Kent State (9/18/21) Yards: 14 vs. Kent State (9/18/21) Long: 11 vs. Kent State (9/18/21)

DEFENSE

Dane Belton (Jr.)

Tackles: 6, 2X, last vs. Wisconsin (12/12/20) Solo: 5, 2X, last vs. Purdue (10/16/21) Asst: 3, 4X, last vs. Penn State (10/9/21) Sack: 1 at Penn State (11/21/20) INT: 1, 2X, last at Maryland (10/1/21) TFL: 1.5 vs. Indiana (9/4/21) PB: 2 at Minnesota (11/13/20) FF: 1 at Penn State (11/21/20) QH: 2 vs. Penn State (10/9/21)

Seth Benson (Jr.)

Tackles: 13 vs. Northwestern (10/31/20) Solo: 10, 2X, last vs. Purdue (10/16/21) Asst: 8 vs. Colorado State (9/25/21) Sack: 1, 3X, last vs. Purdue (10/16/21) INT: 1 at Iowa State (9/11/21) TFL: 1.5, 2X, last vs. Colorado State (9/25/21) QH: 2, 2X, last vs. Penn State (10/9/21)





33 Bowl Games 11 Big Ten Championships 29 Consensus All-America Honors 17 CFB Hall of Fame Inductees

Yahya Black (RS Fr.)

Tackles: 4 vs. Colorado State (9/25/21) Solo: 2 vs. Colorado State (9/25/21) Asst: 2, 3X, last at Wisconsin (10/30/21) TFL: 0.5 at Penn State (11/21/20) FF: 1 vs. Colorado State (9/25/21) PB: 1, 2X, last vs. Colorado State (9/25/21)

Reggie Bracy (So.)

Tackles: 2, 3X, last vs. Indiana (9/4/21) Solo: 2 at Minnesota (11/13/20) Asst: 2 vs. Indiana (9/4/21) PB: 1 at Minnesota (11/13/20)

Arland Bruce IV (Fr.)

Tackles: 1 vs. Penn State (10/9/21) Asst: 1 vs. Penn State (10/9/21)

Isaiah Bruce (RS Fr.)

Tackles: 1 vs. Kent State (9/18/21) Solo: 1 vs. Kent State (9/18/21)

Jack Campbell (Jr.)

Tackles: 18 vs. Colorado State (9/25/21) Solo: 7, 2X, last vs. Penn State (10/9/21) Asst: 11 vs. Colorado State (9/25/21) Sacks: 1 at Penn State (11/21/20) TFL: 2.0 vs. Nebraska (11/27/20) FF: 1, 2X, last vs. Kent State (9/18/21) FR: 1, 2X, last vs. Colorado State (9/25/21) TD: 1 at Iowa State (9/11/21) INT: 1 vs. Wisconsin (12/12/20) QH: 2 vs. Purdue (10/16/21) PB: 3 vs. Wisconsin (12/12/20)

Sebastian Castro (So.)

Tackles: 3 at Maryland (10/1/21) Solo: 2 at Maryland (10/1/21) Asst: 1 at Maryland (10/1/21) FF: 1 at Maryland (10/1/21)

Max Cooper (Sr.) Tackles: 1 vs. UNI (9/15/18) Solo: 1 vs. UNI (9/15/18)

Dallas Craddieth (Jr.)

Tackles: 1 vs. Purdue (10/16/21) Asst: 1 vs. Purdue (10/16/21)

Deontae Craig (RS Fr.)

Tackles: 2, 3X, last vs. Penn State (10/9/21) Solo: 1, 3X, last vs. Penn State (10/9/21) Asst.: 1, 4X, last vs. Penn State (10/9/21) Sacks: 1 vs. Penn State (10/9/21) TFL: 1 vs. Penn State (10/9/21)

Luke Elkin (Fr.)

Tackles: 1 at Maryland (10/1/21) Solo: 1 at Maryland (10/1/21)

Joe Evans (Jr.)

Tackles: 5 vs. Kent State (9/18/21) Solo: 3 vs. Kent State (9/18/21) Asst: 3 vs. Colorado State (9/25/21) Sacks: 2 vs. Kent State (9/18/21) TFL: 2.0 vs. Kent State (9/18/21) QH: 3 vs. Michigan State (11/7/20) PB: 1, 2X, last at Iowa State (9/11/21)

Kyler Fisher (So.)

Tackles: 1, 6X, last at Wisconsin (10/30/21) Solo: 1, 5X, last at Wisconsin (10/30/21) Asst: 1 vs. Penn State (10/9/21)

Tyler Goodson (Jr.)

Tackles: 1 vs. Colorado State (9/25/21) Solo: 1 vs. Colorado State (9/25/21)

Matt Hankins (Sr.)

Tackles: 11 vs. Purdue (10/19/19) Solo: 8 vs. Purdue (10/19/19) Asst: 4, 2X, last vs. Colorado State (9/25/21) TFL: 1, 2X, last vs. Colorado State (9/25/21) PB: 3 vs. Illinois (11/23/19) INT: 2 at Iowa State (9/11/21) QH: 1 at Nebraska (11/29/19)

Jermari Harris (So.)

Tackles: 7 at Wisconsin (10/30/21) Solo: 6 at Wisconsin (10/30/21) Asst: 1, 3X, last at Wisconsin (10/30/21) TFL: 0.5 at Wisconsin (10/30/21) PB: 1 at Maryland (10/1/21)

Jay Higgins (So.)

Tackles: 2, 2X, last at Maryland (10/1/21) Solo: 2, 2X, last at Maryland (10/1/21) Asst: 1, 2X, last vs. Kent State (9/18/21) FR: 1 at Maryland (10/1/21)

Ethan Hurkett (RS Fr.)

Tackles: 3 vs. Indiana (9/4/21) Solo: 1, 2X, last vs. Kent State (9/18/21) Asst: 2 vs. Indiana (9/4/21) TFL: 0.5 vs. Indiana (9/4/21) QH: 1 vs. Indiana (9/4/21)

Jestin Jacobs (So.)

Tackles: 8, 2X, last vs. Colorado State (9/25/21) Solo: 4, 2X, last vs. Colorado State (9/25/21) Asst: 5 vs. Kent State (9/18/21) TFL: 0.5 vs. Indiana (9/4/21) INT: 1 vs. Penn State (10/9/21) FF: 1 at Iowa State (9/11/21) PB: 1, 2X, last at Wisconsin (10/30/21)

Keagan Johnson (Fr.)

Tackles: 1 vs. Penn State (10/9/21) Solo: 1 vs. Penn State (10/9/21)

Charlie Jones (Sr.) Tackles: 1 vs. Purdue (10/16/21) Solo: 1 vs. Purdue (10/16/21)

Ivory Kelly-Martin (Sr.)

Tackles: 2 at Penn State (11/21/20) Solo: 1, 6X, last vs. Colorado State (9/25/21) Asst: 1, 4X, last vs. Nebraska (11/27/20)

Logan Klemp (Jr.) Tackles: 1 vs. Nebraska (11/27/20) Solo: 1 vs. Nebraska (11/27/20)

Jack Koerner (Sr.)

Tackles: 13, 2X, last at Purdue (10/24/20) Solo: 9, 2X, last at Wisconsin (10/30/21) Asst: 9 vs. Penn State (10/12/19) INT: 1, 6X, last vs. Penn State (10/9/21) FF: 1 at Michigan (10/5/19) TFL: 2 vs. Purdue (10/16/21) FR: 1, 2X, last vs. Illinois (11/23/19) PB: 2, 2X, last vs. Indiana (9/4/21) QH: 1 at Illinois (12/5/20) Block: 1 at Minnesota (11/13/20)

Sam LaPorta (Jr.)

Tackles: 1, 2X, last vs. Purdue (10/16/21) Solo: 1, 2X, last vs. Purdue (10/16/21)

Logan Lee (So.)

Tackles: 7 vs. Penn State (10/9/21) Solo: 3, 2X, last at Wisconsin (10/30/21) Asst: 4, 2X, last vs. Purdue (10/16/21) TFL: 1, 2X, last vs. Colorado State (9/25/21) Sack: 1 vs. Colorado State (9/25/21) QH: 1 vs. Purdue (10/16/21)

Tyler Linderbaum (Jr.)

Tackles: 1, 3X, last at Penn State (11/21/20) Solo: 1, 3X, last at Penn State (11/21/20)

Henry Marchese (Sr.) Tackles: 2 at Wisconsin (10/30/21) Solo: 1 at Wisconsin (10/30/21)

Asst: 1, 4X, last at Wisconsin (10/30/21)

Kaevon Merriweather (Jr.) Tackles: 5, 2X, last vs. Northwestern (10/31/20) Solo: 4, 2X, last vs. Purdue (10/16/21) Asst: 3, 2X, last vs. Northwestern (10/31/20) INT: 1 at Maryland (10/1/21) PB: 1, 4X, last at Iowa State (9/11/21)

Riley Moss (Sr.)

Tackles: 9 vs. Northwestern (10/31/20) Solo: 7, 2X, last at lowa State (9/11/21) Asst: 3 at Illinois (12/5/20) TFL: 1, 3X, last at Maryland (10/1/21) INT: 2, 2X, last vs. Indiana (9/4/21) PB: 2, 2X, last vs. Indiana (9/4/21) INT TD: 2 vs. Indiana (9/4/21) FR: 1 vs. Kent State (9/18/21)

Monte Pottebaum (Jr.) Tackles: 1 at Illinois (12/5/20) Solo: 1 at Illinois (12/5/20)

Chris Reames (RS Fr.) QH: 1 vs. Colorado State (9/25/21)

Terry Roberts (Jr.)

Tackles: 5, 2X, last vs. Purdue (10/16/21) Solo: 4, 2X, last vs. Purdue (10/16/21) Asst: 2, 3X, last vs. Michigan State (11/7/20) INT: 1 at Maryland (10/1/21) FR: 1, 2X, last vs. Nebraska (11/27/20) PB: 1, 3X, last vs. Purdue (10/16/21)

Quinn Schulte (So.)

Tackles: 2 at Minnesota (11/13/20) Solo: 2 at Minnesota (11/13/20) INT: 1 at Maryland (10/1/21)





33 Bowl Games 11 Big Ten Championships 29 Consensus All-America Honors 17 CFB Hall of Fame Inductees

Noah Shannon (Jr.)

Tackles: 6 vs. Purdue (10/16/21) Solo: 4 at Wisconsin (10/30/21) Asst: 4 vs. Penn State (10/9/21) Sack: 0.5 at Purdue (10/24/20) TFL: 0.5 at Purdue (10/24/20) FF: 1 vs. Rutgers (9/7/19) FR: 1 vs. Rutgers (9/7/19) PB: 1 at Penn State (11/21/20) QH: 1, 2X, last at Iowa State (9/11/21)

Caleb Shudak (Sr.)

Tackles: 1, 2X, last vs. Minnesota (11/16/19) Solo: 1, 2X, last vs. Minnesota (11/16/19)

Austin Spiewak (Sr.)

Tackles: 1 at Illinois (12/5/20) Solo: 1 at Illinois (12/5/20)

Louie Stec (So.)

Tackles: 1, 3X, last at Maryland (10/1/21) Solo: 1, 2X, last vs. Kent State (9/18/21) Asst: 1 at Maryland (10/1/21) TFL: 1 at Iowa State (9/11/21)

Mike Timm (Jr.)

Tackles: 3 vs. Michigan State (11/7/20) Solo: 2 vs. Michigan State (11/7/20) Asst: 1 vs. Michigan State (11/7/20)

Tyrone Tracy, Jr. (Jr.)

Tacklles: 1 at Michigan (10/5/19) Solo: 1 at Michigan (10/5/19)

Lukas Van Ness (RS Fr.)

Tackles: 7 vs. Kent State (9/18/21) Solo: 2 vs. Colorado State (9/25/21) Asst: 6 vs. Kent State (9/18/21) Sack: 2.0 vs. Kent State (9/18/21) TFL: 2.5 vs. Kent State (9/18/21) PB: 1 at Iowa State (9/11/21) QH: 1, 2X, last vs. Purdue (10/16/21)

Zach VanValkenburg (Sr.)

Tackles: 7 vs. Northwestern (10/31/20) Solo: 5 at Iowa State (9/11/21) Asst: 5 vs. Northwestern (10/31/20) Sack: 3.0 at Minnesota (11/13/20) TFL: 3.0 at Minnesota (11/13/20) FF: 1 vs. Northwestern (10/31/20) FR: 2 at Penn State (11/21/20) QH: 2 vs. Indiana (9/4/21)

John Waggoner (Jr.)

Tackles: 4, 2X, last vs. Purdue (10/16/21) Solo: 2, 4X, last vs. Purdue (10/16/21) Asst: 2, 3X, last vs. Purdue (10/16/21) TFL: 1.5 vs. Indiana (9/4/21) Sack: 1, 3X, last vs. Colorado State (9/25/21) QH: 1, 2X, last vs. Indiana (9/4/21) PB: 2 at Iowa State (9/11/21)

Gavin Williams (RS Fr.)

Tackles: 1 at Maryland (10/1/21) Solo: 1 at Maryland (10/1/21)

Xavier Williams (Sr.)

Tackles: 2 at Maryland (10/1/21) Asst: 2 at Maryland (10/1/21)

PUNT RETURNS

Max Cooper (Sr.)

Returns: 2 vs. USC, 12/27/19 Yards: 16 vs. Illinois (11/23/19) Long: 16 vs. Illinois (11/23/19)

Charlie Jones (Sr.)

Returns: 5 vs. Michigan State (11/7/20) Yards: 105 vs. Michigan State (11/7/20) Long: 54 vs. Michigan State (11/7/20) TD: 1 vs. Michigan State (11/7/20)

Nico Ragaini (Jr.)

Returns: 4 at Michigan (10/5/19) Yards: 54 at Michigan (10/5/19) Long: 17 at Michigan (10/5/19)

KICKOFF RETURNS

Cooper DeJean (Fr.)

Returns: 1 at Wisconsin (10/30/21) Yards: 20 at Wisconsin (10/30/21) Long: 20 at Wisconsin (10/30/21)

Charlie Jones (Sr.)

Returns: 2, 5X, last vs. Purdue (10/16/21) Yards: 60 at Wisconsin (10/30/21) Long: 44 at Wisconsin (10/30/21)

Ivory Kelly-Martin (Sr.) Returns: 3, 3X, last at Wisconsin (11/11/17) Yards: 67, 2X, last vs. Purdue (10/16/21) Long: 67 vs. Purdue (10/16/21)

Sam LaPorta (Jr.) Returns: 1, 2X, last vs. Nebraska (11/27/20)

Monte Pottebaum (Jr.)

Returns: 1 at Nebraska (11/29/19) Yards: 10 at Nebraska (11/29/19) Long: 10 at Nebraska (11/29/19)

Gavin Williams (RS Fr.)

Returns: 1 at Wisconsin (10/30/21) Yards: 18 at Wisconsin (10/30/21) Long: 18 at Wisconsin (10/30/21)

SPECIALISTS

Ryan Gersonde (Sr.)

Punts: 5, 2X, last vs. Minnesota (10/28/17) Yards: 263 at Northwestern (10/21/17) Avg.: 52.6 at Northwestern (10/21/17) Long: 61 at Northwestern (10/21/17)

Caleb Shudak (Sr.)

PATs: 6 at Maryland (10/1/21) PAT Attempts: 6 at Maryland (10/1/21) FG: 3, 2X, last vs. Penn State (10/9/21) FGA: 3, 3X, last vs. Penn State (10/9/21) Long: 51 at Iowa State (9/11/21)

Tory Taylor (So.)

Punts: 9 vs. Penn State (10/9/21) Yards: 409 at Iowa State (9/11/21) Avg. 51.1 at Iowa State (9/11/21) Long: 69 at Iowa State (9/11/21)



33 Bowl Games 11 Big Ten Championships 29 Consensus All-America Honors 17 CFB Hall of Fame Inductees

A FOO

	ST POINTS 63 at Illinois	11 17 10
1. 2.	62 vs. North Texas	
2.	62 vs. Northwestern	
4.	59 vs. Western Michigan	
	59 vs. Northwestern	11-10-01
6.	57 vs. Akron	
7.	56 at Nebraska	
	56 vs. Ball State 56 vs. Buffalo	
	50 vs. Bullalo	9-0-05
FEW	EST POINTS ALLOWED	
1.	0 at Northwestern	10-26-19
	0 vs. Rutgers	
	0 at Illinois	
	0 vs. Maryland 0 at Illinois	
	0 vs. Ball State	
	0 vs. Minnesota	
	0 at Minnesota	
	0 vs. Florida International	
	0 vs. Syracuse	
	0 vs. Ball State	
	0 vs. Kent State 0 vs. Northern Illinois	
	0 vs. Northern minois	9-18-99
MO	ST FIRST DOWNS	
1.	30 vs. Middle Tennessee	
2	30 vs. Kent State	
3.	29 at Iowa State	
	29 vs. Indiana 29 vs. Indiana	
6.	28 vs. North Texas	
0.	28 at Purdue	11-9-13
	28 vs. Louisiana-Monroe	9-24-11
	28 vs. Ball State	
	28 at Indiana	
	28 vs. Minnesota 28 vs. Buffalo	
	28 vs. Bullalo	9-0-05
FEW	EST FIRST DOWNS ALLOWED	
1.	5 vs. Rutgers	
3.	5 vs. Syracuse	9-8-07
5.	6 vs. Eastern Illinois	9-4-10
5.	6 at Minnesota	9-4-10 11-22-08
	6 at Minnesota 6 vs. Penn State	9-4-10 11-22-08 10-23-04
6. 7.	6 at Minnesota	9-4-10 11-22-08 10-23-04 10-20-18
6. 7.	6 at Minnesota 6 vs. Penn State 7 vs. Maryland 8 vs. Ball State 8 vs. Arizona	9-4-10 11-22-08 10-23-04 10-20-18 9-26-10 9-19-09
6.	6 at Minnesota 6 vs. Penn State 7 vs. Maryland 8 vs. Ball State 8 vs. Arizona 9 at Purdue.	9-4-10 11-22-08 10-23-04 10-20-18 9-26-10 9-19-09 9-27-14
6. 7.	6 at Minnesota 6 vs. Penn State 7 vs. Maryland 8 vs. Ball State 8 vs. Arizona 9 at Purdue 9 vs. Western Michigan	9-4-10 11-22-08 10-23-04 10-20-18 9-26-10 9-19-09 9-27-14 9-21-13
6. 7.	6 at Minnesota 6 vs. Penn State 7 vs. Maryland 8 vs. Ball State 9 vs. Arizona 9 at Purdue. 9 vs. Western Michigan 9 vs. Georgia Tech	9-4-10 11-22-08 10-23-04 10-20-18 9-26-10 9-19-09 9-27-14 9-21-13 1-5-10
6. 7.	6 at Minnesota 6 vs. Penn State 7 vs. Maryland 8 vs. Ball State 8 vs. Arizona 9 at Purdue 9 vs. Western Michigan	9-4-10 11-22-08 10-23-04 10-20-18 9-26-10 9-19-09 9-27-14 9-21-13 1-5-10
6. 7. 9.	6 at Minnesota 6 vs. Penn State 7 vs. Maryland 8 vs. Ball State 9 at Purdue 9 st. Western Michigan 9 vs. Western Michigan 9 vs. Georgia Tech 9 vs. Penn State ST RUSHING ATTEMPTS	9-4-10 11-22-08 10-23-04 10-20-18 9-26-10 9-26-10 9-27-14 9-27-14 9-21-13 1-5-10 10-25-03
6. 7. 9.	6 at Minnesota 6 vs. Penn State	9-4-10 10-22-08 10-23-04 10-20-18 9-26-10 9-27-14 9-27-14 9-21-13 1-5-10 10-25-03
6. 7. 9. MO 1.	6 at Minnesota 6 vs. Penn State	9-4-10 11-22-08 10-20-18 9-26-10 9-27-14 9-27-14 9-27-13 15-10 10-25-03 9-14-13 9-4-04
6. 7. 9.	6 at Minnesota 6 vs. Penn State	9-4-10 11-22-08 10-20-18 9-26-10 9-19-09 9-27-14 9-21-13 10-25-03 9-14-13 9-4-04 9-16-17
6. 7. 9. MO ³ 1. 3.	6 at Minnesota 6 vs. Penn State 7 vs. Maryland 8 vs. Ball State 9 at Purdue 9 vs. Western Michigan 9 vs. Georgia Tech 9 vs. Georgia Tech 9 vs. Penn State 5T RUSHING ATTEMPTS 60 at Iowa State 60 vs. Kent State	9-4-10 11-22-08 10-23-04 10-20-18 9-26-10 9-19-09 9-27-14 9-21-13 1-5-10 10-25-03 9-14-13 9-4-04 9-4-04 9-46-17 11-10-01
6. 7. 9. MO 1.	6 at Minnesota 6 vs. Penn State	9-4-10 10-22-08 10-23-04 10-20-18 9-26-10 9-27-14 9-27-13 9-21-13 1-5-10 10-25-03 9-14-13 9-14-13 9-4-04 9-16-17 11-10-01 9-21-13
6. 7. 9. MO 1. 3. 5. 7.	6 at Minnesota 6 vs. Penn State	9-4-10 11-22-08 10-20-18 9-26-10 9-27-14 9-27-14 9-27-14 9-27-13 15-510 10-25-03 9-14-13 9-14-13 9-16-17 11-10-01 9-7-13 9-7-13 11-16-02
6. 7. 9. MO 1. 3. 5. 7. 8.	6 at Minnesota 6 vs. Penn State	9-4-10 1-22-08 10-20-18 9-26-10 9-19-09 9-27-14 9-21-13 1-5-10 10-25-03 9-14-13 9-4-04 9-4-04 9-16-17 11-10-01 9-21-13 9-7-13 9-7-13 11-16-02 11-15-14
6. 7. 9. MO 1. 3. 5. 7.	6 at Minnesota 6 vs. Penn State	9-4-10 11-22-08 10-23-04 10-20-18 9-26-10 9-19-09 9-27-14 9-21-13 15-10 10-25-03 9-14-13 9-4-04 9-16-17 11-10-01 9-21-13 9-7-13 11-16-02 11-15-14 10-15-16
6. 7. 9. MO : 1. 3. 5. 7. 8. 9.	6 at Minnesota 6 vs. Penn State	9-4-10 11-22-08 10-20-18 9-26-10 9-26-10 9-27-14 9-21-13 15-510 10-25-03 9-14-13 9-4-04 9-16-17 11-10-01 9-21-13 9-7-13 9-7-13 11-16-02 11-15-16 10-15-16 11-17-01
6. 7. 9. MO 1. 3. 5. 7. 8.	6 at Minnesota 6 vs. Penn State	9-4-10 11-22-08 10-20-18 9-26-10 9-26-10 9-27-14 9-21-13 15-510 10-25-03 9-14-13 9-4-04 9-16-17 11-10-01 9-7-13 11-16-02 11-15-14 10-15-16 11-17-01 10-20-18
6. 7. 9. MO ⁰ 1. 3. 5. 7. 8. 9. 111.	6 at Minnesota 6 vs. Penn State	9-4-10 11-22-08 10-20-18 9-26-10 9-26-10 9-27-14 9-21-13 15-510 10-25-03 9-14-13 9-4-04 9-16-17 11-10-01 9-7-13 11-16-02 11-15-14 10-15-16 11-17-01 10-20-18
6. 7. 9. 1. 3. 5. 7. 8. 9. 11. FEW	6 at Minnesota 6 vs. Penn State	9-4-10 11-22-08 10-20-18 9-26-10 9-26-10 9-27-14 9-27-14 9-21-13 1-5-10 10-25-03 9-14-13 9-4-04 9-14-13 9-4-04 9-16-17 11-10-01 9-21-13 9-7-13 11-16-02 11-15-16 11-17-01 10-20-18 11-9-13
6. 7. 9. MO ⁰ 1. 3. 5. 7. 8. 9. 111.	6 at Minnesota 6 vs. Penn State	9-4-10 10-22-08 9-26-10 9-26-10 9-27-14 9-21-13 9-21-13 9-21-13 9-14-13 9-14-13 9-14-13 9-16-17 11-10-01 9-21-13 9-7-13 9-7-13 11-15-14 10-15-16 11-17-01 10-20-18 10-9-13
6. 7. 9. 9. 10. 1. 3. 5. 7. 8. 9. 111. FEW	6 at Minnesota 6 vs. Penn State	9-4-10 1-22-08 10-20-18 9-26-10 9-19-09 9-27-14 9-21-13 1-5-10 10-25-03 9-14-13 9-4-04 9-4-04 9-16-17 11-10-01 9-21-13 9-7-13 11-16-01 11-15-14 10-15-16 11-17-01 10-9-13 11-9-13
6. 7. 9. 9. 10. 1. 3. 5. 7. 8. 9. 111. FEW	6 at Minnesota 6 vs. Penn State	9-4-10 1-22-08 10-20-18 9-26-10 9-19-09 9-27-14 9-21-13 1-5-10 10-25-03 9-14-13 9-4-04 9-16-17 11-10-01 9-21-13 9-7-13 11-16-02 11-15-14 10-15-16 11-9-13 11-9-13 9-16-17 9-7-02
6. 7. 9. 1. 3. 5. 7. 8. 9. 11. FEW 1.	6 at Minnesota 6 vs. Penn State	9-4-10 11-22-08 10-20-18 9-26-10 9-26-10 9-27-14 9-21-13 15-510 10-25-03 9-14-13 9-4-04 9-16-17 11-10-01 9-21-13 9-7-13 11-15-16 11-17-01 10-20-18 11-9-13 10-1-21 9-16-17 9-16-17 9-10-19-19
6. 7. 9. MO ⁰ 1. 3. 5. 7. 8. 9. 111. FEW 1.	6 at Minnesota 6 vs. Penn State	9-4-10 1-22-08 10-20-18 9-26-10 9-19-09 9-27-14 9-21-13 9-21-13 9-14-13 9-4-04 9-4-04 9-16-17 9-21-13 9-7-13 11-16-01 11-15-16 11-15-16 11-9-13 9-16-17 9-16-17 9-7-02 9-10-19-19 9-14-19
6. 7. 9. MO 1. 3. 5. 7. 8. 9. 11. FEW 1. 4. 6.	6 at Minnesota 6 vs. Penn State	9-4-10 1-22-08 10-20-18 9-26-10 9-19-09 9-27-14 9-21-13 1-5-10 10-25-03 9-14-13 9-4-04 9-16-17 9-7-13 11-10-01 9-7-13 11-15-14 10-15-16 11-17-01 9-13 9-16-17 9-7-02 9-14-19 9-7-02 9-7-02 9-14-19 9-14-19 9-4-05
6. 7. 9. 1. 3. 5. 7. 8. 9. 11. FEW 1.	6 at Minnesota 6 vs. Penn State	9-4-10 1-22-08 10-20-18 9-26-10 9-27-14 9-27-14 9-27-13 9-27-13 9-14-13 9-14-13 9-4-04 9-21-13 9-7-13 11-16-02 11-15-16 11-17-01 9-7-13 9-7-13 9-7-13 9-7-13 9-7-13 9-7-13 9-7-10 9-7-02 9-7-02 9-7-02 9-7-02 9-7-02 9-7-02 9-714-19 9-21-13
6. 7. 9. MO 1. 3. 5. 7. 8. 9. 11. FEW 1. 4. 6.	6 at Minnesota	9-4-10 11-22-08 10-20-18 9-26-10 9-26-10 9-27-14 9-21-13 1-5-10 10-25-03 9-14-13 9-4-04 9-14-13 9-4-04 9-21-13 9-7-13 11-16-02 11-15-16 11-17-01 9-21-33 9-16-17 9-16-17 9-16-17 9-16-17 9-16-17 9-16-17 9-16-17 9-16-17 9-16-17 9-16-17 9-16-17 9-16-17 9-16-17 9-16-17 9-16-17 9-16-17 9-16-17 9-16-17 9-16-17 9-16-17 9-16-17 9-16-17 9-16-17 9-16-17 9-16-17 9-16-17 9-16-17 9-16-17 9-16-17 9-16-17 9-16-17 9-16-17 9-16-17 9-16-17 9-16-17 9-16-17 9-16-17 9-16-17 9-16-17 9-16-17 9-16-17 9-16-17 9-16-17 9-16-17 9-16-17 9-16-17 9-16-17 9-16-17 9-16-17 9-16-17 9-16-17 9-16-17 9-16-17 9-16-17 9-16-17 9-16-17 9-16-17 9-16-17 9-16-17 9-16-17 9-16-17 9-16-17 9-16-17 9-16-17 9-16-17 9-16-17 9-16-17 9-16-17 9-16-17 9-16-17 9-16-17 9-16-17 9-16-17 9-16-17 9-16-17 9-16-17 9-16-17 9-16-17 9-16-17 9-16-17 9-16-17 9-16-17 9-16-17 9-16-17 9-16-17 9-16-17 9-16-17 9-16-17 9-16-17 9-16-17 9-16-17 9-16-17 9-16-17 9-16-17 9-16-17 9-16-17 9-16-17 9-16-17 9-16-17 9-16-17 9-16-17 9-16-17 9-16-17 9-16-17 9-16-17 9-16-17 9-16-17 9-16-17 9-16-17 9-16-17 9-16-17 9-16-17 9-16-17 9-16-17 9-16-17 9-16-17 9-16-17 9-16-17 9-16-17 9-16-17 9-16-17 9-16-17 9-16-17 9-16-17 9-16-17 9-16-17 9-16-17 9-16-17 9-16-17 9-16-17 9-16-17 9-16-17 9-16-17 9-16-17 9-16-17 9-16-17 9-16-17 9-16-17 9-16-17 9-16-17 9-16-17 9-16-17 9-16-17 9-16-17 9-16-17 9-16-17 9-16-17 9-16-17 9-16-17 9-16-17 9-16-17 9-1
6. 7. 9. MO 1. 3. 5. 7. 8. 9. 11. FEW 1. 4. 6.	6 at Minnesota 6 vs. Penn State	9-4-10 1-22-08 10-20-18 9-26-10 9-19-09 9-27-14 9-21-13 1-5-10 10-25-03 9-14-13 9-4-04 9-16-17 9-16-17 11-10-01 9-21-13 11-16-02 11-15-16 11-17-01 9-16-17 9-16-17 9-16-17 9-16-17 9-7-02 10-9-19 9-14-19 9-14-19 9-21-13 9-21-03 9-21-03 9-21-03 9-26-02

MOST RUSHING YARDS 376 vs. Akron8-31-02 1. 365 at Purdue......10-15-16 2. 365 vs. Minnesota.....11-16-02 4 351 vs. Middle Tennessee9-28-19 5. 6. 304 at Illinois.....11-15-14 7. 8. 9. 300 vs. Utah State9-21-02

FEWEST RUSHING YARDS ALLOWED

1.	-13 vs. Kent State	9-4-04
2.	6 vs. Northern Iowa	9-15-18
3.	7 at Minnesota	11-22-08
4.	10 vs. Montana	9-2-06
5.	14 vs. Miami (Ohio)	9-7-02
6.	19 vs. Iowa State	9-8-18
	19 vs. Wisconsin	
8.	22 vs. USC	12-27-19

MOST PASSES ATTEMPTED

1	61 vs. Indiana	10-23-99
2.	56 at Maryland	10-18-14
3.	55 vs. Ball State	9-6-14
	55 vs. Florida	1-1-06
5.	50 at Penn State	10-27-18
6.	51 vs. Northwestern	10-31-20
	51 vs. Minnesota	11-20-99
8.	48 vs. Pittsburgh	9-17-11
9.	47 vs. Michigan State	11-12-11
10.	46 vs. Michigan State	
	46 vs. Purdue	11-6-04

MOST PASSES COMPLETED

1.	36 vs. Indiana	
2.	35 vs. Ball State	
3.	32 at Maryland	
	32 vs. Florida	1-1-06
5.	31 vs. Northern Iowa	
	31 vs. Pittsburgh	9-17-11
7.	30 vs. Indiana	9-30-00
8.	29 vs. Ohio State	
9.	28 vs. Minnesota	

FEWEST PASSES ATT., OPPONENT 1

1.	9 by Georgia Tech	
2.	10 by Northwestern	10-27-12
3.	13 by Nebraska	9-23-00
	13 by Iowa State	9-11-99
5.	14 by Wisconsin	11-22-14
	14 by Minnesota	11-8-14
	14 by Northwestern	10-26-13
	14 by Nebraska	11-23-12
9.	15 by Nebraska	9-4-99
10.	16 by Maryland	
	16 by Northern Illinois	9-1-12
	16 by Wisconsin	11-13-99
	•	

FEWEST PASSES COMP., OPPONENT

1.	2 by Georgia Tech	1-5-10
2.	6 by Maryland	
	6 by Northern Illinois	
	6 by Iowa State	9-11-99
5.	7 by LSU	1-1-14
	7 by Indiana	
	7 by Northwestern	
	7 by Syracuse	
	7 by Buffalo	
10.	8 by Nebraska	
	8 by Ball State	
12.	9 by Minnesota	
	9 by Northwestern	
	9 by Maine	
	9 by Penn State	
	9 by Minnesota	

MOST PASSING YARDS			
1.	426 vs. Indiana		
2.	399 vs. Pittsburgh		
3.	380 vs. Indiana		
4.	377 vs. Minnesota		
5.	364 at Minnesota		
6.	357 vs. Purdue	10-8-0	

FEWEST PASSING YARDS ALLOWED

1.	12 vs. Georgia Tech	1-5-10
2.	47 vs. Rutgers	9-7-19
	47 vs. Maryland	10-20-18
4.	54 vs. Northern Illinois	9-1-12
5.	56 vs. Ball State	9-26-10
6.	58 vs. Buffalo	9-6-03
7.	63 vs. Nebraska	11-23-12
8.	72 at Purdue	9-27-14
9.	73 vs. Minnesota	11-20-04
10.	74 vs. Maryland	
11.	75 vs. Northwestern	
12.	79 vs. Syracuse	9-8-07
13.	82 at Illinois	

MOST TOTAL OFFENSE

1.	644 vs. Middle Tennessee	9-28-19
2.	613 vs. Minnesota	
3.	602 vs. Northwestern	
4.	593 vs. Akron	
5.	587 at Illinois	
6.	562 vs. Ball State	
7.	552 vs. Indiana	
8.	546 at Minnesota	
9.	545 vs. Northern Iowa	

FEWEST TOTAL YARDS ALLOWED

1.	103 vs. Syracuse	
2.		
3.	112 vs. Ball State	9-26-10
4.	115 vs. Maryland	
5.	125 vs. Rutgers	
6.	134 at Minnesota	
7.	144 vs. Montana	
	144 vs. Ball State	9-3-05

PUNTING AVERAGE (MIN. OF 4)

F OIN		
1.	53.0 at Northwestern	10-21-17
2.	51.5 vs. Western Michigan	9-9-00
3.	51.1 at Iowa State	9-11-21
4.	51.0 vs. Arizona	9-19-09
5.	50.2 vs. Penn State	11-4-00
6.	50.0 vs. Wisconsin	11-13-99
7.	49.5 vs. Indiana	9-4-21
8.	49.2 vs. LSU	1-1-05
9.	49.0 at Wisconsin	10-30-21
	49.0 vs. Northwestern	10-31-20
	49.0 vs. Miami (Ohio)	9-7-02
	()	

MOST TIME OF POSSESION

1.	41:53 vs. Kent State	9-4-04
2.	40:55 vs. Maryland	
3.	40:45 vs. North Texas	
4.	39:00 at Maryland	10-1-21
5.	38:42 vs. Northern Illinois	
6.	38:27 vs. Michigan	
7.	38:18 vs. Missouri State	
8.	38:07 at Indiana	
9.	38:03 at Iowa State	9-14-13
10.	37:56 vs. Arizona	9-19-09
11.	37:38 vs. Rutgers	
12.	37:37 at Minnesota	
13.	37:36 vs. Nebraska	11-28-14

Bold denotes 2021





#17 INDIANA (0-1, 0-1) vs. #18 IOWA (1-0, 1-0)

			SATURE	DAY, SEPT	. 4 2021 DL	IKE SLATER FIELD AT KINNICK STADIUM
	1	2	3	4	FINAL	
#17 INDIANA	3	0	3	0	6	TEN
#18 IOWA	14	17	0	3	34	

ATTENDANCE: 68,166 TEMPERATURE: 72 DEGREES TIME OF GAME: 3:14

IOWA NOTES

lowa extended its winning streak to seven games. Iowa has outscored its last seven opponents, 248-89, averaging 35.4 points per game of-fensively and allowing 12.7 ppg during the winning streak.

The 34 points scored are the most in a Big Ten opener since scoring 42 at Penn State in 2002.

INDIVIDUAL NOTES

QB Spencer Petras is 91-158 (59.5) with 1,233 passing yards (176.1 ypg) during Iowa's seven-game winning streak. He has thrown eight touchdowns and two interceptions over the last seven games.

DB Riley Moss returned an interception 30 yards for a touchdown in the first quarter. Moss returned an interception 55 yards for a touchdown in the second quarter. The interceptions were No. 7 and 8 of his career. He has three career pick-sixes. Iowa has had at least one interception return for a touchdown in each of the last 14 seasons and 19 of the last 21.

DB Dane Belton recorded his first career interception.

QB Spencer Petras rushed for a touchdown in the second quarter. It was his fourth career rushing touchdown and the longest rushing touchdown of his career (9 yards).

Iowa had three offensive linemen make their first career start: LT Mason Richman, RG Justin Britt and RT Nick DeJong. Iowa DL John Waggoner and DL Logan Lee also made their first career starts. WR Charlie Jones made his first career start.

TE Sam LaPorta had a career-high 83 receiving yards.

Noah Shannon (4), John Waggoner (4), Jestin Jacobs (3), Logan Lee (3) and Ethan Hurkett (3) recorded career highs in tackles.

MISCELLANEOUS

Iowa has played 23 straight games without surrendering 25 points, the longest streak in the nation among Power 5 teams.

Iowa has won seven straight Big Ten games for the fifth time in the last 30 years. Iowa won eight straight conference games in 2015 and 2008, and seven straight in 2004 and 1991).

lowa has scored at least 25 points in each of its wins during its winning streak. It is the second time in school history lowa has scored 25 points or more in seven straight wins (2015, seven games).

Iowa and Indiana met as AP ranked opponents for the second time ever and the first time since 1991, when No. 10 Iowa defeated No. 25 Indiana, 38-21, at Kinnick Stadium.

SCORING SUMMARY

First Quarter

- IA -- Tyler Goodson, 56-yard rush (Shudak)
- IA -- Riley Moss, 30-yard INT (Shudak)
- IND -- Charles Campbell, 45-yard field goal

Second Quarter

- IA -- Spencer Petras, 9-yard rush (Shudak)
- IA -- Riley Moss, 55-yard INT (Shudak)
- IA -- Caleb Shudak, 41-yard field goal

Third Quarter

IND -- Charles Campbell, 41-yard field goal

Fouth Quarter

IA -- Caleb Shudak, 35-yard field goal

TEAM STATS

s iowa
s 18
ds 36-158
ds 145
t 13-28
64-303 Ge
. 6-49.5
st 2-2
rds 2-20
me 27:56

INDIVIDUAL LEADERS

RUSHING:

IND: Carr 19-57; Childers 1-14 IOWA: Goodson 19-99 1 TD; Kelly-Martin 8-44

PASSING:

IND: Penix 14-31-156 0 TD, 3 INT IOWA: Petras 13-27-145, 0 TD, 0 INT

RECEIVING:

IND: Fryfogle 5-84, Hendershot 3-26 IOWA: LaPorta 5-83, Ragaini 2-21, Tracy 2-15

TACKLES:

IND: Anderson 7, Kramer 7, Layne 6 IOWA: Benson 10, Campbell 6, Koerner 5





#10 IOWA (2-0) at #9 IOWA STATE (1-1)
SATURDAY, SEPT. 11 2021 JACK TRICE STADIUM

				SATURDAY, SEPT.		
	1	2	3	4	FINAL	
#10 IOWA	0	14	10	3	27	
#9 IOWA STATE	3	7	0	7	17	

ATTENDANCE: 61,500 TEMPERATURE: 92 DEGREES TIME OF GAME: 3:25

IOWA NOTES

lowa has won its last eight games. The Hawkeyes have outscored their last eight opponents, 275-106, averaging 34.3 points per game offensively and allowing 13.3 ppg during the winning streak. Iowa has scored at least 25 points in each win.

QB Spencer Petras has led Iowa to eight consecutive wins. Petras is 116-204 with 1,339 passing yards during Iowa's eight-game winning streak. He has thrown nine touchdowns and two interceptions over the last seven games.

WR Charlie Jones set career highs in receptions (2) and yards (36). His 26-yard touchdown reception in the second quarter was a career first.

DB Matt Hankins had two interceptions, the fourth and fifth of his career.

P Tory Taylor's 69-yard punt in the third quarter was a career long.

LB Jack Campbell returned a fumble six yards for his first career touchdown. The last time Iowa returned a fumble for a touchdown was 2018 (A.J. Epenesa at Illinois). The fumble was caused by Jestin Jacobs, the first of his career. Campbell matched his career high with eight touchdowns.

LB Seth Benson's third-quarter interception was the first of his career.

K Caleb Shudak's 51-yard field goal in the third quarter was a career long.

lowa had four takeaways today and zero turnovers. The last time lowa turned the ball over against lowa State was in 2015 (352 plays). Iowa has scored 37 points on seven turnovers this season.

lowa has won five straight games against ranked opponents dating back to 2019. The last time lowa won five straight against ranked opponents was a six-game stretch in 1960.

Today was lowa's highest ranked road win since defeating #5 Penn State, 21-10, in 2009.

lowa has won 13 straight non-conference games, including 10 regular season non-conference victories and three bowl wins. Iowa's last non-conference loss was at the 2017 Outback Bowl.

The Hawkeyes are 23-4 in their last 27 trophy games (includes bowl games) and 20-4 in their last 23 rivalry trophy games (Iowa State, Minnesota, Nebraska, Wisconsin). Iowa has won six straight against Iowa State, and five straight in Ames.

Iowa has won six straight in the series and five straight in Ames.

SCORING SUMMARY

First Quarter

ISU -- Connor Assalley, 23-yard field goal

Second Quarter

- IA -- Tylter Goodson, 4-yard rush (Shudak kick)
- IA -- Charlie Jones, 26-yard pass from Petras (Shudak)
- ISU -- Breece Hall, 4-yard rush (Mevis kick)

Third Quarter

- IA -- Jack Campbell, 6-yard fumble return (Shudak kick)
- IA -- Caleb Shudack, 51-yard field goal

Fouth Quarter

- IA -- Caleb Shudack, 22-yard field goal
- ISU -- Tarique Milton, 13-yard pass from Dekkers (Assalley kick)

IOWA	TEAM STATS	IOWA STATE
11	First Downs	21
39-67	Rushes-Yards	27-87
106	Passing Yards	252
11-21-0	Com-Att-Int	24-43-3
60-173	Total Offense	70-339
8-51.1	Punts-Avg.	7-42.3
0-0	Fumbles-Lost	1-1
5-50	Penalties-Yards	4-25
31:38	Possession Time	28:22

INDIVIDUAL LEADERS

RUSHING:

IOWA: Goodson 21-55 1 TD; Kelly-Martin 8-28 IOWA STATE: Hall 16-69 1 TD; Brock 3-15

PASSING:

IOWA: Petras 11--21-106, 1 TD, 0 INT IOWA STATE: Purdy 13-27-138 0 TD, 3 INT; Dekkers 11-16-114, 1 TD

RECEIVING:

IOWA: Jones 2-36 1TD; Tracy 2-12, Goodson 2-9 IOWA STATE: Kolar 4-34; Hall 4-24; Sanders 3-41

TACKLES:

IOWA: Campbell 8, Moss 8, VanValkenburg 6 IOWA STATE: Hummel 8, Rose 7, Petersen 7



EXALUMATOOTBALL

KENT STATE (1-2) at #5 IOWA (3-0)

I					SATU	RDAY, SEPT. 1	18, 2021 KINNICK STADIUM
I		1	2	3	4	FINAL	
I	KENT STATE	7	0	0	0	7	
I	#5 IOWA	9	7	7	7	30	

ATTENDANCE: 61,932 TEMPERATURE: 82 DEGREES TIME OF GAME: 3:04

IOWA NOTES

Iowa (3-0) defeated Kent State (1-2), 30-7, on Saturday at Kinnick Stadium.

lowa has won its last nine games. The Hawkeyes have outscored their last eight opponents, 305-113, averaging 33.9 points per game offensively and allowing 12.6 ppg during the winning streak. Iowa has scored at least 25 points in each win.

QB Spencer Petras has led Iowa to nine consecutive wins. He was 25-36 for 209 yards passing today. The 25 completions are one shy of matching a career-high. Petras is 141-240 with 1,548 passing yards during Iowa's nine-game winning streak. He has thrown 10 touch-downs and two interceptions over the last nine games.

RB Tyler Goodson rushed 22 times for a career-high 153 yards and a career-high three touchdowns, the third-multi-touchdown game of his career. The last Hawkeye to rush for three touchdowns in a single game was Akrum Wadley in 2017 vs. Nebraska. Goodson recorded his sixth career 100-yard rushing yard game, his first this season.

RB Tyler Goodson has 11 rushing touchdowns in the last nine games. Goodson is averaging 105.8 yards per game (5.4 per carry) during lowa's nine-game winning streak.

TE Sam LaPorta had a team and career-high seven receptions. La-Porta's second-quarter touchdown was the second touchdown of his career.

DB Riley Moss's fumble recovery in the endzone was the first fumble recovery of his career.

lowa's defense registered seven sacks against Kent State, its high total since registering seven sacks against Northwestern in 2000. Lukas Van Ness recorded a career high in sacks (2) and tackles (7). DE Joe Evans recorded career highs in sacks (2) and tackles (5).

LB Jack Campbell had a game and career-high 11 tackles. Campbell added half a sack and forced a fumble at the goal line that was recovered by DB Riley Moss.

MISCELLANEOUS

The Hawkeyes won their 300th game at Kinnick Stadium since the stadium opened in 1929. The first game played at Kinnick Stadium was Oct. 5, 1929, a 46-0 Hawkeye win against Monmouth. Iowa's 100th win at Kinnick was a 31-19 victory over Arizona on Oct. 4, 1969. The 200th win at Kinnick Stadium was a 44-19 victory against Miami, Ohio, on Sept. 8, 2001. Iowa is seventh Big Ten school to celebrate at least 300 wins in its home stadium.

Iowa's first-quarter safety was the first safety for the Hawkeyes since 2018 (at Penn State).

SCORING SUMMARY

First Quarter

- IA -- Safety, Iowa
- IA -- Tyler Goodson, 46-yard rush (Shudak kick) KSU -- K. Abram 23-yard pass from D. Crum (Glass kick)

Second Quarter

IA -- Sam LaPorta 5-yard pass from Petras (Shudak kick)

Third Quarter

IA -- Tyler Goodson, 35-yard rush (Shudak kick)

Fouth Quarter

IA -- Tyler Goodson, 2-yard rush (Shudak kick)

KENT STATE	TEAM STATS	IOWA
17	First Downs	21
41-79	Rushes-Yards	38-206
185	Passing Yards	212
16-23-0	Com-Att-Int	26-37-0
64-264	Total Offense	75-418
7-31.6	Punts-Avg.	5-47.6
1-1	Fumbles-Lost	2-1
6-47	Penalties-Yards	8-73
23:22	Possession Time	36:22

INDIVIDUAL LEADERS

RUSHING:

KENT STATE: Marquez Cooper 10-38; Bryan Bradford 8-28 IOWA: Tyler Goodson 22-153; Ivory Kelly-Martin 1-19

PASSING:

KENT STATE: Dustin Crum 16-23-185, 1 TD, 0 INT IOWA: Spencer Petras 25-36-209, 1 TD, 0 INT

RECEIVING:

KENT STATE: Keshunn Abram, 6-138, 1 TD; Nykeim Johnson 5-28 IOWA: Sam LaPorta 7-65 1 TD; Tyrone Tracy, Jr 5-43

TACKLES:

KENT STATE: Adin Huntington 7, Dean Clark 5, Keith Sherald 5 IOWA: Campbell 11, Jacobs 8, Jack Koerner 7, Lukas Van Ness 7



MA FOOTBALL

				COLO	ORADO	STATE (1	-3) at #5 IOWA (4-0)	
L	SATURDAY, SEPT. 25, 2021 KINNICK STADIUM							
Т		1	2	3	4	FINAL	ATTENDANCE: 65,456	
Т	COLORADO STATE	0	14	0	0	14	TEMPERATURE: 71 DEGREES	
Т	#5 IOWA	0	7	14	3	24	TIME OF GAME: 3:13	

IOWA NOTES

lowa has won its last 10 games. The Hawkeyes have outscored their last 10 opponents, 329-127, averaging 32.9 points per game offensively and allowing 12.7 ppg during the winning streak.

INDIVIDUAL NOTES

QB Spencer Petras has led Iowa to 10 consecutive wins. He was 15-23 for 224 yards passing today. Petras is 156-263 with 1,772 passing yards during Iowa's 10-game winning streak. He has thrown 12 touch-downs and three interceptions over the last 10 games.

LB Jack Campbell had a career-high 18 tackles, the most by a Hawkeye since Anthony Hitchens had 19 tackles against Iowa State in 2012. It is his second straight week setting a career high in tackles. He had 11 against Kent State in Week 3. Campbell added two pass breakups and recovered a fumble that led to Iowa's game-tying touchdown.

Yahya Black (4), Noah Shannon (4) and Jestin Jacobs (8) tied their career highs in tackles. Logan Lee had a career-best five tackles.

WR Tyrone Tracy's rushing touchdown in the third quarter was the second rushing touchdown of his career (vs. USC at 2019 Holiday Bowl).

Two true freshmen made their first career starts today. OL Connor Colby started at RG. WR Keagan Johnson started at wide receiver. Colby is the first true freshman offensive lineman to start since Tristan Wirfs in 2017. Johnson is the first true freshman wide receiver to start since Ihmir Smith-Marsette in 2017.

WR Keagan Johnson's first career reception was a 43-yard touchdown from QB Spencer Petras. Johnson finished the game with two receptions for 92 yards and a touchdown.

Since 1999, Kirk Ferentz's first year as Iowa head coach, 30 true freshmen have started for the Hawkeyes.

lowa outscored Colorado State, 14-0, in the third quarter and has outscored its four opponents, 31-3, this season in the third quarter.

lowa scored a touchdown off of one takeaway today and has scored 51 points on nine takeaways this season.

lowa has won 15 straight nonconference games, including 12 regular season non-conference victories and three bowl wins. Iowa's last non-conference loss was at the 2017 Outback Bowl. The 15-game nonconference win streak is the longest in the nation.

Iowa has played 26 straight games without surrendering 25 points, the longest streak in the nation among Power 5 teams.

SCORING SUMMARY

First Quarter

IA -- Keagan Johnson, 43-yard pass from Petras (Shudak kick)

Second Quarter

CSU -- Todd Centeio, 10-yard touchdown rush (Camper kick) CSU -- Gary Williams, 3-yard pass from Centeio (Camper kick)

Third Quarter

IA -- Tyrone Tracy, 6-yard rush (Shudak kick) IA -- Sam LaPorta, 27-yard pass from Petras (Shudak kick)

Fouth Quarter

IA -- Caleb Shudak, 45-yard field goal

COLORADO STATE	TEAM STATS	IOWA
12	First Downs	12
48-95	Rushes-Yards	32-54
155	Passing Yards	224
16-30-0	Com-Att-Int	15-23-1
78-250	Total Offense	55-278
7-51.1	Punts-Avg.	8-43.5
2-1	Fumbles-Lost	1-0
7-54	Penalties-Yards	2-20
31:18	Possession Time	28:40

INDIVIDUAL LEADERS

RUSHING:

COLORADO STATE: Vivens 17-45; Centeio 17-19 IOWA: Goodson 18-57; Bruce 1-13; Tracy 2-10 1 TD

PASSING:

COLORADO STATE: Todd Centeio 16-30-155, 1 TD, 0 INT IOWA: Spencer Petras 15-23-224, 2 TD, 1 INT

RECEIVING:

COLORADO STATE: Trey McBride 6-59; E.J. Scott 2-51 IOWA: S. LaPorta 4-45 1 TD; T. Goodson 4-34; K. Johnson 2-92 1 TD

TACKLES:

COLORADO STATE: Patchan 7, D. Jackson 6, Howell 6 IOWA: Campbell 18, Benson 11, Jacobs 8, Hankins 8



#5 IOWA (5-0, 2-0) at MARYLAND (4-1, 1-1)

		FRIDAY, OCT. 1, 2021 MARYLAND STADIUM				
	1	2	3	4	FINAL	
#5 IOWA	3	31	10	7	51	
MARYLAND	7	0	7	0	14	

ATTENDANCE: 45,527 TEMPERATURE: 60 DEGREES TIME OF GAME: 3:37

IOWA NOTES

lowa has won 11 consecutive games. The Hawkeyes have outscored their last 11 opponents, 380-141, averaging 34.5 points per game offensively and allowing 12.8 ppg during the winning streak. Iowa has won 11 straight for the first time since opening the 2015 season with 12 straight wins. Iowa reached the Big Ten Championship game and accepted an invitation to the 2016 Rose Bowl game.

INDIVIDUAL NOTES

QB Spencer Petras improved to 11-2 as Iowa's starting quarterback, matching the best winning percentage by a starting quarterback in program history (Brad Banks, 11-2, .846).

QB Spencer Petras has led Iowa to 11 consecutive wins. He was 21-30 for 259 yards passing Friday. He matched his career-high with three touchdown passes and set a career-high with two touchdown rushes. Petras is 177-293 with 2,031 passing yards during Iowa's 11-game winning streak. He has thrown 15 touchdowns and three interceptions over the last 11 games.

QB Spencer Petras had two 1-yard touchdown rushes in the second quarter. He has three rushing touchdowns this season, five in his career (1, 3, 9, 1, 1). Friday was his first career multi-touchdown game. Petras is the first Iowa quarterback with multiple passing touchdowns and multiple rushing touchdowns in a single same game since Brad Banks in 2002 at Minnesota.

QB Spencer Petras connected with RB Tyler Goodson for a 67-yard touchdown in the third quarter. It was a career-long pass for Petras and a career-long reception for Goodson.

lowa scored 31 points in the second quarter, the most points scored in a single quarter since scoring 37 in the first quarter against Akron on Aug. 31, 2002. The 31 points scored in a Big Ten game are the most by a Hawkeye team since putting up 35 points on Illinois in the first quarter in 1985.

Six different Hawkeyes intercepted a pass Friday, tying a school record for most players with an interception in a single game (vs. Wisconsin in 1982). The six interceptions are the most in a game since Iowa had a school-record seven interceptions vs. Wisconsin in 1982. Iowa leads the Big Ten with 12 interceptions. Iowa has 76 interception since 2017, more than any team in the country.

Iowa had seven takeaways, its most in a single game single game since 1987 against Northwestern (8). The Hawkeye defense has scored 20 points this season (3 TDs and 1 safety).

lowa scored points following its first four takeaways, turning the four takeaways into 24 points. The Hawkeyes have scored 75 points on 16 takeaways this season.

SCORING SUMMARY

First Quarter

IA -- Caleb Shudak, 41-yard field goal

MD -- C. Okonkwo 9-yard pass from Tagovailoa (Petrino kick)

Second Quarter

- IA -- Spencer Petras, 1-yard rush (Shudak kick)
- IA -- Arland Bruce, 8-yard pass from Petras (Shudak kick)
- IA -- Spencer Petras, 1-yard rush (Shudak kick)
- IA -- Monte Pottebaum, 2-yard rush (Shudak kick)
- IA -- Caleb Shudak, 38-yard field goal

Third Quarter

- IA -- Tyler Goodson, 67-yard pass from Petras (Shudak kick)
- IA -- Caleb Shudak, 32-yard field goal
- MD -- R. Jarrett, 7-yard pass from Tagovailoa (Petrino kick)

Fouth Quarter

IA -- Tyron Tracy, 7-yard pass from Petras (Shudak kick)

TEAM STATS							
IOWA	TEAM STATS	MARYLAND					
24	First Downs	14					
42-145	Rushes-Yards	17-97					
283	Passing Yards	174					
23-38-0	Com-Att-Int	21-37-6					
80-428	Total Offense	54-271					
4-43.2	Punts-Avg.	5-42.8					
1-0	Fumbles-Lost	1-1					
9-63	Penalties-Yards	10-82					
39:00	Possession Time	21:00					

INDIVIDUAL LEADERS

RUSHING:

IOWA: Goodson 19-66; Kelly-Martin 8-62; Pettebaum 3-15 1TD MARYLAND: Tagovailoa 4-24; McDonald 5-23

PASSING:

IOWA: Spencer Petras 21-30-250, 3 TD, 0 INT MARYLAND: Tagovailoa 16-29-157, 2 TD, 5 INT

RECEIVING:

IOWA: Bruce IV 6-29, 1 TD; LaPorta 5-49; Jones 3-44 MARYLAND: Demus 4-61; Jarrett 4-11, 1 TD; Okonkwo 3-23, 1 TD

TACKLES:

IOWA: Moss 5; Jacobs 4; Merriweather 4; Campbell 3 MARYLAND: Mosley 6; Finau 5; Rose 5



SALL

#4 PENN STATE (5-1, 2-1) at #3 IOWA (6-0, 3-0) SATURDAY, OCT. 9, 2021 --KINNICK STADIUM 1 2 3 4 FINAL

	1	2	3	4	FINAL	
STATE	14	3	3	0	20	
	3	7	3	10	23	

ATTENDANCE: 69,250 TEMPERATURE: 82 DEGREES TIME OF GAME: 3:39

IOWA NOTES

#4 PENN S

#3 IOWA

lowa has won 12 consecutive games. The Hawkeyes have outscored their last 12 opponents, 403-161, averaging 33.6 points per game offensively and allowing 13.4 ppg during the winning streak. Iowa has won 12 straight for the first time since opening the 2015 season with 12 straight wins. Iowa reached the Big Ten Championship game and accepted an invitation to the 2016 Rose Bowl game.

lowa has won nine straight games against Big Ten opponents (2020-21) for the second time in program history (2001-02 (10).

QB Spencer Petras improved to 12-2 as Iowa's starting quarterback. He has the best winning percentage by a starting quarterback in program history (.857). QB Spencer Petras has led Iowa to 12 consecutive wins. He was 17-31 for 195 yards passing Saturday. Petras is 194-324 with 2,226 passing yards during Iowa's 12-game winning streak. He has thrown 17 touchdowns and four interceptions over the last 12 games.

LB/SS Jestin Jacobs's first-quarter interception was the first of his career. He is the ninth Hawkeye this season to record an interception.

FS Jack Koerner's first-quarter interception was his second in as many weeks, the sixth of his career.

DB Riley Moss had an interception in the second quarter, his fourth of the season. Moss has 10 career interceptions for 239 yards, including three touchdown returns. The 10 thefts tie for 11th in program history.

DB Matt Hankins fourth-quarter interception was his third of the season, sixth of his career.

WR Nico Ragaini's fourth-quarter touchdown (44 yards) was his first of the season and third of his career. Ragaini's team-high 73 yards receiving are a career best.

DT Logan Lee had a career-high seven tackles.

Iowa leads the country with 16 interceptions. The Hawkeyes have 79 interception since 2017, more than any team in the country.

The Hawkeyes have scored 78 points on 20 takeaways this season.

lowa has won six straight games against ranked opponents dating back to 2019. The last time lowa won six straight against ranked opponents was a six-game stretch in 1960.

lowa had four interceptions Saturday, extending its streak of consecutive games with an interception to six. Iowa has had at least three interceptions in a game four times this season.

SCORING SUMMARY

First Quarter

IA -- Caleb Shudak, 34-yard field goal

- PSU -- Noah Cain, 20-yard rush (Stout kick)
- PSU -- Sean Clifford, 4-yard touchdown rush (Stout kick)

Second Quarter

- PSU -- Jordan Stout, 32-yard field goal
- IA -- Charlie Jones, 9-yard pass from Petras (Shudak kick)

Third Quarter

PSU -- Jordan Stout, 44-yard field goal IA -- Caleb Shudak, 48-yard field goal

Fouth Quarter

- IA -- Caleb Shudak, 35-yard field goal
- IA -- Nico Ragaini, 44-yard pass from Petras (Shudak kick)

	TEAM STATS	
PENN STATE	TEAM STATS	IOWA
18	First Downs	18
33-107	Rushes-Yards	45-110
180	Passing Yards	195
22-46-4	Com-Att-Int	17-31-1
79-287	Total Offense	76-305
5-50.4	Punts-Avg.	9-44.2
1-0	Fumbles-Lost	0-0
10-59	Penalties-Yards	4-42
24:07	Possession Time	35:53

INDIVIDUAL LEADERS

RUSHING:

PSU: Clifford 3-36; Lee 10-30; Roberson 10-27 IOWA: Goodson 25-88; Kelly-Martin 5-15; Jones 2-14

PASSING:

PSU: Clifford 15-25-146, 0 TD, 2 INT; Roberson 7-21-34, 0 TD, 2 INT IOWA: Spencer Petras 17-31-195 2 TD, 1 INT

RECEIVING:

PSU: Dotson 8-48; Lambert-Smith 5-61; Washinton 3-26 IOWA: Ragaini 7-73, 1 TD; Jones 3-13 1 TD; Johnson 2-45

TACKLES:

PSU: Brooks 14; Brisker 9; Ebiketie 9 IOWA: Campbell 9; Koerner 7; Lee 7



IOWA FOOTBALL

PURDUE (4-2, 2-1) at #2 IOWA (6-1, 3-1)

				SATU	RDAY, OCT.	16, 2021KINNICK STADIUM
	1	2	3	4	FINAL	
PURDUE	7	7	3	7	24	
#2 IOWA	0	7	0	0	7	

ATTENDANCE: 69,250 TEMPERATURE: 61 DEGREES TIME OF GAME: 3:40

IOWA NOTES

Purdue snapped Iowa's streak of 12 consecutive overall wins and nine straight conference wins.

INDIVIDUAL NOTES

RB Tyler Goodson rushed 12 times for 68 yards. He has 1,986 career rushing yards (16th all-time). He is 14 yards shy of becoming the 16th player in program history to rush for 2,000 yards in a career.

RB Ivory Kelly-Martin's 3-yard touchdown rush in the second quarter was his first rushing touchdown since 2018 (at Purdue). He has six career rushing touchdowns.

DB Terry Roberts made his first career start and had a career-high five tackles. LB Seth Benson had a game-high 12 tackles, one short of his career high.

Iowa has played 29 straight games without surrendering 25 points, the longest streak in the nation among Power 5 teams. Purdue scored 24 points, the most by an Iowa opponent since the 2020 season opener (at Purdue).

Iowa had played 36 straight games without a double-digit defeat (2018 vs. Wisconsin, 28-17).

Iowa won the toss and elected to receive. The Hawkeyes have played 281 games under head coach Kirk Ferentz. Iowa has opened the game on offense 212 times (136-76). The Hawkeyes have opened the game on defense 69 times (38-31).

Purdue WR David Bell set a Kinnick Stadium record with 240 receiving yards (11 catches).

INSTANT REPLAY

- 1) Purdue first down (confirmed)
- 2) Purdue touchdown (reversed)
- 3) Iowa short of first down (confirmed)

UP NEXT

The Hawkeyes are idle next week and return to action Oct. 30 at Wisconsin. Kickoff for that game is 11 a.m. (CT).

SCORING SUMMARY

First Quarter

PU -- Aiden O'Connell, 6-yard touchdown rush (Fineran kick)

Second Quarter

IA -- Ivory Kelly-Martin, 3-yard rush (Shudak kick) PU -- TJ Shefield, 3-yard pass from "O'Connell (Fineran kick)

Third Quarter

PU -- Mitchel Fineran, 31-yard field goal

Fouth Quarter

PU -- David Bell, 21-yard pass from "O'Connell (Fineran kick)

	TEAM STATS	
PURDUE	TEAM STATS	IOWA
24	First Downs	17
33-86	Rushes-Yards	30-76
377	Passing Yards	195
31-43-0	Com-Att-Int	17-32-4
76-463	Total Offense	62-271
4-35.2	Punts-Avg.	3-40.7
1-1	Fumbles-Lost	0-0
4-30	Penalties-Yards	3-28
34:46	Possession Time	25:14

INDIVIDUAL LEADERS

RUSHING:

PU: Doerue 18-48; Plummer 5-20 IOWA: Goodson 12-68; Kelly-Martin 6-23 1 TD; Pottebaum 3-10

PASSING:

PU: O'Connell 30-40-375, 2 TD, 0 INT IOWA: Spencer Petras 17-32-195, 0 TD, 4 INT

RECEIVING:

PU: Bell 11-240, 1 TD; Sheffield 8-48 1 TD IOWA: LaPorta 5-61; Goodson 4-16; K. Johnson 2-50

TACKLES:

PU: Alexander 10; Grant 8; Jenkins 6 IOWA: Benson 12; Koerner 9; Campbell 9



MA FOOTBALL

#9 IOWA (6-2, 3-2) at WISCONSIN (5-3, 3-2)

			S	ATURDA	Y, OCT. 30, 20	021CAMP RANDALL STADIUM
	1	2	3	4	FINAL	
#9 IOWA	0	0	7	0	7	
WISCONSIN	7	13	0	7	27	

ATTENDANCE: 74,209 TEMPERATURE: 51 DEGREES TIME OF GAME: 3:24

IOWA NOTES

DB Jermari Harris made his first career start and had a career-high seven tackles.

RB Tyler Goodson's 12-yard rush in the third quarter pushed him over 2,000 career rushing yards. Goodson has 2,013 career rushing yards, 15th all-time in program history. He is the 16th player in program history to rush for 2,000 yards in a career.

QB Spencer Petras's 23-yard completion to WR Nico Ragaini in the fourth quarter pushed him over 3,000 career passing yards. He has 3,020 career passing yards, 14th all-time in program history. He is the 14th player in program history to pass for 3,000 or more career yards.

RT Jack Plumb made his first start of the season.

Wisconsin snapped lowa's streak of six consecutive wins in rivalry trophy games. The Hawkeyes are 23-5 in their last 28 trophy games (includes bowl games) and 20-5 in their last 25 rivalry trophy games (lowa State, Minnesota, Nebraska, Wisconsin).

Wisconsin scored 27 points, snapping Iowa's streak of 29 straight games without surrendering 25 points, the longest streak in the nation among Power 5 teams. Iowa was 23-6 during the streak.

lowa won the toss and elected to receive. The Hawkeyes have played 282 games under head coach Kirk Ferentz. Iowa has opened the game on offense 213 times (136-77). The Hawkeyes have opened the game on defense 69 times (38-31).

The Hawkeyes return to action Nov. 6 at Northwestern. Kickoff for that game has not been announced.

SCORING SUMMARY

First Quarter

WIS -- Jake Ferguson, 4-yard pass from Mertz (Larsh kick)

Second Quarter

WIS -- Collin Larsh, 29-yard field goal WIS -- Mertz, 1-yard rush (Larsh kick) WIS -- Collin Larsh, 32-yard field goal

Third Quarter

IA -- Spencer Petras, 1-yard rush (Shudak kick)

Fouth Quarter

WIS -- Mertz, 1-yard rush (Larsh kick)

	TEAM STATS	
IOWA	TEAM STATS	WISCONSIN
9	First Downs	16
30-24	Rushes-Yards	48-166
132	Passing Yards	104
12-25-0	Com-Att-Int	11-22-0
55-156	Total Offense	70-270
7-49	Punts-Avg.	7-39.6
3-3	Fumbles-Lost	0-0
2-12	Penalties-Yards	3-23
24:13	Possession Time	33:41

INDIVIDUAL LEADERS

RUSHING:

IOWA: Goodson 13-27; G. Williams 2-15; K. Johnson 1-12 WIS: Allen 20-104; Mellusi 19-48; Mertz 3-2, 2 TD

PASSING:

IOWA: Spencer Petras 9-19-93, 0 TD, 0 INT; Padilla 3-6-39, 0 TD, 0 INT WIS: Mertz 11-22-104, 1 TD, 0 INT

RECEIVING:

IOWA: LaPorta 3-44; Ragaini 3-35; K. Johnson 2-27 WIS: Davis III 5-59; Ferguson 3-13, 1 TD; Dike 1-22

TACKLES:

IOWA: Koerner 11; Campbell 9; Harris 7; Benson 7 WIS: Chenal 9; Sanborn 7; Herbig 6



IOWA FOOTBALL

2021 Numerical Roster

No	•	NameI	Doc
0		Diante Vines	
1		Aaron Blom	
1		Nolan Donald	
	*		
2		Ryan Gersonde	
2		Deuce Hogan	
3	**	Cooper DeJean	
2 2 3 3 4	**	Tyrone Tracy, Jr.	
	~ ~	Dane Belton ^	
4	ب	Leshon Williams	
5	*	Jestin Jacobs	
5		Joey Labas	
6		Keagan Johnson	
7	*	Reggie Bracy ^	
7	*	Spencer Petras	
0	****	Matt Hankins	
8	*	Alex Padilla	
9	*	Tory Taylor ^	
10		Arland Bruce, IV	
10	**	Caleb Shudak	PK
11		AJ Lawson	
12		Jaxon Rexroth	DB
13	**	Joe Evans	DE
13	***	Henry Marchese	DB
14		Brody Brecht	
15	*	Dallas Craddieth	
15	**	Tyler Goodson ^	RB
16		Jamison Heinz	DB
16	*	Charlie Jones	
17		Brenden Deasfernandes	
17		Max White	
18	*	Austin Spiewak	
18		Alec Wick	
19		Gaven Cooke	
19	**	Max Cooper	
20		Deavin Hilson	RR
21		Thomas Hartlieb	
21	***	Ivory Kelly-Martin	
22	**	Terry Roberts	
22		Xavior Williams	
25 25			
25 25		Kelby Telander Gavin Williams	
20			ND

No.	NamePos.
26 **	Kaevon MerriweatherDB
27	Jermari HarrisDB
27	Jack JohnsonWR
28 ***	Jack KoernerDB
29	Sebastian CastroDB
29	Jackson RitterWR
30	Quinn SchulteDB
31 **	Jack Campbell ^LB
32	Eli MillerLB
32	Johnny PlewaFB
33 ***	Riley Moss ^DB
34	Zach BrandRB
34 *	Jay Higgins ^LB
35	Justice Sullivan LB
36 *	Mike TimmLB
37 *	Kyler FisherDB
38 **	Monte PottebaumFB
39	Luke ElkinLS
39	Eric EpenesaLB
40 *	
40	Josef Smith LB
41	Jaden HarrellLB
42	Denin Limouris TE/FB
42	Zach TwedtLB
43	Karson ShararLB
44 **	Seth BensonLB
45	Deontae Craig DL
45	Nick Phelps P
46	Logan KlempLB
47	Wyatt WegenerLB
48	Max LlewellynDL
48 *	Bryce SchulteTE
49	Ethan Hurkett DL
49	Andrew Lentsch TE
50	Louie StecDT
51	Jeremiah PittmanDL
52	Asher FaheyOL
53	Michael MyslinskiOL
54	Matt FaganOL
55	Luke Empen OL
56 *	Nick DeJongOL

NI		Nama	Dee
No	-	Name	
57		Clayton Thurm	
58		Taylor Fox	
59		Griffin Liddle	
63	*	Justin Britt	
64	**	Kyler Schott	
65	**	Tyler Linderbaum	
66		Jeremy Chaplin	OL
67		Gennings Dunker	OL
69		Tyler Endres	OL
70		Beau Stephens	
73	**	Cody Ince	
74		David Davidkov	OL
75		Josh Volk	
76		Tyler Elsbury	
77		Connor Colby	
78		Mason Richman	
79	**	Jack Plumb	
80		Josiah Miamen	
80		Brennan Sweeney	
81		Desmond Hutson	
82		Johnny Pascuzzi	
83		Jameson Witte	
84	**	Sam LaPorta ^	
85		Luke Lachey	
85		Logan Lee	
86		Jeff Bowie	
86			
87		Tommy Kujawa	
88		Elijah Yelverton	
		Isaiah Bruce	
88	**	Jackson Frericks	
89		Nico Ragaini	
91	**	Lukas Van Ness	
92	~ ~	John Waggoner	
94		Yahya Black	DL
95		Logan Jones	
96		Lucas Amaya	
97		Liam Reardon	
97	**	Zach VanValkenburg	
98		Chris Reames	
99	**	Noah Shannon	DL

* - - indicates letters won

						@HawkeyeFootball Game Not
	Ĵ	IOW	A	F		DTBALL
33 Bowl Go	ames	11 Big Ten Champi	onships	29 Conse	nsus All-A	mericans 17 CFB Hall of Fame Inductee
ffense						
osNo.		Name	Ht.	Wt.	Yr.	Hometown (Previous School)
/R	**	Tyrone Tracy, Jr.	5-11	201	Jr.	Indianapolis, Ind. (Decatur Central)
6		Keagan Johnson ^	6-1	197	Fr.	Bellevue, Neb. (Bellevue West)
E 84	**	Sam LaPorta ^	6-4	249	Jr.	Highland, Ill. (Highland)
85		Luke Lachey	6-6	248	#Fr.	Columbus, Ohio (Grandview)
		Mason Richman	6-6	296	#Fr.	Leawood, Kan. (Blue Valley)
76		Tyler Elsbury	6-5	301	#Fr.	Byron, Ill. (Byron)
G 64	**	Kyler Schott	6-2	294	Sr.	Coggon, Iowa (North Linn)
73	**	Cody Ince	6-4	282	Jr.	Luck, Wis. (Unity)
65	**	Tyler Linderbaum	6-3	290	Jr.	Solon, Iowa (Solon)
54		Matt Fagan	6-5	287	Jr.	Council Bluffs, Iowa (St. Albert)
G	*	Connor Colby ^	6-6	298	Fr.	Cedar Rapids, Iowa (Kennedy)
63	*	Justin Britt	6-4	302	So.	Indianapolis, Ind. (Warren Central)
T 56	**	Nick DeJong	6-6	292	So.	Pella, Iowa (Pella)
79	**	Jack Plumb	6-7	296	Jr.	Green Bay, Wis. (Bay Port)
′R 89	*	Nico Ragaini	6-0	191	Jr.	East Haven, Conn. (Notre Dame/Avon Old Farms Pi
16 B7	*	Charlie Jones	6-0	188	Sr.	Deerfield, III. (Deerfield/Buffalo)
B7 8	*	Spencer Petras	6-5	233	Jr. So.	San Rafael, Calif. (Marin Catholic)
0	**	Alex Padilla Tyler Goodson ^	6-1	197		Greenwood Village, Co. (Cherry Creek)
3 15 25		Gavin Williams	5-10 6-0	199 211	Jr. #Fr.	Suwanee, Ga. (North Gwinnett) Altoona, Iowa (Dowling)
3 38	**	Monte Pottebaum	6-1	246	Jr.	Larchwood, Iowa (West Lyon)
40	*	Turner Pallissard	6-0	245	Jr.	Frankfort, Ill. (Lincoln-Way East)
< 10	**	Caleb Shudak	5-8	178	Sr.	Council Bluffs, Iowa (Lewis Central)
1		Aaron Blom	5-11	190	#Fr.	Oskaloosa, Iowa (Oskaloosa)
<u>)efense</u>						
osNo.		Name	Ht.	Wt.	Yr.	Hometown (Previous School)
E 92	**	John Waggoner	6-5	266	Jr.	Des Moines, Iowa (Dowling)
13	**	Joe Evans	6-2	248	Jr.	Ames, Iowa (Ames)
· 99			0-2		J1.	
	**	Noah Shannon	6-0	289	Jr.	Aurora, III. (Oswego)
91	**					, , ,
91	**	Noah Shannon	6-0	289	Jr.	Aurora, III. (Òswego)
91 Г 85 94	**	Noah Shannon Lukas Van Ness Logan Lee Yahya Black	6-0 6-5	289 264 277 287	Jr. #Fr.	Aurora, III. (Òswego) Barrington, III. (Barrington) Orion, III. (Orion) Marshall, Minn. (Marshall)
91 Г 85 94	**	Noah Shannon Lukas Van Ness Logan Lee	6-0 6-5 6-5	289 264 277	Jr. #Fr. So.	Aurora, III. (Òswego) Barrington, III. (Barrington) Orion, III. (Orion) Marshall, Minn. (Marshall) Zeeland, Mich. (Zeeland West)
91 F85 94 E97 45	**	Noah Shannon Lukas Van Ness Logan Lee Yahya Black Zach VanValkenburg Deontae Craig	6-0 6-5 6-5 6-5 6-4 6-3	289 264 277 287 267 263	Jr. #Fr. So. #Fr.	Aurora, III. (Òswego) Barrington, III. (Barrington) Orion, III. (Orion) Marshall, Minn. (Marshall)
91 85 94 597 45	**	Noah Shannon Lukas Van Ness Logan Lee Yahya Black Zach VanValkenburg	6-0 6-5 6-5 6-5 6-4	289 264 277 287 267 263 205	Jr. #Fr. So. #Fr. Sr. #Fr. Jr.	Aurora, III. (Òswego) Barrington, III. (Barrington) Orion, III. (Orion) Marshall, Minn. (Marshall) Zeeland, Mich. (Zeeland West) Ft. Wayne, Ind. (Culver Academies) Tampa Fla. (Jesuit)
91 5	** **	Noah Shannon Lukas Van Ness Logan Lee Yahya Black Zach VanValkenburg Deontae Craig Dane Belton ^ Jestin Jacobs	6-0 6-5 6-5 6-4 6-3 6-1 6-4	289 264 277 287 267 263 205 236	Jr. #Fr. So. #Fr. Sr. #Fr. Jr. So.	Aurora, III. (Òswego) Barrington, III. (Barrington) Orion, III. (Orion) Marshall, Minn. (Marshall) Zeeland, Mich. (Zeeland West) Ft. Wayne, Ind. (Culver Academies) Tampa Fla. (Jesuit) Englewood, Ohio (Northmont)
91 	** ** **	Noah Shannon Lukas Van Ness Logan Lee Yahya Black Zach VanValkenburg Deontae Craig Dane Belton ^ Jestin Jacobs Jack Campbell ^	6-0 6-5 6-5 6-4 6-3 6-1 6-4 6-5	289 264 277 287 267 263 205 236 243	Jr. #Fr. So. #Fr. Sr. #Fr. Jr. So. Jr.	Aurora, III. (Öswego) Barrington, III. (Barrington) Orion, III. (Orion) Marshall, Minn. (Marshall) Zeeland, Mich. (Zeeland West) Ft. Wayne, Ind. (Culver Academies) Tampa Fla. (Jesuit) Englewood, Ohio (Northmont) Cedar Falls, Iowa (Cedar Falls)
91 F85 94 E97 45 ash/Leo4 5 ILB31 34	** ** ** *	Noah Shannon Lukas Van Ness Logan Lee Yahya Black Zach VanValkenburg Deontae Craig Dane Belton ^ Jestin Jacobs Jack Campbell ^ Jay Higgins ^	6-0 6-5 6-5 6-4 6-3 6-1 6-4 6-5 6-2	289 264 277 287 267 263 205 236 243 227	Jr. #Fr. So. #Fr. Sr. #Fr. Jr. So. Jr. So.	Aurora, III. (Öswego) Barrington, III. (Barrington) Orion, III. (Orion) Marshall, Minn. (Marshall) Zeeland, Mich. (Zeeland West) Ft. Wayne, Ind. (Culver Academies) Tampa Fla. (Jesuit) Englewood, Ohio (Northmont) Cedar Falls, Iowa (Cedar Falls) Indianapolis, Ind. (Brebeuf Jesuit Prep)
91 F	** ** ** **	Noah Shannon Lukas Van Ness Logan Lee Yahya Black Zach VanValkenburg Deontae Craig Dane Belton ^ Jestin Jacobs Jack Campbell ^ Jay Higgins ^ Seth Benson	6-0 6-5 6-5 6-4 6-3 6-1 6-4 6-5 6-2 6-0	289 264 277 287 267 263 205 236 243 227 229	Jr. #Fr. So. #Fr. Sr. Jr. Jr. So. Jr. So. Jr.	Aurora, III. (Öswego) Barrington, III. (Barrington) Orion, III. (Orion) Marshall, Minn. (Marshall) Zeeland, Mich. (Zeeland West) Ft. Wayne, Ind. (Culver Academies) Tampa Fla. (Jesuit) Englewood, Ohio (Northmont) Cedar Falls, Iowa (Cedar Falls) Indianapolis, Ind. (Brebeuf Jesuit Prep) Sioux Falls, S.D. (Washington)
91 F	** ** ** ** ** **	Noah Shannon Lukas Van Ness Logan Lee Yahya Black Zach VanValkenburg Deontae Craig Dane Belton ^ Jestin Jacobs Jack Campbell ^ Jay Higgins ^ Seth Benson Kyler Fisher	6-0 6-5 6-5 6-4 6-3 6-1 6-4 6-5 6-2 6-2 6-0 5-11	289 264 277 287 267 263 205 236 236 243 227 229 225	Jr. #Fr. So. #Fr. Sr. Jr. Jr. So. Jr. So. Jr. So.	Aurora, III. (Öswego) Barrington, III. (Barrington) Orion, III. (Orion) Marshall, Minn. (Marshall) Zeeland, Mich. (Zeeland West) Ft. Wayne, Ind. (Culver Academies) Tampa Fla. (Jesuit) Englewood, Ohio (Northmont) Cedar Falls, Iowa (Cedar Falls) Indianapolis, Ind. (Brebeuf Jesuit Prep) Sioux Falls, S.D. (Washington) Farnhamville, Iowa (SE Valley)
91 F	** ** ** **	Noah Shannon Lukas Van Ness Logan Lee Yahya Black Zach VanValkenburg Deontae Craig Dane Belton ^ Jestin Jacobs Jack Campbell ^ Jay Higgins ^ Seth Benson Kyler Fisher Matt Hankins	6-0 6-5 6-5 6-4 6-3 6-1 6-4 6-5 6-2 6-0 5-11 6-0	289 264 277 287 267 263 205 236 243 227 229 225 185	Jr. #Fr. So. #Fr. Jr. Jr. Jr. So. Jr. So. Sr.	Aurora, Ill. (Öswego) Barrington, Ill. (Barrington) Orion, Ill. (Orion) Marshall, Minn. (Marshall) Zeeland, Mich. (Zeeland West) Ft. Wayne, Ind. (Culver Academies) Tampa Fla. (Jesuit) Englewood, Ohio (Northmont) Cedar Falls, Iowa (Cedar Falls) Indianapolis, Ind. (Brebeuf Jesuit Prep) Sioux Falls, S.D. (Washington) Farnhamville, Iowa (SE Valley) Lewisville, Texas (Marcus)
91 	* * * * * * * * * * * * * * * * * * *	Noah Shannon Lukas Van Ness Logan Lee Yahya Black Zach VanValkenburg Deontae Craig Dane Belton ^ Jestin Jacobs Jack Campbell ^ Jay Higgins ^ Seth Benson Kyler Fisher Matt Hankins Xavior Williams	6-0 6-5 6-5 6-4 6-3 6-1 6-4 6-5 6-2 6-2 6-0 5-11 6-0 5-11	289 264 277 287 263 205 236 243 227 229 225 185 192	Jr. #Fr. So. #Fr. Jr. Jr. Jr. Jr. So. Jr. So. Sr. Sr.	Aurora, Ill. (Öswego) Barrington, Ill. (Barrington) Orion, Ill. (Orion) Marshall, Minn. (Marshall) Zeeland, Mich. (Zeeland West) Ft. Wayne, Ind. (Culver Academies) Tampa Fla. (Jesuit) Englewood, Ohio (Northmont) Cedar Falls, Iowa (Cedar Falls) Indianapolis, Ind. (Brebeuf Jesuit Prep) Sioux Falls, S.D. (Washington) Farnhamville, Iowa (SE Valley) Lewisville, Texas (Marcus) Burlington, Iowa (Notre Dame/Northern Iowa)
91 F	** ** ** ** ** **	Noah Shannon Lukas Van Ness Logan Lee Yahya Black Zach VanValkenburg Deontae Craig Dane Belton ^ Jestin Jacobs Jack Campbell ^ Jay Higgins ^ Seth Benson Kyler Fisher Matt Hankins Xavior Williams Kaevon Merriweather	6-0 6-5 6-5 6-4 6-3 6-1 6-4 6-5 6-2 6-0 5-11 6-0 5-11 6-0	289 264 277 287 263 205 236 243 227 229 225 185 192 211	Jr. #Fr. So. #Fr. Jr. Jr. So. Jr. So. Jr. So. Sr. Sr. Jr.	Aurora, Ill. (Öswego) Barrington, Ill. (Barrington) Orion, Ill. (Orion) Marshall, Minn. (Marshall) Zeeland, Mich. (Zeeland West) Ft. Wayne, Ind. (Culver Academies) Tampa Fla. (Jesuit) Englewood, Ohio (Northmont) Cedar Falls, Iowa (Cedar Falls) Indianapolis, Ind. (Brebeuf Jesuit Prep) Sioux Falls, S.D. (Washington) Farnhamville, Iowa (SE Valley) Lewisville, Texas (Marcus) Burlington, Iowa (Notre Dame/Northern Iowa) Belleville, Mich. (Belleville)
91 	* * * * * * * * * * * * * * * * * * *	Noah Shannon Lukas Van Ness Logan Lee Yahya Black Zach VanValkenburg Deontae Craig Dane Belton ^ Jestin Jacobs Jack Campbell ^ Jay Higgins ^ Seth Benson Kyler Fisher Matt Hankins Xavior Williams Kaevon Merriweather Sebastian Castro	6-0 6-5 6-5 6-4 6-3 6-1 6-4 6-5 6-2 6-0 5-11 6-0 5-11 6-0 5-11	289 264 277 287 263 205 236 243 227 229 225 185 192 211 204	Jr. #Fr. So. #Fr. Jr. So. Jr. So. Jr. So. Sr. Jr. So.	Aurora, Ill. (Öswego) Barrington, Ill. (Barrington) Orion, Ill. (Orion) Marshall, Minn. (Marshall) Zeeland, Mich. (Zeeland West) Ft. Wayne, Ind. (Culver Academies) Tampa Fla. (Jesuit) Englewood, Ohio (Northmont) Cedar Falls, Iowa (Cedar Falls) Indianapolis, Ind. (Brebeuf Jesuit Prep) Sioux Falls, S.D. (Washington) Farnhamville, Iowa (SE Valley) Lewisville, Texas (Marcus) Burlington, Iowa (Notre Dame/Northern Iowa) Belleville, Mich. (Belleville) Oak Lawn, Ill. (Richards)
91 F	* * * * * * * * * * * * * * * * * * *	Noah Shannon Lukas Van Ness Logan Lee Yahya Black Zach VanValkenburg Deontae Craig Dane Belton ^ Jestin Jacobs Jack Campbell ^ Jay Higgins ^ Seth Benson Kyler Fisher Matt Hankins Xavior Williams Kaevon Merriweather Sebastian Castro Jack Koerner	6-0 6-5 6-5 6-4 6-3 6-1 6-4 6-5 6-2 6-0 5-11 6-0 5-11 6-0 5-11 6-0	289 264 277 287 263 205 236 243 227 229 225 185 192 211 204 204	Jr. #Fr. So. #Fr. Jr. So. Jr. So. Jr. Sr. Jr. So. Sr. Sr. Sr.	Aurora, Ill. (Öswego) Barrington, Ill. (Barrington) Orion, Ill. (Orion) Marshall, Minn. (Marshall) Zeeland, Mich. (Zeeland West) Ft. Wayne, Ind. (Culver Academies) Tampa Fla. (Jesuit) Englewood, Ohio (Northmont) Cedar Falls, Iowa (Cedar Falls) Indianapolis, Ind. (Brebeuf Jesuit Prep) Sioux Falls, S.D. (Washington) Farnhamville, Iowa (SE Valley) Lewisville, Texas (Marcus) Burlington, Iowa (Notre Dame/Northern Iowa) Belleville, Mich. (Belleville) Oak Lawn, Ill. (Richards) Des Moines, Iowa (Dowling)
91 F	* * * * * * * * * * * * * * * * * * *	Noah Shannon Lukas Van Ness Logan Lee Yahya Black Zach VanValkenburg Deontae Craig Dane Belton ^ Jestin Jacobs Jack Campbell ^ Jay Higgins ^ Seth Benson Kyler Fisher Matt Hankins Xavior Williams Kaevon Merriweather Sebastian Castro Jack Koerner Quinn Schulte	6-0 6-5 6-5 6-4 6-3 6-1 6-4 6-5 6-2 6-0 5-11 6-0 5-11 6-0 5-11 6-0 5-11 6-0	289 264 277 287 263 205 236 243 227 229 225 185 192 211 204 204 204 201	Jr. #Fr. So. #Fr. Jr. So. Jr. So. Jr. So. Sr. Jr. So. Sr. So. Sr. So.	Aurora, Ill. (Öswego) Barrington, Ill. (Barrington) Orion, Ill. (Orion) Marshall, Minn. (Marshall) Zeeland, Mich. (Zeeland West) Ft. Wayne, Ind. (Culver Academies) Tampa Fla. (Jesuit) Englewood, Ohio (Northmont) Cedar Falls, Iowa (Cedar Falls) Indianapolis, Ind. (Brebeuf Jesuit Prep) Sioux Falls, S.D. (Washington) Farnhamville, Iowa (SE Valley) Lewisville, Texas (Marcus) Burlington, Iowa (Notre Dame/Northern Iowa) Belleville, Mich. (Belleville) Oak Lawn, Ill. (Richards) Des Moines, Iowa (Dowling) Cedar Rapids, Iowa (Xavier)
91 85 94 97 45 ash/Leo4 5 LB31 34 24 37 28 23 526 29 28 30 227	* * * * * * * * * * * * * * * * * * *	Noah Shannon Lukas Van Ness Logan Lee Yahya Black Zach VanValkenburg Deontae Craig Dane Belton ^ Jestin Jacobs Jack Campbell ^ Jay Higgins ^ Seth Benson Kyler Fisher Matt Hankins Xavior Williams Kaevon Merriweather Sebastian Castro Jack Koerner Quinn Schulte Jermari Harris	6-0 6-5 6-5 6-4 6-3 6-1 6-4 6-5 6-2 6-0 5-11 6-0 5-11 6-0 5-11 6-0 5-11 6-0 5-11 6-0	289 264 277 287 263 205 236 243 227 229 225 185 192 211 204 201 204 201 185	Jr. #Fr. So. #Fr. Jr. So. Jr. So. Jr. So. Sr. Jr. So. Sr. So. Sr. So. So.	Aurora, Ill. (Öswego) Barrington, Ill. (Barrington) Orion, Ill. (Orion) Marshall, Minn. (Marshall) Zeeland, Mich. (Zeeland West) Ft. Wayne, Ind. (Culver Academies) Tampa Fla. (Jesuit) Englewood, Ohio (Northmont) Cedar Falls, Iowa (Cedar Falls) Indianapolis, Ind. (Brebeuf Jesuit Prep) Sioux Falls, S.D. (Washington) Farnhamville, Iowa (SE Valley) Lewisville, Texas (Marcus) Burlington, Iowa (Notre Dame/Northern Iowa) Belleville, Mich. (Belleville) Oak Lawn, Ill. (Richards) Des Moines, Iowa (Dowling) Cedar Rapids, Iowa (Xavier) Chicago, Ill. (Montini Catholic)
91 	* * * * * * * * * * * * * * * * * * *	Noah Shannon Lukas Van Ness Logan Lee Yahya Black Zach VanValkenburg Deontae Craig Dane Belton ^ Jestin Jacobs Jack Campbell ^ Jay Higgins ^ Seth Benson Kyler Fisher Matt Hankins Xavior Williams Kaevon Merriweather Sebastian Castro Jack Koerner Quinn Schulte Jermari Harris Xavior Williams	6-0 6-5 6-5 6-4 6-3 6-1 6-4 6-5 6-2 6-0 5-11 6-0 5-11 6-0 5-11 6-0 6-1 6-1 5-11	289 264 277 287 263 205 236 243 227 229 225 185 192 211 204 201 185 192	Jr. #Fr. So. #Fr. Jr. So. Jr. So. Jr. So. Sr. Sr. So. Sr. So. Sr. So. Sr.	Aurora, Ill. (Öswego) Barrington, Ill. (Barrington) Orion, Ill. (Orion) Marshall, Minn. (Marshall) Zeeland, Mich. (Zeeland West) Ft. Wayne, Ind. (Culver Academies) Tampa Fla. (Jesuit) Englewood, Ohio (Northmont) Cedar Falls, Iowa (Cedar Falls) Indianapolis, Ind. (Brebeuf Jesuit Prep) Sioux Falls, S.D. (Washington) Farnhamville, Iowa (SE Valley) Lewisville, Texas (Marcus) Burlington, Iowa (Notre Dame/Northern Iowa) Belleville, Mich. (Belleville) Oak Lawn, Ill. (Richards) Des Moines, Iowa (Dowling) Cedar Rapids, Iowa (Notre Dame/Northern Iowa) Burlington, Iowa (Notre Dame/Northern Iowa)
91 	* * * * * * * * * * * * * * *	Noah Shannon Lukas Van Ness Logan Lee Yahya Black Zach VanValkenburg Deontae Craig Dane Belton ^ Jestin Jacobs Jack Campbell ^ Jay Higgins ^ Seth Benson Kyler Fisher Matt Hankins Xavior Williams Kaevon Merriweather Sebastian Castro Jack Koerner Quinn Schulte Jermari Harris	6-0 6-5 6-5 6-4 6-3 6-1 6-4 6-5 6-2 6-0 5-11 6-0 5-11 6-0 5-11 6-0 5-11 6-0 5-11 6-0	289 264 277 287 263 205 236 243 227 229 225 185 192 211 204 201 204 201 185	Jr. #Fr. So. #Fr. Jr. So. Jr. So. Jr. So. Sr. Jr. So. Sr. So. Sr. So. So.	Aurora, Ill. (Öswego) Barrington, Ill. (Barrington) Orion, Ill. (Orion) Marshall, Minn. (Marshall) Zeeland, Mich. (Zeeland West) Ft. Wayne, Ind. (Culver Academies) Tampa Fla. (Jesuit) Englewood, Ohio (Northmont) Cedar Falls, Iowa (Cedar Falls) Indianapolis, Ind. (Brebeuf Jesuit Prep) Sioux Falls, S.D. (Washington) Farnhamville, Iowa (SE Valley) Lewisville, Texas (Marcus) Burlington, Iowa (Notre Dame/Northern Iowa) Belleville, Mich. (Belleville) Oak Lawn, Ill. (Richards) Des Moines, Iowa (Dowling) Cedar Rapids, Iowa (Xavier) Chicago, Ill. (Montini Catholic)
91 F	* * * * * * * * * * *	Noah Shannon Lukas Van Ness Logan Lee Yahya Black Zach VanValkenburg Deontae Craig Dane Belton ^ Jestin Jacobs Jack Campbell ^ Jay Higgins ^ Seth Benson Kyler Fisher Matt Hankins Xavior Williams Kaevon Merriweather Sebastian Castro Jack Koerner Quinn Schulte Jermari Harris Xavior Williams Tory Taylor ^	6-0 6-5 6-5 6-4 6-3 6-1 6-4 6-5 6-2 6-0 5-11 6-0 5-11 6-0 5-11 6-0 6-1 6-1 5-11 6-1 5-11 6-4	289 264 277 287 263 205 236 243 227 229 225 185 192 211 204 204 204 204 201 185 192 231	Jr. #Fr. So. #Fr. Jr. So. Jr. So. Jr. So. Sr. Sr. So. Sr. So. So. So. So. So.	Aurora, Ill. (Öswego) Barrington, Ill. (Barrington) Orion, Ill. (Orion) Marshall, Minn. (Marshall) Zeeland, Mich. (Zeeland West) Ft. Wayne, Ind. (Culver Academies) Tampa Fla. (Jesuit) Englewood, Ohio (Northmont) Cedar Falls, Iowa (Cedar Falls) Indianapolis, Ind. (Brebeuf Jesuit Prep) Sioux Falls, S.D. (Washington) Farnhamville, Iowa (SE Valley) Lewisville, Texas (Marcus) Burlington, Iowa (Notre Dame/Northern Iowa) Belleville, Mich. (Belleville) Oak Lawn, Ill. (Richards) Des Moines, Iowa (Dowling) Cedar Rapids, Iowa (Notre Dame/Northern Iowa) Melbourne, Australia (Haileybury College)
91 T	* * * * * * * * * * *	Noah Shannon Lukas Van Ness Logan Lee Yahya Black Zach VanValkenburg Deontae Craig Dane Belton ^ Jestin Jacobs Jack Campbell ^ Jay Higgins ^ Seth Benson Kyler Fisher Matt Hankins Xavior Williams Kaevon Merriweather Sebastian Castro Jack Koerner Quinn Schulte Jermari Harris Xavior Williams Tory Taylor ^ Ryan Gersonde	6-0 6-5 6-5 6-4 6-3 6-1 6-4 6-2 6-0 5-11 6-0 5-11 6-0 5-11 6-0 5-11 6-0 5-11 6-0 5-11 6-0 5-11 6-0 6-1 5-11 6-4 6-1 6-4 6-2 6-0 5-11 6-0 5-11 6-0 5-11 6-0 5-11 6-0 5-11 6-0 5-11 6-0 5-11 6-0 5-11 6-0 5-11 6-0 5-11 6-0 5-11 6-0 6-1 6-1 6-1 6-1 6-1 6-1 6-1 6-1 6-1 6-1 6-1 6-1 6-1 6-4 6-4 6-4 6-1 6-4 6-4 6-4 6-5 6-1 6-6 6-1 6-1 6-4 6-1 6-4 6-4 6-4 6-4 6-4 6-5 6-1 6-6 6-1 6-1 6-4 6-4 6-4 6-4 6-4 6-4 6-4 6-4 6-4 6-4 6-4 6-4 6-4 6-4 6-4 6-4 6-4 6-4 6-4 6-4 6-4 6-4 6-4 6-4 6-4 6-4 6-4 6-4 6-4 6-4 6-4 6-4 6-4 6-4 6-4 6-4 6-4 6-4 6-4 6-4 6-4 6-4 6-4 6-4 6-4 6-4 6-4 6-4 6-4 6-4 6-4 6-5 6-5 7-5 7-5 7-5 7-5 7-5 7-5 7-5 7-5 7-5 7-5 7-5 7-5 7-5 7-5 7-5 7-5 7-5 7-5 7-5 7-5 7-5 7-5 7-5 7-5 7-5 7-5 7-5 7-5 7-5 7-5 7-5 7-5 7-5 7-5 7-5 7-5 7-5 7-5 7-5 7-5 7-5 7-5 7-5 7-5 7-5 7-5 7-5 7-5 7-5 7-5 7-5 7-5 7-5 7-5 7-5 7-5 7-5 7-5 7-5 7-5 7-5 7-5 7-5 7-5 7-5 7-5 7-5 7-5 7-5 7-5 7-5 7-5 7-5 7-5 7-5 7-5 7-5 7-5 7-5 7-5 7-5 7-5 7-5 7-5 7-5 7-5 7-5 7-5 7-5 7-5 7-5 7-5 7-5 7-5 7-5 7-5 7-5 7-5 7-5 7-5 7-5 7-5 7-5 7-5 7-5 7-5 7-5 7-5 7-5 7-5 7-5 7-5 7-5 7-5 7-5 7-5 7-5 7-5 7-5 7-5 7-5 7-5 7-5 7-5 7-5 7-5 7-5 7-5 7-5 7-5 7-5 7-5 7-5 7-5 7-5 7-5 7-5 7-5 7-5 7-5 7-5 7-5 7-5 7-5 7-5 7-5 7-5 7-	289 264 277 287 263 205 236 243 227 229 225 185 192 211 204 201 185 192 231 197	Jr. #Fr. So. #Fr. Jr. So. Jr. So. Jr. So. Sr. Sr. So. Sr. So. Sr. So. Sr. So. Sr. So. Sr. So. Sr. So. Sr.	Aurora, III. (Öswego) Barrington, III. (Barrington) Orion, III. (Orion) Marshall, Minn. (Marshall) Zeeland, Mich. (Zeeland West) Ft. Wayne, Ind. (Culver Academies) Tampa Fla. (Jesuit) Englewood, Ohio (Northmont) Cedar Falls, Iowa (Cedar Falls) Indianapolis, Ind. (Brebeuf Jesuit Prep) Sioux Falls, S.D. (Washington) Farnhamville, Iowa (SE Valley) Lewisville, Texas (Marcus) Burlington, Iowa (Notre Dame/Northern Iowa) Belleville, Mich. (Belleville) Oak Lawn, III. (Richards) Des Moines, Iowa (Dowling) Cedar Rapids, Iowa (Notre Dame/Northern Iowa) Melbourne, Australia (Haileybury College) Milwaukee, Wis. (Marquette)
91 T	* * * * * * * * * * * *	Noah Shannon Lukas Van Ness Logan Lee Yahya Black Zach VanValkenburg Deontae Craig Dane Belton ^ Jestin Jacobs Jack Campbell ^ Jay Higgins ^ Seth Benson Kyler Fisher Matt Hankins Xavior Williams Kaevon Merriweather Sebastian Castro Jack Koerner Quinn Schulte Jermari Harris Xavior Williams Tory Taylor ^ Ryan Gersonde	6-0 6-5 6-5 6-4 6-3 6-1 6-4 6-5 6-2 6-0 5-11 6-0 5-11 6-0 5-11 6-0 6-1 6-1 5-11 6-4 6-4 6-4	289 264 277 287 263 205 236 243 227 229 225 185 192 211 204 201 185 192 231 197	Jr. #Fr. So. #Fr. Jr. So. Jr. So. Jr. So. Sr. Sr. So. Sr. So. Sr. So. Sr. So. Sr. So. Sr. So. Sr. So. Sr.	Aurora, Ill. (Öswego) Barrington, Ill. (Barrington) Orion, Ill. (Orion) Marshall, Minn. (Marshall) Zeeland, Mich. (Zeeland West) Ft. Wayne, Ind. (Culver Academies) Tampa Fla. (Jesuit) Englewood, Ohio (Northmont) Cedar Falls, Iowa (Cedar Falls) Indianapolis, Ind. (Brebeuf Jesuit Prep) Sioux Falls, S.D. (Washington) Farnhamville, Iowa (SE Valley) Lewisville, Texas (Marcus) Burlington, Iowa (Notre Dame/Northern Iowa) Belleville, Mich. (Belleville) Oak Lawn, Ill. (Richards) Des Moines, Iowa (Dowling) Cedar Rapids, Iowa (Notre Dame/Northern Iowa) Melbourne, Australia (Haileybury College) Milwaukee, Wis. (Marquette) Deerfield, Ill. (Deerfield/Buffalo)
91 T	* * * * * * * * * * * * * * * * * * *	Noah Shannon Lukas Van Ness Logan Lee Yahya Black Zach VanValkenburg Deontae Craig Dane Belton ^ Jestin Jacobs Jack Campbell ^ Jay Higgins ^ Seth Benson Kyler Fisher Matt Hankins Xavior Williams Kaevon Merriweather Sebastian Castro Jack Koerner Quinn Schulte Jermari Harris Xavior Williams Tory Taylor ^ Ryan Gersonde	6-0 6-5 6-5 6-4 6-3 6-1 6-4 6-5 6-2 6-0 5-11 6-0 5-11 6-0 5-11 6-0 6-1 6-1 5-11 6-1 5-11 6-4 6-4 6-4	289 264 277 287 263 205 236 243 227 229 225 185 192 211 204 201 185 192 231 197 188 191	Jr. #Fr. So. #Fr. Jr. So. Jr. So. Jr. So. Sr. Sr. So. Sr. So. Sr. So. Sr. So. Sr. So. Sr. Sr. Sr. Sr. Sr.	Aurora, Ill. (Öswego) Barrington, Ill. (Barrington) Orion, Ill. (Orion) Marshall, Minn. (Marshall) Zeeland, Mich. (Zeeland West) Ft. Wayne, Ind. (Culver Academies) Tampa Fla. (Jesuit) Englewood, Ohio (Northmont) Cedar Falls, Iowa (Cedar Falls) Indianapolis, Ind. (Brebeuf Jesuit Prep) Sioux Falls, S.D. (Washington) Farnhamville, Iowa (SE Valley) Lewisville, Texas (Marcus) Burlington, Iowa (Notre Dame/Northern Iowa) Belleville, Mich. (Belleville) Oak Lawn, Ill. (Richards) Des Moines, Iowa (Notre Dame/Northern Iowa) Belloy, Ill. (Montini Catholic) Burlington, Iowa (Notre Dame/Northern Iowa) Melbourne, Australia (Haileybury College) Milwaukee, Wis. (Marquette)
91 T	* * * * * * * * * * * * * * * * * * *	Noah Shannon Lukas Van Ness Logan Lee Yahya Black Zach VanValkenburg Deontae Craig Dane Belton ^ Jestin Jacobs Jack Campbell ^ Jay Higgins ^ Seth Benson Kyler Fisher Matt Hankins Xavior Williams Kaevon Merriweather Sebastian Castro Jack Koerner Quinn Schulte Jermari Harris Xavior Williams Tory Taylor ^ Ryan Gersonde Charlie Jones Max Cooper Charlie Jones	6-0 6-5 6-5 6-4 6-3 6-1 6-4 6-5 6-2 6-0 5-11 6-0 5-11 6-0 5-11 6-0 6-1 5-11 6-4 6-4 6-4 6-4	289 264 277 287 263 205 236 243 227 229 225 185 192 211 204 204 204 204 201 185 192 231 197 197	Jr. #Fr. So. #Fr. Jr. So. Jr. So. Jr. So. Sr. Sr. So. Sr. So. Sr. So. Sr. So. Sr. Sr. Sr. Sr. Sr. Sr. Sr.	Aurora, Ill. (Öswego) Barrington, Ill. (Barrington) Orion, Ill. (Orion) Marshall, Minn. (Marshall) Zeeland, Mich. (Zeeland West) Ft. Wayne, Ind. (Culver Academies) Tampa Fla. (Jesuit) Englewood, Ohio (Northmont) Cedar Falls, Iowa (Cedar Falls) Indianapolis, Ind. (Brebeuf Jesuit Prep) Sioux Falls, S.D. (Washington) Farnhamville, Iowa (SE Valley) Lewisville, Texas (Marcus) Burlington, Iowa (Notre Dame/Northern Iowa) Belleville, Mich. (Belleville) Oak Lawn, Ill. (Richards) Des Moines, Iowa (Dowling) Cedar Rapids, Iowa (Notre Dame/Northern Iowa) Melbourne, Australia (Haileybury College) Milwaukee, Wis. (Marquette) Deerfield, Ill. (Deerfield/Buffalo) Waukesha, Wis. (Catholic Memorial) Deerfield, Ill. (Deerfield/Buffalo)
91 T	* * * * * * * * * * * * * * * * * * *	Noah Shannon Lukas Van Ness Logan Lee Yahya Black Zach VanValkenburg Deontae Craig Dane Belton ^ Jestin Jacobs Jack Campbell ^ Jay Higgins ^ Seth Benson Kyler Fisher Matt Hankins Xavior Williams Kaevon Merriweather Sebastian Castro Jack Koerner Quinn Schulte Jermari Harris Xavior Williams Tory Taylor ^ Ryan Gersonde Charlie Jones Max Cooper Charlie Jones Gavin Williams	6-0 6-5 6-5 6-4 6-3 6-1 6-4 6-5 6-2 6-0 5-11 6-0 5-11 6-0 5-11 6-0 6-1 5-11 6-4 6-4 6-4 6-5 6-2 6-0 6-1 5-11 6-4 6-1 5-11 6-4 6-2 6-0 6-1 6-1 6-1 6-1 6-1 6-1 6-2 6-0 6-1 6-0 6-1 6-1 6-1 6-1 6-1 6-1 6-1 6-1 6-1 6-1 6-1 6-1 6-1 6-1 6-1 6-1 6-1 6-4 6-2 6-0 6-1 6-1 6-4 6-4 6-2 6-1 6-4 6-4 6-2 6-1 6-4 6-4 6-4 6-4 6-5 6-6 6-6 6-6 6-6 6-6 6-6 6-6 6-6 6-6 6-6 6-6 6-6 6-6 6-6 6-6 6-6 6-6 6-6 6-6 6-6 6-6 6-6 6-6 6-6 6-6 6-6 6-6 6-6 6-6 6-6 6-6 6-6 6-6 6-6 6-6 6-6 6-6 6-6 6-6 6-6 6-6 6-6 6-6 6-6 6-6 6-6 6-6 6-6 6-6 6-6 6-6 6-6 6-6 6-6 6-6 6-6 6-6 6-6 6-6 6-6 6-6 6-6 6-6 6-6 6-6 6-6 6-6 6-6 6-6 6-6 6-6 6-6 6-6 6-6 6-6 6-6 6-6 6-6 6-6 6-6 6-6 6-6 6-6 6-6 6-6 6-6 6-6 6-6 6-6 6-6 6-6 6-6 6-6 6-6 6-6 6-6 6-6 6-6 6-6 6-6 6-6 6-6 6-6 6-6 6-6 6-6 6-6 6-6 6-6 6-6 6-6 6-6 6-6 6-6 6-6 7 7 7 7 7 7 7 7	289 264 277 287 263 205 236 243 227 229 225 185 192 211 204 204 204 204 201 185 192 231 197 197	Jr. #Fr. So. #Fr. Jr. So. Jr. So. Jr. So. Sr. Sr. So. Sr. So. Sr. So. Sr. So. Sr. Sr. Sr. Sr. Sr. Fr. Sr. Fr. Sr. Sr. Sr. Sr. Sr. Sr. Sr. Sr. Sr. S	Aurora, Ill. (Öswego) Barrington, Ill. (Barrington) Orion, Ill. (Orion) Marshall, Minn. (Marshall) Zeeland, Mich. (Zeeland West) Ft. Wayne, Ind. (Culver Academies) Tampa Fla. (Jesuit) Englewood, Ohio (Northmont) Cedar Falls, Iowa (Cedar Falls) Indianapolis, Ind. (Brebeuf Jesuit Prep) Sioux Falls, S.D. (Washington) Farnhamville, Iowa (SE Valley) Lewisville, Texas (Marcus) Burlington, Iowa (Notre Dame/Northern Iowa) Belleville, Mich. (Belleville) Oak Lawn, Ill. (Richards) Des Moines, Iowa (Dowling) Cedar Rapids, Iowa (Notre Dame/Northern Iowa) Melbourne, Australia (Haileybury College) Milwaukee, Wis. (Marquette) Deerfield, Ill. (Deerfield/Buffalo) Waukesha, Wis. (Catholic Memorial) Deerfield, Ill. (Deerfield/Buffalo) Altoona, Iowa (Dowling)
91 T	* * * * * * * * * * * * * * * * * * *	Noah Shannon Lukas Van Ness Logan Lee Yahya Black Zach VanValkenburg Deontae Craig Dane Belton ^ Jestin Jacobs Jack Campbell ^ Jay Higgins ^ Seth Benson Kyler Fisher Matt Hankins Xavior Williams Kaevon Merriweather Sebastian Castro Jack Koerner Quinn Schulte Jermari Harris Xavior Williams Tory Taylor ^ Ryan Gersonde Charlie Jones Max Cooper Charlie Jones Gavin Williams Luke Elkin	6-0 6-5 6-5 6-4 6-3 6-1 6-4 6-5 6-2 6-0 5-11 6-0 5-11 6-0 5-11 6-0 6-1 5-11 6-4 6-4 6-4 6-5 6-2 6-0 6-1 5-11 6-4 6-4 6-1 5-11 6-4 6-1 5-11 6-4 6-1 6-1 5-11 6-4 6-1 6-1 6-1 5-11 6-2 6-0 6-1 6-1 5-11 6-4 6-1 6-1 5-11 6-4 6-1 6-1 5-11 6-4 6-1 6-1 6-4 6-1 6-4 6-1 6-4 6-1 6-4 6-1 6-4 6-4 6-1 6-4 6-1 6-4 6-4 6-1 6-4 6-4 6-4 6-5 6-6 6-6 6-6 6-6 6-6 6-6 6-6 6-6 6-6 6-6 6-6 6-6 6-6 6-6 6-6 6-6 6-6 6-6 6-6 6-6 6-6 6-6 6-6 6-6 6-6 6-6 6-6 6-6 6-6 6-6 6-6 6-6 6-6 6-6 6-6 6-6 6-6 6-6 6-6 6-6 6-6 6-6 6-6 6-6 6-6 6-6 6-6 6-6 6-6 6-6 6-6 6-6 6-6 6-6 6-6 6-6 6-6 6-6 6-6 6-6 6-6 6-6 6-6 6-6 6-6 6-6 6-6 6-6 6-6 6-6 6-6 6-6 6-6 6-6 6-6 6-6 6-6 6-6 6-6 6-6 6-6 6-6 6-6 6-6 6-6 6-6 6-6 6-7 6-7 6-7 6-7 6-7 6-7 6-7 6-7 6-7 6-7 6-7 6-7 6-7 6-7 6-7 6-7 6-7 6-7 6-7 6-7 6-7 6-7 6-7 6-7 6-7 6-7 6-7 6-7 6-7 6-7 6-7 6-7 6-7 6-7 6-7 6-7 6-7 6-7 6-7 6-7 6-7 6-7 6-7 6-7 6-7 6-7 6-7 6-7 6-7 6-7 6-7 6-7 7-7 7-7 7-7 7-7 7-7 7-7 7-7 7-7 7-7 7-7 7-7 7-7 7-7 7-7 7-7 7-7 7-7 7-7 7-7 7-7 7-7 7-7 7-7 7-7 7-7 7-7 7-7 7-7 7-7 7-7 7-7 7-7 7-7 7-7 7-7 7-7 7-7 7-7 7-7 7-7 7-7 7-7 7-7 7-7 7-7 7-7 7-7 7-7 7-7 7-7 7-7 7-7 7-7 7-7 7-7 7-7 7-7 7-7 7-7 7-7 7-7 7-7 7-7 7-7 7-7 7-7 7-7 7-7 7-7 7-7 7-7 7-7 7-7 7-	289 264 277 287 263 205 236 243 227 229 225 185 192 211 204 204 201 185 192 231 197 197 188 191 188 231 197	Jr. #Fr. So. #Fr. Jr. So. Jr. So. Jr. So. Sr. Sr. Sr. So. Sr. So. Sr. Sr. Sr. Sr. Fr. Fr.	Aurora, Ill. (Öswego) Barrington, Ill. (Barrington) Orion, Ill. (Orion) Marshall, Minn. (Marshall) Zeeland, Mich. (Zeeland West) Ft. Wayne, Ind. (Culver Academies) Tampa Fla. (Jesuit) Englewood, Ohio (Northmont) Cedar Falls, Iowa (Cedar Falls) Indianapolis, Ind. (Brebeuf Jesuit Prep) Sioux Falls, S.D. (Washington) Farnhamville, Iowa (SE Valley) Lewisville, Texas (Marcus) Burlington, Iowa (Notre Dame/Northern Iowa) Belleville, Mich. (Belleville) Oak Lawn, Ill. (Richards) Des Moines, Iowa (Dowling) Cedar Rapids, Iowa (Xavier) Chicago, Ill. (Montini Catholic) Burlington, Iowa (Notre Dame/Northern Iowa) Melbourne, Australia (Haileybury College) Milwaukee, Wis. (Marquette) Deerfield, Ill. (Deerfield/Buffalo) Waukesha, Wis. (Catholic Memorial) Deerfield, Ill. (Deerfield/Buffalo) Altoona, Iowa (Dowling) Neenah, Wis. (Neenah)
91 T	* * * * * * * * * * * * * * * * * * * *	Noah Shannon Lukas Van Ness Logan Lee Yahya Black Zach VanValkenburg Deontae Craig Dane Belton ^ Jestin Jacobs Jack Campbell ^ Jay Higgins ^ Seth Benson Kyler Fisher Matt Hankins Xavior Williams Kaevon Merriweather Sebastian Castro Jack Koerner Quinn Schulte Jermari Harris Xavior Williams Tory Taylor ^ Ryan Gersonde Charlie Jones Max Cooper Charlie Jones Gavin Williams	6-0 6-5 6-5 6-4 6-3 6-1 6-4 6-5 6-2 6-0 5-11 6-0 5-11 6-0 5-11 6-0 6-1 5-11 6-4 6-4 6-4 6-5 6-2 6-0 6-1 5-11 6-4 6-1 5-11 6-4 6-2 6-0 6-1 6-1 6-1 6-1 6-1 6-1 6-2 6-0 6-1 6-0 6-1 6-1 6-1 6-1 6-1 6-1 6-1 6-1 6-1 6-1 6-1 6-1 6-1 6-1 6-1 6-1 6-1 6-4 6-2 6-1 6-1 6-4 6-2 6-1 6-4 6-1 6-4 6-2 6-2 6-1 6-4 6-4 6-5 6-6 6-6 6-6 6-6 6-6 6-6 6-6 6-6 6-6 6-6 6-6 6-6 6-6 6-6 6-6 6-6 6-6 6-6 6-6 6-6 6-6 6-6 6-6 6-6 6-6 6-6 6-6 6-6 6-6 6-6 6-6 6-6 6-6 6-6 6-6 6-6 6-6 6-6 6-6 6-6 6-6 6-6 6-6 6-6 6-6 6-6 6-6 6-6 6-6 6-6 6-6 6-6 6-6 6-6 6-6 6-6 6-6 6-6 6-6 6-6 6-6 6-6 6-6 6-6 6-6 6-6 6-6 6-6 6-6 6-6 6-6 6-6 6-6 6-6 6-6 6-6 6-6 6-6 6-6 6-6 6-6 6-6 6-6 6-6 6-6 6-6 6-6 6-6 6-6 6-6 6-6 6-6 6-6 6-6 6-6 6-6 6-6 6-6 6-6 6-6 6-6 6-6 6-6 6-6 6-6 6-6 6-6 6-6 6-6 6-6 6-6 6-6 6-6 6-6 6-6 6-6 6-6 7 7 7 7 7 7 7 7	289 264 277 287 263 205 236 243 227 229 225 185 192 211 204 204 204 204 201 185 192 231 197 197	Jr. #Fr. So. #Fr. Jr. So. Jr. So. Jr. So. Sr. Sr. So. Sr. So. Sr. So. Sr. So. Sr. Sr. Sr. Sr. Sr. Fr. Sr. Fr. Sr. Sr. Sr. Sr. Sr. Sr. Sr. Sr. Sr. S	Aurora, III. (Oswego) Barrington, III. (Barrington) Orion, III. (Orion) Marshall, Minn. (Marshall) Zeeland, Mich. (Zeeland West) Ft. Wayne, Ind. (Culver Academies) Tampa Fla. (Jesuit) Englewood, Ohio (Northmont) Cedar Falls, Iowa (Cedar Falls) Indianapolis, Ind. (Brebeuf Jesuit Prep) Sioux Falls, S.D. (Washington) Farnhamville, Iowa (SE Valley) Lewisville, Texas (Marcus) Burlington, Iowa (Notre Dame/Northern Iowa) Belleville, Mich. (Belleville) Oak Lawn, III. (Richards) Des Moines, Iowa (Dowling) Cedar Rapids, Iowa (Xavier) Chicago, III. (Montini Catholic) Burlington, Iowa (Notre Dame/Northern Iowa) Melbourne, Australia (Haileybury College) Milwaukee, Wis. (Marquette) Deerfield, III. (Deerfield/Buffalo) Waukesha, Wis. (Catholic Memorial) Deerfield, III. (Deerfield/Buffalo) Altoona, Iowa (Dowling)

B

^ - - Redshirt year still available

- - Indicates redshirt freshman